# **Divergence Optimization for Noisy Universal Domain Adaptation**

# Qing Yu<sup>1,2</sup> Atsushi Hashimoto<sup>2</sup> Yoshitaka Ushiku<sup>2</sup> <sup>1</sup>The University of Tokyo <sup>2</sup>OMRON SINIC X Corporation

yu@hal.t.u-tokyo.ac.jp {atsushi.hashimoto,yoshitaka.ushiku}@sinicx.com

# **Abstract**

Universal domain adaptation (UniDA) has been proposed to transfer knowledge learned from a label-rich source domain to a label-scarce target domain without any constraints on the label sets. In practice, however, it is difficult to obtain a large amount of perfectly clean labeled data in a source domain with limited resources. Existing UniDA methods rely on source samples with correct annotations, which greatly limits their application in the real world. Hence, we consider a new realistic setting called Noisy UniDA, in which classifiers are trained with noisy labeled data from the source domain and unlabeled data with an unknown class distribution from the target domain. This paper introduces a two-head convolutional neural network framework to solve all problems simultaneously. Our network consists of one common feature generator and two classifiers with different decision boundaries. By optimizing the divergence between the two classifiers' outputs, we can detect noisy source samples, find "unknown" classes in the target domain, and align the distribution of the source and target domains. In an extensive evaluation of different domain adaptation settings, the proposed method outperformed existing methods by a large margin in most settings.

# 1. Introduction

Deep neural networks (DNNs) have achieved impressive results with large-scale annotated training samples, but the performance declines when the domain of the test data differs from the training data. To address this type of distribution shift between domains with no extra annotations, unsupervised domain adaptation (UDA) has been proposed to learn a discriminative classifier while there is a shift between training data in the source domain and test data in the target domain [1, 8, 9, 11, 25, 27, 27, 29, 33, 36].

Most existing domain adaptation methods assume that the source and target domains completely share the classes, but we do not know the class distribution of samples in the target domain in real-world UDA. Universal domain adap-



Figure 1: Problem setting of Noisy UniDA. Our proposed setting assumes that some source samples have corrupted labels, some classes of the source domain do not appear in the target domain, and the classes of some target samples are not shared by the source domain.

tation (UniDA) [41] is proposed to remove the constraints on the label sets, where target samples may contain unknown samples belonging to classes that do not appear in the source domain and some source classes may not appear in the target samples. However, UniDA is still an ideal scenario, where existing UniDA methods require source samples with correct annotations to train the model. This requirement limits the application of existing UniDA methods in real domain adaptation problems, where clean and high-quality datasets are time consuming and expensive to collect. Data can more easily be collected from a crowd-sourcing platform or crawled from the Internet or social media, but such data are inevitably corrupted with noise (e.g. YFCC100M [35], Clothing1M [40], and ImageNet [3]).

Hence, we consider a new realistic setting called "Noisy Universal Domain Adaptation" (Noisy UniDA), as shown in Fig. 1, which has the following properties:

- Labeled data of the source domain contains noisy labels.
- Some classes of the source domain do not appear in the target domain, and these classes are named source

<sup>&</sup>lt;sup>1</sup>The labels of target samples are not considered because they are not available in the setting of UDA.

- private classes.
- Some classes of the target domain are not shared by the source domain, and these classes are named target private classes.

Some existing methods [28, 17, 30, 7, 41] aim to solve certain parts of Noisy UniDA. For example, [30] attempted to train domain-adaptive models on noisy source data, [7] worked on the partial problem that the source private classes are absent from the target domain, [28] and [17] attempted to solve the open-set problem of target private classes, and [41] addressed the settings with the partial problem and the open-set problem together. However, a method that can solve all these problems at the same time does not exist.

Instead of solving each problem separately, we focus on the divergence of DNNs to address all the problems of Noisy UniDA. Inspired by Co-training for multi-view learning and semi-supervised learning [4, 31], when different models having different parameters are trained on the same data, they learn distinct views of each sample because they have different abilities to learn. As a result, different models in each view would agree on the labels of most samples, and it is unlikely for compatible classifiers trained on independent views to agree on a wrong label. We find this property can be effective in Noisy UniDA, where the noisy source samples have wrong labels, and target private samples can also be considered to have incorrect labels because their true label is not contained in the label set. When these data are input to different networks, the networks are more likely to output different results because they have different parameters. Therefore, we utilize a two-head network architecture with two independent classifiers to detect all these unwanted samples simultaneously.

The proposed two-head network consists of one common feature generator and two separate label classifiers for classification. The two classifiers are updated by the same data at the mini-batch level, but they are initialized differently to obtain different classifiers. To detect noisy source samples in each mini-batch, we calculate the divergence between the two classifiers' outputs on the source data, and only source samples with small divergences are chosen to update the network by supervised loss. Using the same principle, target samples with larger divergence are more likely to be target private samples, and we further separate the divergence of the classifiers on common and target private samples to reject target private samples. Consequently, we align the distributions of the clean samples from the common classes shared by both domains, where the methods that align the entire distribution are influenced by incorrect source labels, the source private classes and target private classes.

We evaluated our method on a diverse set of domain adaptation settings. In many settings, our method outperforms existing methods by a large margin. We summarize the contributions of this paper as follows:

Method	Noisy labels	Partial DA	Open-set DA
DANN [10]	Х	Х	X
TCL [30]	✓	X	X
ETN [7]	×	1	X
STA [17]	×	X	✓
UAN [41]	×	✓	<b>✓</b>
DANCE [24]	×	✓	✓
Proposed	✓	✓	✓

Table 1: Summary of recent related methods. UniDA consists of Partial DA and Open-set DA. Our proposed method is the only method that covers all the settings.

- We propose a novel experimental setting and a novel training methodology for noisy universal domain adaptation (Noisy UniDA).
- We propose a divergence optimization framework to detect noisy source samples, find target private samples, and align the distributions of the source and target domains according to the divergence of two label classifiers.
- We evaluate our method across several real-world domain adaptation tasks.

### 2. Related Work

Currently, there are several different approaches to UDA. Table 1 summarizes the key methods.

One popular approach aims to match the distributions of the middle features in a convolutional neural network (CNN), and many such methods have been proposed [5, 10, 21, 32, 37, 27, 18]. A domain adversarial neural network (DANN) [9, 10] and adversarial discriminative domain adaptation [36] introduced an adversarial training framework in which a domain discriminator is trained to distinguish two domains, while the feature extractor is trained to confuse the domain discriminator. Maximum classifier discrepancy (MCD) [27] uses task-specific decision boundaries to align the source and target distributions.

Although these methods have achieved significant improvements, they all assume that the annotations of the source domain are clean, which is a limiting and expensive requirement in many real-world applications. Further, the source and target domains share the same classes, while the true class distribution of the target domain should be unknown. When these state-of-the-art domain adaptation methods are trained in a real-world setting, they may suffer from negative transfer owing to noisy source data and the class distribution of the target data, which degrades the generalization performance of the network.

The first problem of Noisy UniDA entails inaccurate annotations. There are studies on learning discriminative

models from the datasets containing noisy labels [22, 43, 34]. One strategy to reduce the effect of noise samples is updating the network only with samples having a small loss [14, 12, 42, 39]. Another approach uses robust loss functions [19]. For example, Zhang et al. [45] proposed the generalized cross-entropy loss, which is a generalization of the mean absolute error and the categorical cross-entropy. Other methods attempt to handle noisy source samples in a domain adaptation task. Transferable curriculum learning (TCL) [30] uses the small-loss trick in DANN [9] to prevent the model from overfitting on noisy data.

The second problem of Noisy UniDA is when the classes of target samples are a subset of source classes, which is also referred to as partial domain adaptation. Studies in [6, 44, 7] attempt to solve this task by finding the samples in the source domain that are similar to the target samples and place larger weights on these samples in the training process.

The last problem is the target private class of the target domain, that is, samples in the target domain that do not belong to a class in the source domain. To handle open-set recognition [2] in a domain adaptation task, open-set domain adaptation by back-propagation [28] trains a feature generator to lead the probability for the unknown class of a target sample to deviate from a predefined threshold. This approach trains the feature extractor and classifier in an adversarial training framework. A study of [17] used a coarseto-fine separation pipeline to detect the unknown class and add one more class to the source classifier for the unknown class in an adversarial learning framework. Universal domain adaptation was proposed in [41] and aims to handle partial domain adaptation and open-set domain adaptation at the sample time by importance weighting on both source samples and target samples. Domain adaptative neighborhood clustering via entropy optimization (DANCE) [24] also works on UniDA by using neighborhood clustering and entropy separation to achieve weak domain alignment.

In this study, we have developed a method to address all the mentioned problems of Noisy UniDA simultaneously. Specifically, the proposed method is robust against the noise levels of source sample annotations, the setting in which the target domain has a subset of source classes, and target private samples in the target domain.

#### 3. Method

In this section, we present our proposed method for Noisy UniDA. First, we define the problem statement in Section 3.1. Second, we illustrate the overall concept of the method in Section 3.2. Then, our loss function is explained in Section 3.3. Finally, we detail the actual training procedure in Section 3.4.

### 3.1. Problem Statement

We assume that a source image-label pair  $\{x_s,y_s\}$  is drawn from a set of labeled source images,  $\{X_s,Y_s\}$ , while an unlabeled target image  $x_t$  is drawn from unlabeled images  $X_t$ .  $y_s$  is the one-hot vector of the class label  $y_s$ . We used  $C_s$  and  $C_t$  to denote the label sets of the source and target domains, respectively , and  $C = C_s \cap C_t$  to represent the common label set shared by both domains. We also assume that the respective true labels for the source and target images are  $Y_s^{GT}$  and  $Y_t^{GT}$  ( $y_s^{GT}$  and  $y_t^{GT}$  for single source and target images, respectively), which implies that  $y_s^{GT} \in C_s$  and  $y_t^{GT} \in C_t$ . For Noisy UniDA, we need to learn transferable features and train an accurate classifier across the source and target domains under the following conditions:

- The source image labels  $Y_s$  are corrupted with noise, that is,  $\exists \{x_s, y_s\}, y_s \neq y_s^{GT}$ .
- Some classes of the source domain do not appear in the target domain, that is,  $C \subset C_s$ . These source private classes are denoted by  $\overline{C_s} = C_s \setminus C$ .
- Target private samples exist in the target domain, that is,  $C \subset C_t$ . These target private classes are denoted by  $\overline{C_t} = C_t \setminus C$ .

Because the training process is performed at the minibatch level,  $D_s = \{(\boldsymbol{x_s^i}, \boldsymbol{y_s^i})\}_{i=1}^N$  is denoted as a mini-batch with size N sampled from the source samples and  $D_t = \{(\boldsymbol{x_t^i})\}_{i=1}^N$  is denoted as a mini-batch with size N sampled from the target samples.

### 3.2. Overall Concept

To handle the problems of Noisy UniDA, we need to train the network to classify source samples correctly under the supervision of noisy labeled source samples and align the distribution of the source samples and the target samples, dealing with source private samples and target private samples simultaneously.

We focused on the divergence of DNNs, which is able to address all the problems of Noisy UniDA. Intuitively, since different classifiers can generate different decision boundaries and then have different abilities to learn, they learn distinct views of each sample, and the way that they are influenced by the noisy labels should also be different. As a result, different models are likely to agree on labels of most examples, and they are unlikely to agree on the incorrect labels of noisy training samples [4, 31], which leads to a large divergence between the outputs of the networks. Therefore, it is not only possible to detect source samples that have wrong annotations, but it is also possible to identify target private samples, which can be considered to have incorrect annotations because their true label does not exist in the label set.

To achieve that, we proposed a divergence optimization strategy utilizing a two-head CNN, as shown in Fig. 2. The

two-head CNN consists of a feature generator network G, which takes inputs  $\boldsymbol{x_s}$  or  $\boldsymbol{x_t}$ , and two classifier networks,  $F_1$  and  $F_2$ , which take features from G and classify them into  $|C_s|$  classes. The two classifiers are trained with the sames data at mini-batch level but they are initialized with random initial parameters. The classifier networks  $F_1$  and  $F_2$  output a  $|C_s|$ -dimensional vector of logits; then, the class probabilities can be calculated by applying the softmax function for the vector. The notations  $\boldsymbol{p_1}(\boldsymbol{y}|\boldsymbol{x})$  and  $\boldsymbol{p_2}(\boldsymbol{y}|\boldsymbol{x})$  denote the  $|C_s|$ -dimensional softmax class probabilities for input  $\boldsymbol{x}$  obtained by  $F_1$  and  $F_2$ , respectively.  $p_1^k(\boldsymbol{y}|\boldsymbol{x}^i)$  and  $p_2^k(\boldsymbol{y}|\boldsymbol{x}^i)$  represents the probability that samples  $\boldsymbol{x}^i$  belong to the class k predicted by each classifier.

To handle noisy labeled source samples, we calculated the divergence between the two classifiers' outputs for each source sample in the mini-batch. Because the two classifiers trained independently have different abilities to learn the noisy label, they tend to output similar predictions on clean samples and output different predictions on noisy samples. In addition to the popular small-loss technique to filter out noisy samples, we additionally selected samples with small divergences to update the network in each mini-batch. Similar to [39], we further minimized the divergence of correct labeled source samples, which maximizes the agreement of the two classifiers, to achieve better results.

To address the problems of source private samples and target private samples, we propose a divergence separation loss for the target samples. Since target private samples can also be considered as noisy samples with incorrect labels, they will have larger divergences than target common samples. Therefore, by separating the divergences of the target samples, we can filter out some target private samples to achieve stable performance. Inspired by existing methods [15, 16, 26, 27] that utilize multiple classifiers with different parameters to achieve domain adaptation, we further use the two classifiers as a discriminator to detect target samples far from the support of the source domain. Then, we train the generator to minimize the divergence, thereby avoiding the generation of target features outside the support of the source.

However, in contrast to existing methods [15, 16, 26, 27] that align the entire distribution of the target domain with the distribution of the source domain, we select target samples having small divergences to update the feature generator to align the distribution partially. By selecting samples with relatively small divergences to achieve partial alignment, we cannot only filter out target private classes to address the existence of the target private classes, but we can also focus on the samples exposed to the category boundaries to address the absence of the source private classes.

We also show the behavior of our method through a visualization of a toy problem in the supplementary.

# **3.3.** Symmetric Kullback-Leibler (KL) Divergence and Joint Divergence

In Section 3.2, we mentioned that the divergence between the two classifiers can be used to detect source samples with clean annotations and target samples in target private classes. The divergence we used is based on the symmetric KL divergence, which is defined by the following equation:

$$\mathcal{L}_{SKLD}(D_s) = \frac{1}{N} \sum_{i=1}^{N} D_{KL}(\boldsymbol{p}_1 || \boldsymbol{p}_2) + \frac{1}{N} \sum_{i=1}^{N} D_{KL}(\boldsymbol{p}_2 || \boldsymbol{p}_1),$$
(1)

where

$$D_{\mathrm{KL}}(\boldsymbol{p}_1||\boldsymbol{p}_2) = \sum_{k=1}^{|C_s|} p_1^k(\boldsymbol{y}|\boldsymbol{x}_s^i) \log \frac{p_1^k(\boldsymbol{y}|\boldsymbol{x}_s^i)}{p_2^k(\boldsymbol{y}|\boldsymbol{x}_s^i)}, \quad (2)$$

$$D_{\mathrm{KL}}(\boldsymbol{p}_{2}||\boldsymbol{p}_{1}) = \sum_{k=1}^{|C_{s}|} p_{2}^{k}(\boldsymbol{y}|\boldsymbol{x}_{s}^{i}) \log \frac{p_{2}^{k}(\boldsymbol{y}|\boldsymbol{x}_{s}^{i})}{p_{1}^{k}(\boldsymbol{y}|\boldsymbol{x}_{s}^{i})}.$$
 (3)

For source classes, we directly used  $\mathcal{L}_{SKLD}$  to measure the agreement of the classifiers to detect the samples with clean annotations and minimized  $\mathcal{L}_{SKLD}$  on these clean samples.

For target classes, when we attempted to use the divergence to detect the samples from the target private classes, we considered that  $D_{\mathrm{KL}}(\boldsymbol{p}_1||\boldsymbol{p}_2)$  can be rewritten as follows:

$$D_{KL}(\boldsymbol{p}_{1}||\boldsymbol{p}_{2}) = \sum_{k=1}^{|C_{s}|} p_{1}^{k}(\boldsymbol{y}|\boldsymbol{x}_{t}^{i}) \log p_{1}^{k}(\boldsymbol{y}|\boldsymbol{x}_{t}^{i})$$

$$- \sum_{k=1}^{|C_{s}|} p_{1}^{k}(\boldsymbol{y}|\boldsymbol{x}_{t}^{i}) \log p_{2}^{k}(\boldsymbol{y}|\boldsymbol{x}_{t}^{i})$$

$$= -H(\boldsymbol{p}_{1}(\boldsymbol{y}|\boldsymbol{x}_{t})) + H(\boldsymbol{p}_{1}(\boldsymbol{y}|\boldsymbol{x}_{t}), \boldsymbol{p}_{2}(\boldsymbol{y}|\boldsymbol{x}_{t})),$$

$$(4)$$

where  $H(p_1(y|x_t))$  is the entropy of  $p_1(y|x_t)$  and  $H(p_1(y|x_t), p_2(y|x_t))$  is the cross-entropy for  $p_1(y|x_t)$  and  $p_2(y|x_t)$ .

Thus,  $\mathcal{L}_{SKLD}$  can be rewritten as

$$\mathcal{L}_{SKLD}(D_t) = \frac{1}{N} \sum_{i=1}^{N} \mathcal{L}_{crs}(D_t) - \frac{1}{N} \sum_{i=1}^{N} \mathcal{L}_{ent}(D_t)$$

$$\mathcal{L}_{crs}(D_t) = H(\mathbf{p}_1(\mathbf{y}|\mathbf{x}_t), \mathbf{p}_2(\mathbf{y}|\mathbf{x}_t))$$

$$+ H(\mathbf{p}_2(\mathbf{y}|\mathbf{x}_t), \mathbf{p}_1(\mathbf{y}|\mathbf{x}_t))$$

$$\mathcal{L}_{ent}(D_t) = H(\mathbf{p}_1(\mathbf{y}|\mathbf{x}_t)) + H(\mathbf{p}_2(\mathbf{y}|\mathbf{x}_t)),$$
(5)

where the first term shows the divergence of the two classifiers' outputs and the second term shows the entropy of each classifier output.

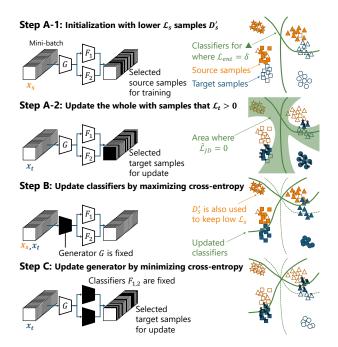


Figure 2: Training steps in the proposed method. There are four classes in the source domain and the target domain. Two of them are common to both domains. The white samples are not used for training, while the filled ones are used.

In Section 3.2, we mentioned that target private samples are likely to have larger divergence than target common samples. If we directly use the symmetric KL divergence to measure the divergence, the class probabilities of target private samples should have "small" entropy owing to the second term in Eq. (5) having a minus symbol. However, because the target private samples do not belong to any source classes, the prediction confidence of these samples should be low, indicating that their class probabilities should have "large" entropy.

Thus, we modified the symmetric KL divergence to "Joint Divergence" as follows to detect target private samples:

$$\mathcal{L}_{JD}(D_t) = \frac{1}{N} \sum_{i=1}^{N} \mathcal{L}_{crs}(D_t) + \frac{1}{N} \sum_{i=1}^{N} \mathcal{L}_{ent}(D_t), \quad (6)$$

where a larger divergence indicates a larger disagreement between the two classifiers and a lower confidence of each prediction. We further minimize Eq. (6) for the detected target common samples and maximize it for the detected target private samples. The next section details the training procedure.

#### 3.4. Training Procedure

From previous discussions in Section 3.2 and Section 3.3, we propose a training procedure consisting of the

following three steps, as shown in Fig. 2. The three steps are repeated at the mini-batch level in our method.

**Step A-1** First, we trained the entire network containing both classifiers and generator to learn discriminative features and classify the source samples correctly under the supervision of labeled source samples. Because small loss samples are likely to have correct labels [12, 39], we trained our classifier using only small-loss instances in each minibatch data to make the network resistant to noisy labels. For the loss function, cross-entropy loss is commonly used, which is denoted as follows:

$$\mathcal{L}_{sup}(D_s) = -\frac{1}{N} \sum_{i=1}^{N} \sum_{k=1}^{|C_s|} y_s^i \log p_1^k(\boldsymbol{y}|\boldsymbol{x_s^i}) - \frac{1}{N} \sum_{i=1}^{N} \sum_{k=1}^{|C_s|} y_s^i \log p_2^k(\boldsymbol{y}|\boldsymbol{x_s^i}).$$
(7)

As mentioned in Section 3.3, we also added the agreement of the two classifiers to the loss for selecting clean samples. Therefore, the loss on source samples is expressed as follows:

$$\mathcal{L}_s(D_s) = \mathcal{L}_{sup}(D_s) + \lambda \mathcal{L}_{SKLD}(D_s), \tag{8}$$

where  $\lambda$  is a hyperparameter and  $\lambda$  is set to 0.1 in all the experiments. To filter out noisy samples, we used the joint loss Eq. (8) to select small loss samples because a noisy sample is more likely to have larger cross-entropy loss and larger divergence. Specifically, we conducted small-loss selection as follows:

$$D_s' = \arg\min_{D':|D'| > \alpha|D_s|} \mathcal{L}_s(D_s). \tag{9}$$

This equation indicates that we only use  $\alpha\%$  samples in a mini-batch to the network. The objectives are as follows:

$$\min_{G, F_1, F_2} \mathcal{L}_s(D_s'). \tag{10}$$

**Step A-2** In addition to the supervised training on source samples, we attempt to detect target private samples using  $\mathcal{L}_{JD}$  from Eq. (6). To increase  $\mathcal{L}_{JD}$  for target private samples and decrease it for common samples, we introduce a threshold  $\delta$  and a margin m to separate the  $\mathcal{L}_{JD}$  on target samples, using the following equations:

$$\mathcal{L}_{t}(D_{t}) = \tilde{\mathcal{L}}_{JD}(D_{t}) = \frac{1}{N} \sum_{i=1}^{N} \tilde{\mathcal{L}}_{crs}(D_{t}) + \frac{1}{N} \sum_{i=1}^{N} \tilde{\mathcal{L}}_{ent}(D_{t})$$

$$\tilde{\mathcal{L}}_{crs}(D_{t}) = \begin{cases} -|\mathcal{L}_{crs}(\boldsymbol{x_{t}}) - \delta| & \text{if } |\mathcal{L}_{crs}(\boldsymbol{x_{t}}) - \delta| > m \\ 0 & \text{otherwise} \end{cases}$$

$$\tilde{\mathcal{L}}_{ent}(D_{t}) = \begin{cases} -|\mathcal{L}_{ent}(\boldsymbol{x_{t}}) - \delta| & \text{if } |\mathcal{L}_{ent}(\boldsymbol{x_{t}}) - \delta| > m \\ 0 & \text{otherwise} \end{cases}$$

$$(11)$$

Only when the divergence or the entropy of the two classifiers is larger or smaller enough, we further increased or decreased them to separate private or common target samples. The objectives are as follows:

$$\min_{G, F_1, F_2} \mathcal{L}_t(D_t). \tag{12}$$

Moreover,  $D_t'$  is denoted as the detected target common samples with small divergences, which is  $\{x_t^i: x_t^i \in D_t, \mathcal{L}_{crs}(x_t^i) < \delta - m\}$ .

**Step B** Then, to align the distribution of the source and target domains, we trained the classifiers as a discriminator for a fixed generator to increase the divergence to make the network detect target samples that do not have the support of source samples (**Step B** in Fig. 2). In this step, we also use source samples to reshape the support. The objective is as follows:

$$\min_{F_1, F_2} \mathcal{L}_s(D_s') - \frac{1}{N} \sum_{i=1}^{N} \mathcal{L}_{crs}(D_t).$$
 (13)

**Step C** Finally, we trained the generator to minimize the divergence for fixed classifiers (**Step C** in Fig. 2) to partially align the distributions of the target and source domains using the detected target common samples  $D_t'$ . The final objective is as follows:

$$\min_{G} \frac{1}{N} \sum_{i=1}^{N} \mathcal{L}_{crs}(D_t'). \tag{14}$$

This step is repeated n times to achieve better alignment, and we set n=4 in all the experiments.

### 3.5. Inference

At inference time, to distinguish between common samples and target private samples, we considered the cross entropy  $\mathcal{L}_{crs}$  between the two classifiers' outputs. When the divergence is above a detection threshold  $\delta$ , we assigned the sample as a target private sample, denoted by

$$\mathcal{L}_{crs}(\boldsymbol{x}) > \delta.$$
 (15)

# 4. Experiment

### 4.1. Experimental Setup

**Datasets.** Following previous studies [41], we used three datasets in the experiments. Office [23], which has 3 domains (Amazon, DSLR, Webcam) and 31 classes, was used as the first dataset. The second dataset is OfficeHome [38] containing 4 domains (i.e., Art, Clipart, Product, and Real) and 65 classes. The last dataset is VisDA [20] containing two domains (i.e., synthetic and real) and 12 classes. To construct the setting of Noisy UniDA, we split the class of

each dataset as in [41].  $|C|/|\overline{C_s}|/|\overline{C_t}|=10/10/11$  for Office, 10/5/50 for OfficeHome, and 6/3/3 for VisDA. We also used a noise transition matrix Q to corrupt the source datasets manually [12, 14] to simulate noisy source samples. We implemented two variations of Q for (1) pair flipping and (2) symmetry flipping [12]. The noise rate  $\rho$  was chosen from  $\{0.2, 0.45\}$ . Intuitively, if  $\rho=0.45$ , almost half of the noisy source data was annotated with incorrect labels that cannot be learned without additional assumptions. In contrast,  $\rho=0.2$  implied that only 20% of labels were corrupted, which is a low-level noise situation. Note that pair flipping is much harder than symmetry flipping [12]. For each adaptation task, there were four types of noisy source data: Pair-20% (P20), Pair-45% (P45), Symmetry-20% (S20), and Symmetry-45% (S45).

Compared Methods. We compared the proposed method with (1) CNN: source only ResNet-50 (SO) [13], (2) label noise-tolerant domain adaptation method: TCL [30], (3) partial domain adaptation method: example transfer network (ETN) [44], (4) open-set domain adaptation method: separate to adapt (STA) [17], and (5) universal domain adaptation methods: universal adaptation network (UAN) [41], DANCE [24]. Because these methods achieved state-of-the-art performance in their respective settings, it is valuable to show their performance in the Noisy UniDA setting. We also tried to incorporate the "select" operation in Eq. (9) and Eq. (10) into the supervised source loss of DANCE to create a stronger baseline as DANCE<sub>sel</sub>.

**Evaluation Protocols.** The same evaluation metrics as previous works are used, where the accuracy is averaged over |C|+1 classes and all the samples belonging to the target private classes are regarded as one unified unknown class. For example, when Office is used as the dataset, an average of 11 classes is reported. For methods that do not detect target private samples originally, we used confidence thresholding to reject target private samples.

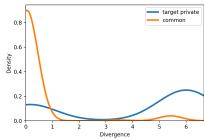
Implementation Details. In this experiment, we used the same CNN architecture and hyperparameters as in [24]. We implemented our network based on ResNet-50 [13]. We used the modules of ResNet until the average-pooling layer just before the last fully-connected layer as the generator and one full-connected layer as the classifier. We defined the threshold  $\delta = \log |C_s|$  because  $2 \times \log |C_s|$  is the maximum value of  $H(\mathbf{p_1}) + H(\mathbf{p_2})$ , and the margin m=1 in all the experiments. The detailed analysis of sensitivity to hyperparameters is discussed in the supplementary.

### 4.2. Experimental Results

Table 2 summarizes the results, which compare the proposed method with other state-of-the-art methods. Because the pair flipping noise is more difficult than the symmetry flipping noise, the accuracy under the setting of pair flip-

Method		Off	fice			Office	Home		VisDA					
Method	P20	P45	S20	S45	P20	P45	S20	S45	P20	P45	S20	S45		
SO	77.23	50.88	78.09	53.15	63.33	39.46	64.09	44.99	44.57	38.41	26.51	15.39		
TCL	80.82	50.48	82.97	74.86	62.31	40.24	63.41	49.69	62.96	43.31	61.26	52.96		
ETN	84.46	53.23	85.40	83.53	67.93	44.55	68.99	56.05	58.99	44.36	62.17	55.83		
STA	83.12	54.74	83.19	68.27	64.31	44.22	65.53	49.04	41.62	41.50	52.17	42.32		
UAN	72.39	45.64	77.59	64.85	70.90	41.31	73.79	59.67	53.93	42.60	53.25	47.70		
DANCE	84.88	55.40	83.00	56.02	77.32	47.51	77.54	66.96	57.38	41.45	24.30	14.94		
DANCE <sub>sel</sub>	86.07	56.32	91.24	79.82	76.49	48.45	<b>78.71</b>	64.17	63.93	43.91	62.97	52.32		
Ours	91.22	62.49	91.40	87.92	76.10	51.93	77.46	71.97	67.27	48.25	70.53	57.82		

Table 2: Average target-domain accuracy (%) of each dataset under dif- Figure 3: Probability density function of the diferent noise types. We report the average accuracy over all tasks for each dataset. Bold values represent the highest accuracy in each row.



vergence of common and target private samples (estimated by Gaussian kernel with Scott's rule).

Noise	Type:	P45
-------	-------	-----

Office						OfficeHome													
A2W	D2W	W2D	A2D	D2A	W2A	Avg	A2C	A2P	A2R	C2A	C2P	C2R	P2A	P2C	P2R	R2A	R2C	R2P	Avg
47.12	56.50	59.13	50.67	56.00	35.89	50.88	33.11	41.16	57.84	30.01	37.50	41.86	39.30	26.03	50.57	40.81	28.51	46.80	39.46
50.29	54.97	52.85	49.58	50.77	44.41	50.48	29.40	42.62	51.52	31.73	39.60	42.79	50.39	28.20	53.34	34.65	30.27	48.34	40.24
52.01	52.94	49.47	52.79	60.33	51.82	53.23	36.36	54.08	65.48	35.36	38.74	49.39	47.04	27.04	57.09	41.50	33.35	49.15	44.55
61.18	53.42	54.19	55.93	63.05	40.69	54.74	32.21	42.02	60.62	38.38	42.37	53.13	50.29	30.48	58.99	42.47	28.60	51.03	44.22
44.93	57.68	44.00	41.09	40.50	45.64	45.64	31.53	44.44	46.64	40.16	44.04	47.48	41.42	34.38	54.81	38.61	30.06	42.15	41.31
46.80	56.82	53.85	56.17	69.98	48.80	55.40	36.10	39.69	63.12	39.62	41.60	46.84	57.04	32.28	68.55	50.26	39.82	55.20	47.51
60.35	60.32	63.55	48.79	54.42	50.48	56.32	34.32	41.95	64.19	47.25	42.24	61.73	46.32	40.92	60.40	53.30	33.86	54.87	48.45
58.93	72.49	56.06	58.71	65.86	62.90	62.49	37.12	57.73	54.17	52.39	47.26	55.22	57.93	43.97	64.17	50.36	41.29	61.61	51.93
	47.12 50.29 52.01 <b>61.18</b> 44.93 46.80 60.35	47.12 56.50 50.29 54.97 52.01 52.94 <b>61.18</b> 53.42 44.93 57.68 46.80 56.82 60.35 60.32	A2W D2W W2D 47.12 56.50 59.13 50.29 54.97 52.85 52.01 52.94 49.47 <b>61.18</b> 53.42 54.19 44.93 57.68 44.00 46.80 56.82 53.85 60.35 60.32 <b>63.55</b>	A2W         D2W         W2D         A2D           47.12         56.50         59.13         50.67           50.29         54.97         52.85         49.58           52.01         52.94         49.47         52.79           61.18         53.42         54.19         55.93           44.93         57.68         44.00         41.09           46.80         56.82         53.85         56.17           60.35         60.32         63.55         48.79	A2W         D2W         W2D         A2D         D2A           47.12         56.50         59.13         50.67         56.00           50.29         54.97         52.85         49.58         50.77           52.01         52.94         49.47         52.79         60.33           61.18         53.42         54.19         55.93         63.05           44.93         57.68         44.00         41.09         40.50           46.80         56.82         53.85         56.17         69.98           60.35         60.32         63.55         48.79         54.42	A2W         D2W         W2D         A2D         D2A         W2A           47.12         56.50         59.13         50.67         56.00         35.89           50.29         54.97         52.85         49.58         50.77         44.41           52.01         52.94         49.47         52.79         60.33         51.82           61.18         53.42         54.19         55.93         63.05         40.69           44.93         57.68         44.00         41.09         40.50         45.64           46.80         56.82         53.85         56.17         69.98         48.80           60.35         60.32         63.55         48.79         54.42         50.48	A2W         D2W         W2D         A2D         D2A         W2A         Avg           47.12         56.50         59.13         50.67         56.00         35.89         50.88           50.29         54.97         52.85         49.58         50.77         44.41         50.48           52.01         52.94         49.47         52.79         60.33         51.82         53.23           61.18         53.42         54.19         55.93         63.05         40.69         54.74           44.93         57.68         44.00         41.09         40.50         45.64         45.64           46.80         56.82         53.85         56.17         69.98         48.80         55.40           60.35         60.32         63.55         48.79         54.42         50.48         56.32	A2W         D2W         W2D         A2D         D2A         W2A         Avg         A2C           47.12         56.50         59.13         50.67         56.00         35.89         50.88         33.11           50.29         54.97         52.85         49.58         50.77         44.41         50.48         29.40           52.01         52.94         49.47         52.79         60.33         51.82         53.23         36.36           61.18         53.42         54.19         55.93         63.05         40.69         54.74         32.21           44.93         57.68         44.00         41.09         40.50         45.64         45.64         31.53           46.80         56.82         53.85         56.17         69.98         48.80         55.40         36.10           60.35         60.32         63.55         48.79         54.42         50.48         56.32         34.32	A2W         D2W         W2D         A2D         D2A         W2A         Avg         A2C         A2P           47.12         56.50         59.13         50.67         56.00         35.89         50.88         33.11         41.16           50.29         54.97         52.85         49.58         50.77         44.41         50.48         29.40         42.62           52.01         52.94         49.47         52.79         60.33         51.82         53.23         36.36         54.08           61.18         53.42         54.19         55.93         63.05         40.69         54.74         32.21         42.02           44.93         57.68         44.00         41.09         40.50         45.64         45.64         31.53         44.44           46.80         56.82         53.85         56.17         69.98         48.80         55.40         36.10         39.69           60.35         60.32         63.55         48.79         54.42         50.48         56.32         34.32         41.95	A2W         D2W         W2D         A2D         D2A         W2A         Avg         A2C         A2P         A2R           47.12         56.50         59.13         50.67         56.00         35.89         50.88         33.11         41.16         57.84           50.29         54.97         52.85         49.58         50.77         44.41         50.48         29.40         42.62         51.52           52.01         52.94         49.47         52.79         60.33         51.82         53.23         36.36         54.08         65.48           61.18         53.42         54.19         55.93         63.05         40.69         54.74         32.21         42.02         60.62           44.93         57.68         44.00         41.09         40.50         45.64         45.64         31.53         44.44         46.64           46.80         56.82         53.85         56.17         69.98         48.80         55.40         36.10         39.69         63.12           60.35         60.32         63.55         48.79         54.42         50.48         56.32         34.32         41.95         64.19	A2W         D2W         W2D         A2D         D2A         W2A         Avg         A2C         A2P         A2R         C2A           47.12         56.50         59.13         50.67         56.00         35.89         50.88         33.11         41.16         57.84         30.01           50.29         54.97         52.85         49.58         50.77         44.41         50.48         29.40         42.62         51.52         31.73           52.01         52.94         49.47         52.79         60.33         51.82         53.23         36.36         54.08         65.48         35.36           61.18         53.42         54.19         55.93         63.05         40.69         54.74         32.21         42.02         60.62         38.38           44.93         57.68         44.00         41.09         40.50         45.64         45.64         31.53         44.44         46.64         40.16           46.80         56.82         53.85         56.17         69.98         48.80         55.40         36.10         39.69         63.12         39.62           60.35         60.32         63.55         48.79         54.42         50.48         56.	A2W         D2W         W2D         A2D         D2A         W2A         Avg         A2C         A2P         A2R         C2A         C2P           47.12         56.50         59.13         50.67         56.00         35.89         50.88         33.11         41.16         57.84         30.01         37.50           50.29         54.97         52.85         49.58         50.77         44.41         50.48         29.40         42.62         51.52         31.73         39.60           52.01         52.94         49.47         52.79         60.33         51.82         53.23         36.36         54.08         65.48         35.36         38.74           61.18         53.42         54.19         55.93         63.05         40.69         54.74         32.21         42.02         60.62         38.38         42.37           44.93         57.68         44.00         41.09         40.50         45.64         45.64         31.53         44.44         46.64         40.16         44.04           46.80         56.82         53.85         56.17         69.98         48.80         55.40         36.10         39.69         63.12         39.62         41.60	A2W         D2W         W2D         A2D         D2A         W2A         Avg         A2C         A2P         A2R         C2A         C2P         C2R           47.12         56.50         59.13         50.67         56.00         35.89         50.88         33.11         41.16         57.84         30.01         37.50         41.86           50.29         54.97         52.85         49.58         50.77         44.41         50.48         29.40         42.62         51.52         31.73         39.60         42.79           52.01         52.94         49.47         52.79         60.33         51.82         53.23         36.36         54.08         65.48         35.36         38.74         49.39           61.18         53.42         54.19         55.93         63.05         40.69         54.74         32.21         42.02         60.62         38.38         42.37         53.13           44.93         57.68         44.00         41.09         40.50         45.64         45.64         31.53         44.44         46.64         40.16         44.04         47.48           46.80         56.82         53.85         56.17         69.98         48.80         55.	A2W         D2W         W2D         A2D         D2A         W2A         Avg         A2C         A2P         A2R         C2A         C2P         C2R         P2A           47.12         56.50         59.13         50.67         56.00         35.89         50.88         33.11         41.16         57.84         30.01         37.50         41.86         39.30           50.29         54.97         52.85         49.58         50.77         44.41         50.48         29.40         42.62         51.52         31.73         39.60         42.79         50.39           52.01         52.94         49.47         52.79         60.33         51.82         53.23         36.36         54.08         65.48         35.36         38.74         49.39         47.04           61.18         53.42         54.19         55.93         63.05         40.69         54.74         32.21         42.02         60.62         38.38         42.37         53.13         50.29           44.93         57.68         44.00         41.09         40.50         45.64         45.64         31.53         44.44         46.64         40.16         44.04         47.48         41.42           46.80	A2W         D2W         W2D         A2D         D2A         W2A         Avg         A2C         A2P         A2R         C2A         C2P         C2R         P2A         P2C           47.12         56.50         59.13         50.67         56.00         35.89         50.88         33.11         41.16         57.84         30.01         37.50         41.86         39.30         26.03           50.29         54.97         52.85         49.58         50.77         44.41         50.48         29.40         42.62         51.52         31.73         39.60         42.79         50.39         28.20           52.01         52.94         49.47         52.79         60.33         51.82         53.23         36.36         54.08         65.48         35.36         38.74         49.39         47.04         27.04           61.18         53.42         54.19         55.93         63.05         40.69         54.74         32.21         42.02         60.62         38.38         42.37         53.13         50.29         30.48           44.93         57.68         44.00         41.09         40.50         45.64         31.53         44.44         46.64         40.16         44.	A2W         D2W         W2D         A2D         D2A         W2A         Avg         A2C         A2P         A2R         C2A         C2P         C2R         P2A         P2C         P2R           47.12         56.50         59.13         50.67         56.00         35.89         50.88         33.11         41.16         57.84         30.01         37.50         41.86         39.30         26.03         50.57           50.29         54.97         52.85         49.58         50.77         44.41         50.48         29.40         42.62         51.52         31.73         39.60         42.79         50.39         28.20         53.34           52.01         52.94         49.47         52.79         60.33         51.82         53.23         36.36         54.08         65.48         35.36         38.74         49.39         47.04         27.04         57.09           61.18         53.42         54.19         55.93         63.05         40.69         54.74         32.21         42.02         60.62         38.38         42.37         53.13         50.29         30.48         58.99           44.93         57.68         44.00         41.09         40.50         45.64	A2W         D2W         W2D         A2D         D2A         W2A         Avg         A2C         A2P         A2R         C2A         C2P         C2R         P2A         P2C         P2R         R2A           47.12         56.50         59.13         50.67         56.00         35.89         50.88         33.11         41.16         57.84         30.01         37.50         41.86         39.30         26.03         50.57         40.81           50.29         54.97         52.85         49.58         50.77         44.41         50.48         29.40         42.62         51.52         31.73         39.60         42.79         50.39         28.20         53.34         34.65           52.01         52.94         49.47         52.79         60.33         51.82         53.23         36.36         54.08         65.48         35.36         38.74         49.39         47.04         27.04         57.09         41.50           61.18         53.42         54.19         55.93         63.05         40.69         54.74         32.21         42.02         60.62         38.38         42.37         53.13         50.29         30.48         58.99         42.47           44.93 </td <td>A2W         D2W         W2D         A2D         D2A         W2A         Avg         A2C         A2P         A2R         C2A         C2P         C2R         P2A         P2C         P2R         R2A         R2C           47.12         56.50         59.13         50.67         56.00         35.89         50.88         33.11         41.16         57.84         30.01         37.50         41.86         39.30         26.03         50.57         40.81         28.51           50.29         54.97         52.85         49.58         50.77         44.41         50.48         29.40         42.62         51.52         31.73         39.60         42.79         50.39         28.20         53.34         34.65         30.27           52.01         52.94         49.47         52.79         60.33         51.82         53.23         36.36         54.08         65.48         35.36         38.74         49.39         47.04         27.04         57.09         41.50         33.35           61.18         53.42         54.19         55.93         63.05         40.69         54.74         32.21         42.02         60.62         38.38         42.37         53.13         50.29         30.48</td> <td></td>	A2W         D2W         W2D         A2D         D2A         W2A         Avg         A2C         A2P         A2R         C2A         C2P         C2R         P2A         P2C         P2R         R2A         R2C           47.12         56.50         59.13         50.67         56.00         35.89         50.88         33.11         41.16         57.84         30.01         37.50         41.86         39.30         26.03         50.57         40.81         28.51           50.29         54.97         52.85         49.58         50.77         44.41         50.48         29.40         42.62         51.52         31.73         39.60         42.79         50.39         28.20         53.34         34.65         30.27           52.01         52.94         49.47         52.79         60.33         51.82         53.23         36.36         54.08         65.48         35.36         38.74         49.39         47.04         27.04         57.09         41.50         33.35           61.18         53.42         54.19         55.93         63.05         40.69         54.74         32.21         42.02         60.62         38.38         42.37         53.13         50.29         30.48	

Noise T	ype: S4	5
---------	---------	---

Method	Office						OfficeHome													
Method	A2W	D2W	W2D	A2D	D2A	W2A	Avg	A2C	A2P	A2R	C2A	C2P	C2R	P2A	P2C	P2R	R2A	R2C	R2P	Avg
SO	37.16	53.17	76.00	50.49	41.97	60.14	53.15	30.36	46.40	59.20	48.84	46.50	57.94	41.20	29.09	56.49	40.56	30.39	52.90	44.99
TCL	77.62	64.50	82.96	81.86	66.35	75.84	74.86	30.08	44.22	46.66	49.31	54.73	57.03	52.26	40.72	69.14	48.61	40.41	63.16	49.69
ETN	83.11	80.64	88.64	87.35	77.18	84.27	83.53	39.96	62.37	77.07	61.08	53.51	70.17	47.70	39.42	68.93	49.77	37.32	65.33	56.05
STA	60.94	70.22	88.80	71.6	44.26	73.79	68.27	37.65	50.75	57.14	51.35	53.64	67.39	39.92	32.09	64.29	47.19	32.63	54.49	49.04
UAN	62.59	72.88	75.82	56.97	61.94	58.90	64.85	42.67	59.04	57.20	57.29	64.93	70.56	64.45	49.09	72.53	55.98	47.26	75.08	59.67
DANCE	21.72	69.45	85.76	27.68	51.04	80.47	56.02	38.29	74.72	87.24	<b>75.01</b>	81.27	80.20	55.57	44.05	78.08	61.59	47.70	79.83	66.96
DANCE <sub>sel</sub>	82.45	69.16	92.08	86.53	75.51	73.22	79.82	40.33	58.27	73.80	61.15	67.76	78.36	70.63	54.23	78.53	63.22	48.21	75.56	64.17
Ours	87.63	76.87	98.32	89.43	84.49	90.78	87.92	46.30	69.52	87.79	70.34	70.55	81.77	74.72	54.15	88.23	78.04	61.22	80.98	71.97

Table 3: Results on noisy universal domain adaptation of each task for Office and OfficeHome. Bold values represent the highest accuracy in each row.

ping noise is lower. However, Table 2 clearly shows that our approach outperformed the existing methods in all the noise settings, as they could not handle all the difficulties of Noisy UniDA. ETN shows satisfactory results in the Office dataset, and TCL achieves high performance in the VisDA dataset, but our proposed method outperformed them with a considerable margin. In the difficult OfficeHome dataset, DANCE achieves high performance when the noise rate is low (e.g., P20 and S20). However, our method's performance is competitive with DANCE. When the noise rate increases (e.g., P45 and S45), the proposed method performs better. Adding the "select" operation to DANCE achieves some improvements in many settings comparing with the original DANCE, but our method still achieves better performance than DANCE<sub>sel</sub> in most settings.

Table 3 shows the results of each task in each dataset

when the noise type is P45 and S45. In most tasks, our method achieves the highest performance, showing its power to detect clean source samples, align the distribution partially, and discriminate the target private classes.

We also plot the probability density function (calculated by kernel density estimation) of the divergence  $\mathcal{L}_{crs}$  of common and target private classes in the target domain in Fig. 3, proving that the divergence between the two classifiers separates the common classes C and the target private classes  $\overline{C_t}$  well.

# 4.3. Analysis

Varying Size of  $\overline{C_s}$  and  $\overline{C_t}$ . To investigate the performance of our method under different Noisy UniDA settings, we fixed  $C_s \cup C_t$  and C in the task  $A \rightarrow D$  with noise type P20 in the Office dataset and changed the sizes of  $\overline{C_t}$  ( $\overline{C_s}$  is

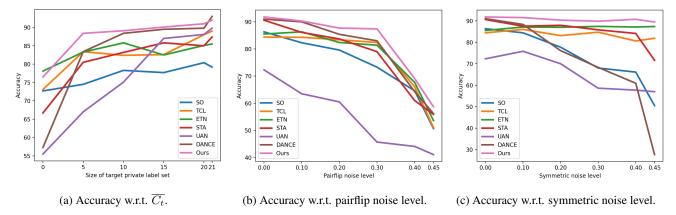


Figure 4: Analysis of the performance in task A→D under different Noisy UniDA settings.

also changed by  $\overline{C_s}=C_s\cup C_t\setminus C\setminus \overline{C_t}$ ). Fig. 4a shows the comparison of our method and other methods on different sizes of  $\overline{C_t}$ . When  $|\overline{C_t}|=0$ , which is the partial domain adaptation setting with  $C_t\subset C_s$ , the performance of our method is comparable to that of ETN, which is a partial domain adaptation method. When  $|\overline{C_t}|=21$ , which is the open-set domain adaptation setting with  $C_s\subset C_t$ , the performance of our method is comparable to that of DANCE. In the middle of 0 and 21, where  $C_s$  and  $C_t$  are partially shared, our method outperforms other methods with a large margin. It is also interesting to find that the general UniDA methods, UAN and DANCE, perform poorly when  $|\overline{C_t}|=0$  (partial DA) owing to the noisy source samples.

Varying Noise Level. We further explored the effect of label noise on performance. We changed the noise level of the pairflip and symmetric noise from 0 to 0.45 on task A→D in the Office dataset. Fig. 4b and Fig. 4c show the results and our method achieve high performance in all the settings. It is noticeable that our method is comparable to the state-of-the-art UniDA method (DANCE) when the noise level is 0, which implies that all labels of source samples are clean. Considering the pairflip noise, the damage of the label noise to the performance is large, especially when the noise level is high, but our method still performs better. Considering symmetric noise, although the performance of other methods decreases when the noise level increases, our method is robust to label noise.

**Ablation Study.** We further demonstrated the effectiveness of our method by evaluating its variants on the Office dataset with P20 noise. (1) Ours w/o select is the variant without using the small-loss selection by Eq. (9). (2) Ours w/o div is the variant without using the divergence component in the classification of source samples in Eq. (8). (3) Ours w/o crs is the variant without using the cross-entropy  $\tilde{\mathcal{L}}_{crs}$  between the classifiers of target samples in Eq. (11). (4) Ours w/o ent is the variant without using the entropy  $\tilde{\mathcal{L}}_{ent}$  of each classifier of target samples in Eq. (11). (5)

Method		Office							
	D2W	A2D	W2A	Avg					
Ours w/o select	94.85	88.46	85.91	86.02					
Ours w/o div	96.27	88.18	87.08	90.14					
Ours w/o crs	96.06	86.88	89.63	90.30					
Ours w/o ent	96.30	87.60	86.30	90.45					
Ours w/o sep	94.78	84.89	86.71	88.53					
Ours w/o mini-max	96.05	88.71	81.03	87.31					
Ours w/ KL	96.19	86.49	87.77	89.75					
Ours	96.65	89.42	90.90	91.22					

Table 4: Ablation study tasks on the Office dataset.

Ours w/o sep is the variant without separating the divergence between the classifiers as Eq. (11). (6) Ours w/o mini-max is the variant without mini-max training of the generator and classifiers in Eq. (13) and Eq. (14) to achieve domain alignment. (7) Ours w/ KL is the variant using general symmetric KL-divergence in Eq. (11). As shown in Table 4, our method outperforms other variants in all the settings.

### 5. Conclusion

In this paper, we proposed divergence optimization for noisy UniDA. This method uses two classifiers to find clean source samples, reject target private classes, and find important target samples that contribute most to the model's adaptation. We evaluated it on a diverse set of benchmarks, and the proposed method significantly outperformed the current state-of-the-art methods on different setups across various source and target domain pairs.

#### Acknowledgement

The research was supported by JST ACT-I Grant Number JPMJPR17U5. The research was also partially supported by JSPS KAKENHI Grant Number JP17H06100, Japan.

# References

- Shai Ben-David, John Blitzer, Koby Crammer, Alex Kulesza, Fernando Pereira, and Jennifer Wortman Vaughan. A theory of learning from different domains. *Machine learning*, 2010.
- [2] Abhijit Bendale and Terrance E Boult. Towards open set deep networks. In CVPR, 2016. 3
- [3] Lucas Beyer, Olivier J Hénaff, Alexander Kolesnikov, Xiaohua Zhai, and Aäron van den Oord. Are we done with imagenet? *arXiv preprint arXiv:2006.07159*, 2020. 1
- [4] Avrim Blum and Tom Mitchell. Combining labeled and unlabeled data with co-training. In *COLT*, 1998. 2, 3
- [5] Konstantinos Bousmalis, George Trigeorgis, Nathan Silberman, Dilip Krishnan, and Dumitru Erhan. Domain separation networks. In *NeurIPS*, 2016.
- [6] Zhangjie Cao, Lijia Ma, Mingsheng Long, and Jianmin Wang. Partial adversarial domain adaptation. In ECCV, 2018. 3
- [7] Zhangjie Cao, Kaichao You, Mingsheng Long, Jianmin Wang, and Qiang Yang. Learning to transfer examples for partial domain adaptation. In CVPR, 2019. 2, 3
- [8] Geoffrey French, Michal Mackiewicz, and Mark Fisher. Self-ensembling for visual domain adaptation. In *ICLR*, 2017. 1
- [9] Yaroslav Ganin and Victor Lempitsky. Unsupervised domain adaptation by backpropagation. In *ICML*, 2015. 1, 2, 3
- [10] Yaroslav Ganin, Evgeniya Ustinova, Hana Ajakan, Pascal Germain, Hugo Larochelle, François Laviolette, Mario Marchand, and Victor Lempitsky. Domain-adversarial training of neural networks. *JMLR*, 2016. 2
- [11] Muhammad Ghifary, W Bastiaan Kleijn, Mengjie Zhang, David Balduzzi, and Wen Li. Deep reconstructionclassification networks for unsupervised domain adaptation. In ECCV, 2016.
- [12] Bo Han, Quanming Yao, Xingrui Yu, Gang Niu, Miao Xu, Weihua Hu, Ivor Tsang, and Masashi Sugiyama. Coteaching: Robust training of deep neural networks with extremely noisy labels. In *NeurIPS*, 2018. 3, 5, 6
- [13] Kaiming He, Xiangyu Zhang, Shaoqing Ren, and Jian Sun. Deep residual learning for image recognition. In CVPR, 2016. 6
- [14] Lu Jiang, Zhengyuan Zhou, Thomas Leung, Li-Jia Li, and Li Fei-Fei. Mentornet: Learning data-driven curriculum for very deep neural networks on corrupted labels. In *ICML*, 2018. 3, 6
- [15] Chen-Yu Lee, Tanmay Batra, Mohammad Haris Baig, and Daniel Ulbricht. Sliced wasserstein discrepancy for unsupervised domain adaptation. In CVPR, 2019. 4
- [16] Seungmin Lee, Dongwan Kim, Namil Kim, and Seong-Gyun Jeong. Drop to adapt: Learning discriminative features for unsupervised domain adaptation. In *ICCV*, 2019. 4
- [17] Hong Liu, Zhangjie Cao, Mingsheng Long, Jianmin Wang, and Qiang Yang. Separate to adapt: Open set domain adaptation via progressive separation. In *CVPR*, 2019. 2, 3, 6
- [18] Mingsheng Long, Zhangjie Cao, Jianmin Wang, and Michael I Jordan. Conditional adversarial domain adaptation. In *NeurIPS*, 2018.

- [19] Giorgio Patrini, Alessandro Rozza, Aditya Krishna Menon, Richard Nock, and Lizhen Qu. Making deep neural networks robust to label noise: A loss correction approach. In CVPR, 2017. 3
- [20] Xingchao Peng, Ben Usman, Neela Kaushik, Judy Hoffman, Dequan Wang, and Kate Saenko. Visda: The visual domain adaptation challenge. arXiv preprint arXiv:1710.06924, 2017. 6
- [21] Sanjay Purushotham, Wilka Carvalho, Tanachat Nilanon, and Yan Liu. Variational recurrent adversarial deep domain adaptation. In *ICLR*, 2017. 2
- [22] Scott Reed, Honglak Lee, Dragomir Anguelov, Christian Szegedy, Dumitru Erhan, and Andrew Rabinovich. Training deep neural networks on noisy labels with bootstrapping. In *ICLR*, 2015. 3
- [23] Kate Saenko, Brian Kulis, Mario Fritz, and Trevor Darrell. Adapting visual category models to new domains. In ECCV, 2010. 6
- [24] Kuniaki Saito, Donghyun Kim, Stan Sclaroff, and Kate Saenko. Universal domain adaptation through selfsupervision. In *NeurIPS*, 2020. 2, 3, 6
- [25] Kuniaki Saito, Yoshitaka Ushiku, and Tatsuya Harada. Asymmetric tri-training for unsupervised domain adaptation. In *ICML*, 2017. 1
- [26] Kuniaki Saito, Yoshitaka Ushiku, Tatsuya Harada, and Kate Saenko. Adversarial dropout regularization. In *ICLR*, 2018.
- [27] Kuniaki Saito, Kohei Watanabe, Yoshitaka Ushiku, and Tatsuya Harada. Maximum classifier discrepancy for unsupervised domain adaptation. In CVPR, 2018. 1, 2, 4
- [28] Kuniaki Saito, Shohei Yamamoto, Yoshitaka Ushiku, and Tatsuya Harada. Open set domain adaptation by backpropagation. In ECCV, 2018. 2, 3
- [29] Ozan Sener, Hyun Oh Song, Ashutosh Saxena, and Silvio Savarese. Learning transferrable representations for unsupervised domain adaptation. In *NeurIPS*, 2016. 1
- [30] Yang Shu, Zhangjie Cao, Mingsheng Long, and Jianmin Wang. Transferable curriculum for weakly-supervised domain adaptation. In AAAI, 2019. 2, 3, 6
- [31] Vikas Sindhwani, Partha Niyogi, and Mikhail Belkin. A co-regularization approach to semi-supervised learning with multiple views. In *ICML-W*, 2005. 2, 3
- [32] Baochen Sun, Jiashi Feng, and Kate Saenko. Return of frustratingly easy domain adaptation. In *AAAI*, 2016. 2
- [33] Yaniv Taigman, Adam Polyak, and Lior Wolf. Unsupervised cross-domain image generation. In *ICLR*, 2017. 1
- [34] Daiki Tanaka, Daiki Ikami, Toshihiko Yamasaki, and Kiyoharu Aizawa. Joint optimization framework for learning with noisy labels. In CVPR, 2018. 3
- [35] Bart Thomee, David A Shamma, Gerald Friedland, Benjamin Elizalde, Karl Ni, Douglas Poland, Damian Borth, and Li-Jia Li. Yfcc100m: The new data in multimedia research. *Communications of the ACM*, 2016. 1
- [36] Eric Tzeng, Judy Hoffman, Kate Saenko, and Trevor Darrell. Adversarial discriminative domain adaptation. In CVPR, 2017. 1, 2

- [37] Eric Tzeng, Judy Hoffman, Ning Zhang, Kate Saenko, and Trevor Darrell. Deep domain confusion: Maximizing for domain invariance. *arXiv preprint arXiv:1412.3474*, 2014. 2
- [38] Hemanth Venkateswara, Jose Eusebio, Shayok Chakraborty, and Sethuraman Panchanathan. Deep hashing network for unsupervised domain adaptation. In *CVPR*, 2017. 6
- [39] Hongxin Wei, Lei Feng, Xiangyu Chen, and Bo An. Combating noisy labels by agreement: A joint training method with co-regularization. In *CVPR*, 2020. 3, 4, 5
- [40] Tong Xiao, Tian Xia, Yi Yang, Chang Huang, and Xiaogang Wang. Learning from massive noisy labeled data for image classification. In *CVPR*, 2015. 1
- [41] Kaichao You, Mingsheng Long, Zhangjie Cao, Jianmin Wang, and Michael I Jordan. Universal domain adaptation. In CVPR, 2019. 1, 2, 3, 6
- [42] Xingrui Yu, Bo Han, Jiangchao Yao, Gang Niu, Ivor W Tsang, and Masashi Sugiyama. How does disagreement benefit co-teaching? In *ICML*, 2019. 3
- [43] Chiyuan Zhang, Samy Bengio, Moritz Hardt, Benjamin Recht, and Oriol Vinyals. Understanding deep learning requires rethinking generalization. In *ICLR*, 2017. 3
- [44] Jing Zhang, Zewei Ding, Wanqing Li, and Philip Ogunbona. Importance weighted adversarial nets for partial domain adaptation. In *CVPR*, 2018. 3, 6
- [45] Zhilu Zhang and Mert Sabuncu. Generalized cross entropy loss for training deep neural networks with noisy labels. In *NeurIPS*, 2018. 3

# Supplementary Material: Divergence Optimization for Noisy Universal Domain Adaptation

Qing Yu<sup>1,2</sup> Atsushi Hashimoto<sup>2</sup> Yoshitaka Ushiku<sup>2</sup>

<sup>1</sup>The University of Tokyo <sup>2</sup>OMRON SINIC X Corporation

yu@hal.t.u-tokyo.ac.jp {atsushi.hashimoto,yoshitaka.ushiku}@sinicx.com

# 1. Experiments on Toy Datasets.

We observed the behavior of the proposed method on a toy dataset, where we used scikit-learn to generate isotropic Gaussian blobs as the source samples and the target samples. The goal of the experiment was to observe the learned classifiers' boundaries. For the source samples, we generated three clusters of blobs and labeled them as red, blue and orange, respectively. Some label noise is also introduced in source samples. Target common samples were generated around the distribution of the red and blue source samples, where target private samples were generated far from the source samples. We generated 300 source and target samples per class as the training samples. The model consists of a 3-layered fully-connected network for a feature generator and 3-layered fully-connected networks for classifiers. In Fig. I, we visualized the learned decision boundary of the proposed method and its variants as follows:

**Source Only** The method that training with source samples only with Eq. (7), which means the final objectives are as follows:

$$\min_{G,F_1,F_2} \mathcal{L}_{sup}(D_s). \tag{16}$$

**Ours w/o select** The method that training without using the small-loss selection by Eq. (9), which means the objectives of Step A-1 are as follows:

$$\min_{G, F_1, F_2} \mathcal{L}_s(D_s). \tag{17}$$

**Ours w/o sep** The method that training without separating the divergence between the classifiers as Eq. (11), which means the following equation is used instead of Eq. (11):

$$\mathcal{L}_t(D_t) = 0. (18)$$

**Ours w/ KL** The method that training with using general symmetric KL-divergence in Eq. (11), which means the following equation is used instead of Eq. (11):

$$\mathcal{L}_t(D_t) = \tilde{\mathcal{L}}_{SKLD}(D_t) = \frac{1}{N} \sum_{i=1}^N \tilde{\mathcal{L}}_{crs}(D_t) - \frac{1}{N} \sum_{i=1}^N \tilde{\mathcal{L}}_{ent}(D_t)$$
(19)

Regarding Source Only and Ours w/o select shown in Fig. Ia and Fig. Ib, a large region is detected as the target private class having large  $\mathcal{L}_{crs}$  due to the label noise of the source samples. As for Ours w/o sep and Ours w/ KL shown in Fig. Ic and Fig. Id, though they are not effected by the label noise, they cannot detect target private samples well because their loss function is not suitable for separate the target common and target private classes. Compared to other variants, the proposed method shown in Fig. Ie achieves the best performance. In our proposed method, the classifiers are not effected by the noisy source samples, and target private samples exist in the area having large divergence, where our proposed method attempted to increase the divergence on these target private samples and decrease that on target common samples. The code of the toy problem is provided in the supplementary.

# 2. Sensitivity to hyper-parameters.

In Fig. II and Fig. III, we show the sensitivity to hyperparameters on task  $A\rightarrow D$  with P20 noise and  $D\rightarrow W$  with S45 noise in the Office dataset, respectively. Regarding  $\alpha$ , which controls the number of source samples ignored in each mini-batch, we can see that when no samples are dropped ( $\alpha = 0$ ), the performance could deteriorate due to the label noise. Though the true noise rate is 0.2 and 0.45, dropping more samples with larger  $\alpha$  still could achieve good performance. As for  $\lambda$ , which controls the weight of divergence loss on source samples,  $\lambda = 0.1$  shows the best results in both settings. Regarding  $\delta$  and m, which control divergence separation on target samples, deciding  $\delta$  as  $\log |C_s| \approx 3$  works well, and setting m around 1 achieves best performances. As for n, which is the time of repeating Step C during the training process, n > 1 shows similar results in the setting of P20 A $\rightarrow$ D, and n=4 shows the best results in the setting of S45 D $\rightarrow$ W.

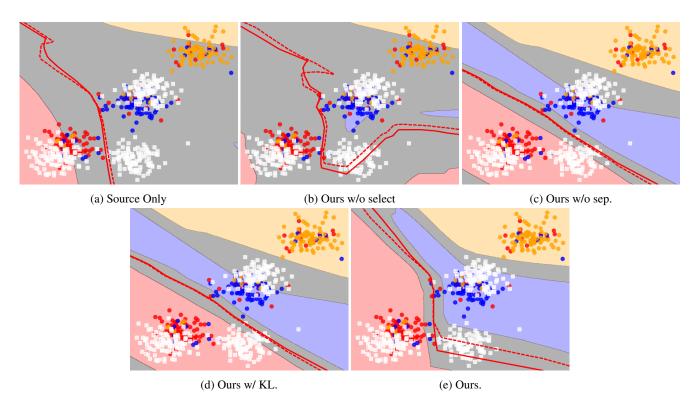


Figure I: (Best viewed in color.) Visualization of the toy problem. Red, blue and orange points indicate the three classes of the source samples, where the orange class is the source private class. The labels of source samples are corrupted with 20% symmetric noise. White points represent target samples, and the target samples at the right bottom of each figure are target private samples. The dashed and normal lines are two decision boundaries in our method for identifying the red class. The pink, light blue and light yellow regions are where the results of both classifiers are class red, blue and orange, respectively. The gray regions are detected as the target private class having large divergence by Eq. (15).

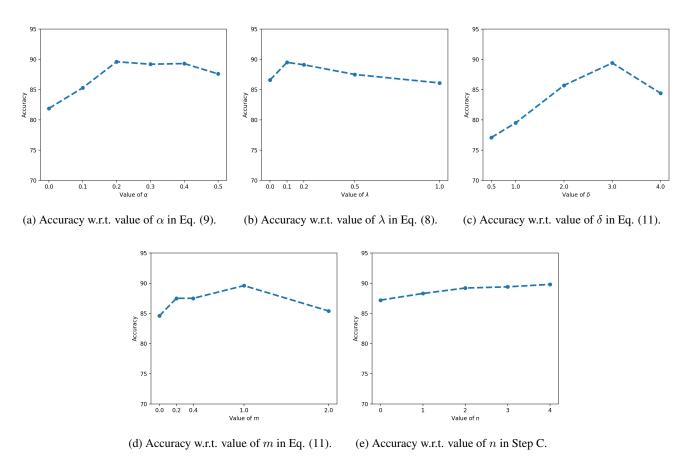


Figure II: Analysis of the sensitivity to hyper-parameters in task  $A \rightarrow D$  with P20 noise.

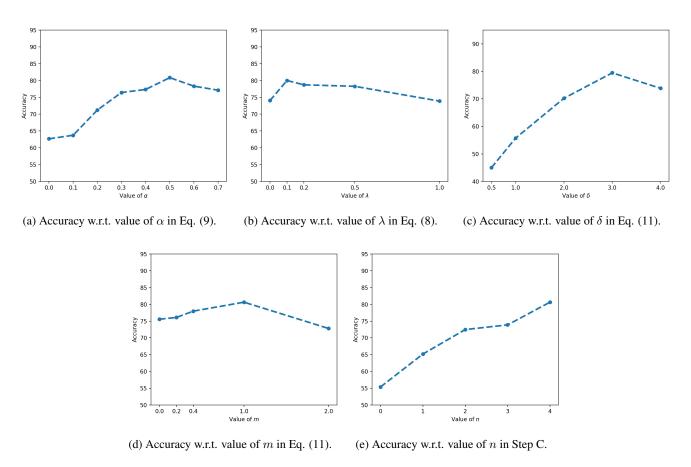


Figure III: Analysis of the sensitivity to hyper-parameters in task  $D\rightarrow W$  with S45 noise.