3D AffordanceNet: A Benchmark for Visual Object Affordance Understanding

Shengheng Deng^{1,*}, Xun Xu^{2,*}, Chaozheng Wu¹, Ke Chen^{1,4} and Kui Jia^{1,3,4,†} ¹South China University of Technology, ²I2R, A-STAR ³Pazhou Laboratory, ⁴Peng Cheng Laboratory

Abstract

The ability to understand the ways to interact with objects from visual cues, a.k.a. visual affordance, is essential to vision-guided robotic research. This involves categorizing, segmenting and reasoning of visual affordance. Relevant studies in 2D and 2.5D image domains have been made previously, however, a truly functional understanding of object affordance requires learning and prediction in the 3D physical domain, which is still absent in the community. In this work, we present a 3D AffordanceNet dataset, a benchmark of 23k shapes from 23 semantic object categories, annotated with 18 visual affordance categories. Based on this dataset, we provide three benchmarking tasks for evaluating visual affordance understanding, including full-shape, partial-view and rotation-invariant affordance estimations. Three state-of-the-art point cloud deep learning networks are evaluated on all tasks. In addition we also investigate a semi-supervised learning setup to explore the possibility to benefit from unlabeled data. Comprehensive results on our contributed dataset show the promise of visual affordance understanding as a valuable yet challenging benchmark.

1. Introduction

The concept of affordance was first defined as what the environment offers the animal, introduced by [6]. Affordance understanding is concerned with the interactions between human and environment. For instance, human can sit on the chair, grasp a cup or lift a bag. Being able to understand the affordance of objects is crucial for robots to operate in dynamic and complex environments [8]. Many applications are supported by affordance understanding including, anticipating and predicting future actions[12, 10, 13], recognizing agent's activities[21, 4, 26], providing valid functionality of the objects[7], understanding social scene situations[2] and understanding the hidden values of the



Figure 1. The 3D AffordanceNet dataset. The mesh was first annotated with affordance keypoints. Then we densely sample points and obtain the ground truth data via label propagation.

objects[33]. Tasks including affordance categorization, reasoning, semantic labeling, activity recognition, etc. are defined as specific instantiations of affordance understanding [8]. Among all these we find semantic labeling [22, 33] is of the most importance because the ability to localize the position of possible affordance is highly desired by robotic research. We refer semantic labeling as affordance estimation throughout this paper.

The most important and proper modality for affordance understanding is through visual sensors [8]. Visual affordance understanding has been extensively studied recently with computer vision techniques. Many algorithms are built upon deep neural networks [19, 3, 23] thus require large labeled affordance dataset for benchmarking. Relevant datasets are developed for these purposes with data collected from 2D (RGB) sensors [32, 24, 22] or 2.5D (RGBD) sensors [18, 19, 23]. Nevertheless, we believe that the affordance understanding requires learning in the 3D domain which conveys the geometric properties. For example, the affordance of grasp is highly correlated with vertical structure with small perimeter and sittable is correlated with flat surface. Unfortunately, such detailed geometry is not captured by the existing 2D datasets while the 2.5 ones [19, 23] are often captured with small depth variation and do not carry enough geometric information.

^{*} indicates equal contribution.

[†]Correspondence to Kui Jia <kuijia@scut.edu.cn>.

To encourage research into visual affordance understanding in more realistic scenarios, a benchmark on real 3D dataset is highly desired. Therefore, we are inspired by PartNet[17], a recently proposed dataset containing the fine-grained part hierarchy information of 3D shapes based on the large-scale 3D CAD model dataset ShapeNet[1] and 3D Warehouse. Although PartNet mentioned affordance as potential application, there is still no benchmark purposely established for affordance yet. More importantly, we discover, via user annotations, that the human perceived affordance often do not fully overlap with the individual parts specified in PartNet dataset. For example, In the first row of Fig. 1, the Pour, Wrap-Grasp and Contain affordance from Mug do not perfectly match any part indicated by the colored image on the 1st column. Therefore, we believe it is necessary to provide a new set of affordance labels on the PartNet dataset.

Creating 3D visual affordance benchmark is challenging due to the subjective definition. We take into account the affordance definitions from existing research on visual affordance learning in 2D and 2.5D domains [8] and select possible interactions that one can take with 3D shapes from PartNet. Finally, 18 types of affordance were formally defined over 23 semantic objects. Additional challenge associated with annotation on 3D model is the scalability issue. In order to provide highly quality annotation on such a large scale, we use label propagation method to propagate affordance sparsely labeled on individual points. Eventually, we obtain point-wise probabilistic score of affordance for each individual shape in PartNet. We name the new benchmark *3D AffordanceNet* to reflect the focus on visual affordance on 3D point cloud data.

3D AffordanceNet enables benchmarking a diverse set of tasks, in particular, we put forward full-shape, partial-view and rotation-invariant affordance estimations. Three stateof-the-art point cloud deep learning networks are evaluated on all tasks. We also propose a semi-supervised affordance estimation method to take the advantage of large amount of unlabeled data for affordance estimation.

In summary, we make the following contributions:

- We introduce 3D AffordanceNet, consisting of 56307 well-defined affordance information annotations for 22949 shapes covering 18 affordance classes and 23 semantic object categories. To the best of our knowledge, this is the first *large-scale* dataset with *welldefined* probabilistic affordance score annotations;
- We propose three affordance learning tasks which are supported by 3D AfffodanceNet to demonstrate the value of annotated data: full-shape affordance estimation, partial-view affordance estimation and rotationinvariant affordance estimation.

• We benchmark three baseline methods for proposed affordance learning tasks and further propose a semisupervised affordance estimation method to take advantage of unlabeled data for affordance estimation.

2. Related Work

Affordance refers to the possible action an agent could make to interact with the environment [6]. Examples include a cup can afford 'pouring', a bed is 'sittable' and 'layable', etc. Affordance understanding is the core function in developing autonomous systems. In particular, the visual affordance understanding is the most promising way due to the rich information carried by visual sensors. We mainly review the recent development in visual affordance dataset and approaches, a detailed review can be found in [8]. Recent advances in visual affordance are mostly demonstrated on affordance recognition [7, 3], detection [3, 18] and segmentation [3, 18]. Beyond the low-level visual tasks, there is substantial attention on-the-rise paid to affordance reasoning, affordance-based activity recognition and social affordances. In this work we are interested in providing a benchmark for affordance segmentation, a.k.a. prediction, due to the clear definition and high demand in robotic applications.

To benchmark visual affordance segmentation, UMD [18], CAD120 [23] and IIT-AFF [19] are respectively developed recently. All datasets feature affordance segmentation on RGBD images covering from 10-20 objects, 6-9 affordance types and 3k-10k labelled images. In particular, IAF-IIT and CAD120 capture complex scenes while UMD mainly focuses on well-controlled scenes. Nevertheless, none of these datasets carry the rich geometric properties of objects that robotic application would expect and only a single view-point is present. As a result, these datasets no longer pose challenges to modern computer vision techniques.

With the easy access to 3D point cloud data, e.g. collected from LiDAR and SFM, and potential application in robotics, atunomous driving, etc., there is a recent surge in research towards 3D point cloud. ShapeNet [1] collected 3D CAD models from open-sourced 3D repositories, with more than 3,000,000 models and 3,135 object categories. It was further developed by [29] for shape part segmentation. Partially motivated by affordance understanding, the subsequent PartNet dataset [17] was proposed with 26k objects, featuring fine-grained semantic segmentation task. Hierarchical segmentation was also addressed by a recursive part decomposition [31]. Though affordance is briefly mentioned as the motivation for creating above 3D shape datasets, to the best of our knowledge, there is no existing dataset which explicitly addresses the task of visual affordance prediction. The only known attempt on 3D shape functionality understanding [9] is still limited to a few types

https://3dwarehouse.sketchup.com

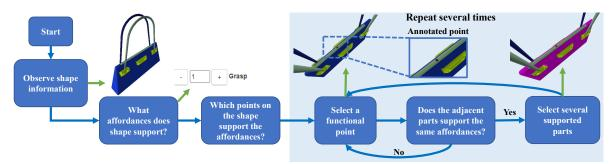


Figure 2. The annotation workflow. The blue arrows indicate the annotation procedures, the green arrows refer to the corresponding 3D GUI actions. The annotators are first asked to determine the supported affordance classes and then select the functional points. The annotators need to confirm whether the adjacent parts support the same affordances.

of objects and did not make connection to the well-studied visual affordance understanding in 2D image domains. In contrast, we created a new benchmark for visual affordance estimation on 3D point cloud. The affordance types are selectively inherited from a summary of existing works and annotations are made on 3D point cloud data directly.

3. Dataset Construction

We present 3D AffordanceNet as a dataset for affordance estimation 3D point cloud. To construct this dataset, we first define a set of affordance types by referring to the existing visual affordance works [8]. Raw 3D shape data are collected from the shapes in PartNet [17] which covers common object types in typical indoor scenes. A questionanswering 3D GUI is developed to collect raw point-wise annotation on mesh shapes. In total, we hired 42 professional annotators for annotations, the average annotation time per shape is 2 minutes and each shape is annotated by 3 annotators.Finally, label propagation is employed to obtain probabilistic ground-truth for the shape point cloud.

3.1. Affordance Type

We refer to [8] for a full review of affordance types adopted in visual affordance research. From the full list of possible affordances, we select those suitable for 3D objects present in PartNet [17] and remove the irrelevant ones, e.g. 'reachable' and 'carryable'. Overall, we filter out 18 categories of affordances, namely 'grasp', 'lift', 'contain', 'open', 'lay', 'sit', 'support', 'wrap-grasp', 'pour', 'display', 'push', 'pull', 'listen', 'wear', 'press', 'cut', 'stab', and 'move'. Then, we associate the affordance types to each category of object in PartNet according to its attributes and functionality that it can afford to interact with human or robot. For example, a chair is 'sittable' but not 'lavable', a table can afford 'support' but not 'contain', etc. The affordances of each category are shown in Tab. 2. The annotators are allowed to freely determine where the affordance locates on the object, e.g. 'grasp' of bag can be annotated at its handle, webbing or straps. Notice that we allow the annotators to select the supported affordance for each shape,

thus some shapes may not have all affordances defined for its own shape category.

3.2. Annotation Interface

We created a web-based 3D GUI to collect raw annotations. The process of annotation is designed to be a question-answering workflow as illustrated in Fig. 2. A user is given one shape at a time visualized in 3D. Each individual parts are colored according to the pre-defined colormap in PartNet dataset [17]. Annotators are allowed to freely rotate, translate and change the scale of the shape using mouse, which allow the annotators to observe the shape from more angles. After observation, annotators are first asked to determine the supported affordances by choosing from a list ('What affordances does this shape support?'). Considering that some annotators may not understand the affordances, we provide the explanation of each affordance on the interface. Annotators are then asked to select keypoints that support the specified affordance ('What points on the shape support the affordance?'). At least 3 keypoints will be labeled by one annotator for each affordance. Annotators will also decide whether the selected affordance will propagate beyond the part which the labeled keypoint sits on. If yes, annotators are asked to select eligible parts that the affordance can propagate to, otherwise, more annotations will be made on the same part until enough keypoints are collected.

The questions that the annotation interface proposes for each affordance directly determine how the annotators perceive the affordances. Therefore, we define questions carefully tailored for each affordance. Some questions are shown in Tab. 1. A complete list of affordance question is given in the supplementary material.

3.3. Ground-Truth Construction

After obtaining affordance keypoints, we propagate labels to all points on the shape to create ground-truth for downstream learning tasks. We first record the coordinates of the selected keypoints. We then propagate the labels to N points densely sampled on the shape mesh surface, note

Affordance	Object	Question
Lay	Bed	If you were to lie on this bed, which points would you lie on the bed?
Grasp	Earphone	If you want to grab this earphone, where will your palm position be?
Lift	Bag	If you want to lift this bag, at which points are your finger most likely to carry the bag?
Sit	Chair	If you were sitting on this chair, on which points would you sit?
Move	Table	If you want to move this table, at which points on this table will you exert your strength?
Open	Trash Can	If you want to open the lid of this trash can, from which points on the trash can you open it?
Pour	Bottle	Suppose there is water in the bottle, and you want to pour the water out of the bottle. From which points on the bottle will the water flow out?
Press	Laptop	If you want to press keys on a computer keyboard, which points on the keyboard would you press?
Contain	Microwave	If you put something in the microwave, at which points in the microwave would you put the object?
Support	Table	If you want to put something on the table, at which points on the table would you put the object?

Table 1. Some examples of the proposed questions for affordance annotation.



Figure 3. The example of annotated data. Different affordances are shown in different colors, points annotated with multiple affordances are colored by the affordance that has the highest scores. The brighter the color, the higher the score.

that we only propagate on the parts that support the specific affordance that are recorded during user annotation. Formally, we construct a kNN graph on sampled points where the adjacency matrix \mathbf{A} writes as,

$$a_{ij} = \begin{cases} \|\mathbf{v}_i - \mathbf{v}_j\|_2, \mathbf{v}_j \in NN_k(\mathbf{v}_i) \\ 0, \quad otherwise \end{cases}$$
(1)

where \mathbf{v} is the xyz spatial coordinate of point and NN_k denotes the set of k nearest neighbors. The adjacency matrix is symmetrized by $\mathbf{W} = 1/2(\mathbf{A} + \mathbf{A}^{\top})$. Then we normalize the adjacency matrix by $\widetilde{\mathbf{W}} = \mathbf{D}^{-0.5}\mathbf{W}\mathbf{D}^{-0.5}$. where \mathbf{D} is the degree matrix. Finally the scores \mathbf{S} for all points is propagated by the closed-form solution $\mathbf{S} = (\mathbf{I} - \alpha \widetilde{\mathbf{W}}^{-1})\mathbf{Y}$. where $\mathbf{Y} \in \{0, 1\}^{N \times 18}$ is the one-hot label vector and 1 indicates positive label. α is a hyper-parameter controlling the decreasing speed of \mathbf{S} , we empirically set α to 0.998 throughout the experiments. Finally we linearly normalize \mathbf{S} to the range between 0 and 1 so that it is a probabilistic score. Example shapes with propagated affordance ground-truth are shown in Fig. 3.

3.4. Statistics

The final dataset provides well-defined visual affordance score map annotations for 22949 shapes from 23 shape categories with at most 5 affordance types defined for each category. From the perspective of affordance categories, 3D AfffodanceNet contains 56307 affordance annotations from 18 affordance classes. It is worth noting that due to the multi-label nature, each point could be labeled with multiple affordances. More details of the dataset are presented in Tab. 2 and Tab. 3.

Object	Affordance	Num
Bag	grasp, lift, contain, open	125
Bed	lay, sit, support	181
Bowl	contain, wrap-grasp, pour	187
Clock	display	524
Dishwasher	open, contain	166
Display	display	887
Door	open, push, pull	220
Earphone	grasp, listen	223
Faucet	grasp, open	628
Hat	grasp, wear	222
Storage Furniture	contain, open	2186
Keyboard	press	156
Knife	grasp, cut, stab	314
Laptop	display, press	421
Microwave	open, contain, support	184
Mug	contain, pour, wrap-grasp, grasp	190
Refrigerator	contain, open	185
Chair	sit, support, move	6113
Scissors	grasp, cut, stab	68
Table	support, move	7990
Trash Can	contain, pour, open	315
Vase	contain, pour, wrap-grasp	1048
Bottle	contain, open, wrap-grasp, grasp, pour	411

Table 2. 3D AffordanceNet statistics. The first column shows the object category. The second column shows the defined affordance classes for each category. The third column shows the amount of each shape semantic category.

4. Tasks and Benchmarks

In this section, we benchmark three tasks to demonstrate the 3D AfffodanceNet dataset, namely, full-shape, partialview and rotation-invariant affordance estimation. The 3D AffordanceNet dataset is split into train, validation and test

-	Support	Move	Sit	Contain	Open	Grasp	Pour	Display	Wrap-Grasp
#Annot	14848	14540	6516	5155	4506	2253	2086	1914	1889
	Press	Cut	Stab	Wear	Listen	Pull	Push	Lay	Lift
#Annot	588	393	393	231	228	225	225	194	123
m 1 1 /			0					0	

Table 3. The number of shapes that are positive for each category of affordance.

sets with a ratio of 70%, 10% and 20%, respectively according to the shape semantic category. The first experiment estimates point-wise affordance given full 3D point cloud as input. The second experiment estimates the affordance of partially visible objects observed from different viewpoints. The last experiment estimates the affordance of rotated 3D objects under two different rotation settings. We also create a semi-supervised affordance estimation benchmark to explore the opportunity of exploiting unlabeled data for affordance estimation.

4.1. Full-Shape Affordance Estimation

Given an object as 3D point cloud without knowing the affordances supported by the object, the full-shape affordance estimation task aims to estimate the supported affordance type and predict the point-wise probabilistic score of affordance. We show that state-of-the-art 3D point cloud segmentation networks predict reasonable results on 3D AffordanceNet.

Network and Training. We evaluate three network architecture, namely PointNet++[20], DGCNN[27] and U-Net[28] for this task. To obtain the point-wise score, we utilized the segmentation branch of PointNet++ and DGCNN as shared backbones to extract features for each point, then for each affordance type, we pass the features through multiple classification heads and used a sigmoid function to obtain the posterior scores. The classification heads were set up for each affordance category individually while the backbone networks were shared. We use cross-entropy loss L_{CE} for training the network as below,

$$l_{CE} = \frac{1}{N} \sum_{i}^{M} \sum_{j}^{N} -(1 - t_{ij}) log(1 - p_{ij}) - t_{ij} log(p_{ij})$$
(2)

where M is the total number of affordance types, N is the number of points within each shape, s_{ij} is the ground truth score of *j*th point of *i*th affordance category and p_{ij} is the predicted score.

Since the points with zero score account for a relatively large proportion of the total dataset, we further propose to use dice loss [15] to mitigate the imbalance issue. The dice loss l_{DICE} is defined as:

$$l_{DICE} = \sum_{i}^{M} 1 - \frac{\sum_{j}^{N} s_{i,j} p_{i,j} + \epsilon}{\sum_{j}^{N} s_{i,j} + p_{i,j} + \epsilon} - \frac{\sum_{j}^{N} (1 - s_{i,j})(1 - p_{i,j}) + \epsilon}{\sum_{j}^{N} 2 - s_{i,j} - p_{i,j} + \epsilon}$$
(3)

Finally the loss function is defined as $l = l_{CE} + l_{DICE}$. We train PointNet++ and DGCNN on the 3D AffordanceNet us-

ing the default training strategies and hyper-parameters described in respective papers[20, 27]. For Unet, we fine-tune the network initialized by the pre-trained weight provided by PointContrast[28].

Evaluation and Results. We evaluate four metrics for affordance estimation, including mean Average Precision (mAP) scores, mean squared error (MSE), Area Under ROC Curve (AUC) and average Intersection Over Union (aIoU). For AP, we calculate the Precision-Recall Curve and AP is calculated for each affordance. For AUC, we report the area under ROC Curve. For MSE, we calculate mean squared error of each affordance category and sum up the results from all affordance categories. For aIoU, we gradually tune up the threshold from 0 to 0.99 with 0.01 step to binarize the prediction, and the aIoU is the arithmetic average of all IoUs at each threshold. Except for the MSE, all the other metrics for each category are averaged over all shapes, a.k.a. macro-average. For each affordance category, the groundtruth map is binarized with 0.5 threshold before evaluation. The results are reported in Tab. 4 under the Full-Shape section and some qualitative examples from PointNet++ are selected and visualized in Fig. 4.

As shown in Tab. 4, the performances of three networks are close and all achieve a relatively low aIOU score, which indicates that affordance estimation is still a challenging task. Comparing the second row of Fig. 4 to corresponding ground truth, we found that PointNet++ produces some reasonable results. For example, the estimations of *grasp* on a *bag* are successfully localized on both the handles and the webbing. However, the results of *pour* on a *bottle* fail since the network predicts the scores mainly on the lid of the bottle rather than the body edge of the bottle where is the place that the water flow out. More qualitative examples are given in the supplementary.

Room for Performance Improvement The performances of PointNet++ and DGCNN on the tasks mentioned above are relatively weak. Hence, we evaluate the trained network on full-shape affordance estimation task over the training, validation and testing sets to investigate the room for performance improvement with results reported in Tab. 5. From the results we observe that both two networks still underfit, meaning that the proposed affordance estimation task is very challenging for existing point cloud analysis networks.

4.2. Partial-View Affordance Estimation

Although complete point clouds or meshes can provide detailed geometric information for affordance estimation, in real-world application scenarios, we can only expect partial view of 3D shapes, represented as partial point cloud. Therefore, another important task we are concerned with is to estimate the affordance from partial point cloud.

Network and Training. To obtain partial point clouds, we follow [11] to synthesize point cloud observed from certain

Full-shape	Avg	Grasp	Lift	Contain	Open	Lay	Sit	Support	Wrap.	Pour	Display	Push	Pull	Listen	Wear	Press	Move	Cut	Stab
P_mAP	48.0	43.4	75.1	56.9	46.6	63.0	81.1	52.5	19.0	46.9	59.3	20.5	37.9	41.6	20.4	31.4	35.3	41.1	90.9
P_AUC	87.4	82.8	97.1	89.3	90.6	92.6	96.0	89.7	72.6	89.2	90.6	83.1	85.3	85.9	67.9	90.9	79.0	91.4	98.8
P_aIOU	19.3	15.7	41.2	22.2	20.2	30.0	38.1	17.5	4.0	18.2	25.6	6.5	12.7	14.0	6.5	11.2	8.5	15.2	40.9
P_MSE	0.059	0.003	0.0001	0.006	0.003	0.0005	0.005	0.012	0.002	0.002	0.002	0.0007	0.0002	0.0006	0.0005	0.0006	0.021	0.0003	0.0001
D_mAP	46.4	43.9	85.2	57.6	51.8	12.3	80.9	54.0	20.7	47.7	65.5	20.5	40.5	36.0	18.3	34.2	35.5	40.2	91.4
D_AUC	85.5	82.5	98.7	89.9	91.6	50.1	96.1	90.2	74.6	89.2	92.1	85.0	89.7	86.1	61.9	91.8	78.9	91.7	98.7
D_aIOU	17.8	13.9	40.2	21.6	25.4	1.0	34.9	18.8	5.6	17.7	32.1	5.5	11.8	11.9	5.9	14.8	9.9	14.5	35.4
D_MSE	0.08	0.003	0.0001	0.007	0.003	0.0006	0.006	0.013	0.007	0.005	0.002	0.002	0.0006	0.002	0.002	0.0007	0.025	0.0002	0.0001
U_mAP	47.4	42.6	75.7	56.6	45.9	60.6	80.8	53.7	19.1	45.0	61.5	19.7	36.5	37.4	20.4	33.9	35.2	39.8	89.0
U_AUC	86.3	79.8	94.3	88.8	88.5	88.2	95.8	89.7	72.9	87.1	90.2	81.4	84.0	82.9	70.3	91.6	79.2	90.8	98.5
U_aIOU	19.7	13.7	41.2	22.4	20.8	29.4	37.3	18.6	4.7	18.3	32.4	6.2	13.0	13.1	4.4	14.5	9.2	14.2	41.5
U_MSE	0.063	0.003	0.0003	0.006	0.003	0.0006	0.005	0.014	0.002	0.002	0.002	0.0006	0.0002	0.0007	0.0003	0.0008	0.021	0.0002	0.0001
Partial	Avg	Grasp	Lift	Contain	Open	Lay	Sit	Support	Wrap.	Pour	Display	Push	Pull	Listen	Wear	Press	Move	Cut	Stab
P_mAP	45.7	43.2	80.6	41.9	48.5	52.6	69.8	45.5	20.0	47.0	52.5	24.1	36.5	42.1	15.3	30.7	37.8	43.3	92.6
P_AUC	85.2	81.2	96.2	83.3	87.9	86.7	95.0	86.5	71.3	88.4	85.2	84.9	86.1	84.2	64.1	84.7	79.6	90.2	98.8
P_aIOU	16.9	14.4	45.6	13.2	21.6	25.2	31.0	11.2	3.6	17.8	19.3	5.7	11.5	13.4	2.4	12.4	6.2	13.5	37.8
P_MSE	0.062	0.003	0.0001	0.005	0.003	0.0006	0.004	0.013	0.002	0.002	0.002	0.0002	0.0001	0.0007	0.0004	0.0006	0.025	0.0003	0.0001
D_mAP	42.2	40.1	83.8	38.5	44.5	46.6	67.3	43.9	19.6	44.8	50.3	15.7	28.6	19.9	17.7	26.9	35.6	43.3	92.1
D_AUC	83.7	80.3	97.0	80.8	86.8	82.6	94.6	87.0	70	86.8	81.7	83.6	86.0	75	64.1	83.0	78.5	90.0	99.1
D_aIOU	13.8	13.3	37.9	8.6	16.0	15.5	27.2	13.5	3.2	13.9	13.8	3.9	4.3	8.4	5.2	5.7	8.2	13.3	36.8
D_MSE	0.069	0.005	0.0002	0.005	0.004	0.0006	0.004	0.013	0.003	0.002	0.002	0.001	0.001	0.002	0.003	0.0004	0.022	0.0004	0.0001
U_mAP	43.0	40.8	73.2	41.2	47.6	44.6	68.9	45.3	18.5	45.2	53.2	19.5	29.6	38.9	11.1	29.6	36.7	39.1	90.8
U_AUC	83.2	78.9	94.6	81.7	87.1	80.4	94.5	87.0	69.3	87.5	84.4	80.9	79.2	84.2	56.4	84.9	77.7	89.3	98.7
U_aIOU	16.8	14.7	38.1	15.0	21.1	20.8	33.5	14.4	4.3	18.9	20.4	5.3	8.2	10.9	1.0	14.7	9.0	15.9	35.8
U_MSE	0.065	0.003	0.0002	0.006	0.003	0.001	0.006	0.012	0.003	0.003	0.002	0.0003	0.0002	0.0003	0.0006	0.0008	0.022	0.0007	0.0002
Rotate z	Avg	Grasp	Lift	Contain	Open	Lay	Sit	Support	Wrap.	Pour	Display	Push	Pull	Listen	Wear	Press	Move	Cut	Stab
P_mAP	47.3	43.1	85.7	58.1	39.6	62.7	80.6	53.8	20.4	47.5	47.2	21.8	34.8	39.7	19.0	28.1	36.3	40.4	91.9
P_mAP P_AUC	47.3 87.0	43.1 82.0	85.7 97.9	58.1 89.5	39.6 86.2	62.7 91.1	80.6 95.9	53.8 90.1	20.4 74.2	47.5 89.4	47.2 87.1	21.8 85.4	34.8 87.9	39.7 84.3	19.0 67.0	28.1 88.5	36.3 80.3	40.4 91.5	91.9 98.5
P_mAP P_AUC P_aIOU	47.3 87.0 18.7	43.1 82.0 15.5	85.7 97.9 45.4	58.1 89.5 22.4	39.6 86.2 17.6	62.7 91.1 26.0	80.6 95.9 38.0	53.8 90.1 18.3	20.4 74.2 4.6	47.5 89.4 19.5	47.2 87.1 17.4	21.8 85.4 7.0	34.8 87.9 10.5	39.7 84.3 13.9	19.0 67.0 6.9	28.1 88.5 9.2	36.3 80.3 8.8	40.4 91.5 14.8	91.9 98.5 40.6
P_mAP P_AUC P_aIOU P_MSE	47.3 87.0 18.7 0.06	43.1 82.0 15.5 0.003	85.7 97.9 45.4 0.0001	58.1 89.5 22.4 0.006	39.6 86.2 17.6 0.003	62.7 91.1 26.0 0.0006	80.6 95.9 38.0 0.005	53.8 90.1 18.3 0.012	20.4 74.2 4.6 0.002	47.5 89.4 19.5 0.002	47.2 87.1 17.4 0.003	21.8 85.4 7.0 0.001	34.8 87.9 10.5 0.0003	39.7 84.3 13.9 0.0007	19.0 67.0 6.9 0.0007	28.1 88.5 9.2 0.0005	36.3 80.3 8.8 0.02	40.4 91.5 14.8 0.0003	91.9 98.5 40.6 0.0001
P_mAP P_AUC P_aIOU P_MSE D_mAP	47.3 87.0 18.7 0.06 44.8	43.1 82.0 15.5 0.003 42.2	85.7 97.9 45.4 0.0001 82.9	58.1 89.5 22.4 0.006 58.2	39.6 86.2 17.6 0.003 45.2	62.7 91.1 26.0 0.0006 17.3	80.6 95.9 38.0 0.005 78.8	53.8 90.1 18.3 0.012 52.4	20.4 74.2 4.6 0.002 20.3	47.5 89.4 19.5 0.002 46.7	47.2 87.1 17.4 0.003 58.5	21.8 85.4 7.0 0.001 21.6	34.8 87.9 10.5 0.0003 45.2	39.7 84.3 13.9 0.0007 28.5	19.0 67.0 6.9 0.0007 16.8	28.1 88.5 9.2 0.0005 29.6	36.3 80.3 8.8 0.02 35.0	40.4 91.5 14.8 0.0003 36.4	91.9 98.5 40.6 0.0001 90.8
P_MAP P_AUC P_aIOU P_MSE D_MAP D_AUC	47.3 87.0 18.7 0.06 44.8 84.9	43.1 82.0 15.5 0.003 42.2 80.8	85.7 97.9 45.4 0.0001 82.9 98.2	58.1 89.5 22.4 0.006 58.2 89.9	39.6 86.2 17.6 0.003 45.2 87.9	62.7 91.1 26.0 0.0006 17.3 54.9	80.6 95.9 38.0 0.005 78.8 95.8	53.8 90.1 18.3 0.012 52.4 89.9	20.4 74.2 4.6 0.002 20.3 74.0	47.5 89.4 19.5 0.002 46.7 89.5	47.2 87.1 17.4 0.003 58.5 90.6	21.8 85.4 7.0 0.001 21.6 84.7	34.8 87.9 10.5 0.0003 45.2 89.4	39.7 84.3 13.9 0.0007 28.5 81.0	19.0 67.0 6.9 0.0007 16.8 64.4	28.1 88.5 9.2 0.0005 29.6 89.2	36.3 80.3 8.8 0.02 35.0 79.7	40.4 91.5 14.8 0.0003 36.4 90.6	91.9 98.5 40.6 0.0001 90.8 98.4
P_mAP P_AUC P_aIOU P_MSE D_mAP D_AUC D_AIOU	47.3 87.0 18.7 0.06 44.8 84.9 16.1	43.1 82.0 15.5 0.003 42.2 80.8 13.6	85.7 97.9 45.4 0.0001 82.9 98.2 36.1	58.1 89.5 22.4 0.006 58.2 89.9 19.6	39.6 86.2 17.6 0.003 45.2 87.9 21.2	62.7 91.1 26.0 0.0006 17.3 54.9 1.0	80.6 95.9 38.0 0.005 78.8 95.8 29.2	53.8 90.1 18.3 0.012 52.4 89.9 18.5	20.4 74.2 4.6 0.002 20.3 74.0 3.4	47.5 89.4 19.5 0.002 46.7 89.5 13.6	47.2 87.1 17.4 0.003 58.5 90.6 25.3	21.8 85.4 7.0 0.001 21.6 84.7 5.7	34.8 87.9 10.5 0.0003 45.2 89.4 13.6	39.7 84.3 13.9 0.0007 28.5 81.0 11.3	19.0 67.0 6.9 0.0007 16.8 64.4 5.7	28.1 88.5 9.2 0.0005 29.6 89.2 13.1	36.3 80.3 8.8 0.02 35.0 79.7 9.7	40.4 91.5 14.8 0.0003 36.4 90.6 13.6	91.9 98.5 40.6 0.0001 90.8 98.4 36.3
P_mAP P_AUC P_aIOU P_MSE D_mAP D_AUC D_AIOU D_MSE	47.3 87.0 18.7 0.06 44.8 84.9 16.1 0.074	43.1 82.0 15.5 0.003 42.2 80.8 13.6 0.003	85.7 97.9 45.4 0.0001 82.9 98.2 36.1 0.0001	58.1 89.5 22.4 0.006 58.2 89.9 19.6 0.007	39.6 86.2 17.6 0.003 45.2 87.9 21.2 0.003	62.7 91.1 26.0 0.0006 17.3 54.9 1.0 0.0006	80.6 95.9 38.0 0.005 78.8 95.8 29.2 0.007	53.8 90.1 18.3 0.012 52.4 89.9 18.5 0.013	20.4 74.2 4.6 0.002 20.3 74.0 3.4 0.005	47.5 89.4 19.5 0.002 46.7 89.5 13.6 0.004	47.2 87.1 17.4 0.003 58.5 90.6 25.3 0.002	21.8 85.4 7.0 0.001 21.6 84.7 5.7 0.003	34.8 87.9 10.5 0.0003 45.2 89.4 13.6 0.0008	39.7 84.3 13.9 0.0007 28.5 81.0 11.3 0.002	19.0 67.0 6.9 0.0007 16.8 64.4 5.7 0.002	28.1 88.5 9.2 0.0005 29.6 89.2 13.1 0.0009	36.3 80.3 8.8 0.02 35.0 79.7 9.7 0.021	40.4 91.5 14.8 0.0003 36.4 90.6 13.6 0.0004	91.9 98.5 40.6 0.0001 90.8 98.4 36.3 0.0001
P_mAP P_AUC P_aIOU P_MSE D_mAP D_AUC D_aIOU D_MSE U_mAP	47.3 87.0 18.7 0.06 44.8 84.9 16.1 0.074 46.1	43.1 82.0 15.5 0.003 42.2 80.8 13.6 0.003 42.7	85.7 97.9 45.4 0.0001 82.9 98.2 36.1 0.0001 74.4	58.1 89.5 22.4 0.006 58.2 89.9 19.6 0.007 56.1	39.6 86.2 17.6 0.003 45.2 87.9 21.2 0.003 40.4	62.7 91.1 26.0 0.0006 17.3 54.9 1.0 0.0006 58.4	80.6 95.9 38.0 0.005 78.8 95.8 29.2 0.007 81.2	53.8 90.1 18.3 0.012 52.4 89.9 18.5 0.013 54.9	20.4 74.2 4.6 0.002 20.3 74.0 3.4 0.005 18.5	47.5 89.4 19.5 0.002 46.7 89.5 13.6 0.004 44.7	47.2 87.1 17.4 0.003 58.5 90.6 25.3 0.002 56.4	21.8 85.4 7.0 0.001 21.6 84.7 5.7 0.003 20.7	34.8 87.9 10.5 0.0003 45.2 89.4 13.6 0.0008 35.3	39.7 84.3 13.9 0.0007 28.5 81.0 11.3 0.002 36.8	19.0 67.0 6.9 0.0007 16.8 64.4 5.7 0.002 17.4	28.1 88.5 9.2 0.0005 29.6 89.2 13.1 0.0009 31.6	36.3 80.3 8.8 0.02 35.0 79.7 9.7 0.021 35.6	40.4 91.5 14.8 0.0003 36.4 90.6 13.6 0.0004 36.2	91.9 98.5 40.6 0.0001 90.8 98.4 36.3 0.0001 88.8
P_mAP P_AUC P_AIOU P_MSE D_mAP D_AUC D_AIOU D_MSE U_mAP U_AUC	47.3 87.0 18.7 0.06 44.8 84.9 16.1 0.074 46.1 86.1	43.1 82.0 15.5 0.003 42.2 80.8 13.6 0.003 42.7 81.2	85.7 97.9 45.4 0.0001 82.9 98.2 36.1 0.0001 74.4 95.8	58.1 89.5 22.4 0.006 58.2 89.9 19.6 0.007 56.1 87.5	39.6 86.2 17.6 0.003 45.2 87.9 21.2 0.003 40.4 85.9	62.7 91.1 26.0 0.0006 17.3 54.9 1.0 0.0006 58.4 88.4	80.6 95.9 38.0 0.005 78.8 95.8 29.2 0.007 81.2 95.8	53.8 90.1 18.3 0.012 52.4 89.9 18.5 0.013 54.9 90.2	20.4 74.2 4.6 0.002 20.3 74.0 3.4 0.005 18.5 72.2	47.5 89.4 19.5 0.002 46.7 89.5 13.6 0.004 44.7 87.6	47.2 87.1 17.4 0.003 58.5 90.6 25.3 0.002 56.4 87.9	21.8 85.4 7.0 0.001 21.6 84.7 5.7 0.003 20.7 85.1	34.8 87.9 10.5 0.0003 45.2 89.4 13.6 0.0008 35.3 87.9	39.7 84.3 13.9 0.0007 28.5 81.0 11.3 0.002 36.8 83.2	19.0 67.0 6.9 0.0007 16.8 64.4 5.7 0.002 17.4 63.1	28.1 88.5 9.2 0.0005 29.6 89.2 13.1 0.0009 31.6 90.0	36.3 80.3 8.8 0.02 35.0 79.7 9.7 0.021 35.6 78.9	40.4 91.5 14.8 0.0003 36.4 90.6 13.6 0.0004 36.2 90.3	91.9 98.5 40.6 0.0001 90.8 98.4 36.3 0.0001 88.8 98.4
P_mAP P_AUC P_AIOU P_MSE D_mAP D_AUC D_AIOU D_MSE U_mAP U_AUC U_AIOU	47.3 87.0 18.7 0.06 44.8 84.9 16.1 0.074 46.1 86.1 18.9	43.1 82.0 15.5 0.003 42.2 80.8 13.6 0.003 42.7 81.2 15.5	85.7 97.9 45.4 0.0001 82.9 98.2 36.1 0.0001 74.4 95.8 39.6	58.1 89.5 22.4 0.006 58.2 89.9 19.6 0.007 56.1 87.5 21.8	39.6 86.2 17.6 0.003 45.2 87.9 21.2 0.003 40.4 85.9 18.4	62.7 91.1 26.0 0.0006 17.3 54.9 1.0 0.0006 58.4 88.4 24.7	80.6 95.9 38.0 0.005 78.8 95.8 29.2 0.007 81.2 95.8 38.4	53.8 90.1 18.3 0.012 52.4 89.9 18.5 0.013 54.9 90.2 18.9	20.4 74.2 4.6 0.002 20.3 74.0 3.4 0.005 18.5 72.2 4.5	47.5 89.4 19.5 0.002 46.7 89.5 13.6 0.004 44.7 87.6 18.6	47.2 87.1 17.4 0.003 58.5 90.6 25.3 0.002 56.4 87.9 26.9	21.8 85.4 7.0 0.001 21.6 84.7 5.7 0.003 20.7 85.1 6.6	34.8 87.9 10.5 0.0003 45.2 89.4 13.6 0.0008 35.3 87.9 12.2	39.7 84.3 13.9 0.0007 28.5 81.0 11.3 0.002 36.8 83.2 14.5	$ \begin{array}{r} 19.0\\67.0\\6.9\\0.0007\\16.8\\64.4\\5.7\\0.002\\17.4\\63.1\\5.1\end{array} $	28.1 88.5 9.2 0.0005 29.6 89.2 13.1 0.0009 31.6 90.0 14.1	36.3 80.3 8.8 0.02 35.0 79.7 9.7 0.021 35.6 78.9 9.9	40.4 91.5 14.8 0.0003 36.4 90.6 13.6 0.0004 36.2 90.3 12.1	91.9 98.5 40.6 0.0001 90.8 98.4 36.3 0.0001 88.8 98.4 37.7
P_mAP P_AUC P_AIOU P_MSE D_MAP D_AUC D_AIOU D_MSE U_mAP U_AUC U_AIOU U_MSE	47.3 87.0 18.7 0.06 44.8 84.9 16.1 0.074 46.1 86.1 18.9 0.06	43.1 82.0 15.5 0.003 42.2 80.8 13.6 0.003 42.7 81.2 15.5 0.003	85.7 97.9 45.4 0.0001 82.9 98.2 36.1 0.0001 74.4 95.8	58.1 89.5 22.4 0.006 58.2 89.9 19.6 0.007 56.1 87.5 21.8 0.006	39.6 86.2 17.6 0.003 45.2 87.9 21.2 0.003 40.4 85.9 18.4 0.003	62.7 91.1 26.0 0.0006 17.3 54.9 1.0 0.0006 58.4 88.4 24.7 0.0004	80.6 95.9 38.0 0.005 78.8 95.8 29.2 0.007 81.2 95.8	53.8 90.1 18.3 0.012 52.4 89.9 18.5 0.013 54.9 90.2 18.9 0.013	$\begin{array}{c} 20.4 \\ 74.2 \\ 4.6 \\ 0.002 \\ 20.3 \\ 74.0 \\ 3.4 \\ 0.005 \\ 18.5 \\ 72.2 \\ 4.5 \\ 0.002 \end{array}$	47.5 89.4 19.5 0.002 46.7 89.5 13.6 0.004 44.7 87.6	47.2 87.1 17.4 0.003 58.5 90.6 25.3 0.002 56.4 87.9 26.9 0.002	21.8 85.4 7.0 0.001 21.6 84.7 5.7 0.003 20.7 85.1 6.6 0.0007	34.8 87.9 10.5 0.0003 45.2 89.4 13.6 0.0008 35.3 87.9	39.7 84.3 13.9 0.0007 28.5 81.0 11.3 0.002 36.8 83.2	19.0 67.0 6.9 0.0007 16.8 64.4 5.7 0.002 17.4 63.1	28.1 88.5 9.2 0.0005 29.6 89.2 13.1 0.0009 31.6 90.0	36.3 80.3 8.8 0.02 35.0 79.7 9.7 0.021 35.6 78.9	40.4 91.5 14.8 0.0003 36.4 90.6 13.6 0.0004 36.2 90.3	91.9 98.5 40.6 0.0001 90.8 98.4 36.3 0.0001 88.8 98.4
P_mAP P_AUC P_AIOU P_MSE D_MAP D_AUC D_AIOU D_MSE U_mAP U_AUC U_aIOU U_MSE Rotate SO(3)	47.3 87.0 18.7 0.06 44.8 84.9 16.1 0.074 46.1 86.1 18.9 0.06 Avg	43.1 82.0 15.5 0.003 42.2 80.8 13.6 0.003 42.7 81.2 15.5	85.7 97.9 45.4 0.0001 82.9 98.2 36.1 0.0001 74.4 95.8 39.6 0.0001 Lift	58.1 89.5 22.4 0.006 58.2 89.9 19.6 0.007 56.1 87.5 21.8	39.6 86.2 17.6 0.003 45.2 87.9 21.2 0.003 40.4 85.9 18.4 0.003 Open	62.7 91.1 26.0 0.0006 17.3 54.9 1.0 0.0006 58.4 88.4 24.7 0.0004 Lay	80.6 95.9 38.0 0.005 78.8 95.8 29.2 0.007 81.2 95.8 38.4 0.005	53.8 90.1 18.3 0.012 52.4 89.9 18.5 0.013 54.9 90.2 18.9 0.013 Support	20.4 74.2 4.6 0.002 20.3 74.0 3.4 0.005 18.5 72.2 4.5 0.002 Wrap.	47.5 89.4 19.5 0.002 46.7 89.5 13.6 0.004 44.7 87.6 18.6 0.002	47.2 87.1 17.4 0.003 58.5 90.6 25.3 0.002 56.4 87.9 26.9 0.002 Display	21.8 85.4 7.0 0.001 21.6 84.7 5.7 0.003 20.7 85.1 6.6	34.8 87.9 10.5 0.0003 45.2 89.4 13.6 0.0008 35.3 87.9 12.2 0.0002 Pull	39.7 84.3 13.9 0.0007 28.5 81.0 11.3 0.002 36.8 83.2 14.5 0.0008 Listen	19.0 67.0 6.9 0.0007 16.8 64.4 5.7 0.002 17.4 63.1 5.1 0.0004 Wear	28.1 88.5 9.2 0.0005 29.6 89.2 13.1 0.0009 31.6 90.0 14.1 0.0008 Press	36.3 80.3 8.8 0.02 35.0 79.7 9.7 0.021 35.6 78.9 9.9 0.021 Move	40.4 91.5 14.8 0.0003 36.4 90.6 13.6 0.0004 36.2 90.3 12.1 0.0003	91.9 98.5 40.6 0.0001 90.8 98.4 36.3 0.0001 88.8 98.4 37.7 0.0001
P_mAP P_AUC P_aIOU P_MSE D_mAP D_AUC D_aIOU D_MSE U_AUC U_aIOU U_AIOU U_AIOU U_MSE Rotate SO(3) P_mAP	47.3 87.0 18.7 0.06 44.8 84.9 16.1 0.074 46.1 86.1 18.9 0.06 Avg 41.8	43.1 82.0 15.5 0.003 42.2 80.8 13.6 0.003 42.7 81.2 15.5 0.003 Grasp 40.5	85.7 97.9 45.4 0.0001 82.9 98.2 36.1 0.0001 74.4 95.8 39.6 0.0001 Lift 78.5	58.1 89.5 22.4 0.006 58.2 89.9 19.6 0.007 56.1 87.5 21.8 0.006 Contain 42.4	39.6 86.2 17.6 0.003 45.2 87.9 21.2 0.003 40.4 85.9 18.4 0.003 Open 32.7	62.7 91.1 26.0 0.0006 17.3 54.9 1.0 0.0006 58.4 88.4 24.7 0.0004 Lay 38.4	80.6 95.9 38.0 0.005 78.8 95.8 29.2 0.007 81.2 95.8 38.4 0.005 Sit 74.5	53.8 90.1 18.3 0.012 52.4 89.9 18.5 0.013 54.9 90.2 18.9 0.013 Support 48.3	20.4 74.2 4.6 0.002 20.3 74.0 3.4 0.005 18.5 72.2 4.5 0.002 Wrap. 19.4	47.5 89.4 19.5 0.002 46.7 89.5 13.6 0.004 44.7 87.6 18.6 0.002 Pour 41.7	47.2 87.1 17.4 0.003 58.5 90.6 25.3 0.002 56.4 87.9 26.9 0.002 Display 41.1	21.8 85.4 7.0 0.001 21.6 84.7 5.7 0.003 20.7 85.1 6.6 0.0007 Push 19.7	34.8 87.9 10.5 0.0003 45.2 89.4 13.6 0.0003 35.3 87.9 12.2 0.0002 Pull 30.3	39.7 84.3 13.9 0.0007 28.5 81.0 11.3 0.002 36.8 83.2 14.5 0.0008 Listen 39.4	19.0 67.0 6.9 0.0007 16.8 64.4 5.7 0.002 17.4 63.1 5.1 0.0004 Wear 17.6	28.1 88.5 9.2 0.0005 29.6 89.2 13.1 0.0009 31.6 90.0 14.1 0.0008 Press 21.5	36.3 80.3 8.8 0.02 35.0 79.7 9.7 0.021 35.6 78.9 9.9 0.021 Move 34.6	40.4 91.5 14.8 0.0003 36.4 90.6 13.6 0.0004 36.2 90.3 12.1 0.0003 Cut 41.1	91.9 98.5 40.6 0.0001 90.8 98.4 36.3 0.0001 88.8 98.4 37.7 0.0001 Stab 90.6
P_mAP P_AUC P_AIOU P_MSE D_MAP D_AUC D_AIOU D_MSE U_mAP U_AUC U_aIOU U_MSE Rotate SO(3)	47.3 87.0 18.7 0.06 44.8 84.9 16.1 0.074 46.1 86.1 18.9 0.06 Avg	43.1 82.0 15.5 0.003 42.2 80.8 13.6 0.003 42.7 81.2 15.5 0.003 Grasp	85.7 97.9 45.4 0.0001 82.9 98.2 36.1 0.0001 74.4 95.8 39.6 0.0001 Lift	58.1 89.5 22.4 0.006 58.2 89.9 19.6 0.007 56.1 87.5 21.8 0.006 Contain	39.6 86.2 17.6 0.003 45.2 87.9 21.2 0.003 40.4 85.9 18.4 0.003 Open	62.7 91.1 26.0 0.0006 17.3 54.9 1.0 0.0006 58.4 88.4 24.7 0.0004 Lay	80.6 95.9 38.0 0.005 78.8 95.8 29.2 0.007 81.2 95.8 38.4 0.005 Sit	53.8 90.1 18.3 0.012 52.4 89.9 18.5 0.013 54.9 90.2 18.9 0.013 Support	20.4 74.2 4.6 0.002 20.3 74.0 3.4 0.005 18.5 72.2 4.5 0.002 Wrap.	47.5 89.4 19.5 0.002 46.7 89.5 13.6 0.004 44.7 87.6 18.6 0.002 Pour	47.2 87.1 17.4 0.003 58.5 90.6 25.3 0.002 56.4 87.9 26.9 0.002 Display	21.8 85.4 7.0 0.001 21.6 84.7 5.7 0.003 20.7 85.1 6.6 0.0007 Push	34.8 87.9 10.5 0.0003 45.2 89.4 13.6 0.0008 35.3 87.9 12.2 0.0002 Pull	39.7 84.3 13.9 0.0007 28.5 81.0 11.3 0.002 36.8 83.2 14.5 0.0008 Listen	19.0 67.0 6.9 0.0007 16.8 64.4 5.7 0.002 17.4 63.1 5.1 0.0004 Wear	28.1 88.5 9.2 0.0005 29.6 89.2 13.1 0.0009 31.6 90.0 14.1 0.0008 Press	36.3 80.3 8.8 0.02 35.0 79.7 9.7 0.021 35.6 78.9 9.9 0.021 Move	40.4 91.5 14.8 0.0003 36.4 90.6 13.6 0.0004 36.2 90.3 12.1 0.0003 Cut	91.9 98.5 40.6 0.0001 90.8 98.4 36.3 0.0001 88.8 98.4 37.7 0.0001 Stab
P_mAP P_AUC P_aIOU P_MSE D_mAP D_AUC D_aIOU D_MSE U_MAP U_AUC U_aIOU U_MSE Rotate SO(3) P_mAP P_AUC	47.3 87.0 18.7 0.06 44.8 84.9 16.1 0.074 46.1 86.1 18.9 0.06 Avg 41.8 83.3	43.1 82.0 15.5 0.003 42.2 80.8 13.6 0.003 42.7 81.2 15.5 0.003 Grasp 40.5 79.0	85.7 97.9 45.4 0.0001 82.9 98.2 36.1 0.0001 74.4 95.8 39.6 0.0001 Lift 78.5 93.6	58.1 89.5 22.4 0.006 58.2 89.9 19.6 0.007 56.1 87.5 21.8 0.006 Contain 42.4 81.1	39.6 86.2 17.6 0.003 45.2 87.9 21.2 0.003 40.4 85.9 18.4 0.003 Open 32.7 81.3	62.7 91.1 26.0 0.0006 17.3 54.9 1.0 0.0006 58.4 88.4 24.7 0.0006 Lay 38.4 79.6	80.6 95.9 38.0 0.005 78.8 95.8 29.2 0.007 81.2 95.8 38.4 0.005 Sit 74.5 93.9	53.8 90.1 18.3 0.012 52.4 89.9 18.5 0.013 54.9 90.2 18.9 0.013 Support 48.3 87.4	20.4 74.2 4.6 0.002 20.3 74.0 3.4 0.005 18.5 72.2 4.5 0.002 Wrap. 19.4 71.6	47.5 89.4 19.5 0.002 46.7 89.5 13.6 0.004 44.7 87.6 18.6 0.002 Pour 41.7 85.4	47.2 87.1 17.4 0.003 58.5 90.6 25.3 0.002 56.4 87.9 26.9 0.002 Display 41.1 83.7	21.8 85.4 7.0 0.001 21.6 84.7 5.7 0.003 20.7 85.1 6.6 0.0007 Push 19.7 83.1	34.8 87.9 10.5 0.0003 45.2 89.4 13.6 0.0008 35.3 87.9 12.2 0.0002 Pull 30.3 84.0	39.7 84.3 13.9 0.0007 28.5 81.0 11.3 0.002 36.8 83.2 14.5 0.0008 Listen 39.4 84.2	19.0 67.0 6.9 0.0007 16.8 64.4 5.7 0.002 17.4 63.1 5.1 0.002 17.4 63.1 5.1 0.002 17.6 64.8	28.1 88.5 9.2 0.0005 29.6 89.2 13.1 0.0009 31.6 90.0 14.1 0.0009 21.5 78.2	36.3 80.3 8.8 0.02 35.0 79.7 9.7 0.021 35.6 78.9 9.9 0.021 Move 34.6 78.6	40.4 91.5 14.8 0.0003 36.4 90.6 13.6 0.0004 36.2 90.3 12.1 0.0003 Cut 41.1 91.0	91.9 98.5 40.6 0.0001 90.8 98.4 36.3 0.0001 88.8 98.4 37.7 0.0001 Stab 90.6 90.6
P_mAP P_AUC P_AIOU P_MSE D_MAP D_AUC D_AIOU D_MSE U_MAP U_AUC U_MSE Rotate SO(3) P_mAP P_AUC P_AIOU	47.3 87.0 18.7 0.06 44.8 84.9 16.1 0.074 46.1 86.1 18.9 0.06 Avg 41.8 83.3 15.2	43.1 82.0 15.5 0.003 42.2 80.8 13.6 0.003 42.7 81.2 15.5 0.003 Grasp 40.5 79.0 12.8	85.7 97.9 45.4 0.0001 82.9 98.2 36.1 0.0001 74.4 95.8 39.6 0.0001 Lift 78.5 93.6 38.3	58.1 89.5 22.4 0.006 58.2 89.9 19.6 0.007 56.1 87.5 21.8 0.006 Contain 42.4 81.1 12.2	39.6 86.2 17.6 0.003 45.2 87.9 21.2 0.003 40.4 85.9 18.4 0.003 Open 32.7 81.3 13.1	62.7 91.1 26.0 0.0006 17.3 54.9 1.0 0.0006 58.4 88.4 24.7 0.0004 Lay 38.4 79.6 9.6	80.6 95.9 38.0 0.005 78.8 95.8 29.2 0.007 81.2 95.8 38.4 0.005 Sit 74.5 93.9 33.6	53.8 90.1 18.3 0.012 52.4 89.9 18.5 0.013 54.9 90.2 18.9 0.013 Support 48.3 87.4 16.5	20.4 74.2 4.6 0.002 20.3 74.0 3.4 0.005 18.5 72.2 4.5 0.005 Wrap. 19.4 71.6 3.8	47.5 89.4 19.5 0.002 46.7 89.5 13.6 0.004 44.7 87.6 18.6 0.002 Pour 41.7 85.4 16.1	47.2 87.1 17.4 0.003 58.5 90.6 25.3 0.002 56.4 87.9 26.9 0.002 Display 41.1 83.7 13.7	21.8 85.4 7.0 0.001 21.6 84.7 5.7 0.003 20.7 85.1 6.6 0.0007 Push 19.7 83.1 3.0	34.8 87.9 10.5 0.0003 45.2 89.4 13.6 0.0008 35.3 87.9 12.2 0.0002 Pull 30.3 84.0 11.1	39.7 84.3 13.9 0.0007 28.5 81.0 11.3 0.002 36.8 83.2 14.5 0.0008 Listen 39.4 84.2 14.8	19.0 67.0 6.9 0.0007 16.8 64.4 5.7 0.002 17.4 63.1 5.1 0.0004 Wear 17.6 64.8 5.5	28.1 88.5 9.2 0.0005 29.6 89.2 13.1 0.0009 31.6 90.0 14.1 0.0008 Press 21.5 78.2 8.8	36.3 80.3 8.8 0.02 35.0 79.7 9.7 0.021 35.6 78.9 9.9 0.021 Move 34.6 78.6 8.9	40.4 91.5 14.8 0.0003 36.4 90.6 13.6 0.0004 36.2 90.3 12.1 0.0003 Cut 41.1 91.0 14.4	91.9 98.5 40.6 0.0001 90.8 98.4 36.3 0.0001 88.8 98.4 37.7 0.0001 Stab 90.6 99.4 37.2
P_mAP P_AUC P_AIOU P_MSE D_mAP D_AUC D_AIOU D_MSE U_mAP U_AUC U_MSE Rotate SO(3) P_mAP P_AUC P_AIOU P_MSE	47.3 87.0 18.7 0.06 44.8 84.9 16.1 0.074 46.1 86.1 18.9 0.06 Avg 41.8 83.3 15.2 0.072	43.1 82.0 15.5 0.003 42.2 80.8 13.6 0.003 42.7 81.2 15.5 0.003 Grasp 40.5 79.0 12.8 0.003	85.7 97.9 45.4 0.0001 82.9 98.2 36.1 0.0001 74.4 95.8 39.6 0.0001 Lift 78.5 93.6 38.3 0.0001	58.1 89.5 22.4 0.006 58.2 89.9 19.6 0.007 56.1 87.5 21.8 0.006 Contain 42.4 81.1 12.2 0.008	39.6 86.2 17.6 0.003 45.2 87.9 21.2 0.003 40.4 85.9 18.4 0.003 Open 32.7 81.3 13.1 0.003	62.7 91.1 26.0 0.0006 17.3 54.9 1.0 0.0006 58.4 88.4 24.7 0.0004 Lay 38.4 79.6 9.6 0.0007	80.6 95.9 38.0 0.005 78.8 95.8 29.2 0.007 81.2 95.8 38.4 0.005 Sit 74.5 93.9 33.6 0.007	53.8 90.1 18.3 0.012 52.4 89.9 18.5 0.013 54.9 90.2 18.9 0.013 54.9 90.2 18.9 0.013 54.9 90.13 Support 48.3 87.4 16.5 0.015 50.015	20.4 74.2 4.6 0.002 20.3 74.0 3.4 0.005 18.5 72.2 4.5 0.002 Wrap. 19.4 71.6 3.8 0.003	47.5 89.4 19.5 0.002 46.7 89.5 13.6 0.004 44.7 87.6 18.6 0.002 Pour 41.7 85.4 16.1 0.003	47.2 87.1 17.4 0.003 58.5 90.6 25.3 0.002 56.4 87.9 26.9 0.002 Display 41.1 83.7 0.003	21.8 85.4 7.0 0.001 21.6 84.7 5.7 0.003 20.7 85.1 6.6 0.0007 Push 19.7 83.1 3.0 0.0002	34.8 87.9 10.5 0.0003 45.2 89.4 13.6 0.0008 35.3 87.9 12.2 0.0002 Pull 30.3 84.0 11.1 0.0001	39.7 84.3 13.9 0.0007 28.5 81.0 11.3 0.002 36.8 83.2 14.5 0.0008 Listen 39.4 84.2 14.8 0.0006	19.0 67.0 6.9 0.0007 16.8 64.4 5.7 0.002 17.4 63.1 5.1 0.0004 Wear 17.6 64.8 5.5 0.002	28.1 88.5 9.2 0.0005 29.6 89.2 13.1 0.0009 31.6 90.0 14.1 0.0008 Press 21.5 78.2 8.8 0.0009	36.3 80.3 8.8 0.02 35.0 79.7 9.7 0.021 35.6 78.9 9.9 0.021 Move 34.6 78.6 8.9 0.022	40.4 91.5 14.8 0.0003 36.4 90.6 13.6 0.0004 36.2 90.3 12.1 0.0003 Cut 41.1 91.0 14.4 0.0006	91.9 98.5 40.6 0.0001 90.8 98.4 36.3 0.0001 88.8 98.4 37.7 0.0001 Stab 90.6 99.4 37.2 0.0001
P_mAP P_AUC P_aIOU P_MSE D_mAP D_AUC D_aIOU D_MSE U_MAP U_AUC U_AIOU U_MSE Rotate SO(3) P_mAP P_AUC P_aIOU P_MSE D_mAP	47.3 87.0 18.7 0.06 44.8 84.9 16.1 0.074 46.1 86.1 18.9 0.06 Avg 41.8 83.3 15.2 0.072 37.3	43.1 82.0 15.5 0.003 42.2 80.8 13.6 0.003 42.7 81.2 15.5 0.003 Grasp 40.5 79.0 12.8 0.003 37.9	85.7 97.9 45.4 0.0001 82.9 98.2 36.1 0.0001 74.4 95.8 39.6 0.0001 Lift 78.5 93.6 38.3 0.0001 70.7	58.1 89.5 22.4 0.006 58.2 89.9 19.6 0.007 56.1 87.5 21.8 0.006 Contain 42.4 81.1 12.2 0.008 37.3	39.6 86.2 17.6 0.003 45.2 87.9 21.2 0.003 40.4 85.9 18.4 0.003 Open 32.7 81.3 13.1 0.003 34.2	62.7 91.1 26.0 0.0006 17.3 54.9 1.0 0.0006 58.4 88.4 24.7 0.0005 58.4 Lay 38.4 79.6 9.6 0.0007 9.7	80.6 95.9 38.0 0.005 78.8 95.8 29.2 0.007 81.2 95.8 38.4 0.005 Sit 74.5 93.9 33.6 0.007 73.9	53.8 90.1 18.3 0.012 52.4 89.9 18.5 0.013 54.9 90.2 18.9 0.013 Support 48.3 87.4 16.5 0.012 46.8	20.4 74.2 4.6 0.002 20.3 74.0 3.4 0.005 18.5 72.2 4.5 0.002 Wrap. 19.4 71.6 3.8 0.003 17.6	47.5 89.4 19.5 0.002 46.7 89.5 13.6 0.004 44.7 87.6 18.6 0.002 Pour 41.7 85.4 16.1 0.003 40.2	47.2 87.1 17.4 0.003 58.5 90.6 25.3 0.002 56.4 87.9 26.9 0.002 0.002 0.002 0.002 0.002 0.002 0.002 41.1 83.7 13.7 0.003 46.8	21.8 85.4 7.0 0.001 21.6 84.7 5.7 0.003 20.7 85.1 6.6 0.0007 Push 19.7 83.1 3.0 0.0002 19.1	34.8 87.9 10.5 0.0003 45.2 89.4 13.6 0.0008 35.3 87.9 12.2 0.0002 Pull 30.3 84.0 11.1 0.0001 37.4	39.7 84.3 13.9 0.0007 28.5 81.0 11.3 0.002 36.8 83.2 14.5 0.0008 Listen 39.4 84.2 14.8 0.0006 6.9	19.0 67.0 6.9 0.0007 16.8 64.4 5.7 0.002 17.4 63.1 0.0004 Wear 17.6 64.8 5.5 0.002 11.8	28.1 88.5 9.2 0.0005 29.6 89.2 13.1 0.0009 31.6 90.0 14.1 0.0008 Press 21.5 78.2 8.8 0.0009 22.3	36.3 80.3 8.8 0.02 35.0 79.7 9.7 0.021 35.6 78.9 9.9 0.021 Move 34.6 78.6 78.6 78.9 9.9 0.022 30.9	40.4 91.5 14.8 0.0003 36.4 90.6 13.6 0.0004 36.2 90.3 12.1 0.0003 Cut 41.1 91.0 14.4 0.0006 41.4	91.9 98.5 40.6 0.0001 90.8 98.4 36.3 0.0001 88.8 98.4 37.7 0.0001 Stab 90.6 99.4 37.2 0.0001 86.4
P_mAP P_AUC P_aIOU P_MSE D_mAP D_AUC D_aIOU D_MSE U_mAP U_AUC U_aIOU U_MSE Rotate SO(3) P_mAP P_AUC P_MSE D_mAP D_AUC	47.3 87.0 18.7 0.06 44.8 84.9 16.1 0.074 46.1 86.1 18.9 0.06 Avg 41.8 83.3 15.2 0.072 37.3 78.9	43.1 82.0 15.5 0.003 42.2 80.8 13.6 0.003 42.7 81.2 15.5 0.003 Grasp 40.5 79.0 12.8 0.003 37.9 79.1	85.7 97.9 45.4 0.0001 82.9 98.2 36.1 0.0001 74.4 95.8 39.6 0.0001 Lift 78.5 93.6 38.3 0.0001 70.7 95.6	58.1 89.5 22.4 0.006 58.2 89.9 19.6 0.007 56.1 87.5 21.8 0.006 Contain 42.4 81.1 12.2 0.006 37.3 79.4	39.6 86.2 17.6 0.003 45.2 87.9 21.2 0.003 40.4 85.9 18.4 0.003 Open 32.7 81.3 13.1 0.003 34.2 81.4	62.7 91.1 26.0 0.0006 17.3 54.9 1.0 0.0004 58.4 88.4 24.7 0.0004 Lay 38.4 79.6 9.6 0.0007 9.7 36.3	80.6 95.9 38.0 0.005 78.8 95.8 29.2 0.007 81.2 95.8 38.4 0.005 Sit 74.5 93.9 33.6 0.007 73.9 93.9	53.8 90.1 18.3 0.012 52.4 89.9 18.5 0.013 54.9 90.2 18.9 0.013 Support 48.3 87.4 16.5 0.015 46.8 87.2 87.2	20.4 74.2 4.6 0.002 20.3 74.0 3.4 0.005 18.5 72.2 4.5 0.002 Wrap. 19.4 71.6 3.8 0.003 17.6 71.2	47.5 89.4 19.5 0.002 46.7 89.5 13.6 0.004 44.7 87.6 18.6 0.002 Pour 41.7 85.4 16.1 0.003 40.2 85.6	47.2 87.1 17.4 0.003 58.5 90.6 25.3 0.002 56.4 87.9 0.002 Display 41.1 83.7 13.7 0.003 46.8 85.7	21.8 85.4 7.0 0.001 21.6 84.7 5.7 0.003 20.7 85.1 6.6 0.0007 Push 19.7 83.1 3.0 0.0002 19.1 82.3	34.8 87.9 10.5 0.0003 45.2 89.4 13.6 0.0002 35.3 87.9 12.2 0.0002 Pull 30.3 84.0 11.1 0.0001 37.4 88.8	39.7 84.3 13.9 0.0007 28.5 81.0 11.3 0.002 36.8 83.2 14.5 0.0008 Listen 39.4 84.2 14.8 0.0006 6.9 43.5	19.0 67.0 6.9 0.0007 16.8 64.4 5.7 0.002 17.4 63.1 5.1 0.0004 Wear 17.6 64.8 5.5 0.0002 11.8 60.3	28.1 88.5 9.2 0.0005 29.6 89.2 13.1 0.0009 31.6 90.0 14.1 0.0008 Press 21.5 78.2 8.8 0.0009 22.3 82.7	36.3 80.3 8.8 0.02 35.0 79.7 9.7 0.021 35.6 78.9 9.9 0.021 Move 34.6 78.6 8.9 0.022 30.9 76.9	40.4 91.5 14.8 0.0003 36.4 90.6 13.6 0.0004 36.2 90.3 12.1 0.0003 Cut 41.1 91.0 14.4 0.0006 41.4 91.9	91.9 98.5 40.6 0.0001 90.8 98.4 36.3 0.0001 88.8 98.4 37.7 0.0001 Stab 90.6 99.4 37.2 0.0001 86.4 99.1
P_mAP P_AUC P_AIOU P_MSE D_mAP D_AUC D_AIOU D_MSE U_mAP U_AUC U_MSE Rotate SO(3) P_mAP P_AUC P_AIOU P_MSE D_mAP D_AUC D_AIOU D_AIOU	47.3 87.0 18.7 0.06 44.8 84.9 16.1 0.074 46.1 86.1 18.9 0.06 Avg 41.8 83.3 15.2 0.072 37.3 78.9 12.8	43.1 82.0 15.5 0.003 42.2 80.8 13.6 0.003 42.7 81.2 15.5 0.003 Grasp 40.5 79.0 12.8 0.003 37.9 79.1 13.6	85.7 97.9 45.4 0.0001 82.9 98.2 36.1 0.0001 74.4 95.8 39.6 0.0001 Lift 78.5 93.6 38.3 0.0001 70.7 95.6 32.5	58.1 89.5 22.4 0.006 58.2 89.9 19.6 0.007 56.1 87.5 21.8 0.006 Contain 42.4 81.1 12.2 0.008 37.3 79.4 7.8	39.6 86.2 17.6 0.003 45.2 87.9 21.2 0.003 40.4 85.9 18.4 0.003 32.7 81.3 13.1 0.003 34.2 81.4 13.9	62.7 91.1 26.0 0.0006 17.3 54.9 1.0 0.0006 58.4 88.4 24.7 0.0004 Lay 38.4 79.6 9.6 0.0007 9.7 36.3 1.0	80.6 95.9 38.0 0.005 78.8 95.8 29.2 0.007 81.2 95.8 38.4 0.005 Sit 74.5 93.9 33.6 0.007 73.9 93.9 35.4	53.8 90.1 18.3 0.012 52.4 89.9 18.5 0.013 54.9 90.2 0.013 54.9 0.013 54.9 90.13 54.9 0.013 54.9 0.013 54.9 0.013 54.9 0.013 54.9 0.013 54.9 0.013 54.9 0.013 54.9 0.013 54.9 0.013 54.9 16.5 0.015 46.8 87.2 14.4 4	20.4 74.2 4.6 0.002 20.3 74.0 3.4 0.005 18.5 72.2 4.5 0.002 Wrap. 19.4 71.6 3.8 0.003 17.6 3.8 0.003 17.6 4.9	47.5 89.4 19.5 0.002 46.7 89.5 13.6 0.004 44.7 87.6 18.6 0.002 Pour 41.7 85.4 16.1 0.003 40.2 85.6 16.4	47.2 87.1 17.4 0.003 58.5 90.6 25.3 0.002 56.4 87.9 0.002 Display 41.1 83.7 0.003 46.8 85.7 19.3	21.8 85.4 7.0 0.001 21.6 84.7 5.7 85.1 0.003 20.7 85.1 6 0.0007 Push 19.7 83.1 3.0 0.0002 19.1 82.3 4.5	34.8 87.9 10.5 0.0003 45.2 89.4 13.6 0.0008 35.3 87.9 12.2 0.0002 Pull 30.3 84.0 11.1 0.0001 37.4 88.8 811.0	39.7 84.3 13.9 0.0007 28.5 81.0 11.3 0.002 36.8 83.2 14.5 0.0008 Listen 39.4 84.2 14.8 0.0006 6.9 43.5 0.003	19.0 67.0 6.9 0.0007 16.8 64.4 5.7 0.002 17.4 63.1 5.1 0.0004 Wear 17.6 64.8 5.5 0.002 11.8 60.3 1.0	28.1 88.5 9.2 0.0005 29.6 89.2 13.1 0.0009 31.6 90.0 14.1 0.0008 Press 21.5 78.2 8.8 0.0009 22.3 8.2,7 8.4	36.3 80.3 8.8 0.02 35.0 79.7 9.7 0.021 35.6 78.9 9.9 0.021 Move 34.6 8.9 0.022 30.9 76.9 7.1	40.4 91.5 14.8 0.0003 36.4 90.6 13.6 0.0004 36.2 90.3 12.1 0.0003 Cut 41.1 91.0 14.4 0.0006 41.4 91.9 15.7	91.9 98.5 40.6 0.0001 90.8 98.4 36.3 0.0001 88.8 98.4 37.7 0.0001 Stab 90.6 99.4 37.2 0.0001 86.4 99.4 23.3
P_mAP P_AUC P_aIOU P_MSE D_mAP D_AUC D_aIOU D_MSE U_MAP U_AUC U_aIOU U_MSE Rotate SO(3) P_mAP P_AUC P_aIOU P_MSE D_MAP D_AUC D_aIOU D_MSE	47.3 87.0 18.7 0.06 44.8 84.9 16.1 0.074 46.1 18.9 0.06 Avg 41.8 83.3 15.2 0.072 37.3 78.9 12.8 0.08	43.1 82.0 15.5 0.003 42.2 80.8 13.6 0.003 42.7 81.2 15.5 0.003 Grasp 40.5 79.0 12.8 0.003 37.9 79.1 13.6 0.004	85.7 97.9 45.4 0.0001 82.9 98.2 36.1 0.0001 74.4 95.8 39.6 0.0001 Lift 93.6 38.3 0.0001 Lift 93.6 38.3 0.0001 70.7 95.6 32.5 0.0002 61.2	58.1 89.5 22.4 0.006 58.2 89.9 19.6 0.007 56.1 87.5 21.8 0.006 Contain 42.4 81.1 12.2 0.008 37.3 79.4 7.8 0.007	39.6 86.2 17.6 0.003 45.2 87.9 21.2 0.003 40.4 85.9 18.4 0.003 Open 32.7 81.3 13.1 0.003 34.2 81.4 13.9 0.003	62.7 91.1 26.0 0.0006 17.3 54.9 1.0 0.0006 58.4 88.4 24.7 0.0004 Lay 38.4 79.6 9.6 0.0007 9.7 36.3 1.0 0.0006	80.6 95.9 38.0 0.005 78.8 95.8 29.2 0.007 81.2 95.8 38.4 0.005 Sit 74.5 93.9 33.6 0.007 73.9 93.9 35.4 0.007	53.8 90.1 18.3 0.012 52.4 90.1 18.5 0.013 54.9 90.2 18.9 0.013 Support 48.3 87.4 16.5 0.015 46.8 87.2 14.4 0.015 40.15	20.4 74.2 4.6 0.002 20.3 74.0 3.4 0.005 18.5 72.2 4.5 0.002 Wrap. 19.4 71.6 3.8 0.003 17.6 71.2 4.9 0.005	47.5 89.4 19.5 0.002 46.7 89.5 13.6 0.004 44.7 87.6 18.6 0.002 Pour 41.7 85.4 16.1 0.003 40.2 85.6 16.4 0.004	47.2 87.1 17.4 0.003 58.5 90.6 25.3 0.002 56.4 87.9 26.9 0.002 Display 41.1 83.7 13.7 0.003 46.8 85.7 19.3 0.005	21.8 85.4 7.0 0.001 21.6 84.7 5.7 85.1 6.6 0.0007 Push 19.7 83.1 3.0 0.0002 19.1 82.3 4.5 0.002	34.8 87.9 10.5 0.0003 45.2 89.4 13.6 0.0008 35.3 87.9 12.2 0.0002 Pull 30.3 84.0 11.1 0.0001 37.4 88.8 11.0 0.0005	39.7 84.3 13.9 0.0007 28.5 81.0 11.3 0.002 36.8 83.2 14.5 0.0008 Listen 39.4 84.2 14.8 0.0006 6.9 43.5 0.0006 6.9 43.5 0.0004	$\begin{array}{c} 19.0\\ 67.0\\ 6.9\\ 0.0007\\ 16.8\\ 64.4\\ 5.7\\ 0.002\\ 17.4\\ 63.1\\ 5.1\\ 0.0004\\ \hline \textbf{Wear}\\ 17.6\\ 64.8\\ 5.5\\ 0.002\\ 11.8\\ 60.3\\ 1.0\\ 0.0006\\ 8.6\\ \end{array}$	28.1 88.5 9.2 0.0005 29.6 89.2 13.1 0.0009 31.6 90.0 14.1 0.0008 Press 21.5 78.2 8.8 0.0009 22.3 82.7 8.4 0.0009	36.3 80.3 8.8 0.02 35.0 79.7 9.7 0.021 35.6 78.9 9.9 0.021 34.6 78.6 8.9 0.022 30.9 76.9 7.1 0.022 31.8	40.4 91.5 14.8 0.0003 36.4 90.6 13.6 0.0004 36.2 90.3 12.1 0.0003 Cut 41.1 91.0 14.4 0.0006 41.4 91.5 15.7 0.0007	91.9 98.5 40.6 0.0001 90.8 98.4 36.3 0.0001 88.8 98.4 37.7 0.0001 Stab 90.6 99.4 37.2 0.0001 86.4 99.1 23.3 0.0002
P.mAP P.AUC P.aIOU P.MSE D.mAP D.AUC D.aIOU D.MSE U.mAP U.AUC U.aIOU U.MSE Rotate SO(3) P.mAP P.AUC P.aIOU P.AIOU P.MSE D.mAP D.AUC D.aIOU D.MSE U.mAP	47.3 87.0 18.7 0.06 44.8 84.9 16.1 0.074 46.1 86.1 18.9 0.06 Avg 41.8 83.3 15.2 0.072 37.3 78.9 12.8 0.08 37.9	43.1 82.0 15.5 0.003 42.2 80.8 13.6 0.003 42.7 81.2 15.5 0.003 Grasp 40.5 79.0 12.8 0.003 37.9 79.1 13.6 0.004 37.0	85.7 97.9 45.4 0.0001 82.9 98.2 36.1 74.4 95.8 39.6 0.0001 Lift 78.5 93.6 38.3 0.0001 70.7 95.6 32.5 0.0002	58.1 89.5 22.4 0.006 58.2 89.9 19.6 0.007 56.1 87.5 21.8 0.006 Contain 42.4 81.1 12.2 0.006 37 .3 79.4 7.8 0.007 38.0	39.6 86.2 17.6 0.003 45.2 87.9 21.2 0.003 40.4 85.9 18.4 0.003 32.7 81.3 13.1 0.003 34.2 81.4 13.9 0.003 29.8	62.7 91.1 26.0 0.0006 17.3 54.9 1.0 0.0006 58.4 88.4 24.7 0.0004 Lay 38.4 79.6 9.6 0.0007 9.7 36.3 1.0 0.0006 34.0	80.6 95.9 38.0 0.005 78.8 95.8 29.2 0.007 81.2 95.8 38.4 0.005 Sit 74.5 93.9 33.6 0.007 73.9 93.9 35.4 0.007 77.4	53.8 90.1 18.3 0.012 52.4 89.9 18.5 0.013 54.9 90.2 18.9 0.013 Support 48.8 48.8 87.4 16.5 0.015 46.8 87.2 14.4 0.015 49.9 9.9	20.4 74.2 4.6 0.002 20.3 74.0 3.4 0.005 18.5 72.2 4.5 0.002 Wrap. 19.4 71.6 71.2 4.9 0.005 17.6 71.2 4.9 0.005	47.5 89.4 19.5 0.002 46.7 89.5 13.6 0.004 44.7 87.6 18.6 0.002 Pour 41.7 85.4 16.01 0.002 85.6 16.4 0.004 39.3	47.2 87.1 17.4 0.003 58.5 90.6 25.3 0.002 56.4 87.9 0.002 Display 41.1 83.7 13.7 0.003 46.8 85.7 19.3 0.005 42.6	21.8 85.4 7.0 0.001 21.6 84.7 5.7 0.003 20.7 85.1 6.6 0.0007 Push 19.7 83.1 3.0 0.0002 19.1 82.3 4.5 0.002 14.8	34.8 87.9 10.5 0.0003 45.2 89.4 13.6 0.0008 35.3 87.9 12.2 0.0002 Pull 30.3 84.0 11.1 0.0001 37.4 88.8 11.0 0.0005 24.7	39.7 84.3 13.9 0.0007 28.5 81.0 0.002 36.8 83.2 14.5 0.0008 Listen 39.4 84.2 14.8 0.0008 Listen 39.4 84.2 14.8 0.0009 43.5 0.0004 35.7	$\begin{array}{c} 19.0\\ 67.0\\ 6.9\\ 0.0007\\ 16.8\\ 64.4\\ 5.7\\ 0.002\\ 17.4\\ 63.1\\ 5.1\\ 0.0004\\ \hline \textbf{Wear}\\ 17.6\\ 64.8\\ 5.5\\ 0.002\\ 11.8\\ 60.3\\ 1.0\\ 0.0006\\ \end{array}$	28.1 88.5 9.2 0.0005 29.6 89.2 13.1 0.0009 31.6 90.0 14.1 0.0008 Press 21.5 78.2 8.8 0.0009 22.3 82.7 8.4 0.0009 20.1	36.3 80.3 8.8 0.02 35.0 79.7 9.7 0.021 35.6 78.9 9.9 0.021 Move 34.6 78.6 8.9 0.022 30.9 76.9 7.1 0.022	$\begin{array}{c} 40.4\\ 91.5\\ 14.8\\ 0.0003\\ 36.4\\ 90.6\\ 13.6\\ 0.0004\\ 36.2\\ 90.3\\ 12.1\\ 0.0003\\ \hline {\bf Cut}\\ 41.1\\ 91.0\\ 14.4\\ 0.0003\\ \hline {\bf 41.4}\\ 91.9\\ 15.7\\ 0.0007\\ 36.9\\ \end{array}$	91.9 98.5 40.6 0.0001 90.8 98.4 36.3 0.0001 88.8 98.4 37.7 0.0001 Stab 99.4 37.2 0.0001 86.4 99.1 23.3 0.0002 83.3
P_mAP P_AUC P_AIOU P_MSE D_MAP D_AUC D_AIOU D_MSE U_mAP U_AUC U_AIOU U_MSE Rotate SO(3) P_MAP P_AUC P_AIOU P_AIOU P_MSE D_MAP D_AUC D_AIOU D_MSE U_MAP U_AUC	47.3 87.0 18.7 0.06 44.8 84.9 16.1 0.074 46.1 86.1 18.9 0.06 Avg 41.8 83.3 15.2 0.072 37.3 78.9 12.8 0.08 37.9 80.9	43.1 82.0 15.5 0.003 42.2 80.8 13.6 0.003 42.7 81.2 15.5 0.003 Grasp 40.5 79.0 12.8 0.003 37.9 79.1 13.6 0.004 37.0 76.9	85.7 97.9 45.4 0.0001 82.9 98.2 36.1 0.0001 74.4 95.8 39.6 0.0001 Lift 78.5 93.6 38.3 0.0001 70.7 95.6 32.5 0.0002 61.2 90.5	58.1 89.5 22.4 0.006 58.2 89.9 19.6 0.007 56.1 87.5 21.8 0.006 Contain 42.4 81.1 12.2 0.008 37.3 79.4 7.8 0.007 38.0 79.5	39.6 86.2 17.6 0.003 45.2 87.9 21.2 0.003 40.4 85.9 18.4 0.003 32.7 81.3 13.1 0.003 34.2 81.4 13.9 0.003 29.8 77.7	62.7 91.1 26.0 0.0006 17.3 54.9 1.0 0.0006 58.4 88.4 24.7 0.0004 Lay 38.4 79.6 9.6 0.0007 9.7 36.3 1.0 0.0006 34.0 78.1	$\begin{array}{c} 80.6\\ 95.9\\ 38.0\\ 0.005\\ 78.8\\ 95.8\\ 29.2\\ 0.007\\ 81.2\\ 95.8\\ 38.4\\ 0.005\\ \textbf{Sit}\\ 74.5\\ 93.9\\ 33.6\\ 0.007\\ 73.9\\ 93.9\\ 35.4\\ 0.007\\ 77.4\\ 94.1\\ \end{array}$	53.8 90.1 18.3 0.012 52.4 89.9 18.5 0.013 54.9 90.2 18.9 0.013 54.9 90.013 54.9 0.013 54.9 0.013 54.9 0.013 54.9 0.013 54.9 0.013 54.9 0.013 54.9 0.013 54.9 0.013 54.9 0.015 46.8 87.2 14.4 0.015 49.9 87.8	20.4 74.2 4.6 0.002 20.3 74.0 3.4 0.005 18.5 72.2 4.5 0.002 Wrap. 19.4 71.6 3.8 0.003 17.6 5.1 2 4.9 0.003 17.2 4.9 0.003 16.4 67.9	$\begin{array}{r} 47.5\\89.4\\19.5\\0.002\\46.7\\89.5\\13.6\\0.004\\44.7\\87.6\\18.6\\0.002\\\hline \textbf{Pour}\\41.7\\85.4\\16.1\\0.003\\40.2\\85.6\\16.4\\0.004\\39.3\\82.7\end{array}$	47.2 87.1 17.4 0.003 58.5 90.6 25.3 0.002 56.4 87.9 0.002 Display 41.1 83.7 13.7 0.003 46.8 85.7 19.3 0.003 42.6 81.9	21.8 85.4 7.0 0.001 21.6 84.7 5.7 0.003 20.7 85.1 6.6 0.0007 Push 19.7 83.1 3.0 0.0002 19.1 82.3 4.5 0.0002 14.8 78.1	34.8 87.9 10.5 0.0003 45.2 89.4 13.6 0.0008 35.3 87.9 12.2 0.0002 Pull 30.3 84.0 11.1 0.0001 37.4 88.8 11.0 0.0005 24.7 83.5	39.7 84.3 13.9 0.0007 28.5 81.0 11.3 0.002 36.8 83.2 14.5 0.0008 Listen 39.4 84.2 14.8 0.0006 6.9 43.5 0.0003 0.0004 35.7 83.7	$\begin{array}{c} 19.0\\ 67.0\\ 6.9\\ 0.0007\\ 16.8\\ 64.4\\ 5.7\\ 0.002\\ 17.4\\ 63.1\\ 5.1\\ 0.0004\\ \hline \textbf{Wear}\\ 17.6\\ 64.8\\ 5.5\\ 0.002\\ 11.8\\ 60.3\\ 1.0\\ 0.0006\\ 8.6\\ 8.6\\ 52.5\\ \end{array}$	28.1 88.5 9.2 0.0005 29.6 89.2 13.1 0.0009 31.6 90.0 14.1 0.0008 Press 21.5 78.2 8.8 0.0009 22.3 8.2.7 8.4 0.0009 22.3 8.2.7 8.4 0.0009 20.1 57.6 8.5	36.3 80.3 8.8 0.02 35.0 79.7 9.7 0.021 35.6 78.9 0.021 Move 34.6 78.6 8.9 0.022 30.9 76.9 7.1 0.022 31.8 77.1	$\begin{array}{c} 40.4\\ 91.5\\ 14.8\\ 0.0003\\ 36.4\\ 90.6\\ 13.6\\ 0.0004\\ 36.2\\ 90.3\\ 12.1\\ 0.0003\\ \hline {\bf Cut}\\ 41.1\\ 91.0\\ 14.4\\ 0.0006\\ 41.4\\ 91.9\\ 15.7\\ 0.0007\\ 36.9\\ 89.6 \end{array}$	91.9 98.5 40.6 0.0001 90.8 98.4 36.3 0.0001 88.8 98.4 37.7 0.0001 Stab 90.6 99.4 37.2 0.0001 Stab 99.4 37.2 0.0001 86.4 37.2 0.0001 89.4 37.2 0.0001 80.6 37.2 0.0001 80.6 37.2 0.0001 80.6 37.2 0.0001 80.6 37.2 0.0001 80.6 37.2 0.0001 80.6 37.2 0.0001 80.6 37.2 0.0001 80.6 37.2 0.0001 89.4 37.2 0.0001 80.6 37.2 0.0001 80.6 37.2 0.0001 80.6 37.2 0.0001 80.6 37.2 0.0001 80.6 39.4 37.2 0.0001 80.6 39.4 37.2 0.0001 80.6 39.4 37.2 0.0001 80.6 39.4 37.2 0.0001 80.6 39.4 37.2 0.0001 80.6 39.4 37.2 0.0001 80.5 39.4 37.2 0.0001 80.5 39.4 99.4 30.5 99.4 30.5 99.4 30.5 99.4 30.5 99.4 30.5 99.4 30.5 30.5 30.5 30.5 30.5 30.5 30.5 30.5

Table 4. Affordance Estimation Results. Except for the MSE results, others are shown in percentage, the higher the scores the higher the results. Algorithm P, D and U represent PointNet++[20], DGCNN[27] and U-Net[28] respectively. The words *Full-Shape*, *Partial*, *Rotate* z and *Rotate* SO(3) represent the full-shape, partial, z/z and SO(3)/SO(3) rotation-invariant affordance estimation, respectively.

						D Train					
						D Val					
P Test	48.0	87.4	19.3	0.059	8.83	D Test	46.4	85.5	17.8	0.08	8.93
Table 5	5. The	e perf	ormai	ices c	of two	differ	ent ne	etwor	ks on	full-s	hape

affordance estimation task over train, validate and test sets. P represents PointNet++ and D refers to DGCNN.

camera viewpoints. Only points directly facing the camera will be preserved as visible points and each point is assigned a radius to create occlusion effect. In specific, because all shapes are well aligned within the (-1,-1,-1) to (1,1,1) cube, we set up 4 affine cameras located at (1,1,1), (-1,-1,1), (1,-1,-1), (-1,1,-1) in Cartesian coordinate system, facing towards the origin. After obtaining the partial point clouds, we sample 2048 points from each viewpoint via furthest point sampling, if the number of points of the point cloud is fewer than 2048, we utilize the point cloud up-sampling method proposed in [30] to up-sample the data. We use ex-

actly the same backbone networks and training strategies described in previous sections.

Evaluation and Results. During testing stage, we estimate the affordance on the visible partial point cloud only. The evaluation protocol follows the one described in Section 4.1. All evaluation metrics are reported in Tab. 4 with qualitative results from PointNet++ shown in Fig. 4.

Unsurprisingly, the quantitative performances of three networks have decreased due to the loss of geometric information of partial point cloud relative to complete point cloud. Nevertheless, we still observe reasonable qualitative results even though only a partial view is observed. For instance, the network produces high prediction for *move* on the upside of the legs of a *table* despite the unseen parts of the legs. The grasp for bag, hear for earphone, sit for *chair*, etc., are all more-or-less correctly predicted. In contrast, the estimation for *contain* on *storage furniture* are par-

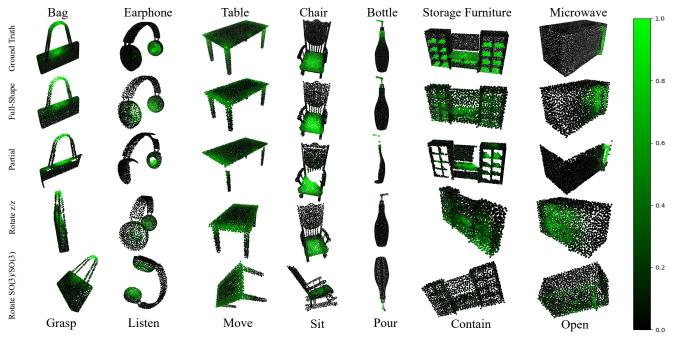


Figure 4. Qualitative results for affordance estimation. The top row shows the ground truth. The second row shows the full-shape estimated results, the third row shows the partial-view estimated result, the fourth and the bottom row show the z/z and SO(3)/SO(3) rotation-invariant estimated results, respectively. All results come from PointNet++. The top words indicate the semantic category of each column and the bottom words indicate the affordance category. The greener the color of the points, the higher the confidence about specific affordance types. *Wrap.* is the abbreviation of *Wrap-Grasp.*

tially missing since it predicts the scores on the top of the furniture which is not fully observed.

4.3. Rotation-Invariant Affordance Estimation

The shapes in 3D AffordanceNet are all aligned in canonical poses, however, the data observed by sensors in real world are not always in canonical poses. The difference in rotation between real data and training data will lead to a performance drop in real-world usage which inspired research into rotation equivariant network [5]. Hence, it is critical to train the algorithms to estimate affordance on rotated objects. In this section, we provide a benchmark for affordance estimation subject to two types of rotations.

Network and Training. We used the same backbone networks, training strategies and hyper-parameters described in the Sect. 4.1. We propose two different rotation settings for experiment: z/z and SO(3)/SO(3) where z/z means rotation is applied along z axis only for both training and inference stages while SO(3)/SO(3) refers to SO(3) rotation, i.e. freely rotation along x, y and z axes. During training session, we randomly sample rotation poses between $[0,2\pi]$ for each shape in the training mini-batch on-the-fly. We train proposed methods on complete point cloud. For testing phase, we randomly sample 5 rotation poses for each shape for both rotation settings and fix the sampled rotations for testing data.

Evaluation and Results. We calculate mAP, AUC, aIOU

on the proposed methods. Quantitative results are presented in Tab. 4 and qualitative results are shown in the fourth and fifth rows of Fig. 4 for z/z and SO(3)/SO(3) settings with PointNet++ as backbone. We observe that the performances on both z/z and SO(3)/SO(3) settings dropped compared to canonical view experiments. In particular, for z/z setting, the performance dropped around 1% in all metrics for all networks as backbone. While more significant loss of performance is observed for SO(3)/SO(3) setting with 5-10% drop in all metrics. This is aligned with our expectation that SO(3)/SO(3) is a much more challenging task. We further make observations from the qualitative results in Fig. 4. First, under z/z rotation scheme, despite the consistent performance drop, affordance estimations are largely correct across most categories. Obvious mistakes are made in bottle and microwave where the former missed the tip which supports pour while the latter mistakenly predict the while door of microwave for open. Under the more challenging SO(3)/SO(3) scheme, there is still a visually satisfying results for most shapes. The most prominent error is made on storage furniture where contain is totally missed, probably because the complex geometric structure (many concave shapes) renders contain a hard affordance to learn under arbitrary rotation. In general, we believe affordance estimation under SO(3)/SO(3) a very challenging task and it deserves further investigation.

VAT	Avg	Grasp	Lift	Contain	Open	Lay	Sit	Support	Wrap.	Pour	Display	Push	Pull	Listen	Wear	Press	Move	Cut	Stab
mAP	36.6	34.8	78.8	44.3	22.6	34.9	64.8	41.4	13.3	41.5	58.9	13.5	8.3	20.5	8.5	29.5	19.4	33.1	90.2
AUC	78.8	75.8	95.3	78.4	79.2	71.2	92.4	86.7	56.5	83.7	89.9	69.0	74.8	74.1	51.4	88.8	62.7	89.3	99.1
aIOU	11.2	12.7	20.3	14.2	4.8	6.4	16.9	7.7	5.1	17.6	30.2	2.5	1.1	8.4	3.6	12.8	2.9	9.5	24.3
MSE	0.155	0.007	0.0001	0.02	0.006	0.0007	0.012	0.023	0.023	0.007	0.008	0.0003	0.0001	0.002	0.002	0.005	0.034	0.004	0.0003
Full-Shape	Avg	Grasp	Lift	Contain	Open	Lay	Sit	Support	Wrap.	Pour	Display	Push	Pull	Listen	Wear	Press	Move	Cut	Stab
mAP	34.3	34.5	77.9	42.3	18.2	36.5	62.9	38.8	11.2	38.9	53.3	13.4	7.3	9	6.7	24.5	17.4	35.8	89.5
AUC	77.5	75.4	94.8	78.1	75.7	73.3	92.1	85.8	54.4	82.1	87.5	74.5	77.4	61.6	46.7	83.4	64.1	89.8	98.9
aIOU	9.8	11.2	28.1	14.3	2.5	10.0	23.4	9.8	2.2	7.5	19.9	1.9	1.0	1.6	1.6	6.8	2.3	5.6	26.5
MSE	0.105	0.009	0.0002	0.013	0.003	0.001	0.013	0.021	0.004	0.003	0.003	0.0002	0.0001	0.0004	0.001	0.0008	0.031	0.0007	0.0001

Table 6. The Results of Semi-Supervised Affordance Estimation. All numbers are in % except for MSE. We only implement semisupervised affordance estimation on DGCNN. The words *Full-Shape* and *VAT* represent full-shape estimation and semi-supervised affordance estimation with virtual adversarial training. *Wrap.* is the abbreviation of *Wrap-Grasp.*

4.4. Semi-Supervised Affordance Estimation

Although the label propagation procedure allows the annotators to only annotate a few keypoints on the object surface, affordance annotation still remains as an expensive and labor intensive procedure. Inspired by the recent success in semi-supervised learning (SSL) [14, 25, 16] we establish a benchmark for semi-supervised affordance estimation. We synthesize a semi-supervised setting by randomly sampling 1% training data, assumed to be labeled, and the rest are assumed to be unlabeled data. The validation and testing sets are kept the same with standard benchmarks.

Network and Training. We utilize DGCNN[27] as our backbone. During every mini-batch in the training stage, we randomly sample a equal number of labeled data X_l and unlabeled data X_{ul} . To fully exploit the unlabeled data, we employ a state-of-the-art semi-supervised learning framework, namely Virtual Adversarial Training (VAT) [16]. It encourages the consistency between the posterior of unlabeled sample and its augmentation, measured by mean square error,

$$l_{mse} = \frac{1}{N} \sum_{i}^{M} \sum_{j}^{N} ||p_{i,j} - \hat{p}_{i,j}||_{2}^{2}$$
(4)

where $\hat{p}_{i,j}$ is the posterior prediction for augmented sample. To best exploit the consistency power, the augmentation is obtained by first applying a one step adversarial attack, the corresponding adversarial perturbation is then added to the original point cloud to produce the augmentation. Finally, the total loss for semi-supervised affordance estimation combines both losses defined for labeled data and unlabeled data.

$$l = l_{CE} + l_{DICE} + l_{mse}^{l} + l_{mse}^{u}$$
(5)

where l_{mse}^{l} and l_{mse}^{u} is the mean square error (MSE) calculated between labeled and unlabeled data, respectively. We compare the semi-supervised approach against a fully supervised baseline which is trained on the 1% labeled data alone with cross-entropy and dice loss. We use a mini-batch of 16, 8 for labeled data and 8 for unlabeled data, and follow the same training strategies and hyper-parameters described in [16]. We train a full-shape affordance estimation method based on DGCNN only on the labelled data following the description in Sect. 4.1. **Evaluation and Results** We evaluated the methods following the metrics described in Sect. 4.1 with results reported in Tab. 6. Comparing the performance of semisupervised affordance estimation to the full-shape one, we found that semi-supervised affordance estimation outperforms the fully supervised baseline on all three metrics. Specifically, the gains for some affordance categories (*e.g.* open) that have low metrics on full-shape affordance estimation are high, which indicates that unlabeled data can provide useful information for affordance learning. In conclusion, we believe that exploiting unlabeled data to improve the performance has practical value and should receive more attention in the future.

5. Conclusion

In this work, we proposed 3D AffordanceNet, a 3D point cloud benchmark consisting of 22949 shapes from 23 semantic object categories, annotated with 56307 affordance annotations and covering 18 visual affordance categories. Based on this dataset, we define three individual affordance estimation tasks and benchmarked three state-of-the-art point cloud deep learning networks. The results suggested future research is required to achieve better performance on difficult affordance categories and under SO(3) rotation. Furthermore, we proposed a semi-supervised affordance estimation method to take advantage of large amount of unlabeled data. The proposed dataset encourage the community to focus on affordance estimation research.

Acknowledgement This work was supported in part by the National Natural Science Foundation of China (Grant No.: 61771201, 61902131), the Program for Guangdong Introducing Innovative and Entrepreneurial Teams (Grant No.: 2017ZT07X183), and the Guangdong R&D key project of China (Grant No.: 2019B010155001). Xun Xu acknowledges the A*STAR Career Development Award (CDA) Funding for providing financial support (Grant No. 202D8243).

References

 Angel X Chang, Thomas Funkhouser, Leonidas Guibas, Pat Hanrahan, Qixing Huang, Zimo Li, Silvio Savarese, Manolis Savva, Shuran Song, Hao Su, et al. Shapenet: An information-rich 3d model repository. *arXiv preprint* arXiv:1512.03012, 2015.

- [2] Ching-Yao Chuang, Jiaman Li, Antonio Torralba, and Sanja Fidler. Learning to act properly: Predicting and explaining affordances from images. In *Proceedings of the IEEE Conference on Computer Vision and Pattern Recognition*, 2018.
- [3] Thanh-Toan Do, Anh Nguyen, and Ian Reid. Affordancenet: An end-to-end deep learning approach for object affordance detection. In *IEEE International Conference on Robotics* and Automation, 2018.
- [4] Jay Earley. An efficient context-free parsing algorithm. Communications of the ACM, 1970.
- [5] Carlos Esteves, Christine Allen-Blanchette, Ameesh Makadia, and Kostas Daniilidis. Learning so (3) equivariant representations with spherical cnns. In *Proceedings of the European Conference on Computer Vision*, 2018.
- [6] J Gibson James. The ecological approach to visual perception, 1979.
- [7] Helmut Grabner, Juergen Gall, and Luc Van Gool. What makes a chair a chair? In Proceedings of the IEEE Conference on Computer Vision and Pattern Recognition, 2011.
- [8] Mohammed Hassanin, Salman Khan, and Murat Tahtali. Visual affordance and function understanding: A survey. arXiv preprint arXiv:1807.06775, 2018.
- [9] Ruizhen Hu, Oliver van Kaick, Bojian Wu, Hui Huang, Ariel Shamir, and Hao Zhang. Learning how objects function via co-analysis of interactions. *ACM Transactions on Graphics*, 2016.
- [10] Ashesh Jain, Amir R Zamir, Silvio Savarese, and Ashutosh Saxena. Structural-rnn: Deep learning on spatio-temporal graphs. In Proceedings of the IEEE Conference on Computer Vision and Pattern Recognition, 2016.
- [11] Sagi Katz, Ayellet Tal, and Ronen Basri. Direct visibility of point sets. In ACM Special Interest Group on GRAPHics and Interactive Techniques 2007 papers. 2007.
- [12] Hema Swetha Koppula, Rudhir Gupta, and Ashutosh Saxena. Learning human activities and object affordances from rgb-d videos. *The International Journal of Robotics Research*, 2013.
- [13] Hema S Koppula and Ashutosh Saxena. Anticipating human activities using object affordances for reactive robotic response. *IEEE Transactions on Pattern Analysis and Machine Intelligence*, 2015.
- [14] Samuli Laine and Timo Aila. Temporal ensembling for semisupervised learning. *International Conference on Learning Representations*, 2017.
- [15] Fausto Milletari, Nassir Navab, and Seyed-Ahmad Ahmadi. V-net: Fully convolutional neural networks for volumetric medical image segmentation. In 2016 fourth international conference on 3D vision, 2016.
- [16] Takeru Miyato, Shin-ichi Maeda, Masanori Koyama, and Shin Ishii. Virtual adversarial training: a regularization method for supervised and semi-supervised learning. *IEEE Transactions on Pattern Analysis and Machine Intelligence*, 2018.
- [17] Kaichun Mo, Shilin Zhu, Angel X Chang, Li Yi, Subarna Tripathi, Leonidas J Guibas, and Hao Su. Partnet: A largescale benchmark for fine-grained and hierarchical part-level

3d object understanding. In Proceedings of the IEEE Conference on Computer Vision and Pattern Recognition, 2019.

- [18] Austin Myers, Ching L Teo, Cornelia Fermüller, and Yiannis Aloimonos. Affordance detection of tool parts from geometric features. In *IEEE International Conference on Robotics* and Automation, 2015.
- [19] Anh Nguyen, Dimitrios Kanoulas, Darwin G Caldwell, and Nikos G Tsagarakis. Object-based affordances detection with convolutional neural networks and dense conditional random fields. In *IEEE/RSJ International Conference on Intelligent Robots and Systems*, 2017.
- [20] Charles Ruizhongtai Qi, Li Yi, Hao Su, and Leonidas J Guibas. Pointnet++: Deep hierarchical feature learning on point sets in a metric space. In Advances in neural information processing systems, 2017.
- [21] Siyuan Qi, Siyuan Huang, Ping Wei, and Song-Chun Zhu. Predicting human activities using stochastic grammar. In Proceedings of the IEEE International Conference on Computer Vision, 2017.
- [22] Anirban Roy and Sinisa Todorovic. A multi-scale cnn for affordance segmentation in rgb images. In *Proceedings of* the European Conference on Computer Vision, 2016.
- [23] Johann Sawatzky, Abhilash Srikantha, and Juergen Gall. Weakly supervised affordance detection. In *Proceedings* of the IEEE Conference on Computer Vision and Pattern Recognition, 2017.
- [24] Hyun Oh Song, Mario Fritz, Daniel Goehring, and Trevor Darrell. Learning to detect visual grasp affordance. *IEEE Transactions on Automation Science and Engineering*, 2015.
- [25] Antti Tarvainen and Harri Valpola. Mean teachers are better role models: Weight-averaged consistency targets improve semi-supervised deep learning results. In Advances in neural information processing systems, 2017.
- [26] Tuan-Hung Vu, Catherine Olsson, Ivan Laptev, Aude Oliva, and Josef Sivic. Predicting actions from static scenes. In *Proceedings of the European Conference on Computer Vi*sion, 2014.
- [27] Yue Wang, Yongbin Sun, Ziwei Liu, Sanjay E Sarma, Michael M Bronstein, and Justin M Solomon. Dynamic graph cnn for learning on point clouds. ACM Transactions on Graphics, 2019.
- [28] Saining Xie, Jiatao Gu, Demi Guo, Charles R Qi, Leonidas Guibas, and Or Litany. Pointcontrast: Unsupervised pretraining for 3d point cloud understanding. In *Proceedings* of the European Conference on Computer Vision, 2020.
- [29] Li Yi, Vladimir G Kim, Duygu Ceylan, I-Chao Shen, Mengyan Yan, Hao Su, Cewu Lu, Qixing Huang, Alla Sheffer, and Leonidas Guibas. A scalable active framework for region annotation in 3d shape collections. ACM Transactions on Graphics, 2016.
- [30] Wang Yifan, Shihao Wu, Hui Huang, Daniel Cohen-Or, and Olga Sorkine-Hornung. Patch-based progressive 3d point set upsampling. In *Proceedings of the IEEE Conference on Computer Vision and Pattern Recognition*, 2019.
- [31] Fenggen Yu, Kun Liu, Yan Zhang, Chenyang Zhu, and Kai Xu. Partnet: A recursive part decomposition network for

fine-grained and hierarchical shape segmentation. In *Proceedings of the IEEE Conference on Computer Vision and Pattern Recognition*, 2019.

- [32] Bolei Zhou, Hang Zhao, Xavier Puig, Tete Xiao, Sanja Fidler, Adela Barriuso, and Antonio Torralba. Semantic understanding of scenes through the ade20k dataset. *International Journal of Computer Vision*, 2019.
- [33] Yixin Zhu, Yibiao Zhao, and Song Chun Zhu. Understanding tools: Task-oriented object modeling, learning and recognition. In *Proceedings of the IEEE Conference on Computer Vision and Pattern Recognition*, 2015.

Appendix

This supplementary material provides additional dataset visualization, qualitative results, technical details, full question list and the interface of annotation tool.

In Sec. A we present all questions visible to annotators during data annotation procedure. Data annotation agreement is discuss in Sec.B. We further provide more groundtruth visualizations for each shape category in 3D AffordanceNet dataset in Sec. C. The Sec. D presents more qualitative examples of full-shape, partial-view and rotationinvariant affordance estimation results with PointNet++ and DGCNN as backbones. In Sec. E we describe more details about neural network architecture and training parameters. We visualize the annotation interface and the main components of our web-based annotation tool in Sec. F. Then we explore the performance gain benefit from fine-tuning in Sec. G. At last we demonstrate why a truly functional understanding of object affordance requires learning and prediction in the 3D physical domain in Sec. H.

A. Complete List of Questions

We list all questions that the annotation interface displays to annotators. The complete question list is shown in Tab. 7. The questions that the annotation interface proposes directly determine how the annotators understand the affordance, thus we carefully define the questions for each affordance.

B. Data Annotation

We demonstrate that the human perceived affordance often do not fully overlap with the individual part specified in PartNet dataset. To investigate the relation between parts and affordances, we report the maximal IoU between each affordance and a best combination of parts (most finegrained level) in Tab.8. The low IoU indicates that it is impossible to combine several parts to derive affordance, suggesting the necessity to label affordance from scratch.

We have 3 annotators to label each object, which gives certain diversities and partially addresses the issue of ambiguities. We report the inconsistency as average variance across 3 annotators in Tab.8. The relatively smaller variance of each affordance indicates that there exists patterns in the annotations, and models can therefore learn affordance from data.

C. More Ground-Truth Visualizations

We present more ground-truth visualization in Fig. 10 and Fig. 11. From the visualization of ground-truth, we can observe that the human perceived affordances often do not fully overlap with the individual parts specified in PartNet dataset, therefore it justifies the need to annotate affordance separately from existing part annotations.

D. More Qualitative Examples

We present more qualitative examples for full-shape, partial-view and rotation-invariant affordance estimation experiments with both PointNet++ and DGCNN as backbone in Fig. 5, 6, 7 and 8.

The estimation results from PointNet++ and DGCNN are quite interesting. The predicted affordance locations from the two networks are close while the confidences of the points belonging to specific affordances have different tendencies. In many cases, *e.g. grasp* for *bag* and *press* for *laptop*, PointNet++ tends to predict scores with low confidence which will cause more false-negative predictions while DGCNN predicts scores more aggressively, leading to more false-positive examples.

E. Training Details

In this section we describe more details of training procedure. We conduct all experiments using the segmentation branch of PointNet++ and DGCNN as shared backbones.

In specific, the dimension of point-wise features by PointNet++ and DGCNN are 128 and 256, respectively. We formulate affordance estimation as a binary classification problem, therefore, we set up classification heads for each affordance category, in total there are 18 classification heads which have the same architecture with different parameters. Specifically, the classification head for each affordance category consists of FC(m, 128), FC(128, 1), where the function FC(x, y) denotes a fully connected layer that takes x dimension vectors as inputs and outputs y dimension vectors, the number m denotes the dimension of point-wise features by the shared backbones (in our case, it will be 128 for PointNet++ and 256 for DGCNN). In practice, the first FC is followed by a Batch Normalization layer.

For PointNet++, we set the training learning rate 0.001 and optimize the parameters with Adam optimizer, the learning rate is reduced by half every 20 epochs, we train the network for 200 epochs, the batch size is 16. The weight decay for Adam optimizer is set to 1e-8. For DGCNN, we set the learning rate to 0.1 and optimize the parameters with SGD optimizer, the momentum and weight decay for SGD are set as 0.9 and 1e-4, respectively. We use a cosine annealing algorithm to adjust the learning rate where the algorithm can be described as followed:

$$\eta_t = \eta_{min} + \frac{1}{2} (\eta_{max} - \eta_{min}) (1 + \cos(\frac{T_{cur}}{T_{max}}\pi)) \quad (6)$$

where η_t is the adjusted learning rate, η_{min} is the minimum learning rate, η_{max} is set to the initial learning rate, T_{cur} is

Object	Affordance	Question
	Lay	If you were to lie on this bed, which points would you lie on the bed?
Bed	Sit	If you were to sit on this bed, at which points on the bed would you sit?
	Support	If you put something on this bed, at which points on the bed would you put it?
	Grasp	If you want to grab the bag, at which points will your palm position be?
Bag	Lift	If you want to lift the bag, at which point is your finger most likely to carry the bag?
c .	Contain	If you package things into the bag, at which points in this bag would you put?
	Open	If you want to open the bag, from which points of the package would you open it?
	Grasp	If you grab the bottle, at which points on the bottle handle will your palm touch?
D - 441 -	Wrap-Grasp	If you wrap-grasp the bottle, at which points on the bottle wall will your palm touch?
Bottle	Contain	If you pour water into the bottle, which points will the water first touch when it falls into the bottle?
	Open	If you want to open this bottle, from which points on the cap would you open it?
	Pour	Suppose there is water in the bottle, and you want to pour the water out of the bottle. From which points on the bottle will the water flow out
D1	Wrap-Grasp	If you wrap-grasp the bowl, at which points on the bowl wall will your palm touch?
Bowl	Contain	If you want to put something in the bowl, at which points in the bowl you put it?
	Pour	Suppose there is water in the bowl, and you want to pour the water out of the bowl. From which points on the bowl will the water flow out?
<i>a</i>	Sit	If you were sitting on this chair, on which points would you sit?
Chair	Support	If you want to put something on the chair, at which points on the chair would you put it?
	Move	If you want to move this chair, at which points on the chair will you exert force?
Clock	Display	If you want to look at the time, which points on this clock would you look at?
Dishwasher	Contain	If you want to load things in the dishwasher, at which points in the dishwasher would you put the things?
	Open	If you want to open this dishwasher, from which points on the dishwasher door would you open it?
Display	Display	If you look on the screen, which points on the screen will you look at?
	Push	If you want to push the door, at which points on the door will your palm touch?
Door	Open	If you were to open the door, from which points on the door would you open it?
	Pull	If you want to pull the door, which points on the door will you pull with your finger?
Farnhona	Grasp	If you want to grab this earphone, where will your palm position be?
Earphone	Listen	If you want to listen to music with headphones, which points on the headphones will point to your ears?
Found	Grasp	If you want to grab this faucet, which points on the faucet will your palm touch?
Faucet	Open	If you want to boil water, at which points on the tap would you open the water valve?
TT .	Grasp	If you want to grab this hat, which points on the hat will your palm touch?
Hat	Wear	If you want to wear this hat, which points on the hat will make contact with your head?
Keyboard	Press	If you want to press keys on the keyboard, which points on the keyboard would you press?
	Grasp	If you want to grab this knife, at which points on the handle will your palm touch?
Knife	Cut	If you want to cut something with this knife, which points on the blade will come into contact with the object?
	Stab	If you use this knife to poke an object, which points on the blade will come into contact with the object?
• .	Display	If you look on the computer screen, which points on the screen will you look at?
Laptop	Press	If you want to press keys on a computer keyboard, which points on the keyboard would you press?
	Open	If you want to open the microwave, from which points on the microwave door would you open it?
Microwave	Contain	If you put something in the microwave, at which points in the microwave would you put the object?
	Pour	Suppose there is water in the mug, and you want to pour the water out of the mug. From which points on the mug will the water flow?
	Contain	If you pour water into the mug, which points will the water first touch when it falls into the mug?
Mug	Wrap-Grasp	If you wrap-grasp this mug with your hand, which points on the mug will your palm touch?
	Grasp	If you grab this mug, which points on the mug handle will your palm touch?
	Contain	If you put things in the refrigerator, at which points in the refrigerator would you put?
Refrigerator	Open	If you want to open the refrigerator, from which points on the refrigerator door would you open it?
	Grasp	If you want to grab the respective, which points on the handle of the sciesors will your palm touch?
Scissors	Cut	If you want to grad this setssors, which points on the actions of a balance of the action of the sets
00133013	Stab	If you must to assist or set software which points on the states of a set software the operation of the states of
	Contain	If you want to put something in the cabinet, at which points in the cabinet would you put it?
StorageFurniture	Open	If you want to open this cabinet, from which points on the cabinet door would you open it?
		If you want to open this cabinet, from which points on the table would you open it? If you want to put something on the table, at which points on the table would you put the object?
Table	Support	
	Move	If you want to move this table, at which points on this table will you exert your strength
TreahCorr	Contain	If you put trash in the trash can, which points will the trash drop first touch?
TrashCan	Pour	If you want to dump out the trash in the trash can, at which points on the trash can will the trash slip out?
	Open	If you want to open the lid of this trash can, from which points on the trash can you open it?
	Contain	If you pour water into the vase, which points will the water first touch when it falls into the vase?
Vase		If you pour water into the vase, which points will the water first touch when it falls into the vase? Suppose there is water in the vase, and you want to pour the water out of the vase. From which points on the vase will the water flow out? If you wrap-grasp this vase with your hands, which points on the vase will your palm touch?

Affordance	Grasp	Lift	Contain	Open	Lay	Sit	Support	Wrap.	Pour
IOU	22.7	35.9	13.8	28.3	26.4	18.8	14.4	6.8	14.2
Variance	0.007	0.004	0.002	0.003	0.005	0.004	0.005	0.005	0.004
Affordance	Display	Push	Pull	Listen	Wear	Press	Move	Cut	Stab
IOU	39.8	13.3	34.1	17.4	7.3	29.7	12.3	16	3.5
Variance	0.005	0.005	0.002	0.002	0.006	0.18	0.009	0.004	0.001

Table 8. IOU between each affordance and a best combination of parts. Variance of each affordance category. Numbers of IOU are in %.

the number of current epochs. We set the batch size to 16 and train the network for 200 epochs.

Particularly, for semi-supervised affordance estimation,

we use DGCNN as shared backbone and follow the training strategies described above. We set the batch size to 16, 8 for labeled data and 8 for unlabeled data. We set the ξ and ϵ of Virtual Adversarial Training to 1e-6 and 2.0, which are the default hyper-parameters described in its paper. We calculate the virtual adversarial direction in 1 iteration which is recommended by the original paper. We implement all experiments with PyTorch.




Figure 5. Qualitative results for affordance estimation from PointNet++(1/2). The top row shows the ground-truth. The second row shows the full-shape estimated results, the third row shows the partial-view estimated result, the fourth and the bottom row show the z/z and SO(3)/SO(3) rotation-invariant estimated results, respectively. All results come from PointNet++. The top words indicate the semantic category of each column and the bottom words indicate the affordance category. The greener the color of the points, the higher the confidence about specific affordance types. *Wrap.* is the abbreviation of *Wrap-Grasp*.

F. GUI Interface for Annotation

We show the GUI interface of web-based annotation tool in Fig. 9. We manually modify the annotation system released by PartNet fit our requirements. We color the parts of shapes according to the pre-defined colormap in PartNet dataset.

The annotators can observe the geometric information of shapes and are able to freely translate, rotate and change the scale of shapes in **3D GUI**. In **Question Workflow**, the annotation interface asks the annotators some questions to guide them to select keypoints on the surface of shapes. From **Supported Affordance**, the annotators can check the supported affordances that are determined by selecting the corresponding affordances in **Affordance List**.

G. PointContrast Fine-Tune

	mAP	mAUC	aIOU	MSE		mAP	mAUC	aIOU	MSE			
Fine-Tune	47.4	86.3	19.7	0.063	Scratch	45.9	85.8	19.1	0.064			
Table 9.	The f	ull-shap	be affo	ordanc	e estim	ation	perform	nance	com-			
parison between the U-Net fine-tuned on our dataset and the U-Net												
trained fr	om sc	ratch.										

In 2D vision, in order to boost the performance, it is popular to fine-tune a network on the smaller target set where the network was pre-trained on a rich source set. Recently, PointContrast shows that by pre-training the network on the ScanNet dataset using contrastive learning, the pre-trained network can achieve the state-of-the art performances via fine-tuning on several downstream tasks. To explore the opportunity of boosting performances of affordance estimation by fine-tuning the pre-trained network on our 3D AffordanceNet dataset, we utilize the U-Net architecture and the pre-trained weight provided by PointContrast. We then fine-tune the network using SGD optimizer with learning rate=0.1, weight decay=1e-4 and momentum=0.9 for 60 epochs. The loss function that we use to fine-tune the network is the same as the one proposed in the Section 4.1. We also train the network straightly from scratch with the same network architecture for the comparison.

Tab. 9 reports the performances of both fine-tuned and trained-from-scratch U-Net on full-shape affordance estimation task. The results show that the performances of the fine-tuned one surpass the one that is training from scratch, meaning that the network can benefit from the pre-training on a rich source dataset during the fine-tune process on the




Figure 6. Qualitative results for affordance estimation from PointNet++(2/2). The top row shows the ground truth. The second row shows the full-shape estimated results, the third row shows the partial-view estimated result, the fourth and the bottom row show the z/z and SO(3)/SO(3) rotation-invariant estimated results, respectively. All results come from PointNet++. The top words indicate the semantic category of each column and the bottom words indicate the affordance category. The greener the color of the points, the higher the confidence about specific affordance types. *Wrap.* is the abbreviation of *Wrap-Grasp*.

affordance estimation task, which may also works for the other networks such as PointNet++ and DGCNN.

H. Affordance Understanding in 3D

	mAP	AUC	aIOU		mAP	AUC	aIOU
P 3DV	48.0	87.4	19.3	D 3DV	46.4	85.5	17.8
P MTV	45.1	84.4	16.6	D MTV	41.6	82.3	13.4
P SGV	35.0	77.8	12.9	D SGV	35.0	78.8	11.5
T-1-1-10	T1			2D	105D	D J D	

Table 10. The comparisons between 3D and 2.5D. P and D refer to PointNet++ and DGCNN respectively.

Previous works on affordance understanding focus on learning affordances in 2D or 2.5D domain, however, many types of affordance are related to functional attributes of objects, and the relevant actions can only be accomplished given 3D affordance reasoning on the object surface. For example, a successful grasp of mug replies on inference of surface grasp points (i.e., prediction of the grasp affordance) that may be self-occluded in a single-view observation (i.e., 2.5D). Annotated 3D affordance data facilitate reasoning on the complete object surface.

To quantify the benefit, we conduct the following experiments based on our dataset. We randomly sample one single view (2.5D) from each object for training, namely single-view partial (SGV), and randomly sample 4 views from each object, namely multi-view partial (MTV), then we test the SGV/MTV models on full-shape data. We compare SGV and MTV with training on full 3D data (3DV). Results in Tab. 10 verify our analysis. It is worth noting that the ground-truth of single view (2.5D) also relies on 3D annotation.




Figure 7. Qualitative results for affordance estimation from DGCNN(1/2). The top row shows the ground truth. The second row shows the full-shape estimated results, the third row shows the partial-view estimated result, the fourth and the bottom row show the z/z and SO(3)/SO(3) rotation-invariant estimated results, respectively. All results come from DGCNN. The top words indicate the semantic category of each column and the bottom words indicate the affordance category. The greener the color of the points, the higher the confidence about specific affordance types. *Wrap.* is the abbreviation of *Wrap-Grasp*.


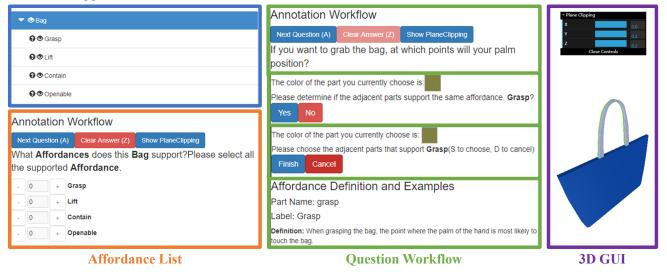


Figure 8. Qualitative results for affordance estimation from DGCNN(2/2). The top row shows the ground truth. The second row shows the full-shape estimated results, the third row shows the partial-view estimated result, the fourth and the bottom row show the z/z and SO(3)/SO(3) rotation-invariant estimated results, respectively. All results come from DGCNN. The top words indicate the semantic category of each column and the bottom words indicate the affordance category. The greener the color of the points, the higher the confidence about specific affordance types. *Wrap.* is the abbreviation of *Wrap-Grasp.*



Supported Affordance

Figure 9. The annotation interface of our web-based annotation tool. We show the GUI and main component of the annotation interface.




Figure 10. Ground Truth data visualization(1/2).




Figure 11. Ground Truth data visualization(2/2).