Local Collaborative Autoencoders

Minjin Choi Sungkyunkwan University Republic of Korea zxcvxd@skku.edu Yoonki Jeong Sungkyunkwan University Republic of Korea yoongi0428@skku.edu

ABSTRACT

Top-N recommendation is a challenging problem because complex and sparse user-item interactions should be adequately addressed to achieve high-quality recommendation results. The local latent factor approach has been successfully used with multiple local models to capture diverse user preferences with different subcommunities. However, previous studies have not fully explored the potential of local models, and failed to identify many small and coherent sub-communities. In this paper, we present Local Collaborative Autoencoders (LOCA), a generalized local latent factor framework. Specifically, LOCA adopts different neighborhood ranges at the training and inference stages. Besides, LOCA uses a novel sub-community discovery method, maximizing the coverage of a union of local models and employing a large number of diverse local models. By adopting autoencoders as the base model, LOCA captures latent non-linear patterns representing meaningful user-item interactions within sub-communities. Our experimental results demonstrate that LOCA is scalable and outperforms stateof-the-art models on several public benchmarks, by 2.99-4.70% in Recall and 1.02-7.95% in NDCG, respectively.

CCS CONCEPTS

• Information systems \rightarrow Collaborative filtering; *Expert systems*.

KEYWORDS

Collaborative filtering; local latent factor model; autoencoders

ACM Reference Format:

Minjin Choi, Yoonki Jeong, Joonseok Lee, and Jongwuk Lee. 2021. Local Collaborative Autoencoders. In *Proceedings of the Fourteenth ACM International Conference on Web Search and Data Mining (WSDM '21), March 8–12, 2021, Virtual Event, Israel.* ACM, New York, NY, USA, 9 pages. https: //doi.org/10.1145/3437963.3441808

1 INTRODUCTION

Neural recommender models [2, 3, 6, 12, 13, 16, 18, 22, 23, 28, 33, 34, 37, 39–41, 44] have been actively studied for representing complex and non-linear factors across user-item interactions. Although deep

WSDM '21, March 8-12, 2021, Virtual Event, Israel

© 2021 Association for Computing Machinery.

ACM ISBN 978-1-4503-8297-7/21/03...\$15.00

https://doi.org/10.1145/3437963.3441808

Joonseok Lee Google Research United States, CA joonseok@google.com Jongwuk Lee* Sungkyunkwan University Republic of Korea jongwuklee@skku.edu

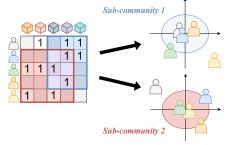


Figure 1: Illustration of the local low-rank assumption. Two sub-matrices are locally low-rank, in which one can discover different sub-communities.

neural networks (DNNs) are generally capable of identifying the complex patterns of user-item interactions, recent studies [8, 29] reported that the performance gain in the recommendation problem is less path-breaking than in other domains such as computer vision, speech recognition, or natural language processing. There may be multiple reasons, such as extreme data sparsity, data ambiguity for missing feedback, and noisy user feedback. However, it is still an open question as to why DNNs have achieved less satisfactory improvements in the recommendation problem.

In this paper, we hypothesize the reason for the above as follows: DNNs adopt a deep network architecture and non-linear activation layers, and hence, are generally more potent than traditional models; however, neural recommender models usually employ shallow networks owing to the sparsity of training data. Such a shallow architecture with traditional training schemes alone is limited in identifying diverse local patterns of user-item interactions and are mostly biased to the global pattern.

To address this problem, we revisit the underlying assumption that the rating matrix is globally low-rank. Lee et al. [25, 26] proposed a local low-rank assumption (Figure 1), significantly relaxing the global counterpart, according to which: "A rating matrix is not necessarily decomposed by global low-rank matrices, and it is a union of multiple local low-rank matrices composed of a subset of users/items that share local interests." For example, in the movie domain, a sub-group of users preferring romantic comedy movies is in low-rank; another sub-group of users who prefer science fiction films in the 2010s is also in low-rank; however, a union of these may not be in low-rank. We can thus presume that the dominant factors determining the preference of each group are quite different in these two sub-groups, e.g., the quality of computer graphics, which may matter only in the latter. Based on this intuition, the local low-rank assumption has been successfully applied to the rating prediction [25, 26] and the ranking problem [24], with WMF [38], SLIM [4], and SVD [5] as its base models.

^{*}Corresponding author

Permission to make digital or hard copies of all or part of this work for personal or classroom use is granted without fee provided that copies are not made or distributed for profit or commercial advantage and that copies bear this notice and the full citation on the first page. Copyrights for components of this work owned by others than ACM must be honored. Abstracting with credit is permitted. To copy otherwise, or republish, to post on servers or to redistribute to lists, requires prior specific permission and/or a fee. Request permissions from permissions@acm.org.

However, the existing local models did not fully explore the potential of the local low-rank assumption for the following three aspects. First, the existing studies [4, 5, 24, 25, 38] did not fully discover diverse locality. Adopting a relatively broad coverage of users in the local model [24, 25, 38], the size of the local models is close to that of the global model, thereby violating the intuition of local models. Although Christakopoulou and Karypis [4, 5] employed the local models with small sub-communities, their performance was often worse than that of the global model owing to the lack of training data. Second, existing local models did not attempt to train and combine a large number of local models (i.e., at most 100 models) to capture smaller and more coherent sub-communities. Thus, the previous studies can be regarded as developing a small number of relatively similar models; their performance improvement is most likely due to the ensemble effect, similar to bagging [26]. Lastly, the base models for learning the local models were often limited to linear latent factor models, which made it difficult to identify meaningful non-linear patterns in local models.

In this paper, we propose a novel local recommender framework, called Local Collaborative Autoencoders (LOCA). The key novelty of LOCA is as follows: (i) It provides a generalized architecture for learning a variety of local models by identifying various subcommunities for training and inference; most of the previous work on local models can be considered to be the special cases of LOCA. (ii) LOCA can handle a large number of small and coherent subcommunities for the local model; thus, its performance is improved with more local models beyond the level explored in the previous studies. (iii) Although the architecture of LOCA is model-agnostic for base models, we utilize the autoencoder-based model as its base model. Autoencoder-based models have non-linear activation layers to represent the meaningful non-linear patterns in the local model. To the best of our knowledge, it is the first attempt that adopts the local low-rank assumption using neural recommender models. In experimental results, LOCA achieves ground-breaking performance, significantly outperforming state-of-the-art global and local models on five public benchmark datasets.

2 PRELIMINARIES

Given a set \mathcal{U} of m users and a set \mathcal{I} of n items, we have a binary rating matrix $\mathbf{R} \in \{0, 1\}^{m \times n}$. An entry $r_{ui} \in \mathbf{R}$ represents an implicit feedback by user $u \in \mathcal{U}$ on item $i \in \mathcal{I}$. If $r_{ui} = 1$, it indicates a positive feedback; otherwise, it indicates a *missing* (or *unobserved*) feedback. Given a user u, $\mathcal{I}_u^+ = \{i \in \mathcal{I} | r_{ui} = 1\}$ and $\mathcal{I}_u^- = \mathcal{I} - \mathcal{I}_u^+$ are a set of items with positive and missing feedback, respectively.

Our goal is to retrieve a ranked list of the top-*N* items that the user *u* prefers the most. Given a rating matrix **R**, we first learn a recommendation model $M(\mathbf{R}; \theta) : \{0, 1\}^{m \times n} \to \mathbb{R}^{m \times n}$ with parameter θ to infer a preference score \hat{r}_{ui} for user *u* on item $i \in I_u^-$. We use the same notation for a single user, *i.e.*, $M(\mathbf{r}; \theta) : \{0, 1\}^n \to \mathbb{R}^n$, where **r** is a row of **R**.

2.1 Local Latent Factor Models

When user preferences are locally coherent but globally diverse, the global model is insufficient to represent different local factors of the users. To address this problem, Lee et al. [25] proposed the *local low-rank assumption*, where the global matrix may be in high rank but is a union of multiple low-rank sub-matrices composed of rows and columns with similar taste. It significantly relaxes the previous assumption that the matrix is globally at low-rank. Subsequent to the pioneering work, namely local low-rank matrix approximation (LLORMA) for rating prediction [25, 26], the local low-rank assumption was applied to follow-up works, either by allowing overlaps between local sub-matrices [24, 38] or by splitting the entire matrix into disjoint multiple sub-matrices [4, 5].

A local model $M^{\text{local}}(\mathbf{R}; \theta^{(j)})$ is trained with its corresponding weight. Formally, each local model has the corresponding weight $\mathcal{T} = {\mathbf{T}^{(1)}, ..., \mathbf{T}^{(q)}}$, where $\mathbf{T}^{(j)} \in \mathbb{R}^{m \times n}$ (for j = 1, ..., q) represents the importance (or weights) of each (user, item) pair to the rating matrix **R**. After all the local models are trained, **R** is approximated by aggregating the multiple local models:

$$\hat{\mathbf{R}} = \sum_{j=1}^{q} \mathbf{T}^{(j)} \odot M^{\text{local}}(\mathbf{R}; \boldsymbol{\theta}^{(j)}) \oslash \mathbf{T},$$
(1)

where, $\mathbf{T} = \sum_{j=1}^{q} \mathbf{T}^{(j)}$, and \odot and \oslash are the element-wise product and division, respectively.

Christakopoulou and Karypis [4, 5] proposed a method which integrates the global model with multiple local models on top of SLIM [30] and SVD [7]. Let $M^{\text{global}}(\mathbf{R}; \theta^{(g)})$ denote the global model.

$$\hat{\mathbf{R}} = \alpha M^{\text{global}}(\mathbf{R}; \theta^{(g)}) + (1 - \alpha) \sum_{j=1}^{q} \mathbf{T}^{(j)} \odot M^{\text{local}}(\mathbf{R}; \theta^{(j)}) \oslash \mathbf{T},$$
(2)

where α is a hyper-parameter to control the importance of the global model.

2.2 Autoencoder-based Models

Recently, autoencoders (AEs) have been adopted as a neural itemto-item recommender models [9, 27, 33, 35, 41]. The goal of an AE is to minimize the reconstruction error for a set of user rating vectors:

$$\underset{\theta}{\operatorname{argmin}} \sum_{u=1}^{m} \mathcal{L}\left(\mathbf{r}_{u}, M(\mathbf{r}_{u}; \theta)\right) + \lambda \Omega(\theta), \tag{3}$$

where $\mathbf{r}_u = (r_{u1}, \dots, r_{un})$ is the *u*-th user vector of \mathbf{R} , λ is the regularization coefficient, and $\Omega(\cdot)$ is a regularization function. Conventional AE-based models [33, 41] have been widely used the cross-entropy loss function \mathcal{L}_{CE} as the surrogate function for the top-*N* recommendation problem:

$$\mathcal{L}_{CE}(\mathbf{r}_{u}, \hat{\mathbf{r}}_{u}) = -\sum_{i=1}^{n} r_{ui} \log \hat{r}_{ui} + (1 - r_{ui}) \log(1 - \hat{r}_{ui}), \quad (4)$$

where $\mathbf{r}_u, \hat{\mathbf{r}}_u \in \mathbb{R}^n$ are the input rating vector and the predicted rating vector of user *u*, respectively.

As the variants of AE, denoising autoencoders (DAEs) [36] and variational autoencoders (VAEs) [20] were used for top-N recommendation. CDAE [41] utilizes a DAE by corrupting the input vector randomly. MultVAE [27] and RecVAE [34] applied the VAE for top-N recommendation. As the simplified version of SLIM [30], EASE^R [35] showed state-of-the-art results. However, the existing AE-based models focused only on developing a single global model without taking the locality in the data into account.

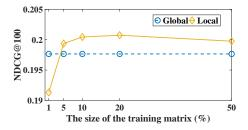


Figure 2: A motivating example showing superior performance of local models trained on a larger (top 5–50%) neighborhood than that for inference (top 1%). (This result is an average of 100 local models centered on a random anchor user, trained on MovieLens 10M.)

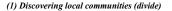
3 PROPOSED MODEL

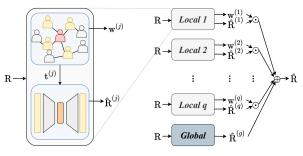
3.1 Motivation

Our primary goal is to build multiple local models that represent small and coherent sub-communities. The existing studies [4, 5, 24, 25, 38] developed local models for this purpose; however, they have limited potential. LLORMA and its variants [24, 25, 38] showed superior performance over a global model, but their local models covered a broad range of an entire matrix, where the local models with the wide coverage were comparable to the global model. As discussed in [26], the improvement of LLORMA is statistically significant over an ensemble method; however, it is also true that the improvement mostly comes from the ensemble effect, not just from the characteristics of local models. Moreover, training local models with small sub-matrices in [4, 5] suffers from the lack of training data, resulting in low accuracy; The global model largely compensates for the lack of training data issues in local models, which does not adhere to the effect of local models.

To address this problem, we hypothesize that the optimal size of the neighborhood can be different in the training and inference stages. This is because training, by nature, tends to benefit from more extensive data, whereas relevance may play a more critical role in inference. In accordance with the conventional nearest-neighbor approaches [11, 15, 32], we utilize more neighbors for training and focus on a smaller neighborhood with strongly connected target users for inference. This strategy can be regarded as data augmentation to improve the training of local models, representing small and coherent sub-communities. However, unlike existing data augmentation that synthetically generates *virtual* users, we choose *real* users from the neighborhood in the entire matrix.

We explore it with an empirical study shown in Figure 2. Suppose that we train a local model centered on a particular anchor user, considering the top-1% of its closest neighbors. When we infer the basis of the same neighborhood as in previous works [24, 25, 38], the accuracy of the local model (the diamond point at the bottom left) is much worse than that of the global model, implying that the training data is insufficient to learn the local model. Then, maintaining the same neighborhood in the inference step, we expand the neighborhood in the training step to 5%, 10%, 20%, and so on. We observe that the accuracy of the local model improves as the size of the training data increases up to 20%, even if the augmented users are less similar to the anchor user. From this pilot study, it





(2) Training local models (conquer) (3) Combining local models (aggregation)

Figure 3: Model architecture of LOCA. We used \mathcal{T} and \mathcal{W} to train and infer local models. Both the weights are calculated on the basis of each user's similarity with an anchor user.

is clear that the number of neighbors in the training step tends to appreciate at the cost of reduced similarity, whereas the inference step maintains a small number of neighbors for the small and coherent sub-community.

This empirical study motivates us to adopt different schemes for training and inferring local models; That is, when training local models, it is necessary to utilize a broader range of the sub-matrix. By contrast, each local model covers only a small user subset that represents coherent sub-communities during inference, effectively reflecting the intuition of local models.

3.2 The LOCA Framework

Figure 3 illustrates the proposed framework, namely *Local Collaborative Autoencoders (LOCA)*. It should be noted that we have described our framework by focusing on users only, although the same logic can be applied to the item-side as in [25]. Because we address the top-*N* item recommendation problem, it is of less practical interest to choose the top-*N* users per item.

Similar to LLORMA [25, 26], our model is based on a divideand-conquer approach with three steps: (i) discovering a set of local communities (*divide*), (ii) training a local model per each sub-community (*conquer*), and (iii) inferring user preferences by combining the global model and multiple local models (*aggregation*).

3.2.1 Discovering Local Communities. We discover a local community of users with similar interests in a bottom-up manner. Given an entire user set \mathcal{U} , we first select q anchor users who are the centers of each local model, denoted by $\mathcal{A} = \{a^{(1)}, \ldots, a^{(q)}\}$. (See Section 3.3 for the selection of anchor users.)

For each anchor user, we discover a set of neighbors by estimating the distance with respect to all other users. As in LLORMA [25], we employ the *arccos distance* that is scaled in [0, 1]:

$$s = dist(a^{(j)}, u) = \arccos\left(\frac{\mathbf{a}^{(j)} \cdot \mathbf{u}}{\|\mathbf{a}^{(j)}\| \cdot \|\mathbf{u}\|}\right),\tag{5}$$

where $\mathbf{a}^{(j)}$ and \mathbf{u} are the embedding vectors for the anchor user $a^{(j)}$ and the user u. The embedding vectors are computed by a pre-trained model. (We employ an autoencoder-based model in our experiment, but any other embedding vectors can be used.)

We then apply a smoothing kernel function $K_h(s)$ to adjust the similarity between the users. The kernel is a symmetric uni-modal function, returning a non-negative weight when the distance is within a bandwidth h; it covers a broader range with larger h and a narrower range with smaller h. (In our experiment, we consider the Epanechnikov kernel function as in [25].)

In this paper, we adopt different vector sets for training and inference, to address the issues stated in Section 3.1 (Figure 2). Given a set of anchor users \mathcal{A} , we build two weight sets $\mathcal{T} = \{\mathbf{t}^{(1)}, \ldots, \mathbf{t}^{(q)}\}$ and $\mathcal{W} = \{\mathbf{w}^{(1)}, \ldots, \mathbf{w}^{(q)}\}$, where $\mathbf{t}^{(j)} = (t_1^{(j)}, \ldots, t_m^{(j)})$ and $\mathbf{w}^{(j)} = (w_1^{(j)}, \ldots, w_m^{(j)})$ are the weight vectors of *m* users for the *j*-th anchor user $a^{(j)}$, for training and inference, respectively. They are the vectors of similarities between users and the *j*-th anchor user $a^{(j)}$ with different bandwidths h_T and h_W :

$$K_{h_T}(s) \propto (1 - s^2) \mathbb{1}[s < h_T],$$
 (6)

$$K_{hw}(s) \propto (1 - s^2) \mathbb{1}[s < h_W],$$
 (7)

where $\mathbb{1}$ is the indicator function (1 if the condition holds, and 0 otherwise).

It is critical to assign a proper weight $\mathbf{w}^{(j)}$ as only a small number of strongly-tied users in the local community benefit from the prediction of the local model, *i.e.*, $\mathbf{w}^{(j)}$ should be conservative enough to allow only for the core members to use the local model for inference. When noisy predictions of weakly-related local models are involved in aggregation, they may deteriorate the performance. Therefore, our model selectively aggregates local models by preserving coherent sub-communities. (In our experiment, we adjust h_W from 0.2 to 0.8, where the average number of users in the local model is approximately 1–10%.)

3.2.2 *Training Local Models.* Each local model is trained on a subcommunity with its corresponding weight $t^{(j)}$. The objective function of learning a local model is formulated as follows:

$$\underset{\theta^{(j)}}{\operatorname{argmin}} \sum_{\mathbf{r}_{u} \in \mathbf{R}} t_{u}^{(j)} \mathcal{L}\left(\mathbf{r}_{u}, M^{\operatorname{local}}(\mathbf{r}_{u}; \theta^{(j)})\right) + \lambda \Omega(\theta^{(j)}), \qquad (8)$$

where \mathbf{r}_u is the user vector of **R**, and $t_u^{(j)}$ is the scalar weight for the user vector \mathbf{r}_u . When $t_u^{(j)}$ is zero, the corresponding user *u* is ignored for training the local model. When $\mathbf{t}^{(j)}$ is all ones, it is equivalent to training the global model.

For the training, we use the bandwidth h_T (usually larger than h_W used for inference) to cover sufficiently many users. As illustrated in Figure 2, considering more neighbors with a larger bandwidth than h_W yields in capturing correlations among users. When h_T is too small, most $t_u^{(j)}$ becomes zero, leading to an extremely small sub-matrix to train. This makes it difficult to capture hidden local patterns of users, incurring a sub-optimal performance.

3.2.3 Combining Local Models. As in the existing studies [4, 5, 25, 26, 38], LOCA aggregates the final predictions from the multiple local models by aggregating their weights, where the weight is proportional to the strength of membership of the target user in the local model. Unlike traditional models, however, LOCA uses a weight set W that is different from \mathcal{T} used for training. A tighter (smaller) threshold h_W in than h_T in Eq. (7) ensures that the inference relies strictly on similar sets of users.

Also, we train the global model and combine it and multiple local models. The global model is used to learn global correlations among all the users, which is equivalent to assigning equal weights to all the users. As each local model discovers relatively small coherent sub-communities, combining them may not ensure coverage of the entire set of users. To overcome this problem, we employ a global model that is trained by:

$$\underset{\theta^{(g)}}{\operatorname{argmin}} \sum_{\mathbf{r}_{u} \in \mathbf{R}} \mathcal{L}\left(\mathbf{r}_{u}, M^{\text{global}}(\mathbf{r}_{u}; \theta^{(g)})\right) + \lambda \Omega(\theta^{(g)}), \qquad (9)$$

where \mathbf{r}_u is the user vector of user u in \mathbf{R} , and $\theta^{(g)}$ is the parameter for the global model.

Finally, we aggregate the global model and multiple local models using a non-parametric regression method:

$$\hat{\mathbf{R}} = \alpha M^{\text{global}}(\mathbf{R}; \theta^{(g)}) + (1 - \alpha) \sum_{j=1}^{q} \mathbf{w}^{(j)} \odot M^{\text{local}}(\mathbf{R}; \theta^{(j)}) \oslash \mathbf{w},$$

where $\mathbf{w}^{(j)}$ is the aggregation weight for the *j*-th local model, $\mathbf{w} = \sum_{j=1}^{q} \mathbf{w}^{(j)}$, and \odot and \oslash means the element-wise product and division, respectively. When multiple local models do not cover some of the users, the global model can still compensate for this by considering only the global correlations among the users, *i.e.*, $\alpha = 1 - \mathbb{1}[\exists \mathbf{w}^{(j)} | \mathbf{w}^{(j)} > 0].$

3.3 Coverage-based Anchor Selection

To select the anchor users, we adopt a greedy method to maximize the coverage of local models, instead of random selection as in [25]. We define an unweighted undirected graph $\mathcal{G} = (\mathcal{U}, E)$ of users, where the edges represent the relationships between the users. As the weight \mathcal{W} directly affects the performance of our model, we assign an edge between two users only when the similarity between them is within the kernel bandwidth k_{h_W} , *i.e.*, edge $E_{ij} = 1$ if $K_{h_W}(dist(i, j)) > 0$, otherwise $E_{ij} = 0$.

The overall procedure of our anchor selection is as follows. We define a set of anchors \mathcal{A} and a set of covered nodes C, both initialized as empty sets. At the *j*-th step (j = 1, ..., q), among the nodes in $\mathcal{U} - \mathcal{A}$, we choose one that is connected to the highest number of uncovered nodes (*i.e.*, nodes not in *C*). This node becomes the next anchor $a^{(j)}$. We add this new anchor to \mathcal{A} , and the newly covered nodes by $a^{(j)}$ to *C*. We repeat the process until *q* anchors are chosen. If all the nodes are already covered before having *q* anchors, we have removed all the nodes from *C* and continued the procedure, so that most of the users were covered twice, and so on. (As we usually use a narrow h_W , this case does not happen in our experiment.) It is beneficial for improving the performance of our model as the number of local models increases.

The time complexity of the greedy method is $O(q \cdot m^2)$, where the worst case occurs with a densely connected graph. In practice, edges are only sparsely connected ($|E| \approx O(m)$), especially with a narrow kernel bandwidth K_{h_W} , leading to an average time complexity of $O(q \cdot m)$. Some of the previous studies [4, 5, 26] developed a clustering-based or a distance-based anchor selection. Although they help to maximize the coverage of local models, these methods incur high computational overhead and low performance. By contrast, our coverage-based anchor selection chooses anchor users progressively at a low computational cost.

Table 1: Statistics of five public benchmark datasets. Concentration is the ratio of the ratings of the top 5% of the most popular items.

| Dataset | #Users | #Items | #Ratings | Sparsity | Concentration |
|---------|---------|--------|------------|----------|---------------|
| ML10M | 69,878 | 10,677 | 10,000,054 | 98.66% | 48.04% |
| ML20M | 138,493 | 26,744 | 20,000,263 | 99.46% | 66.43% |
| AMusic | 4,964 | 11,797 | 97,439 | 99.83% | 14.93% |
| AGames | 13,063 | 17,408 | 236,415 | 99.90% | 16.40% |
| Yelp | 25,677 | 25,815 | 731,671 | 99.89% | 22.78% |

4 EXPERIMENTAL SETUP

4.1 Datasets and Baselines

Table 1 summarizes the statistics of the datasets used in this paper. We used five public benchmark datasets: MovieLens 10M (ML10M), MovieLens 20M (ML20M), Amazon Digital Music (AMusic), Amazon Video Games (AGames), and Yelp 2015 (Yelp). They were selected to span various data sparsity levels and sizes of the rating matrix. We converted all the explicit ratings to binary values and removed the users with ratings less than 10. Detailed pre-processing and all source codes can be found on our website¹.

We adopted MutlVAE [27] and EASE^{*R*} [35] as the base models of LOCA, *i.e.*, LOCA_{*VAE*} and LOCA_{*EASE*}. We compared our models with the global models such as WMF [17], SLIM [30], CDAE [41], MultVAE [27], EASE^{*R*} [35], and RecVAE [34], the latter two being the state-of-the-art models exhibiting the best performance on large-scale datasets. We compare our models with the local models such as LLORMA [25, 26], and sGLSVD [5], where MF [21] and SVD [7] were the base models, respectively.

There are more neural recommender models with different architectures such as NeuMF [14], NAIS [13], and NGCF [39]. As reported by Liang et al. [27], MultVAE [27] outperforms NeuMF [14]; hence, we excluded NeuMF from our baselines. Moreover, as LOCA is built upon the autoencoder-based models, we mainly employed them as the competing models.

4.2 Evaluation Protocol and Metrics

We adopted timestamp-based *leave-k-out* evaluation method [12, 14, 43]. For each user, we held-out the last k feedback for evaluation and used the rest for training. In the existing work, k was usually set to 1. However, we observed that when k was too small, the variance in the results was large, *i.e.*, the local models were subject to overfitting (potentially more than a global model as they were trained on smaller subsets). Thus, local models tend to achieve much higher accuracy when k = 1. For a fair comparison, we thus set k = 5, indicating more stable accuracy.

For testing, we regarded all unrated items as candidates. Some previous studies [12, 14, 43] employed a sampling-based evaluation that randomly chose 100 items out of all unrated items for efficient evaluation. As our evaluation considered all unrated items as test items, we believe that it provides more realistic use cases.

We employed two metrics, *Recall@N* and *Normalized Discounted Cumulative Gain (NDCG)*, for evaluating the accuracy of the top-*N* recommendation [12, 14, 43]. Recall@*N* checks the number of test items included in the top-*N* list. The score is defined as $\frac{\sum_{i=1}^{N} rel_i}{k}$, where *i* is the position in the list, *k* is the number of test items and $rel_i \in \{0, 1\}$ indicates whether the *i*-th item is relevant to the user or not. NDCG@*N* takes into account the order of retrieved items in the list. DCG@*N* is defined as $\sum_{i=1}^{N} \frac{2^{rel_i}-1}{log_2(i+1)}$. NDCG is the ratio of DCG to the maximum possible DCG for that user, which occurs when the recommended items are presented in decreasing order of user preference. We chose $N = \{50, 100\}$ for the top-*N* recommendation.

4.3 Implementation Details

For all the gradient-learning-based models, we initialized the parameters from a normal distribution $\mathcal{N}(0, 0.01)$ and trained them using an Adam optimizer [19]. By default, the batch size was 512. We conducted the grid search over the hyperparameters of all the models, and tuned the learning rate among {0.1, 0.01, 0.001} and the L_2 -regularization term among {0.001, 0.01, 0.1}. As an early stopping condition, we used 50 epochs of patience.

For WMF [17], LLORMA [25, 26], and sGLSVD [5], we tuned the λ_u and λ_i among {1, 10, 100} and chose the α among {2, 5, 10}. For AE-based models, we set the dimension of the latent representation to 200 and tuned the dropout ratio among {0, 0.2, 0.5}. For MultVAE [27], we did not apply the L_2 -norm regularization and used either 0 or 1 additional MLP layers, as discussed in [27]. For EASE^{*R*} [35], we tuned the L_2 -norm regularization parameter λ among {1, 10, 100, 1000}. For RecVAE [34], we tuned the β among {0.1, 0.01, 0.001}. For LLORMA [25, 26], we set the number of local models as 100 and tuned the kernel bandwidth $h = {0.8, 1.0, 2.0, 4.0,$ 5.0}. For sGLSVD [5], we tuned the number of local models using the clustering algorithm among {2, 3, 5, 10, 20, 50, 100}, as discussed in [4]. For LOCA, we tuned the training kernel bandwidth h_T in [0.8, 2.0] and aggregating bandwidth h_W in [0.2, 0.8].

We conducted all the experiments on a desktop with 2 Nvidia TITAN RTX, 256 GB memory, and 2 Intel Xeon Processor E5-2695 v4 (2.10 GHz, 45M cache). We used a public package² for SLIM. In addition, we implemented all the gradient-learning-based models using PyTorch³.

5 EXPERIMENTAL RESULTS

In this section, we compare the accuracies of LOCA and the competing models. Through the extensive experiments, we provide the following meaningful insights:

- [Sec. 5.1] LOCA_{VAE} and LOCA_{EASE} achieve state-of-the-art results with an improvement of up to 4.70% (Recall) and 7.95% (NDCG) over the existing models, irrespective of whether they are global or local models.
- [Sec. 5.2] As the number of local models increases, LOCA_{VAE} shows better performance. With up to 300 local models, it achieves up to 8.63% improvement gain in NDCG@100 as compared to MultVAE [27].

¹https://github.com/jin530/LOCA

²https://github.com/KarypisLab/SLIM

³https://pytorch.org/

Table 2: Comparison of the performance of LOCA (LOCA_{VAE} and LOCA_{EASE}) and competing models. Gain indicates the accuracy improvement of LOCA is over the best baseline model. The best model is marked in bold and the best baseline is <u>underlined</u>.

| Dataset | Metric | WMF | SLIM | CDAE | MultVAE | EASE ^R | RecVAE | LLORMA | sGLSVD | LOCA _{VAE} | LOCA _{EASE} | Gain |
|---------|------------|---------------|--------|--------|---------|-------------------|--------|--------|--------|---------------------|----------------------|-------|
| ML10M | Recall@50 | 0.3035 | 0.3069 | 0.3222 | 0.3141 | 0.3258 | 0.3168 | 0.3282 | 0.3131 | 0.3367 | 0.3335 | 2.59% |
| | Recall@100 | 0.4333 | 0.4381 | 0.4685 | 0.4653 | 0.4648 | 0.4705 | 0.4692 | 0.4468 | 0.4865 | 0.4798 | 3.40% |
| | NDCG@50 | 0.1492 | 0.1544 | 0.1580 | 0.1529 | 0.1617 | 0.1544 | 0.1655 | 0.1586 | 0.1661 | 0.1647 | 0.36% |
| | NDCG@100 | 0.1848 | 0.1904 | 0.1982 | 0.1945 | 0.2000 | 0.1966 | 0.2042 | 0.1953 | 0.2073 | 0.2049 | 1.52% |
| ML20M | Recall@50 | 0.2934 | 0.2912 | 0.2958 | 0.3003 | 0.3132 | 0.2975 | 0.2291 | 0.3047 | 0.3032 | 0.3258 | 4.02% |
| | Recall@100 | 0.4277 | 0.4169 | 0.4324 | 0.4397 | 0.4468 | 0.4417 | 0.3355 | 0.4342 | 0.4419 | 0.4654 | 4.16% |
| | NDCG@50 | 0.1443 | 0.1486 | 0.1469 | 0.1477 | 0.1581 | 0.1461 | 0.1153 | 0.1564 | 0.1503 | 0.1641 | 3.80% |
| | NDCG@100 | 0.1812 | 0.1831 | 0.1844 | 0.1860 | 0.1948 | 0.1857 | 0.1446 | 0.1919 | 0.1884 | 0.2024 | 3.90% |
| AMusic | Recall@50 | 0.1118 | 0.0860 | 0.1005 | 0.1177 | 0.1129 | 0.1050 | 0.0925 | 0.0899 | 0.1235 | 0.1138 | 4.93% |
| | Recall@100 | 0.1555 | 0.1234 | 0.1456 | 0.1689 | 0.1506 | 0.1516 | 0.1366 | 0.1257 | 0.1764 | 0.1539 | 4.44% |
| | NDCG@50 | 0.0663 | 0.0553 | 0.0588 | 0.0681 | 0.0717 | 0.0582 | 0.0517 | 0.0515 | 0.0748 | 0.0717 | 4.32% |
| | NDCG@100 | 0.0783 | 0.0656 | 0.0712 | 0.0822 | 0.0821 | 0.0710 | 0.0638 | 0.0613 | 0.0893 | 0.0826 | 8.64% |
| AGames | Recall@50 | 0.1429 | 0.1182 | 0.1240 | 0.1402 | 0.1394 | 0.1300 | 0.0806 | 0.1167 | 0.1473 | 0.1400 | 3.08% |
| | Recall@100 | 0.2012 | 0.1631 | 0.1825 | 0.2081 | 0.1913 | 0.1920 | 0.1223 | 0.1669 | 0.2147 | 0.1947 | 3.17% |
| | NDCG@50 | 0.0763 | 0.0666 | 0.0647 | 0.0733 | 0.0773 | 0.0679 | 0.0425 | 0.0638 | 0.0781 | 0.0772 | 1.03% |
| | NDCG@100 | 0.0923 | 0.0789 | 0.0808 | 0.0920 | 0.0915 | 0.0849 | 0.0539 | 0.0777 | 0.0966 | 0.0922 | 4.66% |
| Yelp | Recall@50 | 0.1483 | 0.1222 | 0.1382 | 0.1499 | 0.1459 | 0.1480 | 0.0651 | 0.1291 | 0.1560 | 0.1472 | 4.07% |
| | Recall@100 | 0.2247 | 0.1804 | 0.2094 | 0.2276 | 0.2187 | 0.2262 | 0.1013 | 0.1965 | 0.2354 | 0.2205 | 3.43% |
| | NDCG@50 | <u>0.0774</u> | 0.0649 | 0.0725 | 0.0769 | 0.0772 | 0.0761 | 0.0330 | 0.0672 | 0.0812 | 0.0780 | 4.91% |
| | NDCG@100 | <u>0.0984</u> | 0.0809 | 0.0920 | 0.0982 | 0.0972 | 0.0975 | 0.0429 | 0.0857 | 0.1030 | 0.0981 | 4.67% |

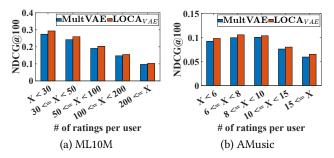


Figure 4: NDCG@100 with the different number of ratings per user (X) for two benchmark datasets.

- [Sec. 5.3] The coverage-based anchor selection in LOCA_{VAE} outperforms the other anchor selection methods (an improvement of up to 1.70% in NDCG@100 over the random selection).
- [Sec. 5.4] LOCA can be integrated with other AE-based models, and the variant of LOCA also consistently outperforms the base models (an improvement of up to 5.39% in NDCG@100 relative to the global model).

5.1 Effectiveness of LOCA

Table 2 reports the accuracies of LOCA and the competing models on five datasets. The key observations are: (i) LOCA shows better accuracy than the competing models across all datasets. (ii) LOCA consistently outperforms its base models. (iii) The stateof-the-art AE-based models, such as MultVAE and RecVAE, tend to be better than the existing local models such as LLORMA and sGLSVD, implying that neural recommender models can capture global patterns effectively. (iv) Lastly, it is interesting to observe that EASE-based models (EASE^{*R*} and LOCA_{EASE}) are relatively stronger on larger and denser datasets, such as MovieLens 10M and 20M, whereas VAE-based models (MultVAE and LOCA_{VAE}) are stronger on sparser datasets such as AMusics, AGames, or Yelp. Therefore, We surmise that each base model has its own strength and weakness, and putting into the LOCA framework still improves overall performance.

Figure 4 depicts the breakdown results on two datasets, according to the number of ratings per user. $LOCA_{VAE}$ shows a consistent improvement in performance over all intervals. This is to be expected as $LOCA_{VAE}$ handles local correlations of users/items, whereas the base model faces challenges in capturing local correlations. Even when the user-item interaction is scarce, $LOCA_{VAE}$ achieves better performance than the base model as it captures the locality of small sub-communities, *e.g.*, long-tail users/items.

5.2 Effect of Number of Local Models

Figure 5 depicts the extent to which the number of local models affects the performance of LOCA_{VAE}. LLORMA_{VAE} builds and aggregates local models based on LLORMA [25, 26]; however, it adopts MultVAE [27] as its base model instead of MF. It was observed that the accuracy of LOCA_{VAE} improved consistently with an increase in the number of local models. For the motivating question that we posed in Section 3.1, *is it better to use different weights for training and aggregating local models*?, our experimental results imply that the answer is yes. The simple ensemble model that assigns the same weight values for all local models and LLORMA_{VAE} using the same weights for training and aggregating local models show a limited improvement, converging to the best NDCG@100 with 50 local models. By contrast, LOCA_{VAE} improves beyond this level by taking advantage of up to 300 newly added local models. Form

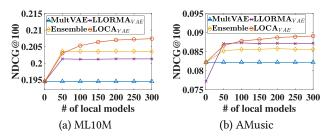


Figure 5: Comparison of NDCG@100 of MultVAE [27], ensemble, LLORMA_{VAE}, and LOCA_{VAE} for two benchmark datasets.

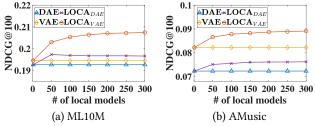


Figure 6: NDCG@100 of LOCA with various base models (*i.e.*, DAE [41] and MultVAE [27]).

this observation, we conclude that $LOCA_{VAE}$ is more effective in capturing local sub-communities. One might wonder whether this conclusion would hold if we had as many local models the number of users. Developing more local models does not impair the accuracy, but the performance gains diminish.

5.3 Effect of Anchor User Selection

Table 3 compares the different anchor selection strategies, including random, *k*-means and farthest⁴ [26]. Although the difference in performance between the coverage-based selection and the other methods is not significant, the former consistently outperforms other selection methods. As reported in [26], the cluster-based selection shows a better performance than the random and farthest selection methods; however, it is less effective than the coverage-based selection effectively increases the number of local models, thereby obtaining consistent gains of LOCA.

5.4 Effect of Various Base Models

To investigate the model-agnostic property of LOCA, we employ different base models, *i.e.*, DAE [41] and MultVAE [27]. Compared to the base models, Figure 6 shows that both $LOCA_{DAE}$ and $LOCA_{VAE}$ consistently outperform their global counterparts. Moreover, as the number of local models increases, we observe consistent performance gains. These results imply that a locally low-rank prior is generally valid regardless of specific base models. Therefore, we conclude that LOCA can be easily applied to other base models.

5.5 Effect of Hyperparameters

Figure 7 depicts the effect of the kernel bandwidth h_T in training local models. When the bandwidth h_T is 1.0–4.0, LOCA achieves

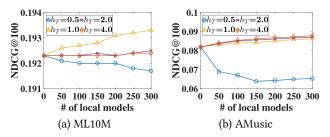


Figure 7: NDCG@100 vs. kernel bandwidth h_T in training local models. ($h_W = 0.4$)

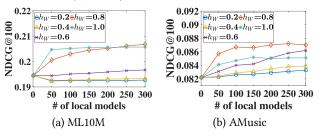


Figure 8: NDCG@100 vs. kernel bandwidth h_W in aggregating local models. ($h_T = 1.0$)

Table 3: NDCG@100 for different anchor selection methods with varying the number of local models. Coverage is our anchor selection method.

| Dataset | Anchor | Number of local models | | | | | | |
|---------|-----------|------------------------|----------------|----------------|--|--|--|--|
| | selection | 100 | 200 | 300 | | | | |
| ML10M | Random | 0.2030 (89.3%) | 0.2052 (95.9%) | 0.2068 (97.6%) | | | | |
| | K-means | 0.2034 (92.9%) | 0.2061 (97.1%) | 0.2072 (98.6%) | | | | |
| | Farthest | 0.2005 (83.1%) | 0.2028 (93.4%) | 0.2042 (96.9%) | | | | |
| | Coverage | 0.2046 (97.3%) | 0.2062 (99.4%) | 0.2073 (99.9%) | | | | |
| AMusic | Random | 0.0849 (53.5%) | 0.0859 (64.8%) | 0.0878 (71.3%) | | | | |
| | K-means | 0.0856 (59.3%) | 0.0871 (71.3%) | 0.0882(77.4%) | | | | |
| | Farthest | 0.0835 (13.3%) | 0.0853 (20.4%) | 0.0865 (29.2%) | | | | |
| | Coverage | 0.0865 (74.9%) | 0.0883 (83.6%) | 0.0893 (88.6%) | | | | |

the best accuracy, where the coverage of each local model is approximately 64.5–100%. When the bandwidth is too low, i.e., h_T is 0.5, the accuracy decreases as the number of local models increases. This implies that the coverage of the local model must be adequate to capture local correlations for users.

Figure 8 depicts the effect of kernel bandwidth h_W in aggregating local models. When the bandwidth is 0.4–0.8, the performance is the best, where the coverage of 300 local models is approximately 25.7–100%. When the bandwidth is low, *i.e.*, h_W is 0.2–0.4, the accuracy for specific users covered by the local model increases, but this has little effect on the accuracy for the entire set of users. Coupling this with our observation in Figure 7, we surmise that one reason for LOCA to outperforming LLORMA and its variants is its flexibility in using different weights for training and aggregating local models.

5.6 Illustration of Local Models

Table 4 shows the differences between local models. For the demonstration, we chose a target user who mostly rated the movies for two

⁴Originally named as "Coverage" in [26]. To avoid confusion, we rename this as "farthest", as this method maximizes the distance across anchor users.

genres, Sci-Fi and Horror, in the ML10M dataset. The global model attempts to capture both tastes without identifying the different genres. By contrast, the local models in $LOCA_{VAE}$ distinguish different local patterns of user preferences; the first (Local 70) mostly recommends Sci-Fi movies, whereas the second (Local 179) mainly suggests horror movies. Some of the recommendations cover the ground-truth (red-box). We conclude that our local models capture meaningful local patterns, and $LOCA_{VAE}$ successfully utilizes sub-communities consisting of different local patterns.

5.7 Training Time

The training time of a single local model in $LOCA_{VAE}$ is generally less than that of a global model, as it tackles a smaller problem. Further, local models are independent of each other; therefore, we can train them in parallel. Given sufficient computation power, LOCA with hundreds of local models can be trained within the time taken to train a single local model.

Table 5 presents the actual training times measured for a global model (MultVAE [27]) and LOCA for several benchmark datasets. First, the time taken to train a single local model is approximately 2–6 times less than that for MultVAE [27]. We also observe that the training time for 1, 2, and 5 local models is not significantly different, as we utilize 8x-parallelism with a multi-core. For 10 or more local models, the training time increases linearly; the increase in training time within the effective parallelism from 1 to 5 is mainly due to the variance in the size of the local model. The datasets with higher concentration shown in Table 1, *e.g.*, MovieLens, tend to have higher variance in the size of the local model, leading to a longer waiting time for the largest local model.

6 RELATED WORK

Local Latent Factor Models. The idea of using multiple local models was studied in [1, 10, 42]. In this study, we mainly discuss the local latent factor models under the local low-rank assumption. The existing local latent factor models can be categorized into two types. First, LLORMA [25] utilized multiple local matrices that represented local aspects of users, where local models overlapped with each other. The local collaborative ranking [24] extended this idea to a pair-wise ranking objective. [38] proposed a local latent factor model using WMF [17] under the same architecture. Although these models are capable of capturing local factors, they did not estimate global factors for all the users. Therefore, local models may not cover some users among the entire set of users.

Second, GLSLIM [4] proposed the estimation of a global model and multiple local item-item models, where the sub-matrices for local models were disjoint. sGLSVD [5] used the same architecture with SVD [7] as the base model. Compared to the existing local latent factor models, we assert that LOCA can be viewed as a generalized framework built upon the AE-based model.

Neural Recommender Models. Deep neural networks (DNNs) have been widely used for recommender systems [44]. According to the model applicability, existing studies developed neural recommender models using various building blocks such as AE [33, 37, 41], MLP [3, 6, 13, 39], CNN [12, 18], RNN [16, 40], and so on. Table 4: Illustration of top-5 recommendations for user 66005 in ML10M by $LOCA_{VAE}$. Out of the many local models, two were used to provide the final results. The red box indicates that the recommendation is in the ground truth.



Table 5: Total training time (in seconds) of MultVAE [27] and LOCA for varying the number of local models.

| Dataset | MultVAE | Number of local models in $LOCA_{VAE}$ | | | | | | | |
|---------|---------|--|-----|-----|-------|-------|-------|--|--|
| | | 1 | 2 | 5 | 10 | 15 | 20 | | |
| ML10M | 949 | 248 | 308 | 410 | 726 | 1,101 | 1,459 | | |
| ML20M | 2,514 | 427 | 450 | 482 | 1,167 | 1,495 | 1,710 | | |
| AMusic | 46 | 18 | 27 | 32 | 53 | 76 | 82 | | |
| AGames | 212 | 36 | 42 | 48 | 77 | 92 | 118 | | |
| Yelp | 369 | 133 | 111 | 154 | 223 | 284 | 352 | | |

In this study, we mainly focus on AE-based models that are widely used to overcome the drawbacks of the existing linear recommender models, *i.e.*, probabilistic matrix factorization (PMF) [31]. As a pioneering work, AutoRec [33] adopted the conventional AE, that directly takes the user or item rating vectors as input and reconstructs the rating vector at the output layer. Unlike AutoRec, collaborative filtering neural network (CFN) [9] was built upon stacked DAE to make it more robust. Collaborative denoising autoencoder (CDAE) [41] adopted DAE by adding latent user vectors. MultVAE [27] utilized the multinomial likelihood on top of VAE. Furthermore, EASE^R [35] proposed the one-layer autoencoder and developed an analytic solution by relaxing the regularization of SLIM [30]. Most recently, RecVAE [34] improved on MultVAE by using a composite prior distribution for the latent codes under the β -VAE framework.

7 CONCLUSION

This work presents a generalized local factor model, namely *Local Collaborative Autoencoders (LOCA).* To our knowledge, it is the first generalized framework under the local low-rank assumption that builds on the neural recommendation models. We explore a large number of local models by adopting a generalized framework with different weight schemes for training and aggregating them. Besides, we develop a novel method of discovering a sub-community to maximize the coverage of local models. Our experimental results demonstrate that LOCA is highly scalable, achieving state-of-theart results by outperforming existing AE-based and local latent factor models on several large-scale public benchmarks.

ACKNOWLEDGMENT

This work was supported by the National Research Foundation of Korea (NRF) (NRF-2018R1A5A1060031). Also, this work was supported by Institute of Information & communications Technology Planning & evaluation (IITP) grant funded by the Korea government (MSIT) (No.2019-0-00421, AI Graduate School Support Program and IITP-2020-0-01821, ICT Creative Consilience Program).

REFERENCES

- Alex Beutel, Ed Huai-hsin Chi, Zhiyuan Cheng, Hubert Pham, and John R. Anderson. 2017. Beyond Globally Optimal: Focused Learning for Improved Recommendations. In WWW. 203–212.
- [2] Yifan Chen and Maarten de Rijke. 2018. A Collective Variational Autoencoder for Top-N Recommendation with Side Information. In RecSys Workshop on Deep Learning for Recommender Systems. 3–9.
- [3] Heng-Tze Cheng, Levent Koc, Jeremiah Harmsen, Tal Shaked, Tushar Chandra, Hrishi Aradhye, Glen Anderson, Greg Corrado, Wei Chai, Mustafa Ispir, Rohan Anil, Zakaria Haque, Lichan Hong, Vihan Jain, Xiaobing Liu, and Hemal Shah. 2016. Wide & Deep Learning for Recommender Systems. In RecSys Workshop on Deep Learning for Recommender Systems. 7–10.
- [4] Evangelia Christakopoulou and George Karypis. 2016. Local Item-Item Models For Top-N Recommendation. In *RecSys.* 67–74.
- [5] Evangelia Christakopoulou and George Karypis. 2018. Local Latent Space Models for Top-N Recommendation. In KDD. 1235–1243.
- [6] Paul Covington, Jay Adams, and Emre Sargin. 2016. Deep Neural Networks for YouTube Recommendations. In *RecSys.* 191–198.
- [7] Paolo Cremonesi, Yehuda Koren, and Roberto Turrin. 2010. Performance of recommender algorithms on top-n recommendation tasks. In *RecSys.* 39–46.
- [8] Maurizio Ferrari Dacrema, Paolo Cremonesi, and Dietmar Jannach. 2019. Are we really making much progress? A worrying analysis of recent neural recommendation approaches. In *RecSys.* 101–109.
- [9] Jérémie Mary Florian Strub. 2015. Collaborative Filtering with Stacked Denoising Autoencoders and Sparse Inputs. In NIPS Workshop on Machine Learning for eCommerce.
- [10] Thomas George and Srujana Merugu. 2005. A Scalable Collaborative Filtering Framework Based on Co-Clustering. In *ICDM*. 625–628.
- [11] David Goldberg, David A. Nichols, Brian M. Oki, and Douglas B. Terry. 1992. Using Collaborative Filtering to Weave an Information Tapestry. *Commun. ACM* 35, 12 (1992), 61–70.
- [12] Xiangnan He, Xiaoyu Du, Xiang Wang, Feng Tian, Jinhui Tang, and Tat-Seng Chua. 2018. Outer Product-based Neural Collaborative Filtering. In IJCAI. 2227– 2233.
- [13] Xiangnan He, Zhankui He, Jingkuan Song, Zhenguang Liu, Yu-Gang Jiang, and Tat-Seng Chua. 2018. NAIS: Neural Attentive Item Similarity Model for Recommendation. *IEEE Trans. Knowl. Data Eng.* 30, 12 (2018), 2354–2366.
- [14] Xiangnan He, Lizi Liao, Hanwang Zhang, Liqiang Nie, Xia Hu, and Tat-Seng Chua. 2017. Neural Collaborative Filtering. In WWW. 173–182.
- [15] Jonathan L. Herlocker, Joseph A. Konstan, Al Borchers, and John Riedl. 1999. An Algorithmic Framework for Performing Collaborative Filtering. In SIGIR. 230–237.
- [16] Balázs Hidasi, Alexandros Karatzoglou, Linas Baltrunas, and Domonkos Tikk. 2016. Session-based Recommendations with Recurrent Neural Networks. In *ICLR*.
- [17] Yifan Hu, Yehuda Koren, and Chris Volinsky. 2008. Collaborative Filtering for Implicit Feedback Datasets. In *ICDM*. 263–272.

- [18] Dong Hyun Kim, Chanyoung Park, Jinoh Oh, Sungyoung Lee, and Hwanjo Yu. 2016. Convolutional Matrix Factorization for Document Context-Aware Recommendation. In *RecSys.* 233–240.
- [19] Diederik P. Kingma and Jimmy Ba. 2015. Adam: A Method for Stochastic Optimization. In *ICLR*.
- [20] Diederik P. Kingma and Max Welling. 2014. Auto-Encoding Variational Bayes. In ICLR.
- [21] Yehuda Koren. 2008. Factorization meets the neighborhood: a multifaceted collaborative filtering model. In KDD. 426–434.
- [22] Hyodong Lee, Joonseok Lee, Joe Yue-Hei Ng, and Paul Natsev. 2020. Large Scale Video Representation Learning via Relational Graph Clustering. In CVPR. 6806–6815.
- [23] Joonseok Lee, Sami Abu-El-Haija, Balakrishnan Varadarajan, and Apostol Natsev. 2018. Collaborative Deep Metric Learning for Video Understanding. In KDD. 481–490.
- [24] Joonseok Lee, Samy Bengio, Seungyeon Kim, Guy Lebanon, and Yoram Singer. 2014. Local collaborative ranking. In WWW. 85–96.
- [25] Joonseok Lee, Seungyeon Kim, Guy Lebanon, and Yoram Singer. 2013. Local Low-Rank Matrix Approximation. In ICML. 82–90.
- [26] Joonseok Lee, Seungyeon Kim, Guy Lebanon, Yoram Singer, and Samy Bengio. 2016. LLORMA: Local Low-Rank Matrix Approximation. *Journal of Machine Learning Research* 17 (2016), 15:1–15:24.
- [27] Dawen Liang, Rahul G. Krishnan, Matthew D. Hoffman, and Tony Jebara. 2018. Variational Autoencoders for Collaborative Filtering. In WWW. 689–698.
- [28] Sam Lobel, Chunyuan Li, Jianfeng Gao, and Lawrence Carin. 2019. Towards Amortized Ranking-Critical Training for Collaborative Filtering. *CoRR* abs/1906.04281 (2019).
- [29] Malte Ludewig, Noemi Mauro, Sara Latifi, and Dietmar Jannach. 2019. Performance comparison of neural and non-neural approaches to session-based recommendation. In *RecSys.* 462–466.
- [30] Xia Ning and George Karypis. 2011. SLIM: Sparse Linear Methods for Top-N Recommender Systems. In ICDM. 497–506.
- [31] Ruslan Salakhutdinov and Andriy Mnih. 2007. Probabilistic Matrix Factorization. In NIPS. 1257–1264.
- [32] Badrul Munir Sarwar, George Karypis, Joseph A. Konstan, and John Riedl. 2001. Item-based collaborative filtering recommendation algorithms. In WWW. 285– 295.
- [33] Suvash Sedhain, Aditya Krishna Menon, Scott Sanner, and Lexing Xie. 2015. AutoRec: Autoencoders Meet Collaborative Filtering. In WWW. 111–112.
- [34] Ilya Shenbin, Anton Alekseev, Elena Tutubalina, Valentin Malykh, and Sergey I. Nikolenko. 2020. RecVAE: A New Variational Autoencoder for Top-N Recommendations with Implicit Feedback. In WSDM. 528–536.
- [35] Harald Steck. 2019. Embarrassingly Shallow Autoencoders for Sparse Data. In WWW. 3251–3257.
- [36] Pascal Vincent, Hugo Larochelle, Yoshua Bengio, and Pierre-Antoine Manzagol. 2008. Extracting and composing robust features with denoising autoencoders. In *ICML*. 1096–1103.
- [37] Hao Wang, Naiyan Wang, and Dit-Yan Yeung. 2015. Collaborative Deep Learning for Recommender Systems. In KDD. 1235–1244.
- [38] Keqiang Wang, Hongwei Peng, Yuanyuan Jin, Chaofeng Sha, and Xiaoling Wang. 2016. Local Weighted Matrix Factorization for Top-N Recommendation with Implicit Feedback. *Data Science and Engineering* 1, 4 (2016), 252–264.
- [39] Xiang Wang, Xiangnan He, Meng Wang, Fuli Feng, and Tat-Seng Chua. 2019. Neural Graph Collaborative Filtering. In SIGIR. 165–174.
- [40] Chao-Yuan Wu, Amr Ahmed, Alex Beutel, Alexander J. Smola, and How Jing. 2017. Recurrent Recommender Networks. In WSDM. 495–503.
- [41] Yao Wu, Christopher DuBois, Alice X. Zheng, and Martin Ester. 2016. Collaborative Denoising Auto-Encoders for Top-N Recommender Systems. In WSDM. 153–162.
- [42] Bin Xu, Jiajun Bu, Chun Chen, and Deng Cai. 2012. An exploration of improving collaborative recommender systems via user-item subgroups. In WWW. 21–30.
- [43] Hong-Jian Xue, Xinyu Dai, Jianbing Zhang, Shujian Huang, and Jiajun Chen. 2017. Deep Matrix Factorization Models for Recommender Systems. In *IJCAI*. 3203–3209.
- [44] Shuai Zhang, Lina Yao, Aixin Sun, and Yi Tay. 2019. Deep Learning Based Recommender System: A Survey and New Perspectives. ACM Comput. Surv. 52, 1 (2019), 5:1–5:38.