Improvement of local critical current density of $REBa_2Cu_3O_{7-\delta}$ by the increase in configurational entropy of mixing at the RE site

Aichi Yamashita*, Yuta Shukunami, Yoshikazu Mizuguchi*

Department of Physics, Tokyo Metropolitan University, Hachioji 192-0397, Japan

*Corresponding authors: Aichi Yamashita (aichi@tmu.ac.jp), Yoshikazu Mizuguchi (mizugu@tmu.ac.jp)

Abstract

*REBa*₂Cu₃O_{7- δ} (*RE*123, *RE*: rare earth) is one of the high-temperature superconductors with a transition temperature (*T*_c) exceeding 90 K. Because of its high *T*_c and large critical current density (*J*_c) under magnetic fields, *RE*123 superconductors have been expected to play a key role in superconductivity application. To accelerate application researches on *RE*123-based devices, further improvements of *J*_c characteristics have been desired. In this study, we investigated the effects of high-entropy alloying at the *RE* site on the superconducting properties, through the measurements of local (intra-grain) *J*_c (*J*_c^{local}) by a remanent magnetization method. We found that *J*_c^{local} shows a trend to be improved when four or five *RE* elements are solved at the *RE* site, which results in high configurational entropy of mixing (ΔS_{mix}). Because high-entropy alloying can improve *J*_c^{local} of *RE*123 superconductors by modification of the *RE* site composition and ΔS_{mix} , and the technique would be applicable together with other techniques, such as introduction of nanoscale disorders, our entropy-engineering strategy introduced here would be useful for development of *RE*123 superconducting materials available under high magnetic fields.

Introduction

Since the discovery of high-transition temperature (high- T_c) Cu-oxide superconductor¹, various kinds of Cu-oxide superconductors have been discovered²⁻⁵. Among them, $REBa_2Cu_3O_{7-\delta}$ (RE123, RE: rare earth) in a thin-film form is a promising material for high-field superconductivity application because of its high $T_{\rm c}$ exceeding 90 K and high critical current density (J_c) under magnetic fields⁶. To improve J_c of RE123 films, nanoscale disorders, such as nanoparticles, nanocomposite structure, defects etc., were introduced⁷⁻¹⁰. However, the current record of J_c of RE123 films are far from the limit expected for an ideal RE123 materials¹¹. To achieve higher J_c in RE123 materials, further development of the method for J_c engineering is needed. Having considered the structural and physical properties of various Cu-oxide superconductors, we find that the RE123 system is relatively difficult to utilize in superconductivity applications because it contains structural and compositional fluctuations. High- T_c and high- J_c superconductivity of RE123 is generally observed in the orthorhombic structure with the space group of Pmmm (#47)¹². Decrease in oxygen amount in RE123 in the blocking layer results in a decrease in hole carriers and suppression of high performance of RE123. Recently, improvement of $J_{\rm c}$ in RE123 film was achieved by over-doping of holes¹³. The improvement of $J_{\rm c}$ by chemical-composition tuning would be a desired progress because that can be applied together with the nanoscale fabrication techniques mentioned above. Here, we show another strategy to improve local (intra-grain) J_c (J_c^{local}) by introducing high-entropy-alloy-type (HEA-type) RE site in RE123 grains.

HEA is an alloy containing five or more elements with a concentration range between 5 to 35 at% and hence has a high configurational entropy of mixing (ΔS_{mix}), which is defined as $\Delta S_{mix} = -R \sum_i c_i \ln c_i$, where c_i and *R* are compositional ratio and the gas constant, respectively^{13,14}. Although the field of HEA had mostly focused on structural materials for the use under extreme conditions, various functionalities have been found in HEAs^{14,15}. In 2014, superconductivity was observed in a HEA, Ti-Zr-Hf-Nb-Ta¹⁶. Although the expected pairing mechanisms of superconductivity for the HEA was conventional type, the unique structural and compositional character were welcomed in the field of new superconducting materials. As reviewed in Ref. 17 and 18, many HEA superconductors were discovered after the first discovery by Koželj et al. Since 2018, we have developed HEA-type superconducting compounds, in which the HEA concept was applied to complicated compounds having two or more crystallographic sites¹⁹. Comparing the HEA effects for superconductors with various crystal structural dimensionality, we found that the disordering effects introduced by the HEA-type site in layered system (BiS₂-based superconductor)²⁰ and quasi-two-dimensional system (tetragonal *TrZr*₂, *Tr*: transition metals)^{21,22} does not suppress its original *T*_c in pure phases. In contrast, in three-dimensional systems (NaCl-type metal tellurides^{23–25} and A15 niobium-based compounds²⁶), *T*_c of HEA-type phases was clearly lower than that for pure phases. Therefore, in a two-dimensional crystal structure, introduction of HEA-type site does not negatively work on *T*_c of the superconductor. As a result, we previously reported the synthesis of HEAtype *RE*123 polycrystalline samples and reported that the increase in ΔS_{mix} does not suppress superconducting properties including *J*_c²⁶. Let us remind that the technique of mixing *RE* elements have been used for improvement of *J*_c in some *RE*123 materials²⁷. To the best of our knowledge, however, superconducting properties including *J*_c for *RE*123 with remarkably high ΔS_{mix} at the *RE* site was examined in Ref. 26 for the first time. In this study, we expanded the study and synthesized various samples of *RE*123 using lighter *RE* elements including Dy, Ho, Yb, and Lu. Here, we show that tuning ΔS_{mix} at the *RE* site could improve intragrain *J*_c (*J*_c^{local}) of *RE*123 superconductors.

Materials and methods

Sample preparation and characterization

Polycrystalline samples of $REBa_2Cu_3O_{7-\delta}$ (RE: Y, La, Nd, Sm, Eu, Dy, Ho, Yb, Lu) were prepared by solid-state reaction in air, as described in Ref. 26. Powders of Y₂O₃ (99.9%), La(OH)₃ (99.99%), Nd₂O₃ (99.9%), Sm₂O₃ (99.9%), Eu₂O₃ (99.9%), Dy₂O₃ (99.9%), Ho₂O₃ (99.9%), Yb₂O₃ (99.9%), Lu₂O₃ (99.9%), BaCO₃ (98%), and CuO (99.9%) were used for the synthesis. To obtain the best superconducting properties of each sample, two-step or three-step sintering was performed. The raw chemicals with a nominal compositional ratio of RE : Ba : Cu = 1 : 2 : 3 were well mixed and pelletized with a diameter of 1 cm. The first sintering condition was 930°C for 20 h, followed by furnace cooling. For the second sintering process, the sample was ground, mixed, pelletized in the same manner as the first one, and heated at 930°C for 8 h and 350°C for 18 h, followed by furnace cooling. The third sintering was performed for samples which showed lower T_c and shielding volume fraction after the second sintering. The condition of the third sintering was 930°C for 8 h, 350°C for 18 h, and 175°C for 12 h, followed by furnace cooling.

Powder X-ray diffraction (XRD) patterns were collected on MiniFlex-600 (RIGAKU), equipped with a D/tex-Ultra high-resolution detector, with a Cu-K α radiation by a conventional θ -2 θ method. Rietveld refinement was performed using RIETAN-FP²⁸. Crystal structure images were drawn using VESTA²⁹. The actual composition of the synthesized polycrystalline samples was investigated by energy dispersive X-ray spectroscopy (EDX) on a scanning electron microscope SEM, TM-3030 (Hitachi), with Swift-ED (Oxford). The obtained compositions are listed in Table S1 (Supplemental data).

Measurements of superconducting properties

The superconducting properties were investigated using a superconducting quantum interference device (SQUID) magnetometer on MPMS-3 (Quantum Design). The temperature dependence of magnetic susceptibility ($4\pi\chi$) was measured after both zero-field cooling (ZFC) and field cooling (FC) with an applied field of ~10 Oe. The temperature dependences of susceptibility for all the samples are shown in Fig. S1 (Supplemental data), and the estimated T_c is listed in Table S1. To estimate J_c^{global} of cube-shaped samples, magnetization-magnetic field (M-H) loops were measured. From the obtained M-H loops, J_c^{global} was estimated using the Bean's model³⁰: $J_c = 20\Delta M / B(1-B/3A)$ (A/cm²), where A and B are lengths determined by sample shape, and ΔM is obtained from the width of the M-H curve. Typical results on J_c^{global} are plotted as a function of field in Fig. S2 (Supplemental data). To estimate J_c^{local} , remanent magnetization (m_R) was measured³¹. The H_m dependence of $dm_R/dlogH_m$ was measured using a sequence for remanent magnetization measurements. First of all, maximum magnetic field (H_m) was applied to the sample, and the magnetic field was set to zero, followed by magnetization measurement, which gives m_R (H_m). The same measurements were performed at different maximum fields and temperatures. From the H_m dependence of $dm_R/dlogH_m$, H_{p2} was estimated from the peak position $(H_{\text{peak}})^{31}$: $H_{\text{peak}} = (6 \cdot 2\sqrt{2})H_{p2} / 7$. J_c^{local} was calculated from $H_{p2} = J_c^{\text{local}} r$, where *r* is average grain size. *RE*123 powder with grain sizes close to 20 µm was prepared using micro sieves and used for remanent magnetization measurements. The grain size was estimated using ImageJ³².

Results and discussion

Figure 1a shows a schematic image of the crystal structure of HEA-type RE123 and the concept of HEA-type site at the RE site. With increasing number of RE in the site, ΔS_{mix} (ideal value) increases and exceeds 1.5R when five RE ions are solved. Therefore, RE123 samples with more than four RE ions are expected to be HEA-type RE123. In Fig. 1b, inter-grain global J_c (J_c^{global}) estimated from the M-H loops is plotted as a function of orthorhombicity parameter (*OP*): OP = 2|a - b| / (a + b). Here, *OP* was used to discuss the superconducting properties because, as mentioned earlier, orthorhombicity is a key structural parameter to achieve higher superconducting characteristics in the RE123 system^{12,26}. Since OP is a good scale for estimating oxygen deficiency in the RE123 system, the use of OP in plotting superconducting properties is useful to extract the effects of ΔS_{mix} at the RE site of REBa₂Cu₃O_{7- δ} on the J_c characteristics in the system. According to the data in Fig. 1b, we found that a higher J_c^{global} s are achieved for samples containing four, six, and seven *RE* elements. The results motivated us to study J_c^{local} of RE123 samples with different ΔS_{mix} to clarify the effect of high configurational entropy of mixing to J_c characteristics. Then, seven samples having different ΔS_{mix} and almost comparable OP were selected for this study (highlighted with a square in Fig. 1b). As well, bulk nature of superconductivity of the sample was confirmed through M-T measurements as displayed in Fig. S1 (Supplemental data). According to the number of RE elements, examined samples are labeled RE-1-RE-7 (see Table I).

Through EDX analyses, we confirmed that the actual composition of the examined samples is comparable to the nominal value, as summarized in Table I. Figure 2a shows powder XRD patterns for all the samples (RE-1–RE-7). All the peaks could be indexed with the orthorhombic *RE*123 model with a space group of *Pmmm* (#47). As displayed in Fig. 2b, no peak broadening was observed among seven samples, indicating

that the increase in ΔS_{mix} does not affect crystallinity of the polycrystalline *RE*123 samples. The major peaks shifted according to the average ionic radius at the *RE* site. As mentioned earlier, however, in the *RE*123 system, *OP* is the essential parameter for superconducting properties rather than lattice constants. We, therefore, estimated lattice constants, *a* and *b*, using the Rietveld refinements. The typical refinement result with a reliability factor, $R_{wp} = 5.8\%$, for RE-5 is shown in Fig. 2c, which shows that the orthorhombic model can nicely reproduce the XRD patterns even for a HEA-type sample with five different *RE*. The estimated lattice constants and the calculated *OP* are summarized in Table I.

To perform remanent magnetization (m_R) measurements, powders with similar grain sizes are prepared and observed by SEM. As shown in Fig. 3, the grain size of the powders was almost homogeneous, and the estimation of the average grain size was successful using ImageJ software. The estimated average grain size for RE-1–RE-7 is summarized in Table II.

Figure 4 shows the results of the m_R measurements at T = 2.0, 4.2, 10.0, 20.0 K plotted in a form of $dm_R/dlogH_m$ as a function of maximum applied field (H_m) . Basically, we observed two peaks in the plots; the first peak observed at lower fields is originating from J_c^{global} . Since powder samples were used for the m_R measurements, J_c^{global} is reasonably quite low. The second peak at higher fields is originating from J_c^{local} . From the peak position $(H_{peak}), J_c^{local}$ was calculated using the equations $H_{peak} = (6 - 2\sqrt{2})H_{p2} / 7$ and $H_{p2} = J_c^{local} r$, where r is average grain size, as described in Materials and methods. The estimated J_c^{local} at T = 2.0, 4.2, 10.0, 20.0 K for RE-1–RE-7 is plotted in Fig. 5 as a function of number of RE elements. At 20.0 K, there is no clear difference in J_c^{local} among the seven samples except for slightly higher values for RE-1 and RE-4. At lower temperatures, the difference in J_c^{local} becomes remarkable. At 4.2 K, J_c^{local} of RE-3, RE-4, and RE-5 is higher than that of RE-1. Furthermore, at 2.0 K, J_c^{local} of RE-4 and RE-5 is clearly higher than that of RE-1, RE-2, and RE-3. Our results on J_c^{local} measured for the polycrystalline RE123 powders suggest that optimization of ΔS_{mix} at the RE site can improve J_c^{local} of RE123 materials at low temperatures.

Having compared the *OP* parameter for RE-1, RE-4, and RE-5, we found that *OP* for those samples is almost the same. Therefore, the oxygen amount would be comparable in those samples. Therefore, the

improvement of J_c^{local} by the increase in ΔS_{mix} observed between RE-1, RE-4, and RE-5 would be originating from local structural modification by the disordered *RE* site and chemical bonds near the *RE* site. In BiS₂-based *RE*(O,F)BiS₂ superconductors, local structure modification in the conducting BiS₂ layers by the increase in ΔS_{mix} was observed³³. Therefore, we expect that structural modulation was generated in the CuO₂ planes by introduction of middle- or high-entropy-alloy-type *RE* site. The highly disordered *RE* site and the bonds would modify electronic states and microscopic characteristics of superconductivity in the samples. The lower J_c^{local} observed for RE-6 and RE-7 than that for RE-4 or RE-5 may be caused by huge disordered states. Although we have no clear scenario of the enhancement of pinning properties by the increase in ΔS_{mix} , our current results encourage further studies on the relationship between configurational entropy of mixing and critical current properties in the *RE*123 materials. Synthesis of single crystals or thin films of HEA-type REBa₂Cu₃O_{7-δ} and investigation on local structure modulations and microscopic characteristics of superconductivity are needed to clarify the HEA effects in *RE*123.

Conclusion

Here, we reported the improvement of J_c^{local} in $REBa_2Cu_3O_{7-\delta}$ by the increase in ΔS_{mix} at the RE site. Polycrystalline RE123 samples with different ΔS_{mix} were synthesized by solid-state reaction. Through characterization of structural (lattice constants and OP), compositional, and superconducting properties (T_c and shielding fraction), seven samples labeled RE-1–RE-7 were chosen, and remanent magnetization measurements were performed on those samples. At higher temperatures (T = 20.0 K), clear difference in J_c^{local} was not observed. At lower temperatures (T = 2.0 and 4.2 K), higher J_c^{local} was observed for RE-4 and RE-5 with a higher ΔS_{mix} as compared to that for RE-1, RE-2, and RE-3 with zero or low entropy of mixing at the RE site. Although the results of the current work showed the merit of high-entropy alloying at lower temperatures only, there should be optimal conditions on constituent RE element, mixing ratio, and ΔS_{mix} , which will achieve higher J_c^{local} at higher temperatures as well. If the trial was achieved, the HEA concept can be applied to all RE123practical materials to additionally improve their critical current properties.

Table I. Compositional, structural, and superconducting properties of *RE*Ba₂Cu₃O₇₋₅ samples examined in this study.

Label	<i>RE</i> site (EDX)	$\Delta S_{\rm mix} (RE)$	a (Å)	<i>b</i> (Å)	OP	$T_{\rm c}$ (K)
RE-1	Y	0	3.81375(10)	3.8804(2)	0.0173	92.9
RE-2	$Y_{0.57}Nd_{0.43}$	0.68 <i>R</i>	3.85007(13)	3.9126(2)	0.0161	92.2
RE-3	$Y_{0.39}Sm_{0.30}Eu_{0.31}$	1.09 <i>R</i>	3.84149(10)	3.9038(2)	0.0161	93.2
RE-4	$Y_{0.32}Sm_{0.22}Eu_{0.26}Dy_{0.20}$	1.37 <i>R</i>	3.8340(2)	3.89927(10)	0.0169	92.8
RE-5	$Y_{0.24}Sm_{0.15}Eu_{0.17}Dy_{0.16}Ho_{0.28}$	1.58 <i>R</i>	3.8290(2)	3.89593(8)	0.0173	93.0
RE-6	$Y_{0.16}Sm_{0.14}Eu_{0.15}Dy_{0.14}Ho_{0.14}Yb_{0.27}$	1.76 <i>R</i>	3.8163(3)	3.8858(12)	0.0180	92.0
RE-7	$Y_{0.15}Sm_{0.10}Eu_{0.12}Dy_{0.12}Ho_{0.17}Yb_{0.22}Lu_{0.12}$	1.91 <i>R</i>	3.81933(14)	3.89045(10)	0.0185	91.4

Table II. Average grain area and size of the $REBa_2Cu_3O_{7-\delta}$ powders used for the estimation of J_c^{local} .

Label	Average grain area (μm^2)	Average grain size (µm)
RE-1	472.23	21.7
RE-2	508.567	22.6
RE-3	420.793	20.5
RE-4	321.049	17.9
RE-5	427.58	20.7
RE-6	438.918	21.0
RE-7	437.66	20.9

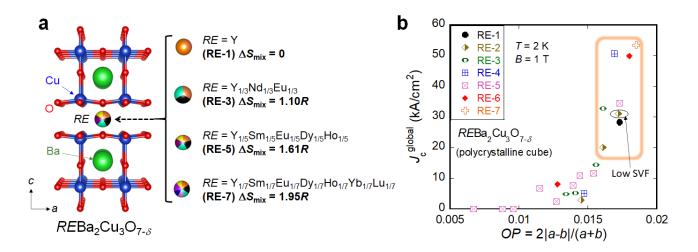


Fig. 1. Structural and in-field J_c^{global} characteristics of polycrystalline $REBa_2Cu_3O_{7-\delta}$ a. Schematic images of crystal structure of $REBa_2Cu_3O_{7-\delta}$ and high-entropy alloying at the RE site. The ΔS_{mix} was calculated according to the nominal values of RE concentration. **b.** Magnetic J_c^{global} (T = 2 K, B = 1 T) as a function of orthorhombicity parameter (OP = 2 |a - b| / (a + b)). In this study, we examined J_c^{local} for samples surrounded by an orange square in the figure 1b. Because of low shielding volume fraction (SVF) estimated from temperature dependence of susceptibility, one RE-2 sample containing Y and Sm was excluded in this study. Some of the J_c^{global} data have already been published in Ref. 26.

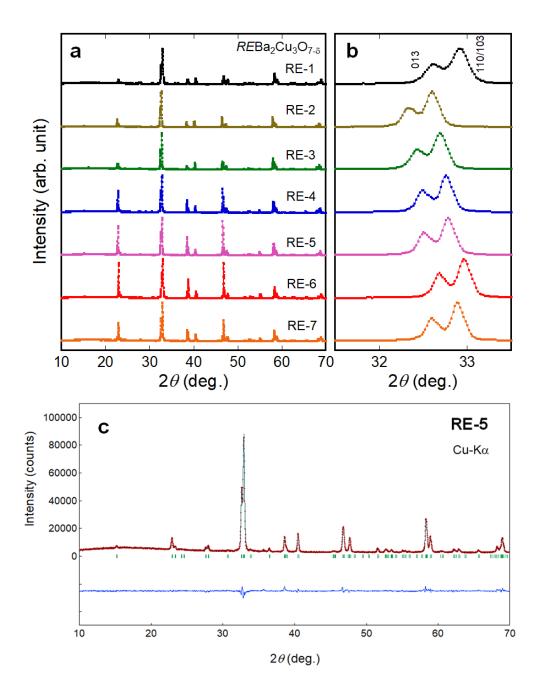


Fig. 2. XRD patterns of *RE***Ba**₂**Cu**₃**O**_{7-δ} **samples. a.** Powder XRD patterns of all the examined samples, RE-1–RE-7. b. Zoomed plots near the (013) peak for RE-1–RE-7. c. Rietveld refinement result for RE-5.

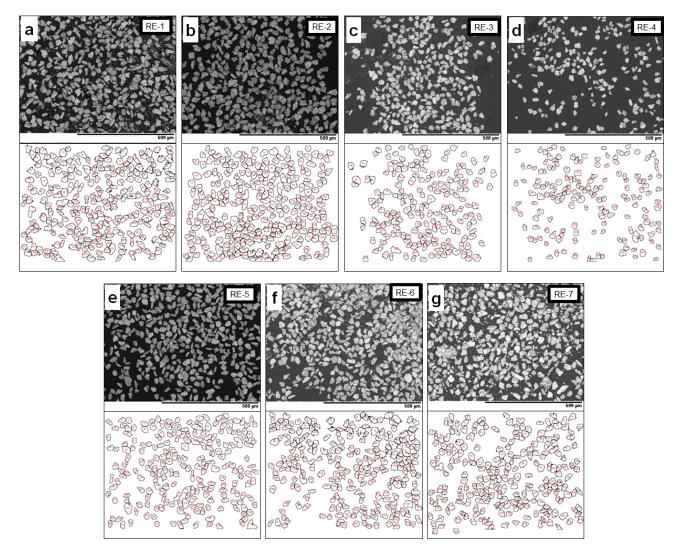


Fig. 3. Grain characterization. a–g. SEM images of $REBa_2Cu_3O_{7-\delta}$ grains (upper panels) and grain-size analyses (lower panels) for all the samples, RE-1–RE-7. SEM images were analyzed using ImageJ software³².

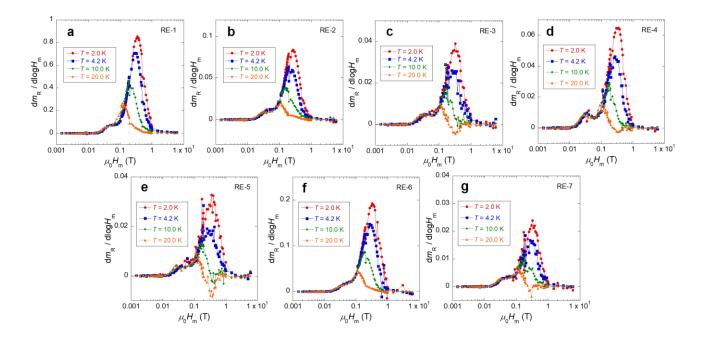


Fig. 4. Results of remanent magnetization measurements. a–g. Maximum magnetic field ($\mu_0 H_m$) dependences of the H_m derivative of remanent magnetization (m_R), in a form of $dm_R/dlogH_m$, for RE-1–RE-7.

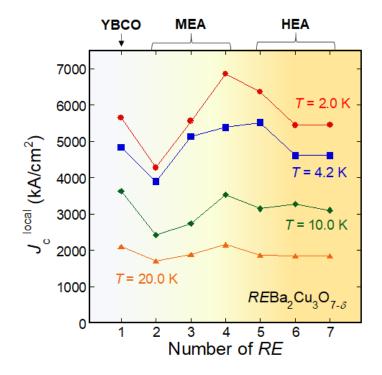


Fig. 5. Estimated J_c^{local} as a function of number of *RE* elements.

Acknowledgements

The authors thank Y. Goto, R. Kurita and O. Miura for supports in experiments and discussion. This work was partly supported by JSPS-KAKENHI (18KK0076) and Tokyo Metropolitan Government Advanced Research (H31-1).

Authors' contributions

Y.M. designed the research. Y.S. and A.Y. prepared the samples and characterized. Y.S. carried out *M*-*T* and *M*-*H* measurements. A.Y. carried out remanent magnetization measurements. A.Y. and Y.M. analyzed remanent magnetization data. A.Y. and Y.M. wrote the manuscript. All the authors made contributions to writing the manuscript.

Conflict of interest

The authors declare that they have no conflict of interest.

Reference

- Bednorz, J. G. & Müller, K. A. Possible high T_e superconductivity in the Ba-La-Cu-O system. Z. Phys. B Condens. Matter 64, 189 (1986).
- Wu, M. K. *et al.* Superconductivity at 93 K in a new mixed-phase Y-Ba-Cu-O compound system at ambient pressure. *Phys. Rev. Lett.* 58, 908 (1987).
- Maeda, H. *et al.* A New High-T_c Oxide Superconductor without a Rare Earth Element. *Jpn. J. Appl. Phys.* 27, L209 (1988).
- 4) Schilling, A. et al. Superconductivity above 130 K in the Hg-Ba-Ca-Cu-O system. Nature 363, 56 (1993).

- Chu, C. W., Deng, L.Z., Lv, B. Hole-doped cuprate high temperature superconductors. Physica C 514, 290 (2015).
- 6) Oh, S. S. *et al.* Progress in research and development for REBCO coated conductors by reactive coevaporation. *Prog. Supercond. Cryog.* **15**, 1 (2013).
- Macmanus-Driscoll J. L. *et al.* Strongly enhanced current densities in superconducting coated conductors of YBa₂Cu₃O_{7-x} + BaZrO₃. *Nat. Mater.* **3**, 439 (2004).
- Haugan, T. *et al.* Addition of nanoparticle dispersions to enhance flux pinning of the YBa₂Cu₃O_{7-x} superconductor. *Nature* 430, 867 (2004).
- Yamada, Y. *et al.*, Epitaxial nanostructure and defects effective for pinning in Y(RE)Ba₂Cu₃O_{7-x} coated conductors. *Appl. Phys. Lett.* 87, 132502 (2005).
- Gutiérrez, J. *et al.*, Strong isotropic flux pinning in solution-derived YBa₂Cu₃O_{7-x} nanocomposite superconductor films. *Nat. Phys.* 6, 367 (2007).
- 11) Civale, L. Pushing the limits for the highest critical currents in superconductors. *Proc. Natl. Acad. Sci. U.S.A.*116, 10201 (2019).
- 12) Jorgensen, J. D. *et al.* Structural and superconducting properties of orthorhombic and tetragonal YBa₂Cu₃O₇₋
 x: The effect of oxygen stoichiometry and ordering on superconductivity. *Phys. Rev. B* 36, 5731 (1987).
- Yeh, J. W. *et al.* Nanostructured High-Entropy Alloys with Multiple Principal Elements: Novel Alloy Design Concepts and Outcomes. *Adv. Eng. Mater.* 6, 299 (2004).
- 14) Tsai, M. H. & Yeh, J. W. High-Entropy Alloys: A Critical Review. Mater. Res. Lett. 2, 107 (2014).
- 15) Moghaddam, A. O. & Trofimov, E. A. Toward expanding the realm of high entropy materials to platinum group metals: A review. *J. Alloys Compd.* **851**, 156838 (2020).
- 16) Koželj, P. et al. Discovery of a Superconducting High-Entropy Alloy. Phys, Rev. Lett. 113, 107001 (2014).
- Sun, L. & Cava, R. J. High-entropy alloy superconductors: Status, opportunities, and challenges. *Phys. Rev. Mater.* 3, 090301 (2019).
- 18) Kitagawa, J., Hamamoto, S. & Ishizu, N. Cutting Edge of High-Entropy Alloy Superconductors from the

Perspective of Materials Research. Metals 10, 1078 (2020).

- Mizuguchi, Y. & Yamashita, A. Superconductivity in HEA-Type Compounds. *IntechOpen*, DOI:10.5772/intechopen.96156.
- Sogabe, R., Goto, Y. & Mizuguchi, Y. Superconductivity in REO_{0.5}F_{0.5}BiS₂ with high-entropy-alloy-type blocking layers. *Appl. Phys. Express* 11, 053102 (2018).
- 21) Mizuguchi, Y., Kasem, M. R. & Matsuda, T. D. Superconductivity in CuAl₂-type Co_{0.2}Ni_{0.1}Cu_{0.1}Rh_{0.3}Ir_{0.3}Zr₂ with a high-entropy-alloy transition metal site. *Mater. Res. Lett.* **9**, 141 (2021).
- 22) Kasem, M. R. *et al.* Synthesis of high-entropy-alloy-type superconductors (Fe,Co,Ni,Rh,Ir)Zr₂ with tunable transition temperature. *J. Mater. Sci.* **56**, 9499 (2021).
- Mizuguchi, Y. Superconductivity in High-Entropy-Alloy Telluride AgInSnPbBiTe₅. J. Phys. Soc. Jpn. 88, 124708 (2019).
- 24) Kasem, M. R. *et al.* Superconducting properties of high-entropy-alloy tellurides M-Te (M: Ag, In, Cd, Sn, Sb, Pb, Bi) with a NaCl-type structure. *Appl. Phys. Express* 13, 033001 (2020).
- 25) Yamashita, A., Matsuda, T. D. & Mizuguchi, Y. Synthesis of new high-entropy alloy-type Nb₃(Al, Sn, Ge, Ga, Si) superconductors. *J. Alloy Compd.* 868, 159233 (2021).
- 26) Shukunami, Y. *et al.* Synthesis of RE123 high-T_c superconductors with a high-entropy-alloy-type RE site. *Physica C* 572, 1353623 (2020).
- 27) Cai, C. *et al.* High critical current density and its field dependence in mixed rare earth (Nd,Eu,Gd)Ba₂Cu₃O_{7-δ} thin films. *Appl. Phys. Lett.* 84, 377 (2004).
- Izumi, F. & Momma, K. Three-Dimensional Visualization in Powder Diffraction. *Solid State Phenom.* 130, 15 (2007).
- 29) Momma, K. & Izumi, F. VESTA: a three-dimensional visualization system for electronic and structural analysis. *J. Appl. Crystallogr.* **41**, 653 (2008).
- 30) Bean, C.P. Magnetization of High-Field Superconductors. Rev. Mod. Phys. 36, 31 (1964).
- 31) Yoshida, N. et al. Critical current density properties in polycrystalline Sr_{0.6}K_{0.4}Fe₂As₂ superconductors. Phys.

C **470**, 1216 (2010).

- 32) Schneider, C. A., Rasband, W. S. & Eliceiri, K. W. "NIH Image to ImageJ: 25 years of image analysis", *Nat. methods* **9**, 671 (2012).
- 33) Sogabe, R. *et al.* Improvement of superconducting properties by high mixing entropy at blocking layers in BiS₂-based superconductor REO_{0.5}F_{0.5}BiS₂. *Solid State Commun.* **295**, 43 (2019).

Supplemental data

Table S1. Information of examined samples: nominal composition, orthorhombicity parameter (*OP*), transition temperature (T_c), and J_c^{global} (T = 2 K, B = 1 T) estimated from magnetization-magnetic field (*M-H*) curve and the Bean's model. Some of the data in the table have already been published in Y. Shukunami et al., Phys. C 572, 1353623 (2020).

<i>BE</i> site composition (nominal)	OD = 2 a h / (a + b)	T(V)	$J_{ m c}^{ m global}({ m kA/cm^2})$	
<i>RE</i> site composition (nominal)	OP = 2 a-b /(a+b)	$T_{\rm c}$ (K)	(2 K, 1 T)	
Y	0.0173	92.9	28.3	
$Y_{1/2}La_{1/2}$	0.0145	88	3.0	
$Y_{1/2}Nd_{1/2}$	0.0161	92.2	20.1	
$Y_{1/2}Sm_{1/2}$	0.0172	92.7	31.2	
$Y_{1/3}La_{1/3}Nd_{1/3}$	0.0141	90.5	5.2	
$Y_{1/3}La_{1/3}Sm_{1/3}$	0.0134	91.5	4.8	
$Y_{1/3}Nd_{1/3}Sm_{1/3}$	0.0156	92.4	14.4	
$Y_{1/3}Sm_{1/3}Eu_{1/3}$	0.0161	93.2	32.9	
$Y_{1/4}La_{1/4}Nd_{1/4}Sm_{1/4}$	0.0147	92.3	5.1	
$Y_{1/4}Sm_{1/4}Eu_{1/4}Dy_{1/4}$	0.0169	92.8	50.6	
$Y_{1/5}La_{1/5}Nd_{1/5}Sm_{1/5}Eu_{1/5}$	0.0115	92.9	6.8	
$Y_{1/5}La_{1/5}Nd_{1/5}Sm_{1/5}Gd_{1/5}$	0.0127	92.2	2.4	
$Y_{1/5}La_{1/5}Nd_{1/5}Eu_{1/5}Gd_{1/5}$	0.0139	93	7.7	
$Y_{1/5}La_{1/5}Sm_{1/5}Eu_{1/5}Gd_{1/5}$	0.0144	93.4	10.9	
$Y_{1/5}Nd_{1/5}Sm_{1/5}Eu_{1/5}Gd_{1/5}$	0.0154	93.4	11.7	
$Y_{1/5}Sm_{1/5}Eu_{1/5}Dy_{1/5}Ho_{1/5}$	0.0173	93	34.6	
$Y_{1/5}La_{1/5}Nd_{1/5}Sm_{1/5}Eu_{1/5}$	0.0040	-	-	
$Y_{1/5}La_{1/5}Nd_{1/5}Sm_{1/5}Gd_{1/5}$	0.0067	-	-	
$Y_{1/5}La_{1/5}Nd_{1/5}Eu_{1/5}Gd_{1/5}$	0.0088	-	-	
$Y_{1/5}La_{1/5}Sm_{1/5}Eu_{1/5}Gd_{1/5}$	0.0096	-	-	
$Y_{1/6}La_{1/6}Nd_{1/6}Sm_{1/6}Eu_{1/6}Gd_{1/6}$	0.0128	93.1	8.1	
$Y_{1/6}Sm_{1/6}Eu_{1/6}Dy_{1/6}Ho_{1/6}Yb_{1/6}$	0.0180	92	49.9	
$Y_{1/7}Sm_{1/7}Eu_{1/7}Dy_{1/7}Ho_{1/7}Yb_{1/7}Lu_{1/7}$	0.0185	91.4	53.5	

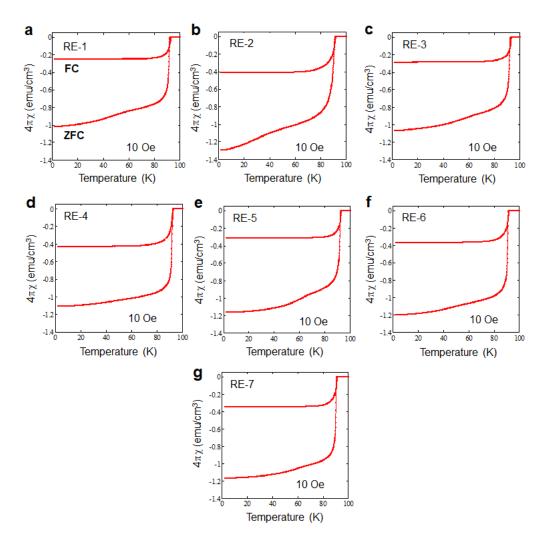


Fig. S1. Temperature dependence of magnetic susceptibility ($4\pi\chi$) after zero-field cooling (ZFC) and field cooling (FC) with an applied field of ~10 Oe for sample RE-1–RE-7.

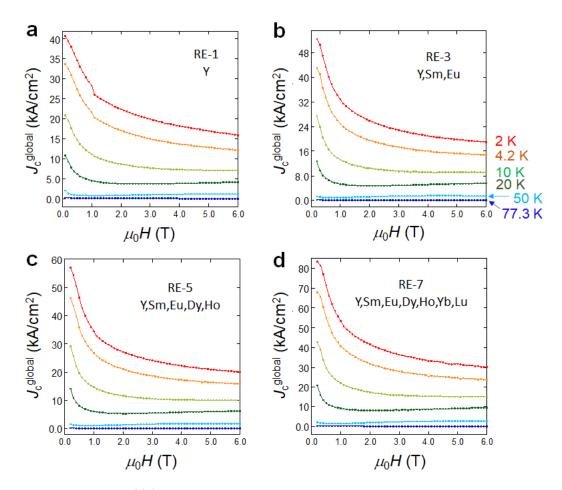


Fig. S2. Typical data of J_c^{global} as a function of magnetic field for sample RE-1, RE-3, RE-5, and RE-7.