Robust Orthogonal Machine Learning of Treatment Effects

Yiyan Huang, Cheuk Hang Leung, Qi Wu, and Xing Yan

Abstract—Causal learning is the key to obtaining stable predictions and answering *what if* problems in decision-makings. In causal learning, it is central to seek methods to estimate the average treatment effect (ATE) from observational data. The Double/Debiased Machine Learning (DML) is one of the prevalent methods to estimate ATE. However, the DML estimators can suffer from an *error-compounding issue* and even give extreme estimates when the propensity scores are close to 0 or 1. Previous studies have overcome this issue through some empirical tricks such as propensity score trimming, yet none of the existing works solves it from a theoretical standpoint. In this paper, we propose a *Robust Causal Learning (RCL)* method to offset the deficiencies of DML estimators. Theoretically, the RCL estimators i) satisfy the (higher-order) orthogonal condition and are as *consistent and doubly robust* as the DML estimators, and ii) get rid of the error-compounding issue. Empirically, the RCL estimators show that: i) the RCL estimators give more stable estimations of the causal parameters than DML; ii) the RCL estimators outperform traditional estimators and their variants when applying different machine learning models on both simulation and benchmark datasets, and a mimic consumer credit dataset generated by WGAN.

Index Terms—Robust Causal Learning, Treatment Effect Estimation, Double Machine Learning, Error Compounding, Orthogonal RCL Scores, RCL Estimators

1 INTRODUCTION

OW to construct counterfactuals and estimate treatment effects correctly is the key to obtaining stable predictions and answering what if questions when one only has observational data. It is ubiquitous in many applications such as in healthcare and business when decision makers do not have the luxury to conduct randomized controlled trials (RCTs) because they are either costly, or time-consuming, or simply can not be done. There are three challenges in utilizing observational data to estimate the treatmentoutcome relation. The first one is the selection bias. Selection bias arises during the selection process when subjects are differentially included or excluded from treatments. The control of selection bias requires data on all factors relevant to the selection mechanism for treatment. The second one is the confounding bias. Confounding bias results from inadequate adjustment of covariates that are simultaneously predictive of treatment and outcome. The control of confounding bias requires data on all covariates relevant to the outcome and the treatment assignment mechanism. The third one is the unknown and potentially nonlinear relationship between treatment and outcome, between treatment and covariates, and between outcome and covariates.

In healthcare applications, the selection mechanism for including or excluding a patient for treatment in RCTs is likely constrained by medical and ethical, and the outcomes are subject to covariates that are largely overlapping with those used in the selection process. For example, the Infant Health and Development Program (IHDP) [1] in the United States conducted experiments to evaluate the efficacy of early intervention in reducing the developmental and health problems of low birth weight and premature infants. However, there is a wide range of variables (covariates) that can influence both infants' cognitive outcomes and whether or not they receive treatments, including pregnancy complications, child's gender, household composition, day care arrangements, source of health care, quality of the home environment, parents' race and ethnicity, and maternal age, education, IQ, and employment. They managed to obtain the study sample of infants which was stratified by birth weight (2,000 grams or less, 2,001-2,500 grams) and randomized to the Intervention Group or the Follow-Up Group. The goal is to study the treatment effect of the specialist visits (binary treatment) on the cognitive scores of children (continuous-valued outcome).

In an example of business applications, many ecommerce platforms provide shopping credit in the form of consumer loans to shoppers who frequent their marketplaces. In this new paradigm of consumer financing, platform lenders would like to know the precise impact of adjusting credit policies (the treatment), such as credit lines and loan interests, on shoppers' spending behavior. "It is an open question to what extent FinTech lenders are using randomization (or other techniques to recover causal effects) in order to improve the accuracy of their prediction models out-of-sample", as the authors of [2] put it. This is because conducting RCTs by boosting shoppers' credit lines is costly and waiting for changes in spending behavior to reveal is time-consuming. However, from observational data, it is difficult to assess whether the changes in spending amount (the outcome) come from covariates such as customer's age, gender, region, indebtedness, or seasonal effects, external shocks, or are indeed the results of credit policy changes

Yiyan Huang, Cheuk Hang Leung, Qi Wu are with the School of Data Science, City University of Hong Kong, Kowloon, Hong Kong SAR (email: yiyhuang3-c@my.cityu.edu.hk, {chleung87,qiwu55}@cityu.edu.hk).
 Xing Yan is with the Institute of Statistics and Big Data, Renmin Uni-

Xing fun is with the institute of Statistics and Big Data, Kennin Chiversity of China, Beijing, China, 100872 (e-mail: xingyan@ruc.edu.cn).

(the treatment), not to mention that, in practice, similar covariates are also used by algorithms to select customers for adjusting credit lines and by how much.

In the recent literature, various machine learning-based methods have been widely adopted to estimate treatment effects. For example, researchers have suggested (i) classical linear models, e.g., Ordinary Least Square (OLS), and Least Absolute Shrinkage and Selection Operator (LASSO) [3], [4]; (ii) tree models and their ensembles, e.g., Regression Tree (RT) [5] and Causal Forests (CF) [6], [7]; (iii) neural network models, e.g., TARNet [8] and Dragonnet [9]. Other advanced approaches involve representation learning [10], [11], [12], [13], adversarial learning [14], [15], and Bayesian learning [1], [16], [17], [18].

In general, causal machine learning methods concerning ATE estimations mainly include regression adjustment methods and re-weighting methods (see more details in [19]). Regression adjustment methods require an estimated feature-outcome relation (the outcome model) and directly average the predicted potential outcomes over the whole population to estimate ATE, so the associated estimator is called the direct regression (DR) estimator. The shortcoming of the DR estimator is that it overlooks the probabilistic impact of the covariates on the treatment assignment (i.e., the propensity score) and hence often results in biased estimations of ATE unless the outcome model is estimated accurately. Re-weighting methods mimic the principle of RCTs to make the re-weighted instances look like they receive alternative treatment. The Inverse Probability Weighting (IPW) is one of the prevalent re-weighting strategies. It involves the propensity scores rather than the outcome model. However, the IPW estimator is sensitive to the estimation of propensity scores, thus easily leading to high variance or even infinite estimates. Such occasion often occurs when the estimated propensity scores are close to 0 or 1. This is called the error-compounding issue.

The Debiased Machine Learning (DML) method, which is exploited by [20] based on [21], has become more and more popular and been applied in different fields since its appearance. Examples include the use of the DML estimators when the data is of panel type in [22], the application of DML for programme evaluation in [23], and the study of the action-response effects under the credit risk context in [24]. Besides, researchers elaborate and investigate the DML estimators further. For example, DML has been extended for continuous treatment effects [25], dynamic treatment effects [26], and instrumental variable quantile regressions [27]. In addition, authors in [28] combine the DML estimators with the generalized random forest given in [7] to estimate the heterogeneous effects (or the conditional average treatment effects (CATEs)). Recently, [29] firstly proposed orthogonal machine learning where the treatment effect estimator satisfying the higher-order orthogonality than in DML was constructed and nice theoretical properties were presented (our paper will follow the line of orthogonal machine learning works).

DML offsets the shortcomings of classical causal learning methods. The DML method combines the two classical approaches to ensure that the corresponding estimator is accurate as long as either the outcome model or the propensity score model, but not necessarily both, is correctly specified (see [30], [31], [32], [33], [34] and the references therein). This notable merit is well known as the *doubly* robust property. However, the DML estimator can still suffer from the error compounding issue since the inverse term of the propensity score is still present. For example, assuming the true propensity score $\pi^{i}(\mathbf{z}_{m}) = 0.01$ and the estimated one $\hat{\pi}^i(\mathbf{z}_m) = 0.05$, they only differ with |0.01 - 0.05| = 0.04. However, the error of their inverses can attain up to |1/0.01 - 1/0.05| = 80. Inevitably, such situation occurs commonly in practice, especially when the distribution of the treated group is substantially different from that of the controlled group (see, for example, [23], [35], [36], [37], [38]). In practice, two variants of the DML estimator, Augmented Inverse Propensity Weighted (AIPW) [39], [40], [41] and DML-trim [20], are often used to tackle this problem.

AIPW has the same mathematical form as the DML estimator, but can avoid an infinite estimate. When IPW is infinite, the two terms in AIPW that contain IPW will cancel each other out [42]. DML-trim removes the individuals with very high or low estimated propensity scores [43] or readjusts the propensity scores based on a specific range (e.g., in experiments of this paper, following [20], we trim the estimated propensity scores with 0.01 and 0.99). Nevertheless, such incomplete solutions are trick-based, not from a theoretical or methodological perspective. Although we can deal with the error-compounding issue with them from a practical perspective, stabilizing the compounded error caused by IPW from a theoretical standpoint still remains a challenge. This observation motivates us to go beyond the DML estimator and construct estimators that are more robust to the extremes of the propensity scores.

In this paper, we propose a Robust Causal Learning (RCL) method to establish the RCL estimators of ATE. The contributions are summarized as follows:

- 1. Our RCL estimators robustly ease the errorcompounding issue exhibited by the DML estimator since the propensity scores in the RCL estimators are no longer in an inverse form.
- 2. The RCL estimators inherit the consistency and doubly robust property of the DML estimator, and satisfy the higher-order orthogonality.
- 3. The RCL methodology to construct an ATE estimator can also be applied to establish other prevalent treatment effect estimators.
- Extensive experiments show that the proposed RCL method achieves superior performance than DR, IPW, DML, and their variants AIPW and DML-trim across various combinations of machine learning regressors and classifiers.

The rest of the paper is organized as follows. Section 2 introduces the problem setup and the background of orthogonal scores. Section 3 presents the main theoretical results, including the RCL score in Theorem 1 and the RCL estimator in Corollary 2. In Section 4, we theoretically prove the consistency of the RCL estimator. Section 5 reports extensive experimental results on simulation datasets, benchmark datasets, and a mimic consumer credit dataset generated by WGAN. We defer some proof details in the appendix.

2 PROBLEM FORMULATION AND ASSUMPTIONS

2.1 The Problem Setup

In this paper, we consider the potential outcome framework [44], [45] to study the ATE estimation. Let \mathbf{Z} be the covariates (confounders), and D be the treatment variable which can take values from $\{d^1, \ldots, d^n\}$. We denote Y as the outcome variable (the response), and Y^i represents the *potential outcome* under the treatment d^i . If the observed treatment is d^i , then the *factual outcome* Y^F equals Y^i . We denote $\{w_m = (y_m, d_m, \mathbf{z}_m)\}_{m=1}^N$ as the observed N realizations of i.i.d. random variables $\{W_m = (Y_m, D_m, \mathbf{Z}_m)\}_{m=1}^N$. Given the true causal parameter $\theta^i := \mathbb{E}[Y^i]$, the target quantity ATE between treatment d^i and treatment d^j is defined as

$$\theta^{i,j} = \theta^i - \theta^j. \tag{1}$$

Identifying ATE $\theta^{i,j}$ under the potential outcome framework requires some fundamental assumptions to ensure that θ^i and θ^j are identifiable. Thus, we impose the following assumptions as stated in existing causal inference literature.

Assumption 1 (Stable Unit Treatment Value Assumption). (*SUTVA*) *The potential outcomes for any individual do not vary regardless of the treatment status of other individuals.*

Assumption 2 (Ignorability). Given the covariates \mathbf{Z} , the potential outcomes are independent of the treatment assignment D, i.e., $(Y^1, \dots, Y^n) \perp D \mid \mathbf{Z}$.

Assumption 3 (Positivity). Treatment assignment is not deterministic regardless of the values the covariates \mathbf{Z} take, i.e., $0 < \mathbb{P}\{D = d^i \mid \mathbf{Z} = \mathbf{z}\} < 1, \forall i \text{ and } \forall \mathbf{z}.$

Assumption 4 (Consistency). If an individual receives treatment d^i , his factual outcome Y^F is equal to the potential outcome under treatment d^i , i.e., $Y^F = Y^i$ if $D = d^i$.

These assumptions guarantee that ATE can be inferred if we specify the relation $\mathbb{E}[Y \mid D, \mathbf{Z}]$, which is equivalent to estimating $g^i(\mathbf{Z})$ for each $i \in \{1, ..., n\}$ in the generalized propensity score model setting¹ [46], [47]:

$$Y^{i} = g^{i}(\mathbf{Z}) + \xi^{i}, \quad \mathbb{E}\left[\xi^{i} \mid D, \mathbf{Z}\right] = 0 \quad a.s., \quad (2a)$$

$$\mathbf{1}_{\{D=d^i\}} = \pi^i(\mathbf{Z}) + \nu^i, \quad \mathbb{E}\left[\nu^i \mid \mathbf{Z}\right] = 0 \quad a.s..$$
(2b)

Here, $g^i(\cdot)$ and $\pi^i(\cdot)$ are true *nuisance parameters*. ξ^i and ν^i are the noise terms. $\pi^i(\mathbf{Z}) = \mathbb{E} \left[\mathbf{1}_{\{D=d^i\}} \mid \mathbf{Z} \right]$ is known as the generalized propensity score (GPS) with multi-valued treatment variable. Notice that $\xi^i \perp D \mid \mathbf{Z}$, so $\mathbb{E} \left[\xi^i \mid \mathbf{Z} \right] = 0$. Finally, the true causal parameter θ^i for $i \in \{1, \ldots, n\}$ can be computed by $\theta^i := \mathbb{E} \left[Y^i \right] = \mathbb{E} \left[g^i(\mathbf{Z}) \right]$ and the true ATE can be computed by $\theta^{i,j} = \theta^i - \theta^j$.

2.2 Non-Orthogonal Scores and Orthogonal Scores

We aim to estimate the true causal parameters θ^i given N i.i.d. samples $\{W_m = (Y_m, D_m, \mathbf{Z}_m)\}_{m=1}^N$. According to [20], the standard procedure to obtain the estimated causal parameter $\hat{\theta}^i$ is: 1) getting the estimated nuisance parameters $\hat{\rho}$, e.g., $\hat{\rho} = (\hat{g}^i, \hat{\pi}^i)$; 2) constructing a *score* that satisfies the *moment condition* (Definition 1); 3) establishing

Definition 1 (Moment Condition). Let $W = (Y, D, \mathbf{Z})$ and θ be the true causal parameter with ϑ being a causal parameter that lies in the causal parameter set. Denoting the nuisance parameters as ρ and the true nuisance parameters as ρ , we say a score $\psi(W, \vartheta, \rho)$ satisfies the moment condition if

condition (3).

$$\mathbb{E}\left[\psi(W,\vartheta,\varrho)\big|_{\vartheta=\theta,\ \rho=\rho}\right] = 0.$$
(3)

The moment condition guarantees that the estimator derived from the score is unbiased if the nuisance parameters equal the true ones. Here, we give the scores which satisfy the moment condition of two classical causal learning methods (DR and IPW) introduced before.

Example 1 (The Score and Estimator for DR). Let $\varrho = g^i$ and $\rho = g^i$. In the DR method, the score $\psi_{DR}^i(W, \vartheta, \varrho)$ satisfying the moment condition and the associated estimator $\hat{\theta}_{DR}^i$ are

$$\psi_{DR}^{i}(W,\vartheta,\varrho) = \vartheta - \varrho^{i}(\mathbf{Z}); \quad \hat{\theta}_{DR}^{i} = \frac{1}{N} \sum_{m=1}^{N} \hat{g}^{i}(\mathbf{Z}_{m}).$$

Example 2 (The Score and Estimator for IPW). Let $\rho = a_i$ and $\rho = \pi^i$. In the IPW method, the score $\psi^i_{IPW}(W, \vartheta, \rho)$ satisfying the moment condition and the associated estimator $\hat{\theta}^i_{IPW}$ are

$$\psi_{IPW}^{i}(W,\vartheta,\varrho) = \vartheta - \frac{Y\mathbf{1}_{\{D=d^{i}\}}}{a_{i}(\mathbf{Z})};$$
$$\hat{\theta}_{IPW}^{i} = \frac{1}{N} \sum_{m=1}^{N} \frac{Y_{m}\mathbf{1}_{\{D_{m}=d^{i}\}}}{\hat{\pi}^{i}(\mathbf{Z}_{m})}.$$

Generally, the estimators established from the scores in Example 1 and 2 might be invalid unless \hat{g}^i and $\hat{\pi}^i$ estimate g^i and π^i well. To obtain robust estimators, [20], [29] suggest that we should construct scores which satisfy the (higher-order) Orthogonal Condition (Definition 2) apart from the moment condition.

Definition 2 (Orthogonal Condition). Suppose that the nuisance parameters and the true nuisance parameters are γ -dimensional tuples, i.e., $\varrho = (\aleph_1, \dots, \aleph_{\gamma})$ and $\rho = (h_1, \dots, h_{\gamma})$. The Gateaux α -differential of a score function $\psi(W, \vartheta, \varrho)$ w.r.t. the nuisance parameters, denoted as $\mathbf{D}^{\alpha}\psi(W, \vartheta, \varrho)$, is defined as

$$\mathbf{D}^{\alpha}\psi(W,\vartheta,\varrho) = \partial_{\mathfrak{k}_{1}}^{\alpha_{1}}\partial_{\mathfrak{k}_{2}}^{\alpha_{2}}\cdots\partial_{\mathfrak{k}_{\gamma}}^{\alpha_{\gamma}}\psi(W,\vartheta,\varrho) = \partial_{\mathfrak{k}_{1}}^{\alpha_{1}}\partial_{\mathfrak{k}_{2}}^{\alpha_{2}}\cdots\partial_{\mathfrak{k}_{\gamma}}^{\alpha_{\gamma}}\psi(W,\vartheta,\mathfrak{k}_{1},\ldots,\mathfrak{k}_{\gamma}).$$
(4)

Given $S \subseteq \mathbb{Z}_{\geq 0}^{\gamma}$ where $\mathbb{Z}_{\geq 0}$ is the set of all nonnegative integers, we say a score $\psi(W, \vartheta, \varrho)$ satisfies the orthogonal condition if

$$\mathbb{E}\left[\mathbf{D}^{\alpha}\psi(W,\vartheta,\varrho)\mid_{\vartheta=\theta,\ \varrho=\rho}\mid\mathbf{Z}\right]=0,\quad\forall\alpha\in S.$$
(5)

S can be any proper subset of $\mathbb{Z}_{\geq 0}^{\gamma}$. Throughout the paper, for some positive integer *k*, we define *S* as

$$S_k = \{ \alpha \in \mathbb{Z}_{\geq 0}^{\gamma} \mid \|\alpha\|_1 \le k \}.$$
(6)

The orthogonal condition ensures that the established estimators can still be valid even though some nuisance parameters are misspecified (see [20], [29], [31] for more details). Below we demonstrate how to utilize $\mathbf{D}^{\alpha}\psi(W, \vartheta, \varrho)$

^{1.} This model setting allows D to be multi-valued. It can be reduced to the *iteractive model* in [20] once the treatment D takes binary values.

to justify that the scores in Example 1 and 2 violate the orthogonal condition. Suppose k in (6) is 1, then

$$\begin{split} \mathbf{D}^{(1)}\psi_{DR}^{i}(W,\vartheta,\varrho) &= \partial_{g^{i}}\psi_{DR}^{i}(W,\vartheta,\varrho) = -1, \\ \mathbf{D}^{(1)}\psi_{IPW}^{i}(W,\vartheta,\varrho) &= \partial_{a_{i}}\psi_{IPW}^{i}(W,\vartheta,\varrho) = \frac{Y\mathbf{1}_{\{D=d^{i}\}}}{a_{i}(\mathbf{Z})^{2}}, \\ &\mathbb{E}\left[\mathbf{D}^{(1)}\psi_{DR}^{i}(W,\vartheta,\varrho)\mid_{\vartheta=\theta^{i},\ \varrho=g^{i}}\mid\mathbf{Z}\right] = -1 \neq 0, \\ &\mathbb{E}\left[\mathbf{D}^{(1)}\psi_{IPW}^{i}(W,\vartheta,\varrho)\mid_{\vartheta=\theta^{i},\ \varrho=\pi^{i}}\mid\mathbf{Z}\right] \\ &= \mathbb{E}\left[\frac{Y\mathbf{1}_{\{D=d^{i}\}}}{\pi^{i}(\mathbf{Z})^{2}}\mid\mathbf{Z}\right] \neq 0. \end{split}$$

The above calculations show that $\psi_{DR}^i(W, \vartheta, \varrho)$ and $\psi_{IPW}^i(W, \vartheta, \varrho)$ do not satisfy the orthogonal condition. Such scores are usually termed as the *non-orthogonal scores*. As a consequence, their associated estimators are not *doubly robust*. To obtain a doubly robust estimator, [20] propose the DML method to construct the DML score as we summarize below.

Example 3 (The Score and Estimator for DML). Let $\rho = (q^i, a_i)$ and $\rho = (q^i, \pi^i)$, in the DML method, the score $\psi^i_{DML}(W, \vartheta, \varrho)$ that satisfies both the moment condition and orthogonal condition and the associated estimator $\hat{\theta}^i_{DML}$ are

$$\psi_{DML}^{i}(W,\vartheta,\varrho) = \vartheta - \varphi^{i}(\mathbf{Z}) - \frac{\mathbf{1}_{\{D=d^{i}\}}}{a_{i}(\mathbf{Z})}(Y - \varphi^{i}(\mathbf{Z})),$$
$$\hat{\theta}_{DML}^{i} = \frac{1}{N} \sum_{m=1}^{N} \hat{g}^{i}(\mathbf{Z}_{m}) + \frac{1}{N} \sum_{m=1}^{N} \frac{\mathbf{1}_{\{D_{m}=d^{i}\}}(Y_{m} - \hat{g}^{i}(\mathbf{Z}_{m}))}{\hat{\pi}^{i}(\mathbf{Z}_{m})}.$$

We can prove that $\psi_{DML}^i(W, \vartheta, \varrho)$ satisfies the orthogonal condition when k = 1 in Equation (6) (see [20] for detailed derivations) following similar calculation processes for DR and IPW. $\psi_{DML}^i(W, \vartheta, \varrho)$ is therefore termed as an *orthogonal score*. The orthogonal condition assures that the DML estimator is doubly robust, i.e., the estimator is locally unbiased and consistent as long as either g^i or π^i is correctly specified. However, in spite of the doubly robust property, the DML estimator still suffers from the error-compounding issue once some encompassed inverse propensity scores are extreme. In real applications, one seldom encounters a situation that propensity scores are correctly estimated for all individuals and with no extreme values.

This dilemma motivates us to construct scores such that: 1) the scores are orthogonal scores, i.e., they satisfy the moment condition (Definition 1) and the orthogonal condition (Definition 2); 2) the estimators established from the scores can stabilize the estimation error due to the extremes of propensity scores. In the upcoming section, we will introduce a novel method, the Robust Causal Learning (RCL) method, to achieve this goal and overcome the difficulties encountered by DR, IPW, and DML methods.

3 THE PROPOSED METHOD

This section introduces our main contribution, the RCL method proposed by us. First, Section 3.1 shows the constructed RCL score. Then Section 3.2 presents the detailed construction of the RCL estimator with an algorithm that describes how to obtain such an estimator of θ^i from observational data.

3.1 Construction of The RCL Score

In this subsection, we construct an orthogonal score, the RCL score, to derive an estimator of θ^i along the line of orthogonal machine learning works (e.g., [20], [29]). The main result is stated in Theorem 1.

Theorem 1 (RCL Score). Suppose ρ and ρ are 2-dimensional tuples such that $\rho = (g^i, a_i)$ and $\rho = (g^i, \pi^i)$. Let r, k be integers s.t. $1 \leq k \leq r, r \geq 2$, and assume the local moments $\mathbb{E} [(\nu^i)^r | \mathbf{Z}] \neq 0$. Under the assumptions on nuisance parameters and noise terms stated in [20] and [29], the proposed RCL score $\psi_{RCL}^i(W, \vartheta, \rho)$ that satisfies the moment condition and the orthogonal condition for S_k in Equation (6) is

$$\psi_{RCL}^{i}(W,\vartheta,\varrho) = \vartheta - g^{i}(\mathbf{Z}) - (Y^{i} - g^{i}(\mathbf{Z}))A(D,\mathbf{Z};a_{i}).$$
(7)

Given the integers r and k,

$$A(D, \mathbf{Z}; a_i) = \bar{b}_r \left[\mathbf{1}_{\{D=d^i\}} - a_i(\mathbf{Z}) \right]^r + \mathbf{1}_{\{k \neq 1\}} \left[\sum_{q=1}^{k-1} b_q \left(\left[\mathbf{1}_{\{D=d^i\}} - a_i(\mathbf{Z}) \right]^q - \mathbb{E} \left[(\nu^i)^q \mid \mathbf{Z} \right] \right) \right]_{(8a)},$$

where $\bar{b}_r = \frac{1}{\mathbb{E}[(\nu^i)^r | \mathbf{Z}]}$ and the coefficient b_q is computed by descending order for $q \in \{k - 1, ..., 1\}$:

$$b_{q} = -\bar{b}_{r} \begin{pmatrix} r \\ q \end{pmatrix} \mathbb{E} \left[(\nu^{i})^{r-q} \mid \mathbf{Z} \right] - \sum_{u=1}^{k-1-q} b_{q+u} \begin{pmatrix} q+u \\ q \end{pmatrix} \mathbb{E} \left[(\nu^{i})^{u} \mid \mathbf{Z} \right].$$
(8b)

We might denote the consequent estimator constructed later using the above score as $\text{RCL}_{r,k}$. From (8a), we can observe that $a_i(\cdot)$, the nuisance parameter of the propensity score, is no longer in an inverse form in the RCL score. As a consequence, the established RCL estimator from (7) can avoid the error-compounding issue. Simultaneously, the RCL score is an orthogonal score, so the RCL estimator is as doubly robust as the DML one. The proof of Theorem 1 can be found in Appendix A. From the proof, one can find some intuition behind the construction of such a score.

3.2 Establishment of The RCL Estimator

In this part, we will go into detail about the establishment of the RCL estimator. To begin with, we can solve the estimator $\tilde{\theta}^i$ from (3) using the emprical version of the moment condition for the RCL score (7):

$$\tilde{\theta}^{i} = \frac{1}{N} \sum_{m=1}^{N} g^{i}(\mathbf{Z}_{m})$$
(9a)

+
$$\frac{1}{N} \sum_{m=1}^{N} (Y_m^i - g^i(\mathbf{Z}_m)) A(D_m, \mathbf{Z}_m; \pi^i).$$
 (9b)

Equation (9a) is referred to as the DR estimator when the true nuisance parameter g^i is replaced by the estimated one \hat{g}^i . Equation (9b) can then be divided into two parts:

$$(9b) = \frac{1}{N} \sum_{m \in \mathscr{I}} (Y_m^i - g^i(\mathbf{Z}_m)) A(D_m, \mathbf{Z}_m; \pi^i)$$
(10a)

$$+\frac{1}{N}\sum_{m\in\mathscr{I}^c}(Y^i_m-g^i(\mathbf{Z}_m))A(D_m,\mathbf{Z}_m;\pi^i),\qquad(10b)$$

where \mathcal{I} is the sample set in which the units are all treated with d^i while \mathscr{I}^c is the sample set in which the units are not treated with d^i . It is obvious that (9a) and (10a) can be directly calculated from observational data, whereas (10b) that contains the counterfactual outcomes is unavailable to compute in a direct manner. Instead of pursuing the unobservable counterfactuals, we realize that given $i \in \{1, ..., n\}$,

$$\begin{split} & \mathbb{E}\left[(Y^i - g^i(\mathbf{Z}))A(D, \mathbf{Z}; \pi^i) \mid D = d^j\right] \\ & = \mathbb{E}\left[\mathbb{E}\left[\xi^i A(D, \mathbf{Z}; \pi^i) \mid D = d^j, \mathbf{Z}\right] \mid D = d^j\right] \\ & = \mathbb{E}\left[A(d^j, \mathbf{Z}; \pi^i)\mathbb{E}\left[\xi^i \mid D = d^j, \mathbf{Z}\right] \mid D = d^j\right] = 0 \end{split}$$

holds for $\forall j \in \{1, ..., n\}$. Thus, the sample means of Y^i – $g^i(\mathbf{Z})$ and $(Y^i - g^i(\mathbf{Z}))A(D,\mathbf{Z};\pi^i)$ equal zero regardless the samples come from \mathscr{I} or \mathscr{I}^c . This observation allows us to replace the sample mean of the counterfactuals in (10b) with that of the factual ones. To be specific, we first define the set \mathcal{A} such that

$$\mathscr{A} = \{ Y_m^i - g^i(\mathbf{Z}_m) \mid m \in \mathscr{I} \}.$$
(11)

Then, a replaced estimator of (10b) is obtained as follows:

- For the m^{th} unit in the set \mathscr{I}^c , pick an ele-1) ment from \mathcal{A} , denoted as ξ_m^i , and multiply it by $A(D_m, \mathbf{Z}_m; \pi^i)$. Repeat the process until we go through all the individuals in the set \mathscr{I}^c ;
- 2)
- Compute $\frac{1}{N} \sum_{m \in \mathscr{I}^c} \xi_m^i A(D_m, \mathbf{Z}_m; \pi^i);$ Repeat above steps R times to reduce the 3) randomness brought by the random picking procedure and return the substitute estimator

$$\frac{1}{R}\sum_{u=1}^{R} \left[\frac{1}{N} \sum_{m \in \mathscr{I}^c} \xi_{m,u}^i A(D_m, \mathbf{Z}_m; \pi^i) \right]$$

Consequently, (10b) can be inferred indirectly from the observational data. With (9a) and (10a) as well, the RCL estimator of θ^i is finally established in Corollary 2.

Corollary 2 (RCL Estimator). Let $R \in \mathbb{Z}^+$, $(\hat{q}^i, \hat{\pi}^i)$ be the estimates of (g^i, π^i) , $\hat{\mathcal{A}}$ be \mathcal{A} by replacing g^i with \hat{g}^i in (11), and $\hat{\xi}^i_{m,u}$ be the element that is randomly selected from the set $\hat{\mathscr{A}}$ in the u^{th} of R repeated selections. The RCL estimator $\hat{\theta}^i_{BCL}$ is given by

$$\hat{\theta}_{RCL}^{i} = \underbrace{\frac{1}{N} \sum_{m=1}^{N} \hat{g}^{i}(\mathbf{Z}_{m})}_{(a)} + \underbrace{\frac{1}{N} \sum_{m \in \mathscr{I}} (Y_{m}^{i} - \hat{g}^{i}(\mathbf{Z}_{m})) A(D_{m}, \mathbf{Z}_{m}; \hat{\pi}^{i})}_{(b)}}_{(b)}$$
(12)

$$+\underbrace{\frac{1}{R}\sum_{u=1}^{R}\left[\frac{1}{N}\sum_{m\in\mathscr{I}^{c}}\hat{\xi}_{m,u}^{i}A(D_{m},\mathbf{Z}_{m};\hat{\pi}^{i})\right]}_{(c)}}_{(c)}.$$

The proposed RCL estimator $\hat{\theta}_{RCL}^i$ is a consistent estimator of θ^i if $(\hat{g}^i, \hat{\pi}^i)$ satisfy the assumptions stated in [29] and [20]. The detailed consistency results of θ_{RCL}^i are in the next section and some pivotal proofs are left in the appendix due to the space limit. We also outline the **Algorithm 1** Algorithm of obtaining the RCL estimator of θ^i using (12a)-(12c).

- 1: Input: Observational dataset $\{(y_m, d_m, \mathbf{z}_m)\}_{m=1}^N = \mathscr{I} \cup$ \mathscr{I}^{c} , and $\mathscr{I} \cap \mathscr{I}^{c} = \emptyset$.
- 2: Train g^i and π^i using the observed data with some machine learning models to obtain the estimated nuisance parameters \hat{g}^i and $\hat{\pi}^i$.
- 3: Relabel the observed data point (y, d, \mathbf{z}) as $(y, \tilde{d}, \mathbf{z})$ such that d = 1 if $d = d^i$ and d = 0 if $d \neq d^i$. Compute $d - \hat{\pi}^i(\mathbf{z})$ for each observation and obtain a constant local moment estimate of $\mathbb{E} |(\nu^i)^q | \mathbf{Z}|$ in (8a) for each q with the mean of all $(d - \hat{\pi}^i(\mathbf{z}))^q$.
- 4: Compute (12a)-(12b) using the observational data.
- 5: Compute $y \hat{g}^i(\mathbf{z})$ for each observation in \mathscr{I} and store the computed values in $\hat{\mathscr{A}}^{rlz}$ such that $\hat{\mathscr{A}}^{rlz} = \{y_m - y_m \}$ $\hat{g}^i(\mathbf{z}_m) \mid m \in \mathscr{I}\}.$
- 6: For the m^{th} individual in \mathscr{I}^c , compute $A(d_m, \mathbf{z}_m; \hat{\pi}^i)$.
- 7: Repeat a random picking procedure R times: picking an element $\hat{\xi}_{m,u}^{i;rlz}$ randomly from $\hat{\mathscr{A}}^{rlz}$ in the u^{th} repeat for the m^{th} individual in \mathscr{I}^c . Then compute $\frac{1}{R}\sum_{u=1}^{R} \left[\frac{1}{N} \sum_{m \in \mathscr{I}^c} \hat{\xi}_{m,u}^{i;rlz} A(d_m, \mathbf{z}_m; \hat{\pi}^i) \right] \text{ as an estimate of }$
- 8: Return: Use the values in Step 4 and 7 to get the estimate θ_{BCL}^{i} from the combination of (12a)-(12c).

procedure of estimating θ^i from observational data using the proposed RCL method in Algorithm 1. Note that if the whole dataset is split into the training set and the test set, Step 2 in Algorithm 1 will be only conducted on the training set, while Step 3-8 can be performed to obtain the estimate θ_{RCL}^{i} on either the training set or the test set. The running complexity of our algorithm is obviously at most O(NR).

THEORETICAL ANALYSIS 4

To facilitate the upcoming studies, we first introduce some notations. These will assist us in the following consistency analysis of the RCL estimator. Recall that Y^i is the potential outcome under the treatment d^i , and \mathscr{I} is the sample set in which the units are all treated with d^i while \mathscr{I}^c is the sample set in which the units are not treated with d^i . We use $Y^{i;\vec{F}}$ as the factual outcome if an individual from \mathscr{I} actually receives d^i , and $Y^{i;CF}$ as the counterfactual outcome if an individual from \mathscr{I}^c receives d^i . Based on the introduced notations, we can define two residual differences $\xi_{\bar{m}}^{i;F}$ and $\xi_{\bar{m}}^{i;CF}$ for $m \in \mathscr{I}$ and $\bar{m} \in \mathscr{I}^c$. Mathematically, $\xi_{\bar{m}}^{i;F} := Y_{\bar{m}}^{i;F} - g^i(\mathbf{Z}_m)$ if $m \in \mathscr{I}$ and $\xi_{\bar{m}}^{i;CF} := Y_{\bar{m}}^{i;CF} - g^i(\mathbf{Z}_{\bar{m}})$ if $\bar{m} \in \mathscr{I}^c$.

We give some assumptions on statistical properties be-tween $\xi_m^{i;F}$ and $\xi_{\bar{m}}^{i;CF}$. To be precise, we study $\xi_m^{i;F}$ and $\xi_{\bar{m}}^{i;CF}$ conditioning on **Z**. It is an abbreviation of conditioning on $(\mathbf{Z_m}, \mathbf{Z_{\bar{m}}})$ or on all $\mathbf{Z_m}$ and $\mathbf{Z_{\bar{m}}}$, and this applies throughout in the rest of the paper. First, $\xi_m^{i;F}$ and $\xi_{\bar{m}}^{i;CF}$ are independent conditioning on Z due to the SUTVA assumption and have the same distribution, i.e.,

$$\xi_m^{i;F} \stackrel{d}{=} \xi_{\bar{m}}^{i;CF} \mid \mathbf{Z} \quad \text{and} \quad \xi_m^{i;F} \perp \!\!\!\perp \xi_{\bar{m}}^{i;CF} \mid \mathbf{Z}.$$

From the above assumptions, we have $\mathbb{E}[(\xi_m^{i;CF})^r \mid \mathbf{Z}] = \mathbb{E}[(\xi_{\bar{m}}^{i;CF})^r \mid \mathbf{Z}], \forall r, m, \text{ and } \bar{m}.$

From the construction of our RCL estimator, it is easy to find that for $\bar{m} \in \mathscr{I}^c$, we replace $\xi_{\bar{m}}^{i;CF}$ with a $\xi_m^{i;F}$ for a random m picked from \mathscr{I} . For the convenience of mathematical derivations, we denote an i.i.d. copy of this $\xi_m^{i;F}$ as $\xi_{\bar{m}}^{i;F}$. So for any $\bar{m} \in \mathscr{I}^c$, both $\xi_{\bar{m}}^{i;CF}$ and $\xi_{\bar{m}}^{i;F}$ are well-defined now. Moreover, $\xi_{\bar{m},u}^{i;F}$ is the u^{th} i.i.d. copy of $\xi_m^{i;F}$ similarly.

In the remaining sequel, we investigate the consistency of our RCL estimator based on some basics of orthogonal machine learning theory. To start with, we state the assumptions on the consistency rates for the nuisance parameters in Assumption 5. Only the assumptions that are helpful in studying the consistency of our RCL estimator are stated. Other assumptions that concentrate on the conditions of the scores, including orthogonality, identifiability, non-degeneracy, smoothness, and the regularity of moments can be found in [29] and references therein.

Assumption 5. Given that the nuisance parameters and the true nuisance parameters are $(\hat{g}^i, \hat{\pi}^i)$ and (g^i, π^i) , and $S_k = \{ \boldsymbol{\alpha} = (\alpha_1, \alpha_2) \in \mathbb{Z}^2_{>0} : \|\boldsymbol{\alpha}\|_1 \leq k \}$, we have

a)
$$\mathbb{E}\left[\left|\hat{g}^{i}(\mathbf{Z}) - g^{i}(\mathbf{Z})\right|^{4\alpha_{1}} \left|\hat{\pi}^{i}(\mathbf{Z}) - \pi^{i}(\mathbf{Z})\right|^{4\alpha_{2}} \left|\hat{g}^{i}, \hat{\pi}^{i}\right] \right. \\ \left. \begin{array}{l} \xrightarrow{p} 0, \forall \ \boldsymbol{\alpha} \in S_{k}, \end{array} \right. \\ b) \quad N^{\frac{1}{2}} \sqrt{\mathbb{E}\left[\left|\hat{g}^{i}(\mathbf{Z}) - g^{i}(\mathbf{Z})\right|^{2\alpha_{1}} \left|\hat{\pi}^{i}(\mathbf{Z}) - \pi^{i}(\mathbf{Z})\right|^{2\alpha_{2}} \left|\hat{g}^{i}, \hat{\pi}^{i}\right]} \\ \left. \begin{array}{l} \xrightarrow{p} 0, \forall \ \boldsymbol{\alpha} \in \{\boldsymbol{\alpha} \in \mathbb{Z}_{\geq 0}^{2} : \|\boldsymbol{\alpha}\|_{1} \leq k+1\} \backslash S_{k}. \end{array} \right. \end{array} \right.$$

4.1 Consistency Results

For notational convenience, we rewrite our RCL estimator $\hat{\theta}_{RCL}^i$ and denote it as $\hat{\theta}_N^i$. Indeed, we have

$$\hat{\theta}_{N}^{i} = \underbrace{\frac{1}{N} \sum_{m=1}^{N} \hat{g}^{i}(\mathbf{Z}_{m})}_{(a)} + \underbrace{\frac{1}{N} \sum_{m \in \mathscr{I}} (Y_{m}^{i;F} - \hat{g}^{i}(\mathbf{Z}_{m})) \hat{A}_{m}^{i}}_{(b)}}_{(b)} + \underbrace{\frac{1}{R} \sum_{u=1}^{R} \left[\frac{1}{N} \sum_{m \in \mathscr{I}^{c}} \hat{\xi}_{m,u}^{i;F} \hat{A}_{m}^{i}\right]}_{(c)}.$$
(13)

Here, $A_m^i = A(D_m, \mathbf{Z}_m; \pi^i)$ and \hat{A}_m^i is the estimate of A_m^i . Besides, we define two quantities $\hat{\theta}_N^i$ and $\hat{\theta}_N^i$. They are

$$\hat{\hat{\theta}}_{N}^{i} = \frac{1}{N} \sum_{m=1}^{N} \hat{g}^{i}(\mathbf{Z}_{m}) + \frac{1}{N} \sum_{m \in \mathscr{I}} (Y_{m}^{i;F} - \hat{g}^{i}(\mathbf{Z}_{m})) \hat{A}_{m}^{i} + \frac{1}{N} \sum_{m \in \mathscr{I}^{c}} \hat{\xi}_{m}^{i;CF} \hat{A}_{m}^{i},$$

$$\hat{\theta}_{N}^{i} = \frac{1}{N} \sum_{m=1}^{N} \hat{g}^{i}(\mathbf{Z}_{m}) + \frac{1}{N} \sum_{m \in \mathscr{I}} (Y_{m}^{i;F} - \hat{g}^{i}(\mathbf{Z}_{m})) \hat{A}_{m}^{i}$$
(14)

$$+\frac{1}{N}\sum_{m\in\mathscr{I}^c}\hat{\xi}_m^{i;F}\hat{A}_m^i.$$
(15)

We also define

$$\begin{split} \kappa_{N}^{i;F} &= \frac{1}{N} \sum_{m \in \mathscr{I}^{c}} \xi_{m}^{i;F} A_{m}^{i}, \quad \hat{\kappa}_{N}^{i;F} = \frac{1}{N} \sum_{m \in \mathscr{I}^{c}} \hat{\xi}_{m}^{i;F} \hat{A}_{m}^{i}, \\ \kappa_{N}^{i;CF} &= \frac{1}{N} \sum_{m \in \mathscr{I}^{c}} \xi_{m}^{i;CF} A_{m}^{i}, \quad \hat{\kappa}_{N}^{i;CF} = \frac{1}{N} \sum_{m \in \mathscr{I}^{c}} \hat{\xi}_{m}^{i;CF} \hat{A}_{m}^{i}, \\ \kappa_{R,N}^{i;F} &= \frac{1}{R} \sum_{u=1}^{R} [\frac{1}{N} \sum_{m \in \mathscr{I}^{c}} \xi_{m,u}^{i;F} A_{m}^{i}], \\ \hat{\kappa}_{R,N}^{i;F} &= \frac{1}{R} \sum_{u=1}^{R} [\frac{1}{N} \sum_{m \in \mathscr{I}^{c}} \hat{\xi}_{m,u}^{i;F} \hat{A}_{m}^{i}]. \end{split}$$

Then (13), (14), and (15) can be rewritten as

$$\hat{\theta}_{N}^{i} = \frac{1}{N} \sum_{m=1}^{N} \hat{g}^{i}(\mathbf{Z}_{m}) + \frac{1}{N} \sum_{m \in \mathscr{I}} (Y_{m}^{i;F} - \hat{g}^{i}(\mathbf{Z}_{m})) \hat{A}_{m}^{i} + \hat{\kappa}_{R,N}^{i;F},$$
(13)

$$\hat{\tilde{\theta}}_{N}^{i} = \frac{1}{N} \sum_{m=1}^{N} \hat{g}^{i}(\mathbf{Z}_{m}) + \frac{1}{N} \sum_{m \in \mathscr{I}} (Y_{m}^{i;F} - \hat{g}^{i}(\mathbf{Z}_{m})) \hat{A}_{m}^{i} + \hat{\kappa}_{N}^{i;CF},$$
(14)

$$\hat{\bar{\theta}}_{N}^{i} = \frac{1}{N} \sum_{m=1}^{N} \hat{g}^{i}(\mathbf{Z}_{m}) + \frac{1}{N} \sum_{m \in \mathscr{I}} (Y_{m}^{i;F} - \hat{g}^{i}(\mathbf{Z}_{m})) \hat{A}_{m}^{i} + \hat{\kappa}_{N}^{i;F},$$
(15)

for simplicity. In addition, we have to use two lemmas and two propositions to study the consistency of $\hat{\theta}_N^i$. We state them with the proofs of the two lemmas as follows. The full proofs of the remaining Proposition 5 and Proposition 6 are left in Appendix B and Appendix C respectively.

Lemma 3. Given two sequences of random variables $(X_N)_{N=1}^{\infty}$ and $(Y_N)_{N=1}^{\infty}$ such that $X_N \stackrel{d}{=} Y_N$. If $X_N \stackrel{p}{\to} c$ for some constant c, then $Y_N \stackrel{p}{\to} c$.

Proof. proof Let $f_{X_N}(\cdot)$ and $f_{Y_N}(\cdot)$ be the density functions of the random variables X_N and Y_N respectively. Since $X_N \stackrel{d}{=} Y_N, f_{X_N}(\cdot) = f_{Y_N}(\cdot)$. Hence, $\mathbb{P}\{|X_N - c| \ge \epsilon\} = \int_{|z-c|\ge \epsilon} f_{X_N}(z)dz = \int_{|z-c|\ge \epsilon} f_{Y_N}(z)dz = \mathbb{P}\{|Y_N - c| \ge \epsilon\}$. Consequently, $X_N \stackrel{p}{\to} c$ implies $Y_N \stackrel{p}{\to} c$. \Box

Lemma 4. Given random variables X, Y, E, Z, if $(X \stackrel{d}{=} Y) | Z$, $(X \perp\!\!\!\perp E) | Z$, $(Y \perp\!\!\!\perp E) | Z$, then $Xh(E, Z) \stackrel{d}{=} Yh(E, Z)$ for any function h.

Proof. proof Define $f_Z(z)$ as the density function of Z, $f_{X|Z}(x|z)$ as the conditional density function of X|Z. The same applies for $f_{Y|Z}(y|z)$ and $f_{E|Z}(e|z)$. In addition, $f_{X,E|Z}(x,e|z)$ and $f_{Y,E|Z}(y,e|z)$ are the conditional joint

density functions of X, E|Z and Y, E|Z respectively. For a measurable set \mathcal{A} , we have

$$\begin{split} & \mathbb{P}\{Xh(E,Z)\in\mathcal{A}\}\\ = & \int_{\Omega_Z}\left\{\iint_{\Omega_X\times\Omega_E} \mathbf{1}_{\{xh(e,z)\in\mathcal{A}\}}f_{X,E|Z}(x,e|z)dxde\right\}f_Z(z)dz\\ &\stackrel{*}{=} \int_{\Omega_Z}\left\{\iint_{\Omega_X\times\Omega_E} \mathbf{1}_{\{xh(e,z)\in\mathcal{A}\}}f_{X|Z}(x|z)f_{E|Z}(e|z)dxde\right\}f_Z(z)dz\\ &\triangleq & \int_{\Omega_Z}\left\{\iint_{\Omega_Y\times\Omega_E} \mathbf{1}_{\{yh(e,z)\in\mathcal{A}\}}f_{Y|Z}(y|z)f_{E|Z}(e|z)dyde\right\}f_Z(z)dz\\ & = & \int_{\Omega_Z}\left\{\iint_{\Omega_Y\times\Omega_E} \mathbf{1}_{\{yh(e,z)\in\mathcal{A}\}}f_{Y,E|Z}(y,e|z)dyde\right\}f_Z(z)dz\\ &= \mathbb{P}\{Yh(E,Z)\in\mathcal{A}\}. \end{split}$$

* holds since $(X \perp\!\!\!\perp E) \mid Z, \triangle$ holds since $(X \stackrel{d}{=} Y) \mid Z$, and \Box holds since $(Y \perp\!\!\!\perp E) \mid Z$. \Box

Proposition 5. Suppose $\mathbb{E}\left[(\xi_m^{i;F})^2 \mid \mathbf{Z}\right]$ and $(A_m^i)^2$ exist such that $\mathbb{E}\left[(A_m^i)^2\mathbb{E}\left[(\xi_m^{i;F})^2 \mid \mathbf{Z}\right]\right]$ is finite for all m. We have $\kappa_N^{i;CF} - \kappa_N^{i;F} \xrightarrow{p} 0$ when $N \to \infty$.

Proposition 6. Suppose that, conditioning on \mathbf{Z} , $\xi_{m,u}^{i;F}$ are i.i.d. of $\xi_m^{i;F}$ and $\xi_{m,u}^{i;F}$ are i.i.d. of $\xi_{m,\bar{u}}^{i;F}$, $\forall u, \ \bar{u} \in \{1, 2, ..., R\}$. We have

$$\kappa_N^{i;F} - \kappa_{R,N}^{i;F} \stackrel{p}{\longrightarrow} 0 \quad when \quad N \to \infty$$

Now, we are ready to investigate if the estimator $\hat{\theta}_N^i$ is a consistent estimator of θ^i . Our goal is to show that $\mathbb{P}_{\hat{\rho}}\left\{ \left| \hat{\theta}_N^i - \theta^i \right| \ge \epsilon \right\} \xrightarrow{P} 0$, where $\hat{\rho} = (\hat{g}^i, \hat{\pi}^i)$ are the estimated nuisance parameters. Before presenting the proof, we notice that for $m \in \mathscr{I}^c$, $\left(\hat{\xi}^{i;F} \stackrel{d}{=} \hat{\xi}^{i;CF} \right) \mid \mathbf{Z}$ when \hat{g}^i and g^i satisfy Assumption 5. This is because that $\hat{\xi}^{i;F} = Y^{i;F} - \hat{g}^i(\mathbf{Z}) = \xi^{i;F} + g^i(\mathbf{Z}) - \hat{g}^i(\mathbf{Z}), \hat{\xi}^{i;CF} = Y^{i;CF} - \hat{g}^i(\mathbf{Z}) = \xi^{i;CF} + g^i(\mathbf{Z}) - \hat{g}^i(\mathbf{Z}), (\xi^{i;F} \perp D) \mid \mathbf{Z}, (\xi^{i;CF} \perp D) \mid \mathbf{Z},$ and $\left(\xi^{i;F} \stackrel{d}{=} \xi^{i;CF} \right) \mid \mathbf{Z}$. Our concluding result is that under the assumptions stated before, the estimator $\hat{\theta}_N^i$ is indeed a consistent estimator of θ^i . Due to the space limit, we defer the full proof of consistency in Appendix D.

5 NUMERICAL STUDIES

In this section, we compare the performances of our RCL estimators with the DR, IPW, DML estimators and their variants through simulation and empirical experiments. In both experiments, we consider three types of regressors for g^i : Lasso, Random Forests (RF), and Multi-layer Perceptron (MLP); and three types of classifiers for π^i : Logistic Regression (LR), RF, and MLP. We combine the regression model A and the classification model B to estimate g^i and π^i respectively, and denote the combination as A+B, e.g., Lasso+LR. In the empirical experiments, we consider two additional state-of-the-art neural network models in causal learning: TARNet [8] and Dragonnet [9]. All the experiments are run on Dell 3640 with an Intel(R) Xeon(R) W-1290P CPU at 3.70GHz, and a NVIDIA GeForce RTX 2080Ti GPU.

The RCL estimator with the values of r and k (see Theorem 1) is denoted as $\text{RCL}_{r,k}$. For all the experiments throughout the paper, we use the following two metrics to evaluate the performance:

$$\epsilon_{ATE} = \frac{1}{M} \sum_{m=1}^{M} \epsilon_{ATE;m}; \qquad (16a)$$

$$\sigma_{ATE} = \sqrt{\frac{1}{M-1} \sum_{m=1}^{M} \left(\epsilon_{ATE;m} - \epsilon_{ATE}\right)^2}.$$
 (16b)

Here, $\epsilon_{ATE;m}$ is the relative error in the m^{th} experiment or simulation trial where

$$\epsilon_{ATE;m} = \frac{\sum_{1 \le i < j \le n} \left| \hat{\theta}^{i,j;m} - \theta^{i,j;m} \right|}{\sum_{1 \le i < j \le n} \left| \theta^{i,j;m} \right|}$$

with $\theta^{i,j;m}$ and $\hat{\theta}^{i,j;m}$ being the true ATE and the estimated ATE between the treatment d^i and the treatment d^j in the m^{th} experiment. n is the number of treatments and M is the number of experiments or simulation trials. ϵ_{ATE} and σ_{ATE} are the average and standard deviation of these relative errors.

5.1 Numerical Studies on Simulation Datasets

We first introduce the data generating process (DGP) for the simulation experiments. Given the covariates $\mathbf{Z} = (Z_1, ..., Z_p)^T$ which follow a standard multivariate Gaussian distribution, the treatment variable *D* has the treatment space $\{d^1, d^2, d^3\}$ with the corresponding probability

$$\pi^{i}(\mathbf{Z}) = \mathbb{P}\{D = d^{i} | \mathbf{Z}\} = \frac{\exp\left(\sum_{u=1}^{\lfloor p \cdot r_{c} \rfloor} \beta_{iu} Z_{u}\right)}{\sum_{j=1}^{3} \exp\left(\sum_{u=1}^{\lfloor p \cdot r_{c} \rfloor} \beta_{ju} Z_{u}\right)}, \quad (17)$$

where the values of coefficients β_{iu} are randomly picked from the uniform distribution $\mathscr{U}(-0.1, 0.1)$. r_c is the confounding ratio ranging from 0 to 1, and the number of covariates in \mathbb{Z} used to generate D is $\lfloor p \cdot r_c \rfloor \in \mathbb{N}$. For example, if p = 10 and $r_c = 0.56$, then $p \cdot r_c = 5.6$ and $\lfloor p \cdot r_c \rfloor = 5$. We generate the potential outcome Y^i for treatment indices $i \in \{1, 2, 3\}$ as

$$Y^{i} = g^{i}(\mathbf{Z}) + \xi^{i} = e^{\sqrt{d^{i}}} \left(\boldsymbol{a}_{i}^{T} \mathbf{Z} + 1 \right)^{2} + \xi^{i}, \qquad (18)$$

where a_i is a $p \times 1$ constant vector whose elements are randomly chosen from $\mathcal{U}(0.1, 0.5)$. We also set $d^1 = 0.1$, $d^2 = 0.5$, $d^3 = 1$, $\xi^1 \sim \mathcal{N}(0,9)$, $\xi^2 \sim \mathcal{N}(0,4)$, and $\xi^3 \sim \mathcal{N}(0,1)$. Next, we generate N i.i.d. observations based on the DGP. Suppose the realized covariates of the m^{th} individual are \mathbf{z}_m , then the actual treatment d_m will be d^k , where k is determined by $k = \underset{u \in \{1,2,3\}}{\arg \max} \pi^u(\mathbf{z}_m)$. Under the actual treatment d^k , the observed factual outcome y_m will correspondingly be a realization of Y^k .

For the simulation experiments, we compute the DR, DML, and our RCL estimators with different values of r and k (see Theorem 1), which is denoted by $\text{RCL}_{r,k}$. We then use ϵ_{ATE} in (16a) with n = 3 and M = 100 to evaluate the performance of different estimators for each combination of the regressor g^i and the classifier π^i (denoted as regressor+classifier). We split every dataset by the ratio 56%/14%/30% as training/validation/test sets.

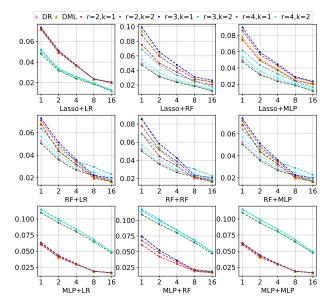


Fig. 1. Plots of ϵ_{ATE} versus the varying N: DR v.s. DML v.s. RCL.

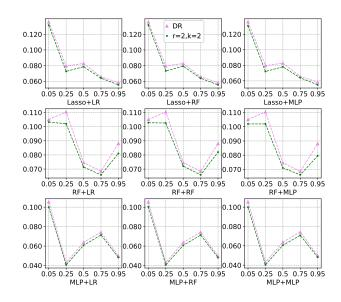


Fig. 2. Plots of ϵ_{ATE} versus the varying r_c : DR v.s. RCL_{2,2}.

Consistency of RCL estimators. In this part, we first set $r_c = 1$, p = 5, and let the number of observations N vary in $\{1, 2, 4, 8, 16\} \times 10000$. We check the consistency of RCL estimators through simulations and report ϵ_{ATE} in Fig. 1. The result indicates that the error reduces when the sample size increases for our RCL estimators. Besides, we also find that when g^i is fitted well, $\forall i$ (e.g., when the regressor is chosen as Lasso or RF), RCL_{2,2} performs better than DR, DML, and other RCL estimators. On the other hand, when g^i is not fitted well for some i, e.g., when the regressor is chosen as MLP, the DML and the RCL estimators with k = 1 can significantly correct the bias thanks to the doubly robust property. In this case, despite similar performances produced by RCL_{2,1} estimator and the DML estimator, RCL_{2,1} still has a smaller ϵ_{ATE} .

Varying r_c and p. In the following experiments, we mainly compare RCL_{2,2} with DR, and RCL_{2,1} with DML since the above simulation experiments indicate that RCL_{2,2}

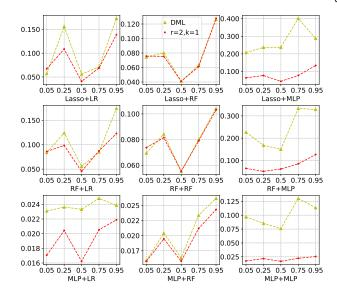


Fig. 3. Plots of ϵ_{ATE} versus the varying r_c : DML v.s. RCL_{2,1}.

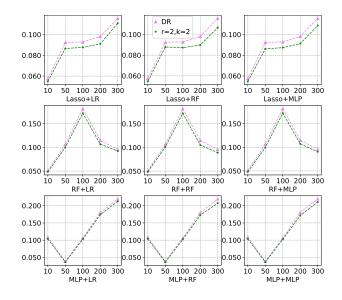


Fig. 4. Plots of ϵ_{ATE} versus the varying p: DR v.s. RCL_{2,2}.

and DR perform similarly, and $RCL_{2,1}$ has similar trends to DML. We set N = 10000 and plot ϵ_{ATE} produced by each model combination A+B versus i) different r_c with p = 100in Fig. 2 and Fig. 3; ii) different p with $r_c = 1$ in Fig. 4 and Fig. 5. From all the four figures, we observe that the DML estimator is sensitive to the change of r_c and p_c especially when the classifier is MLP. As analyzed before, if the estimation error of $\pi^i(\mathbf{z})$ is non-negligible for some \mathbf{z} , the term $\frac{1}{\hat{\pi}^i(\mathbf{x})}$ of the DML estimator often gives extreme values especially when $\hat{\pi}^{i}(\mathbf{z})$ is small, leading to pronounced estimation error of ATE. Indeed, any ATE estimator that involves the inverse propensity score term might face this error-compounding issue. By contrast, our RCL estimators are less volatile to the variation of r_c and p regardless of the choice of the classifier. For example, in Fig. 5, we notice that when the classifier is MLP, the error of DML rises dramatically as p increases, while RCL_{2,1} performs more steadily. In addition, our RCL_{2.2} estimator overall has a smaller ϵ_{ATE} than the DR estimator no matter how r_c or p varies.

TABLE 1

The performance comparisons ($\epsilon_{ATE} \pm \sigma_{ATE}$) on the test sets of 1000 **IHDP** experiments. Smaller ϵ_{ATE} is better.

Model/Estimator	DR	$RCL_{2,2}$	R_{DR}	IPW	AIPW	DML	DML-trim	$RCL_{2,1}$	R_{DML}
LASSO+LR	$0.096 {\pm} 0.640$	$0.092 {\pm} 0.577$	-3.6% 1.5	17 ± 4.686	$0.106 {\pm} 0.300$	$0.106 {\pm} 0.300$	$0.106 {\pm} 0.300$	$0.105 {\pm} 0.652$	-0.9%
LASSO+RF	$0.096 {\pm} 0.640$	$0.092{\pm}0.564$	-3.9%	∞	$0.109 {\pm} 0.280$	∞	$0.111 {\pm} 0.291$	$0.103 {\pm} 0.631$	-6.1%
LASSO+MLP	$0.096 {\pm} 0.640$	$0.093 {\pm} 0.593$	-3.1% 4.4	81 ± 9.856	$0.224{\pm}0.440$	$0.224{\pm}0.440$	$0.193 {\pm} 0.324$	$0.103 {\pm} 0.590$	-47%
RF+LR	$0.098 {\pm} 0.553$	$0.093 {\pm} 0.440$	-4.8% 1.5	17 ± 4.686	$0.129 {\pm} 0.725$	$0.129 {\pm} 0.725$	$0.129 {\pm} 0.725$	$0.129 {\pm} 1.075$	0.0%
RF+RF	$0.098 {\pm} 0.553$	$0.094{\pm}0.458$	-3.8%	∞	$0.126 {\pm} 0.638$	∞	$0.128 {\pm} 0.641$	0.125 ± 1.012	-1.2%
RF+MLP	$0.098 {\pm} 0.553$	$0.095 {\pm} 0.507$	-3.0% 4.4	81 ± 9.856	$0.240 {\pm} 0.757$	$0.240{\pm}0.757$	$0.211 {\pm} 0.714$	$0.121 {\pm} 0.884$	-43%
MLP+LR	$0.080 {\pm} 0.230$	$0.079 {\pm} 0.229$	-1.7% 1.5	17 ± 4.686	$0.141 {\pm} 0.242$	$0.141 {\pm} 0.242$	$0.141 {\pm} 0.242$	$0.105 {\pm} 0.194$	-26%
MLP+RF	$0.080 {\pm} 0.230$	$0.079 {\pm} 0.233$	-1.4%	∞	$0.141 {\pm} 0.245$	∞	$0.142 {\pm} 0.254$	$0.104{\pm}0.192$	-26%
MLP+MLP	$0.080 {\pm} 0.230$	$0.079 {\pm} 0.230$	-1.6% 4.4	81 ± 9.856	$0.389{\pm}1.118$	$0.389{\pm}1.118$	$0.340{\pm}0.951$	$0.112{\pm}0.236$	-67%
TARNet	$0.054{\pm}0.094$	$0.053 {\pm} 0.092$	-1.7% 1.2	76 ± 4.183	$0.089 {\pm} 0.163$	$0.089{\pm}0.162$	$0.089 {\pm} 0.162$	$0.083 {\pm} 0.198$	-6.8%
Dragonnet	$0.056 {\pm} 0.092$	$0.056 {\pm} 0.095$	-0.9% 1.7	16 ± 4.814	$0.141 {\pm} 0.219$	$0.141 {\pm} 0.219$	$0.135 {\pm} 0.176$	$0.082{\pm}0.106$	-39%

TABLE 2 The performance comparisons ($\epsilon_{ATE} \pm \sigma_{ATE}$) on the test sets of 100 Twins experiments. Smaller ϵ_{ATE} is better.

Model/Estimator	DR	$RCL_{2,2}$	R_{DR}	IPW	AIPW	DML	DML-trim	$RCL_{2,1}$	R_{DML}
LASSO+LR	$0.667 {\pm} 0.437$	$0.646 {\pm} 0.358$	-3.2%	0.997 ± 1.028	$0.863 {\pm} 0.868$	$0.863 {\pm} 0.868$	$0.863 {\pm} 0.868$	$0.861 {\pm} 0.861$	-0.3%
LASSO+RF	$0.667 {\pm} 0.437$	$0.640 {\pm} 0.346$	-4.0%	1.068 ± 1.067	$0.913{\pm}1.032$	$0.913{\pm}1.032$	$0.913{\pm}1.032$	$0.851 {\pm} 0.858$	-6.8%
LASSO+MLP	$0.667 {\pm} 0.437$	$0.652 {\pm} 0.362$	-2.2%	2.717 ± 2.535	$0.941 {\pm} 0.970$	$0.941 {\pm} 0.970$	$0.925 {\pm} 0.951$	$0.883 {\pm} 0.851$	-4.5%
RF+LR	$0.604 {\pm} 0.533$	$0.576 {\pm} 0.461$	-4.6%	0.997 ± 1.028	$0.783 {\pm} 0.863$	$0.783 {\pm} 0.863$	$0.783 {\pm} 0.863$	$0.774{\pm}0.842$	-1.0%
RF+RF	$0.604 {\pm} 0.533$	$0.574{\pm}0.444$	-5.1%	1.068 ± 1.067	$0.898{\pm}1.048$	$0.898{\pm}1.048$	$0.898{\pm}1.048$	$0.809 {\pm} 0.861$	-10%
RF+MLP	$0.604 {\pm} 0.533$	$0.582{\pm}0.467$	-3.7%	2.717 ± 2.535	$0.879 {\pm} 0.940$	$0.879 {\pm} 0.940$	$0.863 {\pm} 0.925$	$0.816 {\pm} 0.829$	-5.5%
MLP+LR	$0.660 {\pm} 0.643$	$0.624 {\pm} 0.562$	-5.4%	0.997 ± 1.028	$0.822 {\pm} 0.831$	$0.822 {\pm} 0.831$	$0.822 {\pm} 0.831$	$0.817 {\pm} 0.828$	-0.6%
MLP+RF	$0.660 {\pm} 0.643$	$0.619 {\pm} 0.548$	-6.3%	1.068 ± 1.067	$0.940{\pm}1.006$	$0.940{\pm}1.006$	$0.940{\pm}1.006$	$0.845 {\pm} 0.827$	-10%
MLP+MLP	$0.660 {\pm} 0.643$	$0.630 {\pm} 0.563$	-4.6%	2.717 ± 2.535	$0.905 {\pm} 0.955$	$0.905 {\pm} 0.955$	$0.899 {\pm} 0.954$	$0.850 {\pm} 0.833$	-5.5%
TARNet	$0.656 {\pm} 0.600$	$0.621 {\pm} 0.510$	-5.3%	2.469 ± 2.984	$0.938{\pm}1.303$	$0.938{\pm}1.303$	$0.938{\pm}1.303$	$0.865 {\pm} 1.043$	-7.8%
Dragonnet	$0.677 {\pm} 0.635$	$0.642 {\pm} 0.561$	-5.2%	$1.669 {\pm} 1.651$	$0.795 {\pm} 0.741$	$0.795 {\pm} 0.741$	$0.795 {\pm} 0.741$	$0.790 {\pm} 0.774$	-0.6%

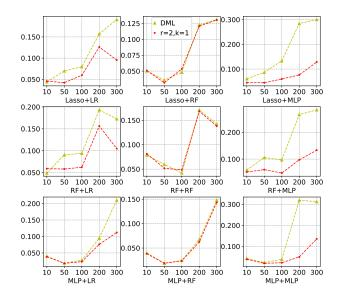


Fig. 5. Plots of ϵ_{ATE} versus the varying p: DML v.s. RCL_{2,1}.

5.2 Numerical Studies on Benchmark Datasets

Models. Similar to the simulation experiments, we choose Lasso, RF, and MLP as the regressors and choose LR, RF,

and MLP as the classifiers. Additionally, two prevalent neural network models, TARNet and Dragonnet, are also considered for learning the nuisance parameters. According to [9], these two neural network structures can incorporate the estimations of both g^i and π^i using the representation learning technique.

Settings. We implement the above methods on two widely adopted benchmark datasets for causal inference, i.e., **IHDP** and **Twins**, and then compare RCL estimators with DR, IPW, DML, and their variants AIPW and DML-trim estimators. Mathematically, both the AIPW estimator and the DML-trim estimator are the same as the DML estimator. However, empirically, AIPW and DML-trim are less prone to suffer from the extreme values of inverse propensity scores. To be precise, AIPW decomposes the estimator into two parts that both contain the IPW term (see [42]), while DML-trim trims estimated propensity scores at the cutoff points of 0.01 and 0.99 (see [20]).

We take RCL_{2,1} and RCL_{2,2} as the representatives of the general RCL estimators because for the real datasets with a relatively small sample size and a large dimension of features, the second moment estimation of ν^i is more reliable compared to higher moment estimations. We use grid search to adjust the hyperparameters on the validation set for those machine learning models. For TARNet and Dragonnet, we use the same network structures (layers, units, regularization, batch size, learning rate, and stopping criterion) as suggested in [8] and [9].

IHDP. It is a widely used benchmark dataset for causal inference introduced by [1]. IHDP dataset is constructed based on the randomized controlled experiment conducted by Infant Health and Development Program. The collected 25-dimensional confounders from the 747 samples are associated with the properties of infants and their mothers, such as birth weight and mother's age. Our aim is to study the treatment effect of the specialist visits (binary treatment) on the cognitive scores (continuous-valued outcome). By removing a subset of the treated group, the selection bias in the IHDP dataset occurs. There are 1000 IHDP datasets given in [1]. Each dataset is split by the ratio of 63%/27%/10% as training/validation/test sets, which keeps consistent with [8].

Twins. Twins dataset is introduced by [10] and it collects twin births in USA between 1989 and 1991. The treatment D = 1 indicates the heavier twin while D = 0 indicates the lighter one; the outcome Y is a binary variable defined as the mortality in the first year; the covariates \mathbf{Z} include 30 features relevant to the parents, the pregnancy, and the birth. Similar to [14], we only select twins that have the same gender and both weights less than 2kg. Finally, we have 11440 pairs of twins whose mortality rates are 17.7% for lighter twin and 16.1% for heavier twin. To simulate an observational dataset with selection bias, we selectively choose one from the twins as the observed sample based on the covariates of the $m^{\rm th}$ individual: $D_m | \mathbf{Z}_m \sim \text{Bernoulli}(\text{Sigmoid}(\mathbf{w}^T \mathbf{Z}_m + b))$, where $\mathbf{w}^T \sim \mathcal{U}_{30}((-0.01, 0.01)^{30})$ and $b \sim \mathcal{N}(0, 0.01)$. We repeat this process 100 times, and each of the generated 100 datasets is split by the ratio of 64%/16%/20% as training/validation/test sets, which keeps consistent with [14].

Analysis. In Table 1 and Table 2, we report the performance of every model combination, measured by ϵ_{ATE} ($\pm \sigma_{ATE}$), for IHDP and Twins experiments respectively. The smaller ϵ_{ATE} , the better. The metric $R_{DR} = \text{RCL}_{2,2}/\text{DR} - 1$ is used to evaluate the reduction ratio in ϵ_{ATE} of RCL_{2,2} relative to DR, and $R_{DML} = \text{RCL}_{2,1}/\min(\text{IPW}, \text{AIPW}, \text{DML}, \text{DML-trim}) - 1$ is to evaluate the reduction ratio in RCL_{2,1} relative to the best estimator among IPW, AIPW, DML, and DML-trim. The negative R_{DR} (R_{DML}) indicates that the RCL estimator has a smaller ϵ_{ATE} than the DR (IPW, AIPW, DML, and DML-trim) estimator. The smaller R_{DR} (R_{DML}), the better for our estimators.

Table 1 reports the experimental results on IHDP datasets. It illustrates that although the DR estimator produces reasonable estimates, the $RCL_{2,2}$ estimator has a smaller ϵ_{ATE} than the DR estimator, with the error reduced relatively by 0.9% - 4.8%. Simultaneously, $RCL_{2,2}$ achieves the best performance among all the estimators across all the model combinations. We also notice that even though AIPW and DML-trim avoid extreme values encountered by DML (e.g., when the classifier is chosen as RF, the inverse propensity score is estimated with an infinity value for some data points), the RCL_{2,1} estimator is still at most 67% better than the best of IPW, AIPW, DML, and DML-trim estimators. More importantly, when the variance of inverse

TABLE 3 The comparisons of mean and standard deviation between the generated (fake) data and the original (real) data.

	Mean					
Variables	Cont	rolled	Treated			
	Fake	Real	Fake	Real		
Age	31.02	30.99	30.54	30.00		
Using days	950.10	921.28	874.61	875.62		
Status	0.05	0.05	0.05	0.04		
Credit line $(\times 100)$	93.05	91.24	94.34	93.56		
Order amount $(\times 100)$	11.53	10.64	9.58	10.77		
Borrow amount $(\times 100)$	8.58	9.01	13.26	13.69		
Repayment amount $(\times 100)$	6.83	6.95	12.69	11.37		
Numer of orders	3.82	3.87	4.09	4.55		
Numer of borrowings	1.96	1.99	2.94	3.00		
Numer of repayments	0.97	0.94	1.13	1.11		
Handling fee	15.87	16.47	14.09	16.29		
Loan term	2.61	2.58	2.22	2.20		
Monthly consumption	4.19	3.63	4.78	3.98		

	Standard Deviation						
Variables	Cont	rolled	Treated				
	Fake	Real	Fake	Real			
Age	7.09	6.68	7.41	6.92			
Using days	324.99	310.12	291.13	292.99			
Status	0.23	0.22	0.21	0.20			
Credit line $(\times 100)$	41.13	39.10	36.78	38.52			
Order amount $(\times 100)$	15.97	18.48	12.85	15.86			
Borrow amount $(\times 100)$	15.86	15.51	18.83	21.88			
Repayment amount $(\times 100)$	13.93	12.44	18.49	19.20			
Numer of orders	3.51	3.37	2.85	4.46			
Numer of borrowings	2.38	2.22	3.35	4.33			
Numer of repayments	0.51	0.58	0.53	0.68			
Handling fee	63.26	67.60	51.66	59.90			
Loan term	3.76	3.61	2.82	2.98			
Monthly consumption	2.68	2.65	2.9	2.73			

propensity scores is large (e.g., when the classifier is MLP), the improvement of $RCL_{2,1}$ relative to DML becomes more substantial.

Table 2 presents the experimental results on Twins datasets. It can be observed that the RCL_{2,2} estimator has a significantly smaller ϵ_{ATE} compared with other estimators for all model combinations, and it can reduce the estimation error relatively by 2.2% - 6.3% compared with the DR method. Besides, the RCL_{2,1} estimator can reduce the estimation error by 0.3% - 10% relative to the best of IPW, AIPW, DML, and DML-trim estimators. It is also noticeable that when π^i is well specified (e.g., the case on using Dragonnet in Table 2), our RCL_{2,1} estimator still outperforms the DML estimator even though the error ϵ_{ATE} produced by the DML estimator is small enough.

5.3 Numerical Studies on Credit dataset

Causal inference methods are popularly assessed with simulation datasets which are typically generated by a parametric data generating process. Though the ground truth of treatment effects is accessible in this way, such synthetic datasets fail to resemble the original real datasets. Some benchmark real datasets are used for evaluating methods by hiding some part of the full dataset with a selecting formula for some specific purpose, like IHDP and Twins. The resulting semi-synthetic datasets are used in many existing TABLE 4 The performance comparisons ($\epsilon_{ATE} \pm \sigma_{ATE}$) on the test sets of 100 **Credit** experiments. Smaller ϵ_{ATE} is better.

Model/Estimator	DR	$RCL_{2,2}$	R_{DR}	IPW	AIPW	DML	DML-trim	$RCL_{2,1}$	R_{DML}
LASSO+LR	$0.690{\pm}1.743$	$0.681{\pm}1.714$	-1.4%	$2.400{\pm}2.439$	1.066 ± 1.354	1.066 ± 1.354	$0.981{\pm}1.110$	$0.645 {\pm} 0.743$	-34.3%
LASSO+RF	$0.690{\pm}1.743$	$0.678 {\pm} 1.710$	-1.8%	∞	$1.102{\pm}1.538$	∞	$1.094{\pm}1.517$	$0.656 {\pm} 0.772$	-40.0%
LASSO+MLP	$0.690{\pm}1.743$	$0.682{\pm}1.713$	-1.2%	2.960 ± 3.338	$0.758{\pm}1.077$	$0.758 {\pm} 1.077$	$0.758{\pm}1.077$	$0.627 {\pm} 0.744$	-17%
RF+LR	$0.696{\pm}1.574$	$0.688 {\pm} 1.552$	-1.2%	$2.400{\pm}2.439$	$0.925{\pm}1.021$	$0.925{\pm}1.021$	$0.867 {\pm} 0.912$	$0.611 {\pm} 0.564$	-29.6%
RF+RF	$0.696{\pm}1.574$	$0.684{\pm}1.551$	-1.7%	∞	$0.976{\pm}1.023$	∞	$0.972{\pm}1.002$	$0.619 {\pm} 0.541$	-36.3%
RF+MLP	$0.696{\pm}1.574$	$0.689{\pm}1.553$	-1.1%	$2.960 {\pm} 3.338$	$0.720 {\pm} 0.903$	$0.720 {\pm} 0.903$	$0.720 {\pm} 0.903$	$0.589{\pm}0.541$	-18%
MLP+LR	$1.090{\pm}1.522$	$1.077 {\pm} 1.507$	-1.1%	$2.400{\pm}2.439$	$1.025 {\pm} 1.277$	1.025 ± 1.277	$0.954{\pm}1.007$	$0.701 {\pm} 0.685$	-26%
MLP+RF	$1.090{\pm}1.522$	$1.074{\pm}1.502$	-1.4%	∞	$1.043 {\pm} 1.119$	∞	1.031 ± 1.111	$0.715 {\pm} 0.649$	-31%
MLP+MLP	$1.090{\pm}1.522$	$1.077 {\pm} 1.506$	-1.2%	2.960 ± 3.338	$0.726 {\pm} 0.912$	$0.726 {\pm} 0.912$	$0.726 {\pm} 0.912$	$0.661 {\pm} 0.620$	-9%
TARNet	$0.727 {\pm} 0.953$	$0.717 {\pm} 0.939$	-1.4%	∞	∞	∞	$13.348{\pm}17.319$	$0.734{\pm}0.856$	-94.5%
Dragonnet	$0.740{\pm}1.040$	$0.729 {\pm} 1.020$	-1.6%	53.018 ± 389.319	$76.586{\pm}512.821$	$76.586{\pm}512.821$	1.894 ± 3.411	$0.798{\pm}0.748$	-58%

works. But such original datasets are difficult and expensive to generate. Recently, [48] suggest using Wasserstein Generative Adversarial Network (WGAN) to generate datasets to evaluate various treatment effect estimators. Such artificial data can closely mimic the original real-world data, and the non-parametric generating way provides a fairer evaluation to alleviate concerns of researchers choosing some specific parametric generating processes to support the proposed methods.

Credit. Following the data generating strategy in [48], we generate the Credit dataset based on a consumer loan dataset collected from an online consumer credit lending platform. In the Credit dataset, the treatment is whether to increase the credit limit for an individual in June or not, and the outcome is the monthly consumption in June. The covariates of the Credit dataset are age, using days, credit status in the last month; and the average credit line, order amount, borrowing amount, repayment amount, number of orders, number of borrowings, number of repayments, handling fee, and loan term in the last three months. We randomly shuffle the samples to obtain 100 different Credit datasets with 2000 samples generated by WGAN, and then split by the ratio of 64%/16%/20% as training/validation/test sets. The comparisons between the generated data and the original data are shown in Table 3.

Result analysis. We keep the same setting as in the IHDP experiments and report results on test sets in Table 4. It is obvious that $RCL_{2,2}$ and $RCL_{2,1}$ are overwhelmingly superior compared with DR and variants of DML, respectively. The improvements are especially pronounced for DML variants, with the estimation error reduced by 94.5% at most. Moreover, our estimators protect the estimates from high variance or infinity values caused by the error-compounding issue. Table 4 reveals that our estimators can significantly improve the ATE estimations compared to traditional estimators on datasets generated in a nonparametric way suggested by [48].

In summary, DML is recognized as a better method than DR and IPW because when the DR (IPW) estimator has a notable bias due to the misspecification on g^i (or π^i), the DML estimator can reduce the bias if π^i (or g^i) is well estimated. However, the advantages of DML are not easy to achieve in practice. First, the DML estimator, which incor-

porates the inverse propensity score term, may give a very large estimation or even infinite value of ATE, reflecting that the DML estimator is volatile to the estimation error of propensity scores. Second, if g^i is approximated well enough, DML will not assuredly perform better than DR due to the high variance of the IPW term. By contrast, our RCL estimators are more practical since i) they can stabilize the error caused by the extremes of propensity scores; ii) if g^i is well approximated, the RCL_{2,2} estimator will outperform the DR estimator owing to the RCL scores are orthogonal scores; iii) if g^i is not well approximated, but π^i is correctly specified, the RCL estimator with k = 1 performs better than the DML estimator with smaller estimation error and slighter volatility to the estimation error of propensity scores.

6 CONCLUSIONS

This paper constructs the RCL scores and establishes the RCL estimators for the ATE estimation. Theoretically, we prove that the RCL scores are orthogonal scores and the RCL estimators are consistent. Numerically, the comprehensive experiments have shown that our estimators outperform the commonly used methods such as DR, IPW, AIPW, DML, and DML-trim estimators. In addition, the proposed RCL estimators have the same merit, i.e., the doubly robust property, as the DML estimator. However, unlike the DML estimator, the RCL estimators are more stable to the extremes of propensity scores than the DML estimator and its variants.

To be more specific, $RCL_{2,2}$ always outperforms DR and $RCL_{2,1}$ always works better than the IPW-based and DMLbased methods. The comparison result between $RCL_{2,2}$ and $RCL_{2,1}$ varies across datasets and different combinations of machine learning regressor and classifier. Notice that there is also no consistent superiority between DR and DML (it may depend on the severity of the confounding effect or the difference between the distributions of the treated group and controlled group). We suggest choosing $RCL_{2,2}$ or $RCL_{2,1}$ based on the performance difference between DR and DML. For $RCL_{r,k}$ with r > 2, in the current stage it is not superior than the case with r = 2. In the future research, we will investigate the optimal values of (r, k) for the RCL estimator. ROBUST ORTHOGONAL MACHINE LEARNING OF TREATMENT EFFECTS

Future research also includes providing interpretability for deep learning models in causal inference context using the RCL method, since deep learning has become the most attractive methodology and technique in the big data era and the interpretability is critical for researchers. In addition, the applications of RCL method in decision makings are worthwhile future works, because better causality models can answer well more *what if* problems and thus are inherently linked and helpful to decision makings.

APPENDIX A PROOF OF THEOREM 1

Given the nuisance parameters $\varrho = (q^i, a_i)$ and the true nuisance parameters $\rho = (q^i, \pi^i)$, we find out the RCL score $\psi^i(W, \vartheta, \varrho)$ w.r.t. the nuisance parameters $\varrho = (q^i, a_i)$ which can be used to construct the estimator of the causal parameter $\theta^i := \mathbb{E}[q^i(\mathbf{Z})]$. We try an ansatz of $\psi^i(W, \vartheta, \varrho)$ such that

$$\psi^{i}(W,\vartheta,\varrho) = \vartheta - g^{i}(\mathbf{Z}) - (Y^{i} - g^{i}(\mathbf{Z}))A(D,\mathbf{Z};a_{i}),$$
(19)

where

$$A(D, \mathbf{Z}; a_i) = \bar{b}_r \left[\mathbf{1}_{\{D=d^i\}} - a_i(\mathbf{Z}) \right]^r + \sum_{q=1}^{k-1} b_q \left(\left[\mathbf{1}_{\{D=d^i\}} - a_i(\mathbf{Z}) \right]^q - \mathbb{E} \left[(\nu^i)^q \mid \mathbf{Z} \right] \right).$$
(20)

Here, the coefficients $b_1, \ldots, b_{k-1}, \bar{b}_r$ depend on **Z** and the moments of ν^i only. Using the ansatz, we notice that $\psi^i(W, \vartheta, \varrho)$ satisfies the moment condition, i.e., $\mathbb{E}\left[\psi^i(W, \vartheta, \varrho) |_{\vartheta=\theta^i, \varrho=\rho}\right] = 0$. Indeed, we have

$$\mathbb{E} \left[\psi^{i}(W, \vartheta, \varrho) \mid_{\vartheta = \theta^{i}, \varrho = \rho} \right]$$

$$= \mathbb{E} \left[\theta^{i} - g^{i}(\mathbf{Z}) - (Y^{i} - g^{i}(\mathbf{Z}))A(D, \mathbf{Z}; \pi^{i}) \right]$$

$$= \mathbb{E} \left[\theta^{i} - g^{i}(\mathbf{Z}) \right] - \mathbb{E} \left[(Y^{i} - g^{i}(\mathbf{Z}))A(D, \mathbf{Z}; \pi^{i}) \right]$$

$$= -\mathbb{E} \left[\xi^{i} \times A(D, \mathbf{Z}; \pi^{i}) \right]$$

$$= -\mathbb{E} \left[\mathbb{E} \left[\xi^{i} \times A(D, \mathbf{Z}; \pi^{i}) \mid D, \mathbf{Z} \right] \right]$$

$$= -\mathbb{E} \left[A(D, \mathbf{Z}; \pi^{i}) \mathbb{E} \left[\xi^{i} \mid D, \mathbf{Z} \right] \right] = 0.$$

The second last equality comes from the fact that $A(D, \mathbf{Z}; \pi^i)$ is a function of (D, \mathbf{Z}) . The last equality comes from the fact that $(\xi^i \perp D) \mid \mathbf{Z}$. Now, we aim to find out the coefficients $b_1, \ldots, b_{k-1}, \bar{b}_r$ such that the score (19) satisfies the orthogonal score condition in Definition 2 for $\alpha \in S_k$ (abbreviated as a k^{th} score). Indeed, we need to have $\mathbb{E}\left[\partial_{g^i}^{\alpha_1}\partial_{a_i}^{\alpha_2}\psi^i(W, \vartheta, \varrho) \mid_{\vartheta=\theta^i, \ \varrho=\rho} \mid \mathbf{Z}\right] = 0$ for all α_1 and α_2 which are non-negative integers such that $1 \leq \alpha_1 + \alpha_2 \leq k$. Since $\partial_{g^i}^{\alpha_1}\partial_{a_i}^{\alpha_2}\psi^i(W, \vartheta, \varrho) = 0$ when $\alpha_1 \geq 2$, we only need to solve the coefficients $b_1, \ldots, b_{k-1}, \bar{b}_r$ from

$$\begin{cases} 0 = \mathbb{E}\left[\partial_{a_i}^k \psi^i(W, \vartheta, \varrho) \mid_{\vartheta = \theta^i, \ \varrho = \rho} \mid \mathbf{Z}\right], \tag{21a} \end{cases}$$

$$\left[0 = \mathbb{E}\left[\partial_{\mathscr{Q}^{i}}^{1} \partial_{a_{i}}^{q} \psi^{i}(W, \vartheta, \varrho) \mid_{\vartheta = \theta^{i}, \varrho = \rho} \mid \mathbf{Z}\right], \quad (21b)$$

 $orall q=0,\ldots,k-1.$ However, (21a) always holds since

$$\begin{split} & \mathbb{E}\left[\partial_{a_{i}}^{k}\psi^{i}(W,\vartheta,\varrho)\mid_{\vartheta=\theta^{i},\ \varrho=\rho}\mid\mathbf{Z}\right]\\ =& \mathbb{E}\left[\left(Y^{i}-g^{i}(\mathbf{Z})\right)\times\partial_{a_{i}}^{k}A(D,\mathbf{Z};a_{i})\mid_{a_{i}=\pi^{i}}\mid\mathbf{Z}\right]\\ =& \mathbb{E}\left[\mathbb{E}\left[\left(Y^{i}-g^{i}(\mathbf{Z})\right)\times\partial_{a_{i}}^{k}A(D,\mathbf{Z};a_{i})\mid_{a_{i}=\pi^{i}}\mid D,\mathbf{Z}\right]\mid\mathbf{Z}\right]\\ =& \mathbb{E}\left[\partial_{a_{i}}^{k}A(D,\mathbf{Z};a_{i})\mid_{a_{i}=\pi^{i}}\mathbb{E}\left[\left(Y^{i}-g^{i}(\mathbf{Z})\right)\mid D,\mathbf{Z}\right]\mid\mathbf{Z}\right]\\ =& \mathbb{E}\left[\partial_{a_{i}}^{k}A(D,\mathbf{Z};a_{i})\mid_{a_{i}=\pi^{i}}\mathbb{E}\left[\xi^{i}\mid D,\mathbf{Z}\right]\mid\mathbf{Z}\right]=0. \end{split}$$

Consequently, we need to find out the coefficients $b_1, b_2, \ldots, b_{k-1}, \overline{b}_r$ from

$$\mathbb{E}\left[\partial_{g^{i}}^{1}\partial_{a_{i}}^{q}\psi^{i}(W,\vartheta,\varrho)\mid_{\vartheta=\theta^{i},\ \varrho=\rho}\mid\mathbf{Z}\right]=0,$$
(21b)

 $\forall q = 0, ..., k - 1$. From (21b), there are *k* equations and we need to solve the *k* unknowns $b_1, ..., b_{k-1}, \overline{b}_r$ from the *k* equations. Generally, the *k* unknowns could be solved uniquely.

To start with, we compute $\partial_{g^i}^1 \partial_{a_i}^q \psi^i(W, \vartheta, \varrho)$ for $q = 0, \ldots, k-1$. Note that

$$\partial^1_{g^i} \partial^q_{a_i} \psi^i(W, \vartheta, \varrho) = -1 + A(D, \mathbf{Z}; a_i)$$

when q = 0 and

$$\partial_{g^{i}}^{1}\partial_{a_{i}}^{q}\psi^{i}(W,\vartheta,\varrho) = \bar{b}_{r}\frac{r!(-1)^{q}[\mathbf{1}_{\{D=d^{i}\}} - a_{i}(\mathbf{Z})]^{r-q}}{(r-q)!} + \sum_{u=q}^{k-1} b_{u}\frac{u!(-1)^{q}[\mathbf{1}_{\{D=d^{i}\}} - a_{i}(\mathbf{Z})]^{u-q}}{(u-q)!}$$

when $1 \leq q \leq k - 1$. Consequently, we need to solve for b_1, \ldots, b_{k-1} and \bar{b}_r simultaneously from

$$1 = \mathbb{E}\left[A(D, \mathbf{Z}; \pi^{i}) \mid \mathbf{Z}\right]$$
(22a)

and

$$0 = \mathbb{E}\left[\bar{b}_{r} \frac{r!(-1)^{q} [\mathbf{1}_{\{D=d^{i}\}} - \pi^{i}(\mathbf{Z})]^{r-q}}{(r-q)!} \mid \mathbf{Z}\right] + \mathbb{E}\left[\sum_{u=q}^{k-1} b_{u} \frac{u!(-1)^{q} [\mathbf{1}_{\{D=d^{i}\}} - \pi^{i}(\mathbf{Z})]^{u-q}}{(u-q)!} \mid \mathbf{Z}\right].$$
(22b)

From (22a), we have

$$1 = \bar{b}_{r} \mathbb{E} \left[\left(\mathbf{1}_{\{D=d^{i}\}} - \pi^{i}(\mathbf{Z}) \right)^{r} \mid \mathbf{Z} \right] + \sum_{q=1}^{k-1} b_{q} \mathbb{E} \left[\left(\mathbf{1}_{\{D=d^{i}\}} - \pi^{i}(\mathbf{Z}) \right)^{q} \mid \mathbf{Z} \right] - \sum_{q=1}^{k-1} b_{q} \mathbb{E} \left[\mathbb{E} \left[(\nu^{i})^{q} \mid \mathbf{Z} \right] \mid \mathbf{Z} \right].$$
(22a*)

Since

$$\mathbb{E}\left[\left(\mathbf{1}_{\{D=d^i\}} - \pi^i(\mathbf{Z})\right)^q \mid \mathbf{Z}\right] = \mathbb{E}\left[(\nu^i)^q \mid \mathbf{Z}\right] \quad \text{and} \\ \mathbb{E}\left[\mathbb{E}\left[(\nu^i)^q \mid \mathbf{Z}\right] \mid \mathbf{Z}\right] = \mathbb{E}\left[(\nu^i)^q \mid \mathbf{Z}\right],$$

we understand that

$$\mathbb{E}\left[\left(\mathbf{1}_{\{D=d^i\}} - \pi^i(\mathbf{Z})\right)^q \mid \mathbf{Z}\right] - \mathbb{E}\left[\mathbb{E}\left[(\nu^i)^q \mid \mathbf{Z}\right] \mid \mathbf{Z}\right] = 0.$$

As such, (22a*) can be reduced as

$$\overline{b}_{r} \mathbb{E}\left[\left(\mathbf{1}_{\{D=d^{i}\}} - \pi^{i}(\mathbf{Z})\right)^{r} \mid \mathbf{Z}\right] = 1$$

$$\Rightarrow \quad \overline{b}_{r} \mathbb{E}\left[\left(\nu^{i}\right)^{r} \mid \mathbf{Z}\right] = 1.$$

Hence, we can solve for \bar{b}_r such that

$$\bar{b}_r = \frac{1}{\mathbb{E}\left[(\nu^i)^r \mid \mathbf{Z}\right]}$$

It remains to find out b_1, \ldots, b_{k-1} from (22b). Indeed, we can simplify (22b) as

$$\bar{b}_{r} \mathbb{E}\left[\frac{r!(\nu^{i})^{r-q}}{(r-q)!} \mid \mathbf{Z}\right] + \sum_{u=q}^{k-1} b_{u} \mathbb{E}\left[\frac{u!(\nu^{i})^{u-q}}{(u-q)!} \mid \mathbf{Z}\right] = 0$$
$$\Rightarrow \bar{b}_{r} \binom{r}{q} \mathbb{E}\left[(\nu^{i})^{r-q} \mid \mathbf{Z}\right] + \sum_{u=q}^{k-1} b_{u} \binom{u}{q} \mathbb{E}\left[(\nu^{i})^{u-q} \mid \mathbf{Z}\right] = 0,$$
(23)

 $\forall 1 \leq q \leq k - 1$. Now, we solve b_1, \ldots, b_{k-1} . We start with finding out b_{k-1} , followed by $b_{k-2}, b_{k-3}, \ldots, b_1$ iteratively. When q = k - 1, (23) becomes

$$0 = \bar{b}_r \begin{pmatrix} r \\ k-1 \end{pmatrix} \mathbb{E} \left[(\nu^i)^{r-k+1} \mid \mathbf{Z} \right] + b_{k-1} \begin{pmatrix} k-1 \\ k-1 \end{pmatrix} \mathbb{E} \left[(\nu^i)^0 \mid \mathbf{Z} \right] \Rightarrow b_{k-1} = -\bar{b}_r \begin{pmatrix} r \\ k-1 \end{pmatrix} \mathbb{E} \left[(\nu^i)^{r-k+1} \mid \mathbf{Z} \right].$$

Now, when q = k - 2, (23) becomes

$$0 = \bar{b}_r \binom{r}{k-2} \mathbb{E} \left[(\nu^i)^{r-k+2} \mid \mathbf{Z} \right]$$

+ $b_{k-1} \binom{k-1}{k-2} \mathbb{E} \left[(\nu^i)^{(k-1)-(k-2)} \mid \mathbf{Z} \right] + b_{k-2} \mathbb{E} \left[(\nu^i)^0 \mid \mathbf{Z} \right]$
$$\Rightarrow b_{k-2} = -b_{k-1} \binom{k-1}{k-2} \mathbb{E} \left[(\nu^i)^1 \mid \mathbf{Z} \right]$$

 $- \bar{b}_r \binom{r}{k-2} \mathbb{E} \left[(\nu^i)^{r-k+2} \mid \mathbf{Z} \right].$

Now, suppose b_{q+1}, \ldots, b_{k-1} are known and we want to find out what b_q is. We have to solve it from

$$0 = b_q \mathbb{E}\left[(\nu^i)^0 \mid \mathbf{Z}\right] + \bar{b}_r \begin{pmatrix} r \\ q \end{pmatrix} \mathbb{E}\left[(\nu^i)^{r-q} \mid \mathbf{Z}\right] + \sum_{u=q+1}^{k-1} b_u \begin{pmatrix} u \\ q \end{pmatrix} \mathbb{E}\left[(\nu^i)^{u-q} \mid \mathbf{Z}\right].$$

We can obtain b_q from the above equation, which gives

$$b_q = -\sum_{u=q+1}^{k-1} b_u \begin{pmatrix} u \\ q \end{pmatrix} \mathbb{E} \left[(\nu^i)^{u-q} \mid \mathbf{Z} \right]$$
$$- \bar{b}_r \begin{pmatrix} r \\ q \end{pmatrix} \mathbb{E} \left[(\nu^i)^{r-q} \mid \mathbf{Z} \right]$$
$$\Rightarrow b_q = -\sum_{u=1}^{k-1-q} b_{q+u} \begin{pmatrix} q+u \\ q \end{pmatrix} \mathbb{E} \left[(\nu^i)^u \mid \mathbf{Z} \right]$$
$$- \bar{b}_r \begin{pmatrix} r \\ q \end{pmatrix} \mathbb{E} \left[(\nu^i)^{r-q} \mid \mathbf{Z} \right].$$

The proof is completed.

REFERENCES

- J. L. Hill, "Bayesian nonparametric modeling for causal inference," Journal of Computational and Graphical Statistics, vol. 20, no. 1, pp. 217–240, 2011.
- [2] T. Berg, A. Fuster, and M. Puri, "Fintech lending," National Bureau of Economic Research, Tech. Rep., 2021.
- [3] A. Belloni, V. Chernozhukov, and C. Hansen, "Inference on treatment effects after selection among high-dimensional controls," *The Review of Economic Studies*, vol. 81, no. 2, pp. 608–650, 2014.
- [4] A. Bloniarz, H. Liu, C.-H. Zhang, J. S. Sekhon, and B. Yu, "Lasso adjustments of treatment effect estimates in randomized experiments," *Proceedings of the National Academy of Sciences*, vol. 113, no. 27, pp. 7383–7390, 2016.
- [5] S. Athey and G. Imbens, "Recursive partitioning for heterogeneous causal effects," *Proceedings of the National Academy of Sciences*, vol. 113, no. 27, pp. 7353–7360, 2016.
 [6] S. Wager and S. Athey, "Estimation and inference of heterogeneous
- [6] S. Wager and S. Athey, "Estimation and inference of heterogeneous treatment effects using random forests," *Journal of the American Statistical Association*, vol. 113, no. 523, pp. 1228–1242, 2018.
- [7] S. Athey, J. Tibshirani, S. Wager et al., "Generalized random forests," *The Annals of Statistics*, vol. 47, no. 2, pp. 1148–1178, 2019.
- [8] U. Shalit, F. D. Johansson, and D. Sontag, "Estimating individual treatment effect: generalization bounds and algorithms," in *Proceedings of the 34th International Conference on Machine Learning-Volume 70.* JMLR. org, 2017, pp. 3076–3085.
- [9] C. Shi, D. Blei, and V. Veitch, "Adapting neural networks for the estimation of treatment effects," in Advances in Neural Information Processing Systems, 2019, pp. 2503–2513.
- [10] C. Louizos, U. Shalit, J. M. Mooij, D. Sontag, R. Zemel, and M. Welling, "Causal effect inference with deep latent-variable models," in *Advances in Neural Information Processing Systems*, 2017, pp. 6446–6456.
- [11] S. Assaad, S. Zeng, C. Tao, S. Datta, N. Mehta, R. Henao, F. Li, and L. Carin, "Counterfactual representation learning with balancing weights," in *International Conference on Artificial Intelligence and Statistics*. PMLR, 2021, pp. 1972–1980.
- [12] L. Yao, S. Li, Y. Li, M. Huai, J. Gao, and A. Zhang, "Representation learning for treatment effect estimation from observational data," in Advances in Neural Information Processing Systems, 2018, pp. 2633–2643.
- [13] Y. Zhang, A. Bellot, and M. Schaar, "Learning overlapping representations for the estimation of individualized treatment effects," in *International Conference on Artificial Intelligence and Statistics*. PMLR, 2020, pp. 1005–1014.
- [14] J. Yoon, J. Jordon, and M. Van Der Schaar, "Ganite: Estimation of individualized treatment effects using generative adversarial nets," in *International Conference on Learning Representations*, 2018.
- [15] X. Du, L. Sun, W. Duivesteijn, A. Nikolaev, and M. Pechenizkiy, "Adversarial balancing-based representation learning for causal effect inference with observational data," *Data Mining and Knowl*edge Discovery, vol. 35, no. 4, pp. 1713–1738, 2021.
- [16] M. Taddy, M. Gardner, L. Chen, and D. Draper, "A nonparametric bayesian analysis of heterogenous treatment effects in digital experimentation," *Journal of Business & Economic Statistics*, vol. 34, no. 4, pp. 661–672, 2016.
- [17] A. M. Alaa and M. van der Schaar, "Bayesian inference of individualized treatment effects using multi-task gaussian processes," in *Advances in Neural Information Processing Systems*, 2017, pp. 3424– 3432.
- [18] K. Ray and B. Szabo, "Debiased bayesian inference for average treatment effects," in Advances in Neural Information Processing Systems, 2019, pp. 11 929–11 939.
- [19] L. Yao, Z. Chu, S. Li, Y. Li, J. Gao, and A. Zhang, "A survey on causal inference," ACM Trans. Knowl. Discov. Data, vol. 15, no. 5, may 2021. [Online]. Available: https://doi.org/10.1145/3444944
- [20] V. Chernozhukov, D. Chetverikov, M. Demirer, E. Duflo, C. Hansen, W. Newey, and J. Robins, "Double/debiased machine learning for treatment and structural parameters," 2018.
- [21] J. Neyman, "C (α) tests and their use," Sankhyā: The Indian Journal of Statistics, Series A, pp. 1–21, 1979.
 [22] V. Semenova, M. Goldman, V. Chernozhukov, and M. Taddy,
- [22] V. Semenova, M. Goldman, V. Chernozhukov, and M. Taddy, "Orthogonal ml for demand estimation: High dimensional causal inference in dynamic panels," *stat*, vol. 1050, p. 10, 2018.
- [23] M. C. Knaus, "Double machine learning based program evaluation under unconfoundedness," Institute of Labor Economics (IZA), Tech. Rep., 2020.

- [24] Y. Huang, C. H. Leung, X. Yan, Q. Wu, N. Peng, D. Wang, and Z. Huang, "The causal learning of retail delinquency," in *Proceedings of the AAAI Conference on Artificial Intelligence*, vol. 35, no. 1, 2021, pp. 204–212.
- [25] S. Klosin, "Automatic double machine learning for continuous treatment effects," arXiv preprint arXiv:2104.10334, 2021.
- [26] G. Lewis and V. Syrgkanis, "Double/debiased machine learning for dynamic treatment effects," Advances in Neural Information Processing Systems, vol. 34, pp. 22 695–22 707, 2021.
- [27] J.-e. Chen, C.-H. Huang, and J.-J. Tien, "Debiased/double machine learning for instrumental variable quantile regressions," *Econometrics*, vol. 9, no. 2, p. 15, 2021.
- [28] M. Oprescu, V. Syrgkanis, and Z. S. Wu, "Orthogonal random forest for causal inference," in *International Conference on Machine Learning*. PMLR, 2019, pp. 4932–4941.
- [29] L. Mackey, V. Syrgkanis, and I. Zadik, "Orthogonal machine learning: Power and limitations," in *International Conference on Machine Learning*. PMLR, 2018, pp. 3375–3383.
- [30] J. M. Robins, L. Li, R. Mukherjee, E. T. Tchetgen, A. van der Vaart et al., "Minimax estimation of a functional on a structured highdimensional model," *Annals of Statistics*, vol. 45, no. 5, pp. 1951– 1987, 2017.
- [31] J. Robins, L. Li, E. Tchetgen, A. van der Vaart et al., "Higher order influence functions and minimax estimation of nonlinear functionals," in *Probability and statistics: essays in honor of David A. Freedman.* Institute of Mathematical Statistics, 2008, pp. 335–421.
- [32] R. Mukherjee, W. K. Newey, and J. M. Robins, "Semiparametric efficient empirical higher order influence function estimators," arXiv preprint arXiv:1705.07577, 2017.
- [33] J. D. Kang and J. L. Schafer, "Demystifying double robustness: A comparison of alternative strategies for estimating a population mean from incomplete data," *Statistical science*, pp. 523–539, 2007.
- [34] A. van der Vaart, "Higher order tangent spaces and influence functions," *Statistical Science*, pp. 679–686, 2014.
- [35] F. Li, K. L. Morgan, and A. M. Zaslavsky, "Balancing covariates via propensity score weighting," *Journal of the American Statistical Association*, vol. 113, no. 521, pp. 390–400, 2018.
- [36] M. Busso, J. DiNardo, and J. McCrary, "New evidence on the finite sample properties of propensity score reweighting and matching estimators," *Review of Economics and Statistics*, vol. 96, no. 5, pp. 885–897, 2014.
- [37] P. C. Austin and E. A. Stuart, "Moving towards best practice when using inverse probability of treatment weighting (iptw) using the propensity score to estimate causal treatment effects in observational studies," *Statistics in medicine*, vol. 34, no. 28, pp. 3661–3679, 2015.
- [38] M. Dudík, J. Langford, and L. Li, "Doubly robust policy evaluation and learning," in Proceedings of the 28th International Conference on International Conference on Machine Learning, 2011, pp. 1097–1104.
- [39] J. M. Robins, A. Rotnitzky, and L. P. Zhao, "Estimation of regression coefficients when some regressors are not always observed," *Journal of the American statistical Association*, vol. 89, no. 427, pp. 846–866, 1994.
- [40] A. Rotnitzky, J. M. Robins, and D. O. Scharfstein, "Semiparametric regression for repeated outcomes with nonignorable nonresponse," *Journal of the american statistical association*, vol. 93, no. 444, pp. 1321–1339, 1998.
- [41] H. Bang and J. M. Robins, "Doubly robust estimation in missing data and causal inference models," *Biometrics*, vol. 61, no. 4, pp. 962–973, 2005.
- [42] A. Linden, S. D. Uysal, A. Ryan, and J. L. Adams, "Estimating causal effects for multivalued treatments: a comparison of approaches," *Statistics in Medicine*, vol. 35, no. 4, pp. 534–552, 2016.
- [43] R. K. Crump, V. J. Hotz, G. W. Imbens, and O. A. Mitnik, "Dealing with limited overlap in estimation of average treatment effects," *Biometrika*, vol. 96, no. 1, pp. 187–199, 2009.
- [44] D. B. Rubin, "Estimating causal effects of treatments in randomized and nonrandomized studies." *Journal of educational Psychology*, vol. 66, no. 5, p. 688, 1974.
- [45] —, "Causal inference using potential outcomes: Design, modeling, decisions," *Journal of the American Statistical Association*, vol. 100, no. 469, pp. 322–331, 2005.
- [46] G. W. Imbens, "The role of the propensity score in estimating doseresponse functions," *Biometrika*, vol. 87, no. 3, pp. 706–710, 2000.
- [47] C. Tu, W. Y. Koh, and S. Jiao, "Using generalized doubly robust estimator to estimate average treatment effects of multiple treat-

ments in observational studies," Journal of Statistical Computation and Simulation, vol. 83, no. 8, pp. 1518–1526, 2013.

[48] S. Athey, G. W. Imbens, J. Metzger, and E. Munro, "Using wasserstein generative adversarial networks for the design of monte carlo simulations," *Journal of Econometrics*, 2021.

Now we present the theoretical proofs of some theorems, propositions, and the consistency results given in the paper. Appendix A is in the main body of the paper.

APPENDIX B PROOF OF PROPOSITION 5

 $\forall \epsilon > 0$, we consider $\mathbb{P}\left\{ \left| \kappa_N^{i;CF} - \kappa_N^{i;F} \right| \ge \epsilon \right\}$. Indeed, we have

$$\mathbb{P}\left\{\left|\kappa_{N}^{i;CF}-\kappa_{N}^{i;F}\right| \geq \epsilon\right\} \leq \frac{\mathbb{E}\left[\left(\kappa_{N}^{i;CF}-\kappa_{N}^{i;F}\right)^{2}\right]}{\epsilon^{2}} \\ = \frac{\mathbb{E}\left[\left(\sum_{m \in \mathscr{I}^{c}} (\xi_{m}^{i;CF}-\xi_{m}^{i;F})A_{m}^{i}\right)^{2}\right]}{N^{2}\epsilon^{2}}.$$

Denoting $\xi_m^{i;CF} - \xi_m^{i;F}$ as Ξ_m^i , we have

$$\begin{split} & \mathbb{E}\left[\left(\sum_{m\in\mathscr{I}^{c}}\left(\xi_{m}^{i;CF}-\xi_{m}^{i;F}\right)A_{m}^{i}\right)^{2}\right]=\mathbb{E}\left[\left(\sum_{m\in\mathscr{I}^{c}}\Xi_{m}^{i}A_{m}^{i}\right)^{2}\right]\\ =& \mathbb{E}\left[\sum_{m,\bar{m}\in\mathscr{I}^{c}}\Xi_{m}^{i}A_{m}^{i}\Xi_{\bar{m}}^{i}A_{\bar{m}}^{i}\right]=\sum_{m=\bar{m}\in\mathscr{I}^{c}}\mathbb{E}\left[\Xi_{m}^{i}A_{m}^{i}\Xi_{\bar{m}}^{i}A_{\bar{m}}^{i}\right]\\ &+\sum_{\substack{m,\bar{m}\in\mathscr{I}^{c}\\m\neq\bar{m}}}\mathbb{E}\left[A_{m}^{i}A_{\bar{m}}^{i}\mathbb{E}\left[\Xi_{m}^{i}\Xi_{\bar{m}}^{i}\mid D,\mathbf{Z}\right]\right]\\ &=\sum_{\substack{m\in\mathscr{I}^{c}\\m\neq\bar{m}}}\mathbb{E}\left[(A_{m}^{i})^{2}\mathbb{E}\left[(\Xi_{m}^{i})^{2}\mid D,\mathbf{Z}\right]\right]\\ &+\sum_{\substack{m,\bar{m}\in\mathscr{I}^{c}\\m\neq\bar{m}}}\mathbb{E}\left[A_{m}^{i}A_{\bar{m}}^{i}\mathbb{E}\left[\Xi_{m}^{i}\mid D,\mathbf{Z}\right]\mathbb{E}\left[\Xi_{\bar{m}}^{i}\mid D,\mathbf{Z}\right]\right]\\ &=\sum_{m\in\mathscr{I}^{c}}\mathbb{E}\left[(A_{m}^{i})^{2}\mathbb{E}\left[(\Xi_{m}^{i})^{2}\mid\mathbf{Z}\right]\right]=2\sum_{m\in\mathscr{I}^{c}}\mathbb{E}\left[(A_{m}^{i})^{2}\mathbb{E}\left[(\xi_{m}^{i;F})^{2}\mid\mathbf{Z}\right]\\ &\leq 2N\mathbb{E}\left[(A^{i})^{2}\mathbb{E}\left[(\xi^{i;F})^{2}\mid\mathbf{Z}\right]\right]. \end{split}$$

The last equality follows from

$$\begin{split} & \mathbb{E}\left[(\Xi_m^i)^2 \mid \mathbf{Z} \right] = \mathbb{E}\left[(\xi_m^{i;CF} - \xi_m^{i;F})^2 \mid \mathbf{Z} \right] \\ = & \mathbb{E}\left[(\xi_m^{i;CF})^2 \mid \mathbf{Z} \right] - 2\mathbb{E}\left[\xi_m^{i;F} \xi_m^{i;CF} \mid \mathbf{Z} \right] + \mathbb{E}\left[(\xi_m^{i;F})^2 \mid \mathbf{Z} \right] \\ = & \mathbb{E}\left[(\xi_m^{i;CF})^2 \mid \mathbf{Z} \right] - 2\mathbb{E}\left[\xi_m^{i;F} \mid \mathbf{Z} \right] \mathbb{E}\left[\xi_m^{i;CF} \mid \mathbf{Z} \right] + \mathbb{E}\left[(\xi_m^{i;F})^2 \mid \mathbf{Z} \right] \\ = & \mathbb{E}\left[(\xi_m^{i;CF})^2 \mid \mathbf{Z} \right] + \mathbb{E}\left[(\xi_m^{i;F})^2 \mid \mathbf{Z} \right] = 2\mathbb{E}\left[(\xi_m^{i;F})^2 \mid \mathbf{Z} \right]. \end{split}$$

As a consequence, we have

$$\begin{split} \mathbb{P}\left\{ \left| \kappa_{N}^{i;CF} - \kappa_{N}^{i;F} \right| \geq \epsilon \right\} \leq \frac{2N\mathbb{E}\left[(A^{i})^{2}\mathbb{E}\left[(\xi^{i;F})^{2} \mid \mathbf{Z} \right] \right]}{N^{2}\epsilon^{2}} \\ = \frac{2\mathbb{E}\left[(A^{i})^{2}\mathbb{E}\left[(\xi^{i;F})^{2} \mid \mathbf{Z} \right] \right]}{N\epsilon^{2}} \to 0 \end{split}$$

when $N \to \infty$. As a result, we have $\kappa_N^{i;CF} - \kappa_N^{i;F} \xrightarrow{p} 0$. The proof is completed.

APPENDIX C **PROOF OF PROPOSITION 6**

First, we write

$$\kappa_{R,N}^{i;F} = \frac{1}{R} \sum_{u=1}^{R} \left[\frac{1}{N} \sum_{m \in \mathscr{I}^c} \xi_{m,u}^{i;F} A_m^i \right] = \frac{1}{N} \sum_{m \in \mathscr{I}^c} \left(\frac{1}{R} \sum_{u=1}^{R} \xi_{m,u}^{i;F} \right) A_m^i = \frac{1}{N} \sum_{m \in \mathscr{I}^c} \mathscr{E}_m^i A_m^i.$$

 $\forall \epsilon > 0$, we have

$$\mathbb{P}\left\{ \left| \kappa_{N}^{i;F} - \kappa_{R,N}^{i;F} \right| \ge \epsilon \right\} \le \frac{\mathbb{E}\left[\left(\frac{1}{N} \sum_{m \in \mathscr{I}^{c}} \left[\mathscr{E}_{m}^{i} - \xi_{m}^{i;F} \right] A_{m}^{i} \right)^{2} \right]}{\epsilon^{2}}.$$

We simplify the numerator term. Note that

$$\begin{split} & \mathbb{E}\left[\left(\frac{1}{N}\sum_{m\in\mathscr{I}^{c}}\left[\mathscr{E}_{m}^{i}-\xi_{m}^{i;F}\right]A_{m}^{i}\right)^{2}\right] = \frac{1}{N^{2}}\sum_{m,\bar{m}\in\mathscr{I}^{c}}\mathbb{E}\left[\left(\mathscr{E}_{m}^{i}-\xi_{m}^{i;F}\right)\left(\mathscr{E}_{\bar{m}}^{i}-\xi_{\bar{m}}^{i;F}\right)A_{\bar{m}}^{i}A_{m}^{i}\right] \\ &= \frac{1}{N^{2}}\sum_{m\in\mathscr{I}^{c}}\mathbb{E}\left[\left(\mathscr{E}_{m}^{i}-\xi_{m}^{i;F}\right)^{2}\left(A_{m}^{i}\right)^{2}\right] + \frac{1}{N^{2}}\sum_{\substack{m,\bar{m}\in\mathscr{I}^{c}\\m\neq\bar{m}}}\mathbb{E}\left[\left(\mathscr{E}_{m}^{i}-\xi_{m}^{i;F}\right)\left(\mathscr{E}_{\bar{m}}^{i}-\xi_{\bar{m}}^{i;F}\right)A_{\bar{m}}^{i}A_{m}^{i}\right] \\ &= \frac{1}{N^{2}}\sum_{m\in\mathscr{I}^{c}}\mathbb{E}\left[\left(A_{m}^{i}\right)^{2}\mathbb{E}\left[\left(\mathscr{E}_{m}^{i}-\xi_{m}^{i;F}\right)^{2}\mid D,\mathbf{Z}\right]\right] + \frac{1}{N^{2}}\sum_{\substack{m,\bar{m}\in\mathscr{I}^{c}\\m\neq\bar{m}}}\mathbb{E}\left[A_{\bar{m}}^{i}A_{m}^{i}\mathbb{E}\left[\left(\mathscr{E}_{m}^{i}-\xi_{\bar{m}}^{i;F}\right)\mid D,\mathbf{Z}\right]\right] \\ &= \frac{1}{N^{2}}\sum_{m\in\mathscr{I}^{c}}\mathbb{E}\left[\left(A_{m}^{i}\right)^{2}\mathbb{E}\left[\left(\mathscr{E}_{m}^{i}-\xi_{m}^{i;F}\right)^{2}\mid \mathbf{Z}\right]\right] + \frac{1}{N^{2}}\sum_{\substack{m,\bar{m}\in\mathscr{I}^{c}\\m\neq\bar{m}}}\mathbb{E}\left[A_{\bar{m}}^{i}A_{m}^{i}\mathbb{E}\left[\left(\mathscr{E}_{m}^{i}-\xi_{m}^{i;F}\right)\mid \mathbf{Z}\right]\mathbb{E}\left[\left(\mathscr{E}_{\bar{m}}^{i}-\xi_{\bar{m}}^{i;F}\right)\mid \mathbf{Z}\right]\right] \\ &= \frac{1}{N^{2}}\sum_{m\in\mathscr{I}^{c}}\mathbb{E}\left[\left(A_{m}^{i}\right)^{2}\mathbb{E}\left[\left(\mathscr{E}_{m}^{i}-\xi_{m}^{i;F}\right)^{2}\mid \mathbf{Z}\right]\right] . \end{split}$$

The last equality in the above derivation follows from the fact that, conditioning on \mathbf{Z} , $\xi_{m,u}^{i;F}$ are i.i.d. of $\xi_m^{i;F}$ for any $u \in \{1, 2, \dots, R\}$. Indeed, we have $\mathbb{E}\left[\xi_{m,u}^{i;F} \mid \mathbf{Z}\right] = \mathbb{E}\left[\xi_m^{i;F} \mid \mathbf{Z}\right]$ for any m and $u \in \{1, 2, \dots, R\}$. Consequently, we have $\mathbb{E}\left[\left(\mathscr{E}_m^i - \xi_m^{i;F}\right) \mid \mathbf{Z}\right] = 0$.

In addition, we simplify the quantity $\mathbb{E}\left[\left(\mathscr{E}_{m}^{i}-\xi_{m}^{i;F}\right)^{2} \mid \mathbf{Z}\right]$. Note that $\mathscr{E}_{m}^{i}-\xi_{m}^{i;F}=\frac{1}{R}\sum_{u=1}^{R}[\xi_{m,u}^{i;F}-\xi_{m}^{i;F}]$. We therefore have

$$\begin{split} & \mathbb{E}\left[\left(\sum_{u=1}^{R}\left[\xi_{m,u}^{i;F}-\xi_{m}^{i;F}\right]\right)^{2}\mid\mathbf{Z}\right] = \sum_{u,\bar{u}=1}^{R}\mathbb{E}\left[\left(\xi_{m,u}^{i;F}-\xi_{m}^{i;F}\right)\left(\xi_{m,\bar{u}}^{i;F}-\xi_{m}^{i;F}\right)\mid\mathbf{Z}\right] \\ &= \sum_{u,\bar{u}=1}^{R}\left\{\mathbb{E}\left[\xi_{m,u}^{i;F}\xi_{m,\bar{u}}^{i;F}\mid\mathbf{Z}\right] - \mathbb{E}\left[\xi_{m,u}^{i;F}\xi_{m}^{i;F}\mid\mathbf{Z}\right] - \mathbb{E}\left[\xi_{m}^{i;F}\xi_{m,\bar{u}}^{i;F}\mid\mathbf{Z}\right] + \mathbb{E}\left[\xi_{m}^{i;F}\xi_{m}^{i;F}\mid\mathbf{Z}\right]\right\} \\ &= \sum_{u=1}^{R}\mathbb{E}\left[\left(\xi_{m,u}^{i;F}\right)^{2}\mid\mathbf{Z}\right] - 2R\sum_{u=1}^{R}\mathbb{E}\left[\xi_{m,u}^{i;F}\xi_{m}^{i;F}\mid\mathbf{Z}\right] + R^{2}\mathbb{E}\left[\left(\xi_{m}^{i;F}\right)^{2}\mid\mathbf{Z}\right] + \sum_{\substack{u,\bar{u}=1\\u\neq\bar{u}}}^{R}\mathbb{E}\left[\xi_{m,u}^{i;F}\xi_{m,\bar{u}}^{i;F}\mid\mathbf{Z}\right] \\ &= \left[R^{2} + R\right]\mathbb{E}\left[\left(\xi_{m}^{i;F}\right)^{2}\mid\mathbf{Z}\right]. \end{split}$$

We justify the last equality. The last equality follows from the fact that, conditioning on \mathbf{Z} , $\xi_{m,u}^{i;F}$ are i.i.d. of $\xi_m^{i;F}$ and $\xi_{m,u}^{i;F}$ are i.i.d. of $\xi_{m,\bar{u}}^{i;F}$ for any $u, \bar{u} \in \{1, 2, \dots, R\}$. Indeed, under the given fact, we have

$$\mathbb{E}\left[\xi_{m,u}^{i;F}\xi_{m}^{i;F} \mid \mathbf{Z}\right] = \mathbb{E}\left[\xi_{m,u}^{i;F} \mid \mathbf{Z}\right] \mathbb{E}\left[\xi_{m}^{i;F} \mid \mathbf{Z}\right]$$
$$= \mathbb{E}\left[\mathbb{E}\left[\xi_{m,u}^{i;F} \mid D, \mathbf{Z}\right] \mid \mathbf{Z}\right] \mathbb{E}\left[\mathbb{E}\left[\xi_{m}^{i;F} \mid D, \mathbf{Z}\right] \mid \mathbf{Z}\right] = 0$$

and

$$\mathbb{E}\left[\xi_{m,u}^{i;F}\xi_{m,\bar{u}}^{i;F} \mid \mathbf{Z}\right] = \mathbb{E}\left[\xi_{m,u}^{i;F} \mid \mathbf{Z}\right] \mathbb{E}\left[\xi_{m,\bar{u}}^{i;F} \mid \mathbf{Z}\right] \qquad (u \neq \bar{u})$$
$$= \mathbb{E}\left[\mathbb{E}\left[\xi_{m,u}^{i;F} \mid D, \mathbf{Z}\right] \mid \mathbf{Z}\right] \mathbb{E}\left[\mathbb{E}\left[\xi_{m,\bar{u}}^{i;F} \mid D, \mathbf{Z}\right] \mid \mathbf{Z}\right] = 0.$$

Consequently, we have

=

$$\mathbb{E}\left[\left(\mathscr{E}_m^i - \xi_m^{i;F}\right)^2 \mid \mathbf{Z}\right] = \left(1 + \frac{1}{R}\right) \mathbb{E}\left[\left(\xi_m^{i;F}\right)^2 \mid \mathbf{Z}\right].$$

Thus, we have

$$\mathbb{P}\left\{\left|\kappa_{N}^{i;F}-\kappa_{R,N}^{i;F}\right| \geq \epsilon\right\} \leq \frac{\frac{1}{N^{2}}\sum_{m\in\mathscr{I}^{c}}\mathbb{E}\left[\left(A_{m}^{i}\right)^{2}\left(1+\frac{1}{R}\right)\mathbb{E}\left[\left(\xi_{m}^{i;F}\right)^{2}\mid\mathbf{Z}\right]\right]}{\epsilon^{2}} \leq \frac{\left(1+\frac{1}{R}\right)\mathbb{E}\left[\left(A^{i}\right)^{2}\mathbb{E}\left[\left(\xi^{i;F}\right)^{2}\mid\mathbf{Z}\right]\right]}{N\epsilon^{2}}.$$
(24)

We notice that no matter we set $R \to \infty$ followed by $N \to \infty$, or we fix R but let $N \to \infty$, we see that $\mathbb{P}\left\{\left|\kappa_N^{i;F} - \kappa_{R,N}^{i;F}\right| \ge \epsilon\right\} \to 0$. The proof is completed.

APPENDIX D PROOF OF THE CONSISTENCY OF $\hat{ heta}_N^i$

 $\forall \epsilon > 0$, we have

$$\mathbb{P}_{\hat{\rho}}\left\{ \left| \hat{\theta}_{N}^{i} - \theta^{i} \right| \geq \epsilon \right\} = \mathbb{P}_{\hat{\rho}}\left\{ \left| \hat{\theta}_{N}^{i} - \hat{\theta}_{N}^{i} + \hat{\theta}_{N}^{i} - \theta^{i} \right| \geq \epsilon \right\}$$

$$\leq \mathbb{P}_{\hat{\rho}}\left\{ \left| \hat{\theta}_{N}^{i} - \hat{\theta}_{N}^{i} \right| \geq \frac{\epsilon}{2} \right\} + \mathbb{P}_{\hat{\rho}}\left\{ \left| \hat{\theta}_{N}^{i} - \theta^{i} \right| \geq \frac{\epsilon}{2} \right\}.$$

Since $\left(\xi^{i;F} \stackrel{d}{=} \xi^{i;CF}\right) \mid \mathbf{Z}$ and $\left(\hat{\xi}^{i;F} \stackrel{d}{=} \hat{\xi}^{i;CF}\right) \mid \mathbf{Z}$, we have $\hat{\theta}_{N}^{i} \stackrel{d}{=} \hat{\theta}_{N}^{i}$ by Lemma 4. Moreover, we know that $\mathbb{P}_{\hat{\rho}}\left\{ \begin{vmatrix} \hat{\theta}_{N}^{i} - \theta^{i} \\ \hat{\theta}_{N}^{i} - \theta^{i} \end{vmatrix} \geq \frac{\epsilon}{2} \right\} \xrightarrow{p} 0 \text{ under the assumptions given in [29]. Together with the fact that <math>\hat{\theta}_{N}^{i} \stackrel{d}{=} \hat{\theta}_{N}^{i}$, we have $\mathbb{P}_{\hat{\rho}}\left\{ \begin{vmatrix} \hat{\theta}_{N}^{i} - \theta^{i} \\ \hat{\theta}_{N}^{i} - \theta^{i} \end{vmatrix} \geq \frac{\epsilon}{2} \right\} \xrightarrow{p} 0$ by Lemma 3. We turn to consider the quantity $\mathbb{P}_{\hat{\rho}}\left\{ \left| \hat{\theta}_{N}^{i} - \hat{\theta}_{N}^{i} \right| \geq \frac{\epsilon}{2} \right\}$, and we aim to show that $\mathbb{P}_{\hat{\rho}}\left\{ \left| \hat{\theta}_{N}^{i} - \hat{\theta}_{N}^{i} \right| \geq \frac{\epsilon}{2} \right\} \xrightarrow{p} 0$. Notice that

$$\mathbb{P}_{\hat{\rho}}\left\{\left|\hat{\theta}_{N}^{i}-\hat{\theta}_{N}^{i}\right|\geq\frac{\epsilon}{2}\right\} = \mathbb{P}_{\hat{\rho}}\left\{\left|\hat{\kappa}_{R,N}^{i;F}-\hat{\kappa}_{N}^{i;F}\right|\geq\frac{\epsilon}{2}\right\} \\
\leq \underbrace{\mathbb{P}_{\hat{\rho}}\left\{\left|\hat{\kappa}_{R,N}^{i;F}-\kappa_{R,N}^{i;F}\right|\geq\frac{\epsilon}{8}\right\}}_{(a)} + \underbrace{\mathbb{P}_{\hat{\rho}}\left\{\left|\kappa_{R,N}^{i;F}-\kappa_{N}^{i;F}\right|\geq\frac{\epsilon}{8}\right\}}_{(b)} \\
+ \underbrace{\mathbb{P}_{\hat{\rho}}\left\{\left|\kappa_{N}^{i;F}-\kappa_{N}^{i;CF}\right|\geq\frac{\epsilon}{8}\right\}}_{(c)} + \underbrace{\mathbb{P}_{\hat{\rho}}\left\{\left|\kappa_{N}^{i;CF}-\hat{\kappa}_{N}^{i;F}\right|\geq\frac{\epsilon}{8}\right\}}_{(d)}.$$
(25)

Note that $\left|\kappa_{R,N}^{i;F} - \kappa_{N}^{i;F}\right|$ and $\left|\kappa_{N}^{i;F} - \kappa_{N}^{i;CF}\right|$ do not incorporate any terms related to the estimated $\hat{\rho}$. From Proposition 5 and Proposition 6, we conclude that (25b) and (25c) converge to 0 in probability respectively. It remains to show the convergence of (25a) and (25d). Consider (25d) first. Since

$$\begin{split} & \left| \kappa_N^{i;CF} - \hat{\kappa}_N^{i;F} \right| = \left| \frac{1}{N} \sum_{m \in \mathscr{I}^c} \xi_m^{i;CF} A_m^i - \frac{1}{N} \sum_{m \in \mathscr{I}^c} \hat{\xi}_m^{i;F} \hat{A}_m^i \right| \\ \leq \underbrace{\left| \frac{1}{N} \sum_{m \in \mathscr{I}^c} (\xi_m^{i;CF} A_m^i - \xi_m^{i;F} A_m^i) \right|}_{\Gamma_1} \\ & + \underbrace{\left| \frac{1}{N} \sum_{m \in \mathscr{I}^c} (\xi_m^{i;F} A_m^i - \hat{\xi}_m^{i;F} A_m^i) \right|}_{\Gamma_2} + \underbrace{\left| \frac{1}{N} \sum_{m \in \mathscr{I}^c} \hat{\xi}_m^{i;F} (A_m^i - \hat{A}_m^i) \right|}_{\Gamma_3}, \end{split}$$

(25d) is bounded above by

$$\underbrace{\mathbb{P}_{\hat{\rho}}\left\{\Gamma_{1} \geq \frac{\epsilon}{24}\right\}}_{(a)} + \underbrace{\mathbb{P}_{\hat{\rho}}\left\{\Gamma_{2} \geq \frac{\epsilon}{24}\right\}}_{(b)} + \underbrace{\mathbb{P}_{\hat{\rho}}\left\{\Gamma_{3} \geq \frac{\epsilon}{24}\right\}}_{(c)}.$$
(26)

(26a) converges to 0 in probability due to Proposition 5. We study the quantities (26b) and (26c).

(26b) can be further bounded. If N^c is the size of \mathscr{I}^c , then we have

~

$$\Gamma_{2} = \left| \frac{1}{N} \sum_{m \in \mathscr{I}^{c}} (\xi_{m}^{i;F} A_{m}^{i} - \hat{\xi}_{m}^{i;F} A_{m}^{i}) \right| \leq \underbrace{\left| \frac{1}{N} \sum_{m \in \mathscr{I}^{c}} \xi_{m}^{i;F} A_{m}^{i} - \frac{N^{c}}{N} \mathbb{E}_{\hat{\rho}} \left[\xi^{i;F} A^{i} \right] \right|}_{\Gamma_{2;1}} + \underbrace{\left| \frac{N^{c}}{N} \mathbb{E}_{\hat{\rho}} \left[\xi^{i;F} A^{i} \right] - \frac{N^{c}}{N} \mathbb{E}_{\hat{\rho}} \left[\hat{\xi}^{i;F} A^{i} \right] \right|}_{\Gamma_{2;2}} + \underbrace{\left| \frac{N^{c}}{N} \mathbb{E}_{\hat{\rho}} \left[\hat{\xi}^{i;F} A^{i} \right] - \frac{1}{N} \sum_{m \in \mathscr{I}^{c}} \hat{\xi}_{m}^{i;F} A_{m}^{i} \right|}_{\Gamma_{2;3}} \right|}_{\Gamma_{2;3}}$$

We see that (26b) can be further bounded by

$$\underbrace{\mathbb{P}_{\hat{\rho}}\left\{\Gamma_{2;1} \geq \frac{\epsilon}{72}\right\}}_{(a)} + \underbrace{\mathbb{P}_{\hat{\rho}}\left\{\Gamma_{2;2} \geq \frac{\epsilon}{72}\right\}}_{(b)} + \underbrace{\mathbb{P}_{\hat{\rho}}\left\{\Gamma_{2;3} \geq \frac{\epsilon}{72}\right\}}_{(c)}.$$
(27)

We investigate if (27a), (27b), and (27c) converge to 0 in probability. We consider (27a) first. Recall the assumptions that
$$\begin{aligned} & (\xi^{i;F} \perp D) \mid \mathbf{Z}, \left(\xi^{i;F} \stackrel{d}{=} \xi^{i;CF}\right) \mid \mathbf{Z}, \text{ and } (\xi^{i;CF} \perp D) \mid \mathbf{Z}, \text{ we have } \frac{1}{N} \sum_{m \in \mathscr{I}^c} \xi^{i;F}_m A^i_m \stackrel{d}{=} \frac{1}{N} \sum_{m \in \mathscr{I}^c} \xi^{i;CF}_m A^i_m \text{ by Lemma 4. Since} \\ & \Gamma_{2;1} = \frac{N^c}{N} \left| \frac{1}{N^c} \sum_{m \in \mathscr{I}^c} \xi^{i;F}_m A^i_m - \mathbb{E}_{\hat{\rho}} \left[\xi^{i;F} A^i \right] \right|, \text{ we have} \end{aligned}$$

$$\begin{aligned} & \mathbb{P}_{\hat{\rho}} \left\{ \Gamma_{2;1} \geq \frac{\epsilon}{72} \right\} = \mathbb{P}_{\hat{\rho}} \left\{ \left| \frac{1}{N^c} \sum_{m \in \mathscr{I}^c} \xi^{i;F}_m A^i_m - \mathbb{E}_{\hat{\rho}} \left[\xi^{i;F} A^i \right] \right| \geq \frac{\epsilon}{72} \cdot \frac{N}{N^c} \right\} \end{aligned}$$

$$\leq \mathbb{P}_{\hat{\rho}} \left\{ \left| \frac{1}{N^c} \sum_{m \in \mathscr{I}^c} \xi^{i;F}_m A^i_m - \mathbb{E}_{\hat{\rho}} \left[\xi^{i;F} A^i \right] \right| \geq \frac{\epsilon}{72} \right\} \leq \frac{\mathbb{E}_{\hat{\rho}} \left[\left| \frac{1}{N^c} \sum_{m \in \mathscr{I}^c} \xi^{i;F}_m A^i_m - \mathbb{E}_{\hat{\rho}} \left[\xi^{i;F} A^i \right] \right|^2 \right]}{\left(\frac{\epsilon}{72}\right)^2}. \end{aligned}$$

Consider the numerator term, note that it equals

$$\frac{1}{(N^{c})^{2}} \sum_{m \in \mathscr{I}^{c}} \mathbb{E}_{\hat{\rho}} \left[\left| \xi_{m}^{i;F} A_{m}^{i} - \mathbb{E}_{\hat{\rho}} \left[\xi^{i;F} A^{i} \right] \right|^{2} \right] + \frac{1}{(N^{c})^{2}} \sum_{\substack{m,\bar{m} \in \mathscr{I}^{c} \\ m \neq \bar{m}}} \mathbb{E}_{\hat{\rho}} \left[(\xi_{m}^{i;F} A_{m}^{i} - \mathbb{E}_{\hat{\rho}} [\xi^{i;F} A^{i}]) (\xi_{\bar{m}}^{i;F} A_{\bar{m}}^{i} - \mathbb{E}_{\hat{\rho}} [\xi^{i;F} A^{i}]) \right] \\
= \frac{1}{(N^{c})^{2}} \sum_{m \in \mathscr{I}^{c}} \mathbb{E}_{\hat{\rho}} \left[\left(A_{m}^{i} \right)^{2} \mathbb{E}_{\hat{\rho}} \left[\left(\xi_{m}^{i;F} \right)^{2} \mid D, \mathbf{Z} \right] \right] + \frac{1}{(N^{c})^{2}} \sum_{\substack{m,\bar{m} \in \mathscr{I}^{c} \\ m \neq \bar{m}}} \mathbb{E}_{\hat{\rho}} \left[A_{m}^{i} A_{\bar{m}}^{i} \mathbb{E}_{\hat{\rho}} \left[\xi_{m}^{i;F} \mid D, \mathbf{Z} \right] \mathbb{E}_{\hat{\rho}} \left[\xi_{\bar{m}}^{i;F} \mid D, \mathbf{Z} \right] \right] \\
= \frac{1}{(N^{c})^{2}} \sum_{m \in \mathscr{I}^{c}} \mathbb{E}_{\hat{\rho}} \left[\left(A_{m}^{i} \right)^{2} \mathbb{E}_{\hat{\rho}} \left[\left(\xi_{m}^{i;F} \right)^{2} \mid \mathbf{Z} \right] \right] = \frac{1}{N^{c}} \mathbb{E}_{\hat{\rho}} \left[\left(A^{i} \right)^{2} \mathbb{E}_{\hat{\rho}} \left[\left(\xi^{i;F} \right)^{2} \mid \mathbf{Z} \right] \right].$$

Since A^i and $\xi^{i;F}$ do not include the estimated nuisance parameters, $\mathbb{E}_{\hat{\rho}}\left[\left(A^i\right)^2 \mathbb{E}_{\hat{\rho}}\left[\left(\xi^{i;F}\right)^2 \mid \mathbf{Z}\right]\right]$ is a constant. Moreover, note that $N^c \to \infty$ when $N \to \infty$, we have

$$\mathbb{P}_{\hat{\rho}}\left\{\Gamma_{2;1} \geq \frac{\epsilon}{72}\right\} \leq \frac{72^2 \mathbb{E}_{\hat{\rho}}\left[\left(A^i\right)^2 \mathbb{E}_{\hat{\rho}}\left[\left(\xi^{i;F}\right)^2 \mid \mathbf{Z}\right]\right]}{\epsilon^2 N^c} \xrightarrow{p} 0.$$

Now, we consider (27b). Indeed, we have

$$\begin{aligned} \mathbb{P}_{\hat{\rho}}\left\{\Gamma_{2;2} \geq \frac{\epsilon}{72}\right\} &= \mathbb{P}_{\hat{\rho}}\left\{\left|\mathbb{E}_{\hat{\rho}}\left[\xi^{i;F}A^{i}\right] - \mathbb{E}_{\hat{\rho}}\left[\hat{\xi}^{i;F}A^{i}\right]\right| \geq \frac{\epsilon}{72} \cdot \frac{N}{N^{c}}\right\} \\ \leq \mathbb{P}_{\hat{\rho}}\left\{\left|\mathbb{E}_{\hat{\rho}}\left[(\xi^{i;F} - \hat{\xi}^{i;F})A^{i}\right]\right| \geq \frac{\epsilon}{72}\right\} \leq \frac{72^{2}\left\{\mathbb{E}_{\hat{\rho}}\left[(\xi^{i;F} - \hat{\xi}^{i;F})A^{i}\right]\right\}^{2}}{\epsilon^{2}} \\ \leq \frac{72^{2}\left\{\mathbb{E}_{\hat{\rho}}\left[(\xi^{i;F} - \hat{\xi}^{i;F})^{4q}\right]\right\}^{\frac{1}{2q}}\left\{\mathbb{E}_{\hat{\rho}}\left[(A^{i})^{\frac{4q}{4q-1}}\right]\right\}^{2-\frac{1}{2q}}}{\epsilon^{2}} \xrightarrow{P} 0. \end{aligned}$$

Here, the last inequality follows from the Hölders inequality, and thereby the convergence holds $\forall q \in \{1, 2, ..., k\}$ according to Assumption 1.5 of [29]. Finally, we consider (27c). We can rewrite $\Gamma_{2;3}$ as

$$\Gamma_{2;3} = \frac{N^c}{N} \left| \mathbb{E}_{\hat{\rho}} \left[\hat{\xi}^{i;F} A^i \right] - \frac{1}{N^c} \sum_{m \in \mathscr{I}^c} \hat{\xi}^{i;F}_m A^i_m \right|.$$

$$\begin{split} & \mathbb{P}_{\hat{\rho}}\left\{\Gamma_{2;3} \geq \frac{\epsilon}{72}\right\} \leq \mathbb{P}_{\hat{\rho}}\left\{\left|\mathbb{E}_{\hat{\rho}}\left[\hat{\xi}^{i;F}A^{i}\right] - \frac{1}{N^{c}}\sum_{m \in \mathscr{I}^{c}}\hat{\xi}^{i;F}_{m}A^{i}_{m}\right| \geq \frac{\epsilon}{72}\right\} \\ & \leq \frac{72^{2} \mathbb{E}_{\hat{\rho}}\left[\left\{\sum_{m \in \mathscr{I}^{c}}\left(\mathbb{E}_{\hat{\rho}}\left[\hat{\xi}^{i;F}A^{i}\right] - \hat{\xi}^{i;F}_{m}A^{i}_{m}\right)\right\}^{2}\right]}{\epsilon^{2}\left(N^{c}\right)^{2}} \\ & = \frac{72^{2} \sum_{m \in \mathscr{I}^{c}}\mathbb{E}_{\hat{\rho}}\left[\left(\mathbb{E}_{\hat{\rho}}\left[\hat{\xi}^{i;F}A^{i}\right] - \hat{\xi}^{i;F}_{m}A^{i}_{m}\right)^{2}\right]}{\epsilon^{2}\left(N^{c}\right)^{2}} \\ & + \frac{72^{2} \sum_{m,\bar{m} \in \mathscr{I}^{c}}\mathbb{E}_{\hat{\rho}}[\left(\hat{\xi}^{i;F}-\xi^{i;F}\right)A^{i}_{m}]\mathbb{E}_{\hat{\rho}}[\left(\hat{\xi}^{i;F}-\xi^{i;F}\right)A^{i}_{\bar{m}}]}{\epsilon^{2}\left(N^{c}\right)^{2}} \\ & + \frac{72^{2} \sum_{\substack{m,\bar{m} \in \mathscr{I}^{c}\\m \neq \bar{m}}}\left\{\mathbb{E}_{\hat{\rho}}\left[\left(\hat{\xi}^{i;F}-\xi^{i;F}\right)A^{i}_{m}\right]\mathbb{E}_{\hat{\rho}}[\left(\hat{\xi}^{i;F}-\xi^{i;F}\right)A^{i}]\right\}^{2}}{\epsilon^{2}\left(N^{c}\right)^{2}} \\ & + \frac{72^{2} \sum_{\substack{m,\bar{m} \in \mathscr{I}^{c}\\m \neq \bar{m}}}\left\{\mathbb{E}_{\hat{\rho}}\left[\left(\hat{\xi}^{i;F}-\xi^{i;F}\right)A^{i}\right]\right\}^{2}}{\epsilon^{2}\left(N^{c}\right)^{2}}. \end{split}$$

Using Assumption 1.5 of [29], we can conclude that $\mathbb{P}_{\hat{\rho}}\left\{\Gamma_{2;3} \geq \frac{\epsilon}{72}\right\} \xrightarrow{p} 0$. Next, we come to bound (26c). Since N^c is the size of \mathscr{I}^c and

$$\begin{split} \Gamma_{3} &= \left| \frac{1}{N} \sum_{m \in \mathscr{I}^{c}} \hat{\xi}_{m}^{i;F} A_{m}^{i} - \frac{1}{N} \sum_{m \in \mathscr{I}^{c}} \hat{\xi}_{m}^{i;F} \hat{A}_{m}^{i} \right| \leq \left| \frac{1}{N} \sum_{m \in \mathscr{I}^{c}} \hat{\xi}_{m}^{i;F} A_{m}^{i} - \frac{N^{c}}{N} \mathbb{E}_{\hat{\rho}} \left[\hat{\xi}^{i;F} A^{i} \right] \right| \\ &+ \left| \frac{N^{c}}{N} \mathbb{E}_{\hat{\rho}} \left[\hat{\xi}^{i;F} A^{i} \right] - \frac{N^{c}}{N} \mathbb{E}_{\hat{\rho}} \left[\hat{\xi}^{i;F} \hat{A}^{i} \right] \right| + \left| \frac{N^{c}}{N} \mathbb{E}_{\hat{\rho}} \left[\hat{\xi}^{i;F} \hat{A}^{i} \right] - \frac{1}{N} \sum_{m \in \mathscr{I}^{c}} \hat{\xi}_{m}^{i;F} \hat{A}_{m}^{i} \\ &= \frac{N^{c}}{N} \underbrace{ \left| \frac{1}{N^{c}} \sum_{m \in \mathscr{I}^{c}} \hat{\xi}_{m}^{i;F} A_{m}^{i} - \mathbb{E}_{\hat{\rho}} \left[\hat{\xi}^{i;F} A^{i} \right] \right|}_{\Gamma_{3;1}} + \frac{N^{c}}{N} \underbrace{ \left| \mathbb{E}_{\hat{\rho}} \left[\hat{\xi}^{i;F} A^{i} \right] - \mathbb{E}_{\hat{\rho}} \left[\hat{\xi}^{i;F} \hat{A}^{i} \right] \right|}_{\Gamma_{3;2}} \\ &+ \frac{N^{c}}{N} \underbrace{ \left| \mathbb{E}_{\hat{\rho}} \left[\hat{\xi}^{i;F} \hat{A}^{i} \right] - \frac{1}{N^{c}} \sum_{m \in \mathscr{I}^{c}} \hat{\xi}_{m}^{i;F} \hat{A}_{m}^{i} \right|}_{\Gamma_{3;3}} , \end{split}$$

we see that (26c) can be further bounded by

$$\underbrace{\mathbb{P}_{\hat{\rho}}\left\{\Gamma_{3;1} \geq \frac{\epsilon}{72}\right\}}_{(a)} + \underbrace{\mathbb{P}_{\hat{\rho}}\left\{\Gamma_{3;2} \geq \frac{\epsilon}{72}\right\}}_{(b)} + \underbrace{\mathbb{P}_{\hat{\rho}}\left\{\Gamma_{3;3} \geq \frac{\epsilon}{72}\right\}}_{(c)}.$$
(28)

Similarly, we can prove that (28a), (28b), and (28c) converge to 0 in probability when $N \to \infty$ using the arguments in proving that (27a), (27b), and (27c) converge to 0. As a result, the quantity (25d) converges to 0 in probability when $N \to \infty$.

Lastly, we turn to consider the quantity (25a). In fact, we have

$$\mathbb{P}_{\hat{\rho}}\left\{\left|\hat{\kappa}_{R,N}^{i;F} - \kappa_{R,N}^{i;F}\right| \geq \frac{\epsilon}{8}\right\} \\
\leq \mathbb{P}_{\hat{\rho}}\left\{\left|\frac{1}{N}\sum_{m \in \mathscr{I}^{c}} \frac{1}{R}\sum_{u=1}^{R} \hat{\xi}_{m,u}^{i;F}(\hat{A}_{m}^{i} - A_{m}^{i})\right| \geq \frac{\epsilon}{16}\right\}$$
(29a)

$$+ \mathbb{P}_{\hat{\rho}} \left\{ \left| \frac{1}{N} \sum_{m \in \mathscr{I}^c} A^i_m \frac{1}{R} \sum_{u=1}^R \left(\hat{\xi}^{i;F}_{m,u} - \xi^{i;F}_{m,u} \right) \right| \ge \frac{\epsilon}{16} \right\}.$$

$$(29b)$$

We can argue that (29a) converges to 0 in probability as $N \to \infty$ using similar arguments when we prove that (26c) converges to 0 in probability. Simultaneously, we can argue (29b) converges to 0 in probability as $N \to \infty$ using similar

ROBUST ORTHOGONAL MACHINE LEARNING OF TREATMENT EFFECTS

arguments when we prove that (26b) converges to 0 in probability. Consequently, we have $\hat{\kappa}_{R,N}^{i;F} - \kappa_{R,N}^{i;F}$ converges to 0 in probability.

The proof is completed.