Work Fluctuations in the Active Ornstein-Uhlenbeck Particle model

Massimiliano Semeraro^{1*}, Antonio Suma¹, Isabella Petrelli¹, Francesco Cagnetta² and Giuseppe Gonnella¹

¹Dipartimento di Fisica, Università degli Studi di Bari, and INFN, Sezione di Bari, via Amendola 173, 70126 Bari, Italy

²Institute of Physics, École Polytechnique Fédérale de Lausanne (EPFL) CH-1015 Lausanne, Switzerland

E-mail: massimiliano.semeraro@uniba.it

Abstract. We study the large deviations of the power injected by the active force for an Active Ornstein-Uhlenbeck Particle (AOUP), free or in a confining potential. For the free-particle case, we compute the rate function analytically in d-dimensions from a saddle-point expansion, and numerically in two dimensions by a) direct sampling of the active work in numerical solutions of the AOUP equations and b) Legendre-Fenchel transform of the scaled cumulant generating function obtained via a cloning algorithm. The rate function presents asymptotically linear branches on both sides and it is independent of the system's dimensionality, apart from a multiplicative factor. For the confining potential case, we focus on two-dimensional systems and obtain the rate function numerically using both methods a) and b). We find a different scenario for harmonic and anharmonic potentials: in the former case, the phenomenology of fluctuations is analogous to that of a free particle, but the rate function might be non-analytic; in the latter case the rate functions are analytic, but fluctuations are realised by entirely different means, which rely strongly on the particle-potential interaction. Finally, we check the validity of a fluctuation relation for the active work distribution. In the free-particle case, the relation is satisfied with a slope proportional to the bath temperature. The same slope is found for the harmonic potential, regardless of activity, and for an anharmonic potential with low activity. In the anharmonic case with high activity, instead, we find a different slope which is equal to an effective temperature obtained from the fluctuation-dissipation theorem.

Keywords: active matter, thermodynamics of trajectories, large deviations, cloning algorithm, fluctuation theorems

Contents

1	Introduction	3
2	Active Work of the free Active Ornstein-Uhlenbeck particle 2.1 The cumulant generating function 2.2 Saddle-point estimation of the rate function 2.3 Numerical estimates via direct sampling and cloning algorithm	8
3	Confined Active Ornstein-Uhlenbeck particles 3.1 Harmonic potential 3.2 Anharmonic potentials	13 14 16
4	Active Work Fluctuation Relations	20
5	Conclusions	23
A	Details on numerical integration methods	25
в	Effective and Kinetic temperature	25

1 Introduction

An Active Particle is a physical entity able to transform energy from the environment or an internal reservoir into directed motion [1, 2, 3, 4]. These particles are the fundamental constituents of active matter, a special class of out-of-equilibrium systems which have taken centre stage of statistical mechanics in the last few years. Nature offers already a plethora of examples of active matter systems, as colonies of microorganisms [1, 5, 6], living cells [1, 2, 7, 8], swarms, schools and flocks [9, 1, 2, 10], but active particles can also be produced artificially [3, 11, 12, 13, 14]. From a theoretical standpoint, the interest towards active systems was fueled by the display of intriguing collective properties, both on average, such as Motility-Induced Phase Separation [15, 16, 17, 18, 19] and at the level of fluctuations [20, 21, 22, 23, 24]. In the present paper, we focus on the problem of a single active particle free or interacting with an external potential. We take the perspective of thermodynamics of trajectories [25] and study the statistics of path-dependent observables: studies of this kind might reveal interesting properties even for the simplest example of close-to-equilibrium dynamics [26], while offering the possibility for a systematic treatment of arbitrarily far-from-equilibrium systems such as active systems [27].

The dynamics of an (overdamped) active particle under the action of an arbitrary potential $U(\mathbf{r}(t), t)$ and immersed in a thermal bath with friction coefficient γ and temperature T is prescribed by a stochastic equation of motion of the following form:

$$\dot{\boldsymbol{r}}(t) = \boldsymbol{v}(t) - \gamma^{-1} \boldsymbol{\nabla} U(\boldsymbol{r}(t), t) + \sqrt{2D_T} \boldsymbol{\xi}(t), \qquad (1)$$

where $\mathbf{r}(t)$ is the position of the particle and $\mathbf{v}(t)$ its self-propulsion velocity. The constant $D_T = \gamma^{-1}k_BT$ denotes the translational diffusion coefficient, while $\boldsymbol{\xi}(t)$ is a zero-mean and delta-correlated white noise. The statistics of $\mathbf{v}(t)$ depends on the specifics of the self-propulsion mechanism and several possibilities have been considered in the literature: Run-and-Tumble particles, where the modulus of $\mathbf{v}(t)$ is constant while the direction changes at random Poissonian times, or Active Brownian Particles, where the direction changes as a Brownian motion, to name but a few examples [28, 29, 30, 31]. In this paper we adopt the Active Ornstein-Uhlenbeck Particle (AOUP) model, where $\mathbf{v}(t)$ itself is an Ornstein-Uhlenbeck process [32, 33]. The AOUP model retains the fundamental property of active particles, i.e. persistence of motion due to self-propulsion, and has enjoyed recent analytical insights regarding collective properties [34, 33] and energetics [35, 27]. Besides, the AOUP model can also represent passive tracers immersed in a bath of active particles, such as a bacterial bath [36, 37].

The observable we choose to characterise the dynamics of the system of interest is the energy injected by the self-propulsion force, or *active work*,

$$W_{\tau} = \int_0^{\tau} dt \,\gamma \boldsymbol{v}(t) \cdot \dot{\boldsymbol{r}}(t). \tag{2}$$

For a single active particle, the active work can be identified with the heat flowing into the thermal bath [38] and is proportional to the entropy production [20, 39, 40], provided the self-propulsion velocity is assumed to be even under time reversal [27, 35, 23]. The active work is a natural observable of interest for the stochastic thermodynamics of active systems [41, 42, 27, 43], since it measures how efficiently active driving is converted into motion. Moreover, the fluctuations of the active work have been shown to be deeply connected to structural and

dynamical properties of active systems [20, 44, 22] and studying their large deviations provides a pathway to control the collective behaviour of systems of active particles [21, 45, 46, 47, 23].

We study the asymptotic fluctuations of W_{τ} via the rate function of the active work,

$$I(w) = \lim_{\tau \to \infty} \frac{1}{\tau} \log \left(\text{Prob.} \left\{ W_{\tau} / \tau = w \right\} \right), \tag{3}$$

for an AOUP which is free or confined by a potential. On the one hand, our work is motivated by some recent results [22, 20, 21, 23] showing that, for a variety of active particle models, interaction-related effects such as the formation of clusters [48, 49, 50] and the consequent drag against the direction of the active force [22, 20] induce singularities in the active work distribution. On the other hand, we are interested in characterising the free AOUP case and compare it to the corresponding passive problem, where the rate function of the energy injected by the thermal noise displays singular behaviour [26]. The main results of our analysis are summarised below.

- We compute I(w) exactly for a free AOUP in arbitrary dimension and find it to display two asymptotically linear tails but no non-analyticities, at variance with the power injected by uncorrelated thermal noise in absence of activity [26]. This result is based on the evaluation of sub-exponential contributions which are responsible for the singularity in the case of [26].
- We estimate numerically I(w) for an AOUP moving in a harmonic and two different anharmonic potential wells, and discuss the phenomenology of rare trajectories coming from lower- or higher-than-average fluctuations. In the harmonic case, we find, within numerical accuracy, the presence of linear tails, and a similar phenomenology to that of the free AOUP. In the anharmonic potentials, we do not find singular behaviour of the rate function in spite of accumulation effects at the well boundaries [51];
- We use analytical results for the free-particle case and numerical results both for the free and the confined problem to discuss the validity of a fluctuation relation [52] for the active work. We find it to hold for free (exactly) and harmonically confined (numerically) AOUP with respect to the bath temperature, independently of the strength of the active force. For an anharmonically confined particle at high activity, we find instead that a fluctuation relation is satisfied with respect to a different temperature, whose value agrees with the effective temperature obtained from the fluctuation-dissipation relation [53, 54, 55].

The remainder of the paper is organised as follows. In section 2, we consider a free AOUP and show the calculation of the active work rate function. Our derivation, shown in subsection 2.1 and subsection 2.2, is based on a path-integral calculation of the scaled cumulant generating function (SCGF), which yelds the rate function under Legendre-Fenchel transform. Such an approach yields also preasymptotic corrections to the cumulant generating function, which are generally required in order to guarantee that the rate function coincides with the Legendre-Fenchel transform of the SCGF. In subsection 2.3 we provide two independent numerical estimates of the rate function that can be directly compared to our theoretical calculations: one obtained by a direct measure of I(w) from numerical integration of the equations of motion, the other obtained by estimating first the generating function of W_{τ} 's cumulants with a cloning algorithm [56, 57, 58] and then performing a Legendre-Fenchel transformation (see Appendix A for details). The problem of a confined AOUP is discussed in section 3. Three different confining potentials are considered: a harmonic potential (subsection 3.1), a 'stiff' potential growing as r^{10} , with r the distance of the particle from the origin, and a circular-shaped rigid barrier of fixed radius whose borders are modelled trough a WCA potential (subsection 3.2). section 4 is devoted to the study of fluctuation relations for the active work in three settings: the free-particle case, the harmonically confined AOUP and the AOUP confined by the 'stiff' anharmonic potential. Finally, in section 5, we report the conclusions and final comments of our study.

2 Active Work of the free Active Ornstein-Uhlenbeck particle

Let us begin by recalling the details of the overdamped AOUP model. The model consists of two equations, for the *d*-dimensional position $\mathbf{r}(t)$ and self-propulsion velocity $\mathbf{v}(t)$ of the AOUP. Regarding the parameters appearing in the equations, we follow the convention of [51] and write

$$\dot{\boldsymbol{r}}(t) = \boldsymbol{v}(t) - \gamma^{-1} \boldsymbol{\nabla} U(\boldsymbol{r}(t), t) + \sqrt{2D_T} \boldsymbol{\xi}(t), \qquad (4a)$$

$$\dot{\boldsymbol{v}}(t) = -\gamma_R \boldsymbol{v}(t) + \sqrt{2D'_R \boldsymbol{\eta}(t)},\tag{4b}$$

where both $\eta(t)$ and $\xi(t)$ are zero-mean, unit-variance independent white noises, i.e.

$$\left\langle \xi_i(t)\xi_j(t')\right\rangle = \left\langle \eta_i(t)\eta_j(t')\right\rangle = \delta_{i,j}\delta(t-t') \quad \forall \ i,j=1,\ldots,d.$$
(5)

The damping coefficient γ_R controls the exponential decay of correlations in v(t). Intuitively, γ_R can be written as $(d-1)D_R$, where d is the spatial dimension and D_R the rotational diffusion coefficient of the direction of self-propulsion. As a result, the correlations of the self-propulsion satisfy

$$\langle \boldsymbol{v}(t) \cdot \boldsymbol{v}(t) \rangle \xrightarrow{|t-t'| \to \infty} \frac{dD'_R}{(d-1)D_R} e^{-(d-1)D_R|t-t'|}.$$
 (6)

The coefficient $dD'_R/(d-1)D_R$ appearing in the right-hand side of Eq. (6) is the square of the typical modulus of the self-propulsion velocity, which can be thought of as the ratio between a typical self-propulsion force F_a and the mobility γ . In other words, the parameter D'_R is fixed by $dD'_R = (d-1)D_R(F_a/\gamma)^2$. The translational diffusion coefficient D_T is given by $D_T = \gamma^{-1}k_BT$ and the rotational diffusion coefficient is also proportional to the thermodynamic temperature k_BT . For a disk-shaped particle in d=2, for instance, $D_R = 3D_T/\sigma^2$, with σ the particle diameter. In general, D_T and D_R could be considered as independent parameters, incorporating both thermal and active fluctuations: our choice implies a purely thermal origin, so that the only source of departure from equilibrium is the self-propulsion velocity. To sum up, the free parameters of the model are the temperature T, the typical magnitude of the active force F_a and the particle mobility γ . Additional parameters, required in order to specify the potential, will be introduced in section 3. In the remainder of this section, we set the potential $U(\mathbf{r}(t), t)$ to 0 and compute the large deviations of the active work (Eq. (2)) for the free AOUP.

Let us then turn to the main focus of this manuscript, the asymptotics of the probabilitydensity-function (pdf) $\Pi(w)$ of the active work,

$$\Pi(w) = \langle \delta(W_{\tau} - \tau w) \rangle \simeq e^{-\tau I(w)},\tag{7}$$

where W_{τ} denotes the active work as a random variable and w the specific realisations, scaled by the obervation time τ . The average here is performed over realisations of the stochastic noises $\boldsymbol{\xi}(t)$ and $\boldsymbol{\eta}(t)$; the symbol \asymp denotes equality of the large- τ limit on the logarithmic scale [59, 60]. By introducing, as it is customary, the Laplace representation of the delta function, $\delta(x) = (1/2\pi i) \int_{-i\infty}^{i\infty} d\lambda \, e^{\lambda x}$, we can write

$$\Pi(w) = \frac{1}{2\pi i} \int_{-i\infty}^{i\infty} d\lambda \, e^{-\tau\lambda w} \left\langle e^{\lambda W_{\tau}} \right\rangle \equiv \frac{1}{2\pi i} \int_{-i\infty}^{i\infty} d\lambda \, e^{-\tau\lambda w} \hat{\Pi}(\lambda), \tag{8}$$

where we have introduced the generating function of W_{τ} 's cumulants (CGF), $\Pi(\lambda)$. Because of the exponential factor in the integrand, once $\Pi(\lambda)$ is obtained, the asymptotic of $\Pi(w)$ can be estimated with a saddle-point expansion. We now turn to the computation of the cumulant generating function $\Pi(\lambda)$. The saddle-point expansion is performed in subsection 2.2. Finally, in subsection 2.3, we compare our analytical prediction with the result of direct simulations of the model and a refined estimate obtained with a biased sampling of the model trajectories.

2.1 The cumulant generating function

In this section we compute the generating function of W_{τ} 's cumulants,

$$\hat{\Pi}(\lambda) = \left\langle e^{\lambda W_{\tau}} \right\rangle,\tag{9}$$

for the free AOUP, following the approach of ref. [26]. The average appearing in Eq. (9) is performed with respect to the realisations, or paths, of the noises $\boldsymbol{\xi}(t)$ and $\boldsymbol{\eta}(t)$ affecting position and self-propulsion speed in Eq. (4). Since, by Eq. (4a),

$$W_{\tau} = \gamma \int_0^{\tau} dt \, \boldsymbol{v}(t) \cdot \dot{\mathbf{r}}(t) = \gamma \int_0^{\tau} dt \, \boldsymbol{v}(t) \cdot \boldsymbol{v}(t) + \gamma \sqrt{2D_T} \int_0^{\tau} dt \, \boldsymbol{v}(t) \cdot \boldsymbol{\xi}(t), \tag{10}$$

the path probabilities required to perform the average are those of $\boldsymbol{\xi}(t)$ (denoted $\mathcal{P}[\boldsymbol{\xi}(t)]$) and $\boldsymbol{v}(t)$ (denoted $\mathcal{P}[\boldsymbol{v}(t)|\boldsymbol{v}_0]p_0(\boldsymbol{v}_0)$, conditioned to the initial condition \boldsymbol{v}_0 with initial probability $p_0(\boldsymbol{v}_0)$). These path probabilities refer to time intervals of length τ , but we omit τ from the symbols so as to ease the notation. The relevant path probabilities are given by [61],

$$\mathcal{P}[\boldsymbol{\xi}(t)] = \exp\left\{-\frac{1}{2}\int_0^\tau dt \; \boldsymbol{\xi}(t) \cdot \boldsymbol{\xi}(t)\right\},$$

$$\mathcal{P}[\boldsymbol{v}(t)|\boldsymbol{v}_0] = \exp\left\{-\frac{1}{4D'_R}\int_0^\tau dt \left(\dot{\boldsymbol{v}}(t) + \gamma_R \boldsymbol{v}(t)\right)^2 + \frac{d}{2}\gamma_R \tau\right\},$$
(11)

where the time-integrals are to be intended according to the Stratonovich discretisation scheme [62]. The corresponding measures, $\mathcal{D}[\boldsymbol{\xi}(t)]$ and $\mathcal{D}[\boldsymbol{v}(t)|\boldsymbol{v}_0]$ include also the proper normalisation factor. $\mathcal{P}[\boldsymbol{v}(t)|\boldsymbol{v}_0]$, in particular, is the path probability of the self-propulsion process with fixed

endpoints v_0 and $v(\tau) \equiv v_{\tau}$. Denoting with $p(v_{\tau}, \tau | v_0, 0)$ the transition probability of the Ornstein-Uhlenbeck process [62], the normalisation factor is thus fixed by the following condition,

$$\int \mathcal{D}[\boldsymbol{v}(t)|\boldsymbol{v}_0] \mathcal{P}[\boldsymbol{v}(t)|\boldsymbol{v}_0] = p(\boldsymbol{v}_{\tau},\tau|\boldsymbol{v}_0,0).$$
(12)

We can now unwind the average symbol of Eq. (9), so as to have

$$\hat{\Pi}(\lambda) = \int d\boldsymbol{v}_0 \, d\boldsymbol{v}_\tau \, \mathcal{D}[\boldsymbol{\xi}(t)] \mathcal{D}[\boldsymbol{v}(t)|\boldsymbol{v}_0] \mathcal{P}[\boldsymbol{v}(t)|\boldsymbol{v}_0] \mathcal{P}[\boldsymbol{\xi}(t)] \, p_0(\boldsymbol{v}_0) \times \\ \exp\left\{\lambda\gamma \left(\int_0^\tau dt \, \boldsymbol{v}(t) \cdot \boldsymbol{v}(t) + \sqrt{2D_T} \int_0^\tau dt \, \boldsymbol{v}(t) \cdot \boldsymbol{\xi}(t)\right)\right\},\tag{13}$$

which satisfies the normalisation condition $\hat{\Pi}(0) = 1$.

Because of the Stratonovich convention, the rules of standard calculus can be used to simplify the right-hand side of Eq. (13):

$$\hat{\Pi}(\lambda) = e^{\frac{d\gamma_R\tau}{2}} \int d\boldsymbol{v}_0 p_0(\boldsymbol{v}_0) \, d\boldsymbol{v}_\tau \, \mathcal{D}[\boldsymbol{v}(t)|\boldsymbol{v}_0] \, \mathcal{D}[\boldsymbol{\xi}(t)] \exp\left\{-\frac{\gamma_R}{4D'_R}(\boldsymbol{v}_\tau^2 - \boldsymbol{v}_0^2)\right\} \times \\ \exp\left\{-\frac{1}{4D'_R} \int_0^\tau dt \left(\dot{\boldsymbol{v}}^2(t) + \alpha^2 \boldsymbol{v}^2(t)\right) - \frac{1}{2} \int_0^\tau \left(\boldsymbol{\xi}(t) - \sqrt{2D_T}\lambda\gamma \boldsymbol{v}(t)\right)^2\right\},\tag{14}$$

where we have set $\alpha^2 = \gamma_R^2 - 4D'_R \lambda \gamma (1 + \lambda \gamma D_T)$. After the linear change of variables $\boldsymbol{\xi}'(t) = \boldsymbol{\xi}(t) - \sqrt{2D_T} \gamma \lambda \boldsymbol{v}(t)$ the integral over the thermal noise can be performed—it equals 1 due to normalisation. The remaining terms can all be written as products over the spatial components of $\boldsymbol{v}(t)$, so that the integral, due to the independence of the components of an Ornstein-Uhlenbeck process, factorises. By isotropy, each of the factors yields the same contribution. We will, in addition, make use of the following identity for a one-dimensional Ornstein-Uhlenbeck process $\boldsymbol{v}(t)$ and $\alpha \in \mathbb{R}$ [63],

$$\int \mathcal{D}[v(t)|v_0] \exp\left\{-\frac{1}{4D'_R} \int_0^\tau \left[\dot{v}(t)^2 + \alpha^2 v(t)^2\right]\right\} = \left(\pi \frac{4D'_R}{\alpha} \sinh(\alpha\tau)\right)^{-\frac{1}{2}} \exp\left\{-\frac{\alpha}{4D'_R} \frac{(v_\tau^2 + v_0^2)\cosh(\alpha\tau) - 2v_0 v_\tau}{\sinh(\alpha\tau)}\right\},\tag{15}$$

and set $p_0(v_0)$ to the stationary probability of the self-propulsion process,

$$p_0(v_0) = \sqrt{\frac{\gamma_R}{2\pi D'_R}} e^{-\frac{\gamma_R}{2D'_R}v_0^2}.$$
 (16)

Therefore, after performing the integrals over v_0 and v_{τ} , we obtain the following expression for the cumulant generating function,

$$\hat{\Pi}(\lambda) = e^{\frac{d\gamma_R \tau}{2}} \left(\frac{\gamma_R^2 + \alpha^2}{\alpha \gamma_R} \sinh(\tau \alpha) + 2\cosh(\tau \alpha) \right)^{-\frac{d}{2}}$$

$$= \frac{e^{\tau \frac{d}{2}(\gamma_R - \alpha)}}{\left(\frac{1 + e^{-2\tau \alpha}}{2}\right)^{d/2} \left(2 + \frac{\gamma_R^2 + \alpha^2}{\gamma_R \alpha} \tanh(\tau \alpha)\right)^{d/2}}.$$
(17)

Let us pause briefly and comment on the last result: the cumulant generating function consists of a factor which grows exponentially with τ and a sub-exponential prefactor. The exponential factor gives rise to the *scaled* cumulant generating function (SCGF),

$$g(\lambda) = \lim_{\tau \to \infty} \frac{1}{\tau} \log \hat{\Pi}(\lambda), \tag{18}$$

which reads, for this specific problem,

$$g(\lambda) = \frac{d}{2} \left(\gamma_R - \sqrt{\gamma_R^2 - 4D'_R \gamma \lambda (1 + \gamma D_T \lambda)} \right).$$
(19)

This expression agrees with the earlier result of [40] in d=2 and generalises it to any spatial dimension. Importantly, we also notice that if the parameters γ_R and D'_R were free to take any value, instead of being constrained by the relations expounded at the beginning of the section, then the spatial dimension would only appears as an overall multiplicative factor in $g(\lambda)$. The implication is that, for the free AOUP, increasing the spatial dimension only increases the *rate* at which the probability $\Pi(w)$ of active work fluctuations concentrates around the mean, while it does not affect the overall shape of the rate function.

In general, the leading exponential behaviour of $\Pi(\lambda)$ provides enough information for the calculation of the rate function via Legendre-Fenchel transform [60, 59]. However, a complex subexponential prefactor such as the one appearing on the right-hand side of Eq. (17) might result in additional non-analyticities of $\hat{\Pi}(\lambda)$ which still affect the leading exponential behaviour [26]. This property is clear when the inverse Laplace transform in Eq. (8) is computed with a saddle-point method: denoting with $F(\lambda)$ the subexponential prefactor, such that $\hat{\Pi}(\lambda) = F(\lambda)e^{\tau g(\lambda)}$, Eq. (8) can be cast in the following form,

$$\Pi(w) = \frac{1}{2\pi i} \int_{-i\infty}^{i\infty} d\lambda \, F(\lambda) \, e^{-\tau [\lambda w - g(\lambda)]}.$$
(20)

Not only $F(\lambda)$ concurs to the subexponential corrections to the asymptotics of $\Pi(w)$, but also its non-analyticities might pose severe limitations to the deformation of the integration contour. Therefore, it is worth include the subexponential prefactor in the saddle-point estimation of the integral above, which is carried out in the next section.

2.2 Saddle-point estimation of the rate function

In order to simplify the discussion, we introduce the following rescaled variables,

$$\tilde{\gamma}_R = \tau \gamma_R, \quad \tilde{\lambda} = \frac{4D'_R \gamma}{\gamma_R^2} \lambda,$$

$$\tilde{\alpha} = \frac{\alpha}{\gamma_R} = \sqrt{1 - \tilde{\lambda} - A\tilde{\lambda}^2}, \text{ with } A = \frac{\gamma_R^2 D_T}{4D'_R}.$$
(21)

In terms of the new variables,

$$g(\lambda) = \frac{d}{2}\gamma_R(1 - \tilde{\alpha}), \tag{22a}$$

$$F(\lambda) = \left(1 + e^{-2\tilde{\alpha}\tilde{\gamma}_R}\right)^{-d/2} \left(1 + \frac{1}{2}\left(\tilde{\alpha} + \frac{1}{\tilde{\alpha}}\right) \tanh(\tilde{\gamma}_R\tilde{\alpha})\right)^{-d/2}.$$
 (22b)

Although the original variables were different, in terms of the rescaled variables we get exactly the same result as [26], hence the same considerations apply here as well. In particular, the square root in the definition of α introduces two branch points at

$$\tilde{\lambda} = \tilde{\lambda}_{1/2} = -\frac{1 \pm \sqrt{1 + 4A}}{2A}.$$
(23)

Assuming $\tilde{\alpha} > 0$ for positive real arguments of the square root (i.e. $\tilde{\lambda}_1 < \tilde{\lambda} < \tilde{\lambda}_2$) is equivalent to considering two branch cuts on the real axis: one originating in $\tilde{\lambda}_1$ and running towards negative values, the other originating in $\tilde{\lambda}_2$ and running towards positive values. Other possible singularities are the poles of $F(\lambda)$ (Eq. (22b)). It is straightforward to check that the denominator of $F(\lambda)$ has purely imaginary roots $\tilde{\alpha} = iy$, with y satisfying

$$\left(y - \frac{1}{y}\right) \tan\left(\tilde{\gamma}_R y\right) = 2.$$
(24)

In terms of $\tilde{\lambda}$, these points are located at

$$\tilde{\lambda}_{1/2}(y) = -\frac{1 \pm \sqrt{1 + 4A(1 + y^2)}}{2A},\tag{25}$$

thus are covered by the two branch cuts (see Fig. 1). One concludes that, at variance with the passive case examined in [26], the sub-exponential pre-factor of $\hat{\Pi}(\lambda)$ does not induce additional singularities in the complex plane. Let us notice that the overall picture can be extended to all dimensions d, although for odd dimensions the roots of the denominator of Eq. (22b) generate branch points rather than poles.

Knowing the analyticity of $\Pi(\lambda)$ we can now proceed with the calculation of $\Pi(w)$, whose integral expression we repeat here for clarity,

$$\Pi(w) = \frac{1}{2\pi i} \int_{-i\infty}^{i\infty} d\lambda \, F(\lambda) \, e^{-\tau [\lambda w - g(\lambda)]}.$$
(26)

The procedure is the following: first, one must identify the stationary points of the function at the exponent, which are all saddle points in the complex plane. Then, by Cauchy's theorem, the integration contour can be deformed so that it passes through the highest of the saddle points. In particular, the deformed contour is chosen so that it crosses the saddle point along the direction of *steepest descent*, so that only the portion of the deformed contour close to the saddle point contributes to the integral as $\tau \to \infty$ [64].

In the present problem, the exponent of the integrand is, from Eq. (20), $f(\lambda) = \lambda w - g(\lambda)$. It is convenient to consider again the rescaled variables, i.e.

$$f(\tilde{\lambda}) = \gamma_R \left(\tilde{w} \tilde{\lambda} - 1 + \tilde{\alpha}(\tilde{\lambda}) \right), \qquad (27)$$

with $\tilde{w} = \gamma_R w / (4D'_R \gamma)$. The condition $f'(\tilde{\lambda}) = 0$ is satisfied by

$$\tilde{\lambda}_{\pm}^{(s)} = -\frac{1 \pm \sqrt{1 + 4A \frac{4\tilde{w}^2 - 1}{4(A + \tilde{w})^2}}}{2A} \tag{28}$$

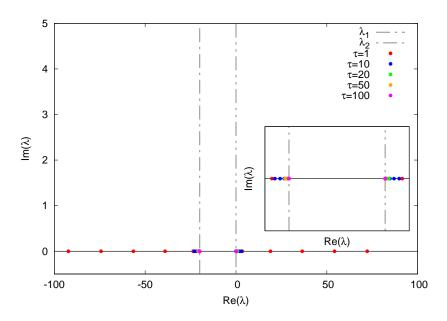


Figure 1: Poles of $F(\lambda)$ (Eq. (22b)) in the complex plane, for values of τ as in the caption. Here $\gamma = 10$, $F_a = 20$ and $k_B T = 0.05$. The two vertical dot-dashed lines mark the position of the two branch points caused by the structure of $g(\lambda)$, respectively at $\lambda_1 \sim -20.0003$ and at $\lambda_2 \sim 0.0003$. The inset shows an enlargement of the main figure around the interval $[\lambda_1, \lambda_2]$.

and it is straightforward to check that the highest saddle point is $\tilde{\lambda}_{-}^{(s)}$ for $\tilde{w} \ge 0$, $\tilde{\lambda}_{+}^{(s)}$ for $\tilde{w} < 0$. It is also worth noticing that the saddle point lies within the interval $\left[\tilde{\lambda}_{1}, \tilde{\lambda}_{2}\right]$ for every value of \tilde{w} , so that the integration contour can always be deformed so as to pass by the saddle point without encountering any non-analyticity of the integrand.

Although analytical expressions for the steepest descents curves are not available, it can be shown that they cross the saddle point in the direction of the imaginary axis. Therefore, after performing a quadratic expansion of the exponent $f(\tilde{\lambda})$ around the saddle point, the following asymptotic expression is obtained for $\Pi(w)$,

$$\Pi(w) \approx \frac{F(\tilde{\lambda}^{(s)})}{2\pi} \left(\frac{2\pi}{\tau \mathcal{C}}\right)^{1/2} e^{-\tau \gamma_R \left[\tilde{w}\tilde{\lambda}^{(s)} - 1 + \tilde{\alpha}(\tilde{\lambda}^{(s)})\right]}.$$
(29)

Here \mathcal{C} denotes the modulus of the second derivative of $f(\lambda)$ along the steepest descent path i.e. the imaginary direction in the complex plane—and $\tilde{\lambda}^{(s)}(\tilde{w})$ coincides with $\tilde{\lambda}^{(s)}_+$ for negative \tilde{w} 's and with $\tilde{\lambda}^{(s)}_-$ for positive \tilde{w} 's. From the exponential factor on the right-hand side of Eq. (29) we can finally extract a definitio, for the rate function of the active work's fluctuations,

$$I(w) = \frac{d\gamma_R}{2} \tilde{I}\left(\frac{2}{d} \frac{\gamma_R}{4D'_R \gamma} w\right), \quad \tilde{I}(\tilde{w}) = \sqrt{\frac{1+4A}{A+\tilde{w}^2}} \left(\frac{A+\tilde{w}^2}{2A}\right) - 1 - \frac{\tilde{w}}{2A}, \quad A = \frac{\gamma_R^2 D_T}{4D'_R}, \quad (30)$$

which is shown in Fig. 2, left panel, for a specific choice of the system parameters. At variance with the rate function of the power injected by the thermal noise on a Brownian particle, which becomes linear abruptly at a certain critical value of w [26], the rate function of Eq. (3) is

only asymptotically linear. Regarding the strong asymmetry of fluctuations about the mean, however, the phenomenology is similar to the passive case: positive fluctuations of the Ornstein-Uhlenbeck noise generate trajectories with a large velocity, resulting in an even higher energy uptake at later times. Due to this positive feedback, higher-than-average fluctuations of the active work are significantly more likely than lower-than-average ones, consistently with the slope of the right branch of Eq. (30) being smaller in modulus than the slope of the left branch.

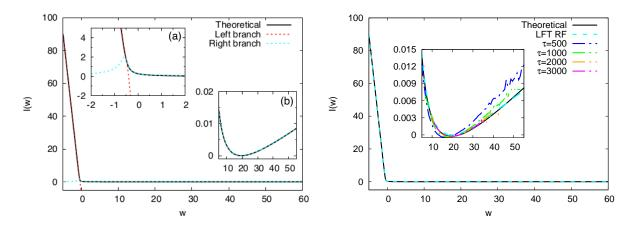


Figure 2: Left: Rate function of the free AOUP Eq. (30) in d=2, for $\gamma=10$, $F_a=20$ and $k_BT=0.05$ (black solid line). The two dashed lines correspond to the left branch with $\lambda^{(s)} = \lambda^{(s)}_+$ (red) and the right branch with $\lambda^{(s)} = \lambda^{(s)}_-$ (cyan). Inset (a) shows an enlargement of the main figure near w=0, where the two branches merge, whereas inset (b) shows an enlargement near the minimum of I(w), namely the average active work $\langle W_\tau \rangle / \tau$. Right: numerical estimates of the rate function of the active work for the free AOUP obtained via direct numerical integration of Eq. (39) using the same parameters of the left panel. The theoretical estimate (black solid line) and the Legendre-Fenchel transform of the cloning SCGF from Fig. 3 (cyan dashed line, labelled 'LFT SCGF' in the key) are also shown for comparison. The inset shows the same plot restricted to the range of fluctuations which can be reached by direct numerical sampling, generally smaller than the range accessed via the cloning estimate.

2.3 Numerical estimates via direct sampling and cloning algorithm

The rate function of W_{τ} —or any dynamical observable—can also be estimated numerically in two different ways. The first one involves the direct sampling of a large number of values for the active work, obtained by solving the dynamics of the problem for several initial conditions and realisation of the stochastic forces, then applying the definition Eq. (3) to the empirical distribution function. An empirical estimate is in fact all that can be obtained for the general confined AOUP problem, considered in the next section. The second method we employ is the *population Monte Carlo*, or simply *cloning* algorithm [56, 57, 58], where one samples the scaled cumulant generating function and then obtains the rate function using the Legendre-Fenchel transform. This method is especially useful to access values of the active work in the tails of the distribution, which typically require a number of samples exponentially large in τ . The details of both numerical integration methods are reported in Appendix A. Here we only report our choice of parameters: we set $k_BT = 0.05$, $\gamma = 10$ and $\sigma = 1$, such that $D_T = 0.005$ and

 $D_R = 0.015$. Moreover we set the self-propulsion force to $F_a = 20$, such that the Péclet number, computed as $Pe = \sigma F_a/k_BT = 4 \times 10^2$ [51], is large.

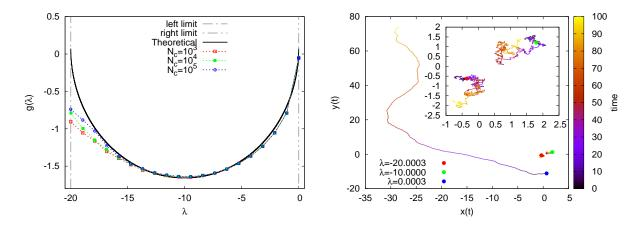


Figure 3: Left: SCGF of the free AOUP, numerical (coloured dots) and analytical (black solid line). Parameters are $\gamma = 10$, $F_a = 20$ and $k_B T = 0.05$. For λ close to zero the numerical estimate approaches the theoretical curve for a comparatively low number of copies N_c of the cloning algorithm, whereas progressively higher N_c 's are required for larger λ 's. The denser sampling for $N_c = 10^3$ is required for the evaluation of the LFT reported in Fig. 2 right panel. Right: Trajectories of the clones for three representative values of λ : ~ 0 , close to the right boundary of the domain of $g(\lambda)$; ~ -20 , close to the left boundary; ~ -10 , close to the minimum of $g(\lambda)$, which corresponds to vanishing active work on average. Trajectories are coloured to show the evolution of the trajectory in time, according to the colour bar on the right-hand side of the figure. The starting points of the trajectories are sampled from the position distribution of the biased process.

Fig. 2 shows the empirical rate functions on the right, obtained from the histogram of the active work using Eq. (3), for different values of τ as reported in the key. As soon as the observation time τ approaches 2×10^3 , the rate function converges to the exact result. Fig. 3, left panel, shows instead a numerical estimate of the free-particle SCGF for the same set of parameters considered in Fig. 2 and increasing number of copies N_c . Notice that the closer λ to zero, the faster the convergence of the numerical estimate to the theoretical curve. In fact, far away from the 'typical' value $\lambda \simeq 0$, which corresponds to an unbiased (or almost unbiased) evolution, the estimate of $g(\lambda)$ depends crucially on one of the clones achieving some rare fluctuation. Besides, it is interesting to notice that choosing a value of λ which lies outside of the domain of $q(\lambda)$ results in a break down of the numerical scheme. Specifically, while the numerical estimate of $q(\lambda)$ for λ close to the left limit of the domain does not overlap with the analytical curve, it is still sensible. Conversely, when applied out of the domain the algorithm returns either diverging or highly oscillating values. This feature is worth remembering when studying problems without a known analytical solution, such as the cases reported in section 3. The rate function can be finally obtained with a Legendre-Fenchel transform (LFT), provided the SCGF is smooth and steep [59, 60]. Note that the accurancy of the LFT depends on the sampling density of the SCGF itself. For instance, Fig. 2 right shows a comparison between the LFT of the SCGF and the rate function obtained via direct measurement: in order to achieve high accurancy around the minimum (shown in the inset of the figure) we have performed a denser sampling of the cloning SCGF around $\lambda = 0$. The cost of a denser sampling is mitigated

by the fact that, close to $\lambda = 0$, convergence of the SCGF is achieved with a comparatively low number of clones (cf. Fig. 3). The same sampling criterion will be used in the presence of confining potentials in order to compare the LFT with the rate function measured from direct numerical integration of the dynamics.

The right panel of Fig. 3 shows the typical trajectories of the clones for a few different values of the bias λ . These can be thought of as a representation of the trajectories of a model which is biased so as to have a λ -dependent average active work $w(\lambda)$, with $w(\lambda)$ given by the saddlepoint condition $w(\lambda) = g'(\lambda)$. At $\lambda \simeq 0$ (trajectory starting on the blue dot in the figure), the particle follows the typical AOUP dynamics — w(0) coincides with the unbiased average active work. For λ large and negative, the trajectory (starting on the green and red dots in the figure) produces an active work which is much smaller than the free-AOUP average. Specifically, for the one starting from the green dot, with $\lambda \simeq -10$, the active work is close to zero, whereas the one starting from the red dot produces a negative active work. The trajectories themselves hint at the mechanism by which non-typical active works are produced: a vanishing active work, for instance, can be produced by having a sequence of atypically small kicks from the active Ornstein-Uhlenbeck noise, or by having the thermal delta-correlated noise to act in opposition with the active noise: both cases result in the particle moving much less than on average, as it is the case for the corresponding trajectory displayed in Fig. 3. A negative active work, instead, requires the particle's velocity to be consistently opposite to the active noise, which can be realised by having the thermal noise not only opposite to but also larger in magnitude than the active noise. The result is again a trajectory which displays little displacement from its initial position. It is interesting to notice that the latter type of trajectory is only allowed in the presence of thermal noise: letting the thermal diffusion coefficient D_T to vanish would cause the whole branch of $q(\lambda)$ with negative derivative to disappear, signalling that only positive values of the active work are allowed.

3 Confined Active Ornstein-Uhlenbeck particles

We now apply the numerical techniques discussed in subsection 2.3 to AOUPs subject to different confining potentials. For each case, we present a numerical estimate of the SCGF obtained with a cloning algorithm and compute the rate function as a Legendre-Fenchel transform. We then compare such rate functions with those estimated directly from the logarithm of the empirical distribution of the active work. In addition, by looking at biased trajectories, we explore the mechanisms leading to active work fluctuations in the various potentials considered.

It is worth recalling the phenomenology of the fluctuations of the injected power for a confined Brownian particle, as it provides a reference frame for a better understanding of the confined AOUP problem. The confined Brownian problem was first examined in [26], where the author concludes that an external potential has only pre-asymptotic effects on the fluctuations of the injected power, therefore the rate function remains equal to that of the free-particle problem. In simple terms, the asymptotic fluctuations of the injected power are not affected by the presence of a confining potential. This picture is consistent with the intuitive explanation of the general shape of the rate function, which is caused by the positive feedback between fluctuations of the noise and energy uptake of the particle mentioned at the end of subsection 2.2. Much more recent than its passive counterpart, the problem of a confined active particle is

currently under the scrutiny of the active matter community [51, 65, 66, 67, 68]. It is well understood, for instance, that the two timescales of the problem—one related to the confining potential and the other to the persistent noise—compete in the determination of the steadystate distribution of the particle's position. Thus, depending on the parameters of the problem, in steady state the active particle will be either pushing against the slope of the confining well or fluctuating in the middle of the well in the low persistence limit.

Within the specific context of the AOUP model, it is interesting to notice the singularity of the harmonic case with respect to generic confining potentials. In this case, as in the free problem, the dynamics satisfies detailed balance [32, 69], resulting in an *effective equilibrium regime*. As a result, the harmonically confined AOUP does not display the 'pushing' phase in steady state for any value of the parameters. Such peculiar aspect of AOUPs is reflected in the fluctuations of the active work. In fact, our study reveals and highlights the differences in the phenomenology of active work fluctuations between the harmonic case (subsection 3.1) and cases where the particle is confined by nonlinear confining potentials (subsection 3.2), at variance with the passive problem where the confining potential has little-to-no effect [26].

3.1 Harmonic potential

The AOUP of this section interacts with a confining harmonic potential $U(\mathbf{r}) = k\mathbf{r}^2/2$, so that the equations of motion in the overdamped limit are

$$\dot{\boldsymbol{r}}(t) = \boldsymbol{v}(t) - \gamma^{-1}k\boldsymbol{r}(t) + \sqrt{2D_T} \boldsymbol{\xi}(t), \qquad (31a)$$

$$\dot{\boldsymbol{v}}(t) = -\gamma_R \boldsymbol{v}(t) + \sqrt{2D'_R \boldsymbol{\eta}(t)}.$$
(31b)

As mentioned in the previous paragraph, the harmonic potential is somewhat special for the AOUP, as it results in linear equations of motion. Therefore, the position and active force processes $\mathbf{r}(t)$ and $\mathbf{v}(t)$ are Gaussian, like the noises $\boldsymbol{\xi}(t)$ and $\boldsymbol{\eta}(t)$. Furthermore, the problem can be shown to have an effective formulation as an equilibrium problem [32] and the steady-state distribution of the AOUP position is a Gaussian distribution centered at the bottom of the potential well. From the perspective of active work fluctuations, there does not seem to be a fundamental difference with respect to the free case of section 2, apart from an obvious reduction of the average active work. In fact, after solving Eq. (31a) for $\mathbf{r}(t)$, it is straightforward to show that (assuming vanishing position and self-propulsion speed at t=0 for simplicity)

$$\langle \boldsymbol{v}(t) \cdot \dot{\boldsymbol{r}}(t) \rangle = \langle \boldsymbol{v}(t) \cdot \boldsymbol{v}(t) \rangle - \gamma^{-1} k \int_0^t dt' \left\langle \boldsymbol{v}(t) \cdot \boldsymbol{v}(t') \right\rangle \xrightarrow{t \to \infty} \frac{dD'_R}{\gamma_R} \frac{\gamma_R}{\gamma_R + \gamma^{-1} k}.$$
 (32)

The average active work (per unit time) is obtained by multiplying the expression above by γ : as k > 0, the harmonic average is always smaller than the free average $\gamma dD'_R/\gamma_R$.

The cloning estimate of the SCGF $g^{\text{harm}}(\lambda)$ is shown in Fig. 4 (left panel), together with some representative trajectories (right panel). For the sake of comparison, the analytical SCGF of the free case Eq. (19) is also shown in the left panel (black solid line). The rate function resulting from the LFT of $g^{\text{harm}}(\lambda)$ is shown in Fig. 5 and compared to the direct numerical estimate. The trajectory starting from the green dot in the right panel of Fig. 4 is an example of typical trajectory ($\lambda = 0$). The figure also reports a trajectory with larger-than-average active work ($\lambda > 0$, starting from the blue dot in the inset) and one with smaller-than-average active work ($\lambda < 0$, red dot). On a qualitative level, the trajectory with a positive bias only looks more persistent than the average trajectory, whereas the one with a negative bias remains closer to the initial condition $\mathbf{r}_0 = 0$, as it was the case with negatively biased trajectories of the free problem. However, the cloning estimate of the harmonic SCGF reveals two important differences with respect to the free problem, where the SCGF $g^{\text{free}}(\lambda)$ is defined in an interval $[\lambda_1^{\text{free}}, \lambda_2^{\text{free}}]$ and it is *steep*, i.e. the derivative diverges at the boundaries of the domain. On the one hand, for large positive λ 's the algorithm returns diverging results, supporting the hypothesis that also the harmonic SCGF diverges at a certain $\lambda = \lambda_2^{\text{harm}}$. In addition, the derivative of the harmonic SCGF in 0 is much smaller than in the free case and it does not vary significantly for small positive λ 's. Therefore, our best estimate does not rule out the possibility of a finite derivative of $g^{\text{harm}}(\lambda)$ at the boundary of the domain. We will comment further on this point later, when discussing rate functions.

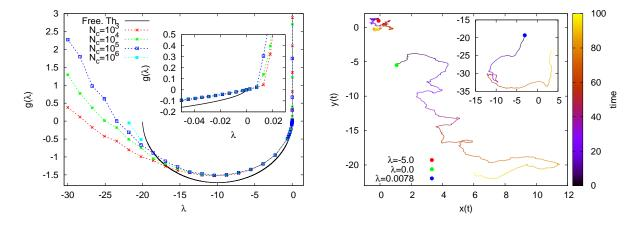


Figure 4: Left: SCGF of the AOUP confined by a harmonic potential $k\mathbf{r}^2/2$, with k = 1.0—the relevant features of the SCGF do not change by varying k. The points are obtained via the cloning algorithm and curves obtained with a different number of clones N_c are compared. The analytical SCGF of the free problem is also shown for comparison as a black solid line (Free Th. in the key). The inset shows a zoom of the main figure around $\lambda = 0$. Although the maximum number of clones used for this work did not allow convergence of the leftmost part of the curve, our results indicate that the SCGF of the harmonic problem might still be defined for all $\lambda < \lambda_2^{\text{harm}}$. Right: sample trajectories of the clones corresponding to three representative values of λ -positive, negative and zero (starting points respectively represented as blue, red and green circles, sampled from the position distribution of the biased process). The phenomenology is also similar to the free-particle problem, with the persistent motion typical of AOUPs disappearing as λ decreases.

On the other hand, for λ large and negative, our numerics do not reveal any sign of divergence, although a higher number of clones might be required for estimating the actual values of $g^{\text{harm}}(\lambda)$. In other words, what we observe here is analogous to what observed in the free problem for λ slightly bigger than λ_1^{free} , where, because of the large magnitude of λ , the largest number of clones we can afford does not grant the coincidence of numerical estimate and analytical prediction. We conclude that, at variance with the free AOUP case, the SCGF of the active work might not diverge for large negative λ , thus having a domain of the form $(-\infty, \lambda_2^{\text{harm}}]$.

We have also obtained an independent estimate of the rate function itself, by sampling the

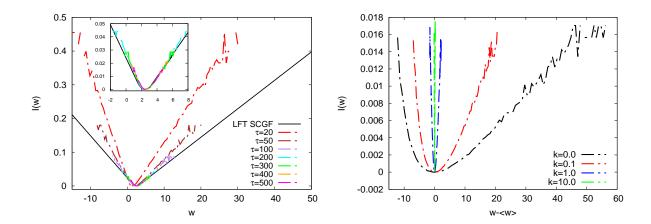


Figure 5: Left: direct numerical estimates of the rate function of the active work for the AOUP in the harmonic potential. The parameters are the same as in Fig. 4. The figure reports also the Legendre-Fenchel transform of the SCGF obtained via cloning (LFT SCGF in the key). The inset shows instead an enlargement of the main figure around the rate functions minima. The rate function displays linear branches on both sides of the minimum. The cloning estimate of the SCGF suggests that the right branch might be truly linear rather than only asymptotically linear as in the free-particle problem. Right: Comparison of rate functions translated horizontally with respect to the mean value at $\tau = 500$ for various k's in the range [0, 10] as reported in the key. Concerning the rate function, no qualitative changes are observed by varying k, even if the rate functions' tails show an increase in their slope with increasing k, sign of the stronger confining action of harmonic potentials with higher k.

active work in direct numerical solutions of Eq. (31). With respect to higher-than-average fluctuations, the difference between a steep $q(\lambda)$, the derivative of which diverges at the boundary of the domain, and a non-steep one is the following: the rate function associated with a steep SCGF is only asymptotically linear, with the slope of the linear branch coinciding with the domain boundary λ_2 , whereas a non-steep SCGF results in a rate function I(w) which is exactly linear after a threshold w^* . The threshold coincides with the limiting slope of the SCGF, i.e. $w^* = g'(\lambda_2)$. The rate function for the harmonically confined AOUP is shown in Fig. 5 and it does, within numerical uncertainty, approach a linear branch right after the minimum. Let us nevertheless stress that our estimate cannot exclude a very steep rise of $g^{\text{harm}}(\lambda)$'s derivative very close to λ_2^{harm} , which would result again in a steep SCGF. Also the left branch of the numerical rate functions appears linear and there are no reasons to expect a different phenomenology of lower-than-average fluctuations with respect to the free problem. However, the finiteness of the cloning SCGF indicates that there might be differences very far in the tails, although such regions cannot be accessed by the numerical techniques at hand. The proposed scenario seems to be robust also with respect to variation of k, taking into account that as k is increased the average active work decreases (Eq. (32)) and fluctuations become generally rarer, as shown in the right panel of Fig. 5.

3.2 Anharmonic potentials

In this section we let the AOUP interact with two anharmonic, radially-symmetric confining potentials. The dynamics obeys Eq. (39): in the first case we examine the potential is $U_{\text{stiff}}(\mathbf{r}) = k_{\text{stiff}}\mathbf{r}^{10}/10$, which we refer to as the 'stiff' potential. In such confining potential the AOUP displays a different steady-state behaviour depending on the Péclet number *Pe*. Three representative cases are shown in Fig. 6, where all the parameters but k_BT are fixed, and we consider the presence and also the absence of the thermal noise $\boldsymbol{\xi}(t)$. For high temperatures and low Péclet, on the left and center, the steady-state distribution of the AOUP position is peaked at the origin, whereas for low temperatures and high Péclet, on the right, it displays an annular peak with a finite radius. We study the large deviations of the active work in the regime of parameters resulting in an annular steady-state distribution for the position in presence of the thermal noise, as in the right panel of Fig. 6, and report here the corresponding results. In the other regime, where the steady-state distribution of the position is peaked at the origin, one would only observe progressively symmetric rate functions, as the thermal contribution to active work fluctuations begins to dominate over the active contribution.

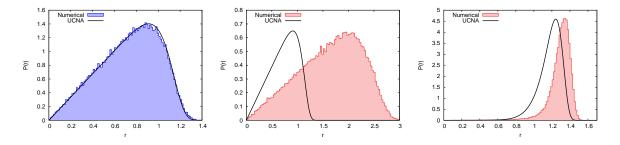


Figure 6: Steady-state distribution of the distance from the center of the well for a single AOUP in the 'stiff' potential $U_{stiff}(\mathbf{r}) = k_{stiff} \mathbf{r}^{10}/10$, both from numerical solutions of the equations of motion and from a Unified Coloured Noise Approximation (UCNA) as in [51]. Left: $T=10^2$ in absence of thermal noise $\boldsymbol{\xi}(t)$. Here the UCNA estimate is in good agreement with the numerical distribution. Center: $T=10^2$ with both thermal and active noise. Here the UCNA result follows only qualitatively the numerical distributions because of the extra thermal noise. Right: $T=5\times10^{-2}$ with thermal noise $\boldsymbol{\xi}(t)$. Even if the agreement is not perfect, the UCNA still gives a qualitative intuition about the numerical distributions, as in the central panel case.

Also in this case we provide an estimate of the SCGF $g^{\text{stiff}}(\lambda)$ obtained via cloning and an estimate of the rate function obtained by sampling the empirical distribution of the active work over several independent numerical solutions, following the method described in subsection 2.3. The results are shown in Fig. 7, with the SCGF on the left and rate function on the right. As in the free (subsection 2.3) and harmonic (subsection 3.1) case, the cloning algorithm returns unphysical results for λ larger than a certain threshold λ_2^{stiff} , indicating that the domain of $g^{\text{stiff}}(\lambda)$ might have an upper extremum. In contrast with the harmonic case, however, our numerical estimates are compatible with a steep SCGF, i.e. with $g^{\text{stiff}}(\lambda)$ reaching an infinite derivative at λ_2^{stiff} . Direct numerical estimates of the rate function indeed do not show any linear branch, supporting the hypothesis of a steep SCGF. For λ large and negative the cloning algorithm behaves as in the harmonic problem: there are no divergences but a higher number of clones would be required for a quantitative estimate of the SCGF.

We have also studied the large deviations of the active work for an AOUP confined in a circular well, which we have modelled with a Weeks-Chandler-Andersen (WCA) potential on the difference between the distance of the AOUP from the origin r and the radius R of the

circular well, i.e.

$$U_{\text{circle}}(\mathbf{r}) = \begin{cases} 0 & \text{for } r < R - 2^{\frac{1}{6}}\sigma \\ U_{LJ}(R-r) - U_{LJ}(2^{1/6}\sigma) & \text{for } r \ge R - 2^{1/6}\sigma \end{cases}$$
(33)

with $U_{\rm LJ}(x)$ the Lennard-Jones potential,

$$U_{\rm LJ}(x) = 4\epsilon \left[\left(\frac{\sigma}{x}\right)^{12} - \left(\frac{\sigma}{x}\right)^6 \right].$$
(34)

We set both the spatial (σ) and energy (ϵ) scales of the Lennard-Jones potential to 1. In practical terms, the AOUP moving in the potential $U_{\text{circle}}(\mathbf{r})$ is free until its distance from the origin reaches $R - 2^{1/6}$, then it is pushed back by the ascending branch of the Lennard-Jones potential. Also for this potential the steady-state distribution of the AOUP position is either annular or peaked at the origin depending on the Péclet number and we focus on the regime where it is annular. Our estimates of SCGF and rate function are shown in Fig. 8 for $R = 5\sigma$. The features of SCGF and rate function are similar to those observed with the stiff potential, therefore we will not comment any further.

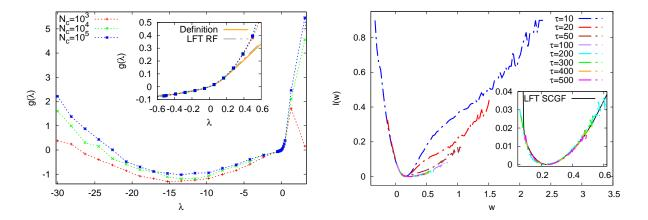


Figure 7: Left: SCGF of the AOUP confined by the 'stiff' potential $U_{stiff}(\mathbf{r}) = k_{stiff} \mathbf{r}^{10}/10$, with $k_{stiff} = 1.0$. As before, the estimates obtained with a different number of clones N_c are compared. Other parameters are $\gamma = 10$, $F_a = 20$ and $k_B T = 0.05$ (the label 'Definition' in the inset key denotes the SCGF evaluated as in Eq. (18) whereas 'LFT RF' denotes the Legendre-Fenchel Transform of the numerical Rate Function at the maximum observation time available). Right: estimate of the rate function from direct numerical solutions of the equations of motion (LFT transform of the cloning SCGF is shown as a black solid line in the inset)

Let us close the section by examining the biased trajectories for the anharmonic potentials considered in this section, reported in Fig. 9 (left panel for the stiff potential, right panel for the circular well). With respect to the harmonic confinement, here the interaction with the potential is crucial for the realisation of both typical and atypical trajectories: this is particularly evident when looking at the biased trajectory of the circular-well problem (right panel of the figure). The typical trajectories (starting from the green dots in the figure) mirror the annular structure of the steady-state distribution of the position. From a dynamical perspective, the AOUP performs a

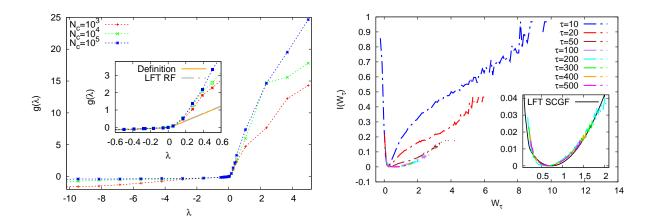


Figure 8: Left: SCGF of the AOUP confined in the circular well Eq. (33) modelled with the WCA potential Eq. (34) and with radius with $R = 5\sigma$. The parameters of the potential are specified in the main text, the choice of other parameters values is the same as in the previous figures (the labels 'Definition' and 'LFT SCGF' in the inset key have the same meaning as in the previous figure). Right: direct numerical estimate of the rate function and LFT transform of the SCGF (black solid line).

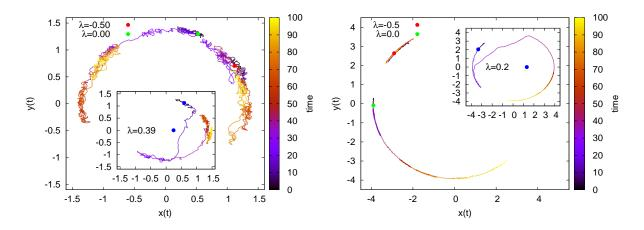


Figure 9: Sample trajectories of the cloned trajectories corresponding to three representative values of λ — positive, negative and zero— in the stiff potential $U_{stiff}(\mathbf{r}) = k_{stiff} \mathbf{r}^{10}/10$, (left) and in the circular well Eq. (33) (right). The starting points are coloured according to the value of λ —blue for positive, red for negative and greed for zero—are sampled from the position distribution of the biased process.

persistent motion along the angular direction, switching between the clockwise and anticlockwise directions. These trajectories still produce a positive active work, although smaller than in the free case. The trajectories with negative λ (starting from the red dots in the figure) are those that produce approximately vanishing active work and they do so by having an unusually persistent active noise, so that the particle sits at a distance from the center such that the active force and potential restoring force are balanced while performing thermal fluctuations. By contrast, a larger-than-average active work can be produced when the active noise is less persistent than usual. Having, for instance, a sudden change in the direction of the active

noise when the particle is pushing against the potential slope would cause the particle to revert its direction and slide down that same slope, thus gaining velocity. It is interesting to notice that the mechanisms leading to higher- or lower-than-average active work in the presence of an anharmonic radially symmetric confining potentials are opposite with respect to those at work in the harmonic and free problems: here highly correlated active noise is required to produce a small active work and anti-correlated active noise results in large active work, whereas, in the free problem, unusually correlated active noise results in higher-than-average active work and anti-correlations cause a reduction of the active work.

4 Active Work Fluctuation Relations

Fluctuation relations have been formulated as general theorems fixing the symmetry of the distribution of observables $\Omega(t)$ which depend on the system trajectory. These theorems were first proved in the context of non equilibrium diffusion processes, where equilibrium systems are perturbed by external fields, and for jump processes that satisfy time reversal invariance and markovianity [70, 71, 72, 73, 74]. Later on, fluctuation relations received a more systematic formulation [52], and have also been considered in the framework of active matter, using the entropy production as significative thermodynamic observable [34, 33, 75, 35, 41].

A (stationary) detailed fluctuation theorem, to which we will refer in the following as fluctuation relation (FR), is said to be satisfied when the time-independent stationary distribution $\Pi(\omega)$ of the functional observable $\omega = \Omega/\tau$ satisfies the identity

$$\frac{1}{\tau} \log \left(\frac{\Pi(\omega)}{\Pi(-\omega)} \right) = c \; \omega \; , \tag{35}$$

with c a constant depending in general on the system and on the observable considered. When the stationary distribution of $\omega(t)$ satisfies also a large deviation principle, i.e. $\Pi(\omega) \equiv e^{-\tau I(\omega)}$ with $I(\omega)$ rate function, the FR takes the following asymptotic form as $\tau \to \infty$,

$$I(\omega) - I(-\omega) = c \ \omega \ . \tag{36}$$

As such, Eq. (36) lacks of the subexponential contributions appearing in general also in the stationary configuration distribution and negligible in the large time limit. The validity of an asymptotical FR can actually be traced down to the following property of the SCGF [70],

$$g(\lambda) = g(c - \lambda). \tag{37}$$

In this section we check the validity of the FR for the active work (per unit time) distributions in the free-particle case and in the presence of confining potentials. Note that the direct check of the FR through the rate function, using Eq. (36), requires the underlying numerical distribution to be significantly sampled for negative values. This condition is not satisfied for all the cases considered so far in this work, thus we resort to simulations with a reduced magnitude of the activity (parameters values are indicated in the caption of Fig. 10 and Fig. 11). Alternatively, we provide also an indirect check of the FR by using the SCGF data shown Fig. 3 and Fig. 4, obtained with the previous choice of parameters trough the cloning algorithm (see Appendix A), in Eq. (37)

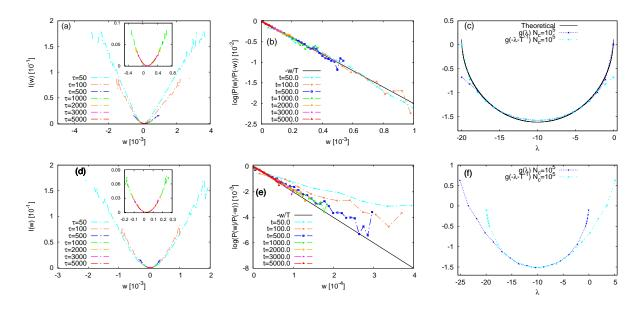


Figure 10: (a) and (d): direct numerical estimates of the rate function of the active work obtained via numerical integration of Eq. (39) in d = 2 respectively (a) for a free AOUP with $\gamma = 10$, $F_a = 0.5$, $k_BT = 0.05$ and (d) for an AOUP confined by the harmonic potential $kr^2/2$ with k = 1.0, $\gamma = 10$, $F_a = 1.0$, $k_BT = 0.05$. The two insets show an enlargement of the main figures around the minima of the rate functions extracted at larger times. (b) and (e): plot of the rate function difference I(w) - I(-w) corresponding respectively to the rate functions in (a) and (d). The black continuous line is -w/T. Note how, especially in the harmonically confined case, the FR reaches a stationary form only after waiting a few persistence times γ_R^{-1} , when the sub-exponential contributions become negligible. (c): SCGF of the free AOUP in d = 2 for T = 0.05, $F_a = 20.0$, $\gamma = 10$. The figure reports $g(\lambda)$ in the case $N_c = 10^5$ taken from Fig. 3, the symmetric plot $g(-\lambda - T^{-1})$ and the analytical result Eq. (19) (black solid line). (f): SCGF of the AOUP in a harmonic potential in d = 2 for T = 0.05, $F_a = 20.0$, $\gamma = 10$. The figure reports $g(\lambda)$ in the case $N_c = 10^5$ taken from Fig. 4 and the symmetric plot $g(-\lambda - T^{-1})$.

In the free-particle case, a simple calculation shows that the SCGF Eq. (19) satisfies the symmetry property Eq. (37) with $c = -T^{-1}$, in fact

$$g\left(-\frac{1}{T}-\lambda\right) = \frac{d}{2}\left(\gamma_R - \sqrt{\gamma_R^2 - 4D_R'\gamma\left(1+\gamma D_T\lambda\right)\lambda}\right) = g(\lambda) \ . \tag{38}$$

Indeed, Fig. 10(c) shows that the SCGF $g(\lambda)$ taken from Fig. 3 and $g(-\lambda - T^{-1})$ overlap well, apart from the last points on the left-hand and on the right-hand side of the figure which are affected by the convergence problems detailed in subsection 2.3. Therefore, we can assert that a FR for the free-particle active work is satisfied with slope $c = -T^{-1}$. A direct proof of the validity of this theorem can also be obtained using the rate function Eq. (30): after some algebra, we find the result I(w) - I(-w) = -w/T, valid for every choice of parameters. For the sake of completeness, panels (a) and (b) of Fig. 10 provide numerical support to this result. In particular, panel (a) shows the rate functions of the active work evaluated through direct sampling setting a lower activity, as indicated in the caption, while panel (b) shows the FR at various times computed using rate functions from panel (a).

The equivalence between the constant c and the negative inverse bath temperature holds for a large class of models and dynamical observables [52]. Among these observables there is the entropy production, which, let us remark, is proportional to the active work defined in Eq. (2) provided the self-propulsion velocity v(t) is considered even under time reversal transformation [27, 23]. In general, one can define a fluctuation-relation temperature T_{FR} such that $c = -T_{FR}^{-1}$, and compare it with other quantities such as the kinetic temperature T_{kin} , defined from the equipartition theorem, and the effective temperature $T_{eff}(t)$ defined from the fluctuation-dissipation theorem [53, 54, 55]. Hereafter we consider the value of $T_{eff}(t)$ measured in the long time limit, where it reaches a constant value, so we drop the explicit time dependence (See Appendix B for more details). As reported in the appendix, we can compute these quantities analytically in the free AOUP case, and find that their values grow quadratically with the Péclet number with different functional forms, making them distinguishable with respect to each other and to the bath temperature. For the the free AOUP, we have that $T_{FR} = T$.

Concerning the confined AOUP, we resort to numerics to measure the T_{FR} for some representative cases and compare it with the values of T, T_{kin} and T_{eff} . For the harmonic potential, we checked directly the FR using a lower activity than that reported in Fig. 4 and Fig. 5, in order to be able to sample also negative values of the active work (panel (d) of Fig. 10) and evaluate Eq. (35). From the results reported in panel (e) it is evident that, similarly to the free-particle case, the slope of the curves is compatible with $T_{FR} = T$. We remark that in this low-activity case the bath temperature T = 0.05 is essentially indistinguishable from the kinetic and effective temperatures $T_{kin} \simeq 0.0500$ and $T_{eff} \simeq 0.0505$, whose exact asymptotic expressions are reported in Appendix B. In the high-activity case we can estimate T_{FR} by using the SCGF of Fig. 4. Panel (f) of Fig. 10 shows that the SCGF satisfies the same symmetry property of the free-particle case $g(\lambda) = g(-\lambda - T^{-1})$ near the function minimum, so that $T_{FR} = T = 0.05$. In the high-activity case the three temperatures are now perfectly distinguishable (T = 0.05, $T_{kin} \simeq 0.1804$ and $T_{eff} \simeq 87.1199$), and thus we conclude that only the bath temperature is compatible with T_{FR} .

For the stiff potential $U_{stiff}(\mathbf{r}) = k_{stiff}\mathbf{r}^{10}/10$ we report in Fig. 11 the results of the analysis of the FR for two significative choices of parameters, giving rise respectively to a center-peaked stationary position distribution (low-activity) and to an annular one (high-activity), as described in subsection 3.2. In panels (a) and (b), the choice is such that the position distribution of the confined AOUP is peaked at the center, as in Fig. 6 center panel. In this case, as it can be seen from panel (b), a FR is again satisfied with a slope compatible with $T_{FR} = T = 0.05$, which is indistinguishable from $T_{kin} \simeq 0.0499(\pm 0.01\%)$, but lower than $T_{eff} \simeq 0.0717(\pm 0.01\%)$ (both temperatures are measured numerically in this case). For higher activity (panels (c) and (d)), the position distribution of the confined AOUP is annular with finite radius, as in Fig. 6 right panel. In this case, the FR reported in panel (d) is again satisfied, but with a $T_{FR} \simeq 0.4887(\pm 4.9\%)$ much larger than the bath temperature T = 0.05. Here, a comparison with $T_{kin} \simeq 0.0444(\pm 0.001\%)$ and $T_{eff} \simeq 0.4775(\pm 0.01\%)$ shows that $T_{FR} = T_{eff}$ within numerical accuracy. This difference between low and high activity can be justified by the fact that in the former case the particle dynamics takes place near the potential minimum, while in the latter case it does not.

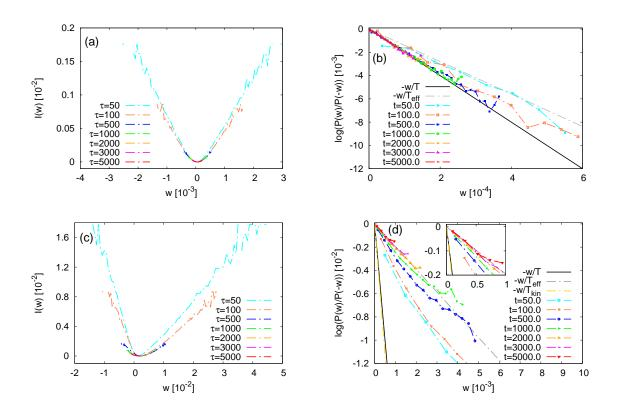


Figure 11: (a) and (c): direct numerical estimates of the rate function of the active work for an AOUP confined by the anharmonic potential $k_{stiff}r^{10}/10$ in d = 2 respectively for the parameter choice T = 0.05, $F_a = 0.5$, $\gamma = 10$, $k_{stiff} = 1.0$, corresponding to a center-peaked position distribution, and T = 0.05, $F_a = 10.0$, $\gamma = 100$, $k_{stiff} = 1.0$, corresponding to a finite radius annular position distribution, at different simulation times, as reported in the legends. (b) and (d): plot of the rate function difference I(w) - I(-w) corresponding respectively to the rate functions in (a) and (c). The black continuous line is -w/T, while the yellow dot-dashed line and the grey dot-dashed lines are respectively $-w/T_{eff}$ and $-w/T_{kin}$ (see main text). The inset in (d) shows an enlargement of the main figure around the origin. Note how in both cases the stationary form of the fluctuation theorem is reached after a few persistence times γ_R^{-1} .

5 Conclusions

In this paper we have studied the large deviations of the time-averaged power injected by the self-propulsion force—or active work—for an Active Ornstein-Uhlenbeck Particle (AOUP) interacting with a confining potential. We have examined, in particular, four cases: the free particle case, without any confining potential; the harmonic case, with a quadratic potential; two anharmonic potentials, namely a 'stiff' potential growing as r^{10} and a circular well modelled with a WCA potential.

For the free-particle case, we have obtained the rate function of the active work in general dimension d exactly from saddle-point calculations of the inverse Laplace transform of the CGF. The corresponding SCGF was recently computed for d=2 in [40] by solving a tilted eigenvalue problem. The rate function of the free problem can also be obtained from the SCGF via Legendre-Fenchel transform. This might lead to erroneous results when the cumulant generating function displays diverging sub-exponential contributions [26]. Our analysis takes such contributions into account, but we show that, at variance with the corresponding passive problem [26], the interplay between thermal and active noise causes the non-analyticities stemming from sub-exponential contributions to be covered by those of the SCGF, showing that estimating the rate function as a Legendre-Fenchel transform of the SCGF yields the correct result.

For the confining potentials, we estimated the RF and the SCGF numerically. For a quadratic confining potential, we find the development of linear tails and a similar phenomenology of the free-particle case. These tails suggest the presence of a typical condensation transition due to a *sticking of the saddle-point* mechanism [76, 77, 78, 79, 80], which would lead to a rate function growing linearly with the active work after a certain threshold—further analytical and numerical investigations will be needed to demonstrate this point.

For a general nonlinear confining potential, the AOUP will push against the slope of the potential in steady state when the Péclet number is sufficiently high. We characterized the SCGF of the active work for two representative nonlinear potentials and found that they do not show any singular behaviour despite accumulation effects at the boundaries. We found that lower-than-average fluctuations of the active work correspond to particles pushing against the potential and are realised with highly correlated kicks always pointing against the direction of the potential slope. Higher-than-average fluctuations correspond instead to particles which move in circles for most of the observation time. It would be of interest, in this respect, to extend the analysis to ensembles of interacting AOUPs. Such systems are known to display similar macroscopic average properties to those of system of interacting Active Brownian Particles [23], thus it is a natural question whether the analogy extends to features related to rare fluctuations [20, 21].

Finally, we have studied the fluctuation relation for active work fluctuations in three different situations: the free-particle case, the harmonically confined AOUP and the AOUP confined by the stiff anharmonic potential. In particular, we defined a typical temperature T_{FR} stemming from the fluctuation relation slope. For the free-particle case, we proved analytically that the fluctuation relation is satisfied with $T_{FR} = T$, and supported the results with numerical simulations. For the harmonically confined AOUP, we found numerically that the fluctuation relation is satisfied with $T_{FR} = T$, and that this result is independent of the activity. For the anharmonically confined AOUP, we found that low-activity AOUP satisfies the fluctuation relation with $T_{FR} = T$, while high-activity AOUP have a much higher value of T_{FR} than the bath temperature, which is equal to an effective temperature T_{eff} estimated independently using the fluctuation-dissipation theorem. This increase in the effective temperature corresponds to giving rise to an annular position distribution instead of a center-peaked one when increasing the activity.

These results could be connected in some way to recent works showing that in the AOUP model the entropy production rate is different from zero only when the particle is under the action of a more-than-quadratical potential [35, 33, 34]. In order to better understand this possible connection, the role of the effective temperature and the general behaviour of active systems, a more in-depth analysis of fluctuation theorems for active systems could be of interest. We then leave as a future possible work further extensions of our results to analytical and numerical checks of fluctuation relations.

A Details on numerical integration methods

The first method we applied consists in performing numerical integration in two dimensions of the equations

$$m\ddot{\boldsymbol{r}}(t) = -\gamma \dot{\boldsymbol{r}}(t) + \gamma \boldsymbol{v}(t) - \nabla U(\boldsymbol{r}(t), t) + \gamma \sqrt{2D_T} \boldsymbol{\xi}(t), \qquad (39)$$

which includes the inertial term $m\ddot{r}(t)$, with m the mass of the particle and in which different potentials expressions are considered. The equations are integrated using the Vanden-Eijnden-Ciccotti algorithm [81]. The parameter choice is different, as indicated in the figures caption in each section, but in general we choose the mass m = 1 and the friction coefficient γ in such a way that the ratio $m/\gamma \ll 1$ and the system can always be considered as effectively overdamped for timescales larger than the inertial time $t_I = m/\gamma = 0.1$. We use as integrating timestep dt = 0.01, and evolve the system up to a maximum observation time of order $\tau \sim 10^3$, or $10^5 dt$, computing the active work directly from the definition Eq. (2). The empirical distributions of the active work are obtained by integrating the dynamics for $N_c = 10^5$ independent realisations of the stochastic forces, with initial conditions sampled from equilibrated systems evolved for $\tau_{eq} = 10^2 >> t_I$.

The second method we use to estimate the rate function is the cloning algorithm, an algorithm based on importance sampling ideas and described briefly as follows. A large number N_c of copies, or clones, of the system is evolved simultaneously using the same integration scheme described in the previous paragraph. Copies are then cloned or pruned depending on the value of the active work so as to generate a biased ensemble with a lower- or higher-than-usual average active work. Specifically, we divide the entire simulation time interval τ in M subintervals such that $\tau = M \Delta t$, with $\Delta t = 1$ (corresponding to 100 timesteps). We compute the active work of each copy after every time interval Δt and we register the values $\Delta W_t^a = W_{t+\Delta t}^a - W_t^a$, with a the copy index, together with the weighted sum over all copies $G_t(\lambda) = \sum_b e^{\lambda \Delta W_t^b}$. λ is the biasing parameter, coinciding with the argument of the cumulant generating function. Thus an integer score n^a is assigned to each copy according to

$$n_a = \left\lfloor \frac{e^{\lambda \Delta W_t^a}}{G_t(\lambda)} N_c + \zeta \right\rfloor \quad , \tag{40}$$

where ζ is a random number uniformly distributed in [0, 1] and [.] denotes the lower integer part. For λ positive, trajectories with a higher ΔW_t^a will have a higher score. Each copy a with positive score is then cloned so that it appears n_a times, whereas copies with $n_a = 0$ are pruned. After this step, copies are deleted or cloned at random in order to keep the number of copies constant. After repeating this evolve-and-clone procedure for the M steps, the SCGF can be estimated as

$$g_{\tau}(\lambda) = \frac{1}{\tau} \log \hat{\Pi}(\lambda) \simeq \frac{1}{(M-1)\Delta t} \sum_{t=0}^{M-1} \log \left(\frac{G_t(\lambda)}{N_c}\right).$$
(41)

B Effective and Kinetic temperature

In this appendix we recall how the effective and kinetic temperatures can be defined on the basis of the fluctuation-dissipation relation and of the equipartition theorem (see e.g. [53, 54, 55]).

Concerning the effective temperature, the starting point is just the equilibrium fluctuationdissipation relation

$$2T\chi(t',t) = \Delta^2(t',t) , \qquad (42)$$

where

$$\Delta^2(t',t) = \langle [\mathbf{r}(t) - \mathbf{r}(t')]^2 \rangle$$

is the total mean square displacement and

$$\chi(t',t) = \int_{t'}^{t} dt'' \sum_{\alpha=1}^{d} R_{\alpha\alpha}(t'',t)$$

is the integrated linear response, with

$$R_{\alpha\beta}(t',t) = \frac{\delta \left\langle r_{\alpha}(t) \right\rangle_{h}^{\lambda}}{\delta h_{\beta}^{\lambda}(t')} \bigg|_{h_{\beta}^{\lambda}=0}$$

linear response of the system, α, β dimension indices, d dimension of the system and $h_{\beta}^{\lambda}(t')$ an external perturbation depending on the parameter λ . The idea is to exploit Eq. (42) to define in the active out-of-equilibrium system the time dependent effective temperature

$$T_{eff}(t',t) = \frac{\Delta^2(t',t)}{2\chi(t',t)} .$$
(43)

The kinetic temperature is instead defined exploiting the velocity fluctuations and the equipartition theorem. From the latter, we can in fact write for each degree of freedom i of a system that

$$\frac{1}{2}m\left<\dot{\mathbf{r}}_{i}^{2}(t)\right>=\frac{1}{2}k_{B}T_{kin}(t)$$

where k_B is the Boltzmann constant and $\langle \ldots \rangle$ denotes an ensemble mean. From this expression one simply obtains the kinetic temperature definition as

$$T_{kin}(t) = \frac{m \langle \dot{\mathbf{r}}_i^2(t) \rangle}{k_B} .$$
(44)

In the free-particle case, we can use the expressions for the mean square displacement and the mean value of the squared velocity reported in [82], and the computed integrated response function

$$\chi(t',t) = \frac{t-t'}{\gamma} \, .$$

with γ the bath friction coefficient. We find that in the limit $t \to \infty$

$$T_{kin}(t) \longrightarrow T + \left(\frac{F_a}{m}\right)^2 \frac{D'_R}{\gamma_R} \frac{1}{\gamma} \frac{1}{(\gamma_R + \frac{\gamma}{m})}$$

and

$$T_{eff}(t) \longrightarrow T + \left(\frac{F_a}{m}\right)^2 \frac{D'_R}{\gamma_R} \frac{1}{\gamma^2 \gamma_R}$$

with t' = 0. In these formulas both $T_{kin}(t)$ and $T_{eff}(t)$ reach a constant value for large enough times and have both a quadratic dependence on the Pe but with a different functional form, such that they can be distinguished with respect to each other and from the bath temperature T when Pe is sufficiently high.

We can provide the expression for $T_{eff}(t)$ and $T_{kin}(t)$ also in the harmonically confined case $(U(\mathbf{r}) = k\mathbf{r}^2/2)$. Using the expressions for the mean square displacement and the mean value of the squared velocity reported in [82] for a harmonically confined AOUP, and the integrated linear response

$$\chi(t',t) = \frac{1 - e^{-\frac{\gamma}{k}(t'-t)}}{k} ,$$

with γ the bath friction coefficient and k the elastic constant of the harmonic potential, we find that in the limit $t \to \infty$

$$T_{kin}(t) \longrightarrow T + \left(\frac{F_a}{m}\right)^2 \frac{D'_R}{\gamma_R} \frac{1}{\gamma} \frac{1}{(\gamma_R + \frac{\gamma}{m} + \frac{k}{m\gamma_R})}$$

and

$$T_{eff}(t) \longrightarrow T + \left(\frac{F_a}{m}\right)^2 \frac{D'_R}{\gamma_R} \frac{1}{\gamma} \frac{1 + \frac{\gamma}{m\gamma_R}}{(\gamma_R + \frac{\gamma}{m} + \frac{k}{m\gamma_R})}$$

with t' = 0. Similarly to the free-particle case, both temperatures reach a constant value for large times.

In the anharmonically confined case $(U_{stiff}(\mathbf{r}) = k_{stiff}\mathbf{r}^{10}/10)$, we estimated $T_{eff}(t)$ and $T_{kin}(t)$ numerically. The former was estimated directly using the definition Eq. (44). The latter was estimated from the definition Eq. (43), measuring independently $\Delta^2(t)$ and $\chi(t)$. $\Delta^2(t)$ was measured as the x-component mean square displacement, while for $\chi(t)$ we applied a constant force h in the x-direction. We chose h = 0.2 in order for the force to be small enough to remain in the linear regime and high enough to overcome the large fluctuation effects. In Fig. 12 left panel we report $\chi(t)$ and $\Delta^2(t)$ in a high-activity case with $F_a = 10.0$, $\gamma = 100$, T = 0.05. Note that these functions reach a constant value after a few permanence times γ_R^{-1} . In Fig. 12 right panel we report instead $T_{eff}(t)$. Notice that for times smaller than the persistence time, $t << \gamma_R^{-1}$, $T_{eff}(t) = T$, with T the bath temperature. For $t >> \gamma_R^{-1}$, instead, we reach a fitted value of $T_{kin} \simeq 0.0444(\pm 0.001\%)$. We also estimated the two temperatures for a low-activity case, with $F_a = 0.5$, $\gamma = 10$, T = 0.05. In this case the numerical measurements yield $T_{kin} \simeq 0.0499(\pm 0.01\%)$ and for large times $T_{eff} \simeq 0.0717(\pm 0.01\%)$.

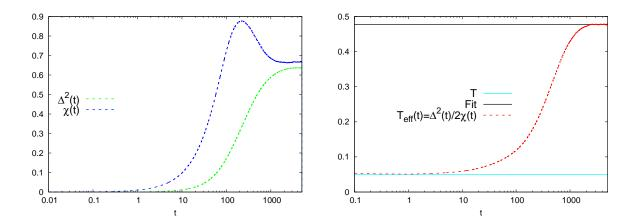


Figure 12: Left: direct numerical estimates of the x-component mean square displacement $\Delta^2(t)$ (green dashed line) and of the x-component integrated linear response $\chi(t)$ (blue dashed line) for an AOUP in the stiff potential $(U_{stiff}(\mathbf{r}) = k_{stiff}\mathbf{r}^{10}/10)$ for the parameter choice T = 0.05, $F_a = 10.0$, $\gamma = 100$, $k_{stiff} = 1.0$. The integrated linear response is obtained simulating the AOUP in presence of a constant force h = 0.2 acting in the x direction and considering $N_c = 3 \cdot 10^6$ independent evolutions of the biased system. Right: effective temperature $T_{eff}(t)$ (red dashed line) obtained from Eq. (43), using $\Delta^2(t)$ and $\chi(t)$ of the left panel. As a reference, we report also the value of the bath temperature T (cyan solid line) and the fitted effective temperature at large times $T_{eff} = 0.4775(\pm 0.01\%)$ (black solid line).

References

- Marchetti M C, Joanny J F, Ramaswamy S, Liverpool T B, Prost J, Rao M and Simha R A 2013 <u>Rev. Mod. Phys.</u> 85(3) 1143-1189 URL https://link.aps.org/doi/10.1103/ RevModPhys.85.1143
- [2] Étienne Fodor and Cristina Marchetti M 2018 Physica A 504 106-120 ISSN 0378-4371 lecture Notes of the 14th International Summer School on Fundamental Problems in Statistical Physics URL https://www.sciencedirect.com/science/article/ pii/S0378437117313869
- [3] Ramaswamy S 2010 <u>Annu. Rev. Condens. Matter Phys.</u> 1 323-345 URL https://doi. org/10.1146/annurev-conmatphys-070909-104101
- [4] Toner J, Tu Y and Ramaswamy S 2005 <u>Annals of Physics</u> 318 170-244 ISSN 0003-4916 special Issue URL https://www.sciencedirect.com/science/article/pii/ S0003491605000540
- [5] Dombrowski C, Cisneros L, Chatkaew S, Goldstein R E and Kessler J O 2004 <u>Phys. Rev.</u> Lett. 93(9) 098103 URL https://link.aps.org/doi/10.1103/PhysRevLett.93.098103
- [6] Cisneros L H, Cortez R, Dombrowski C, Goldstein R E and Kessler J O 2007 Exp. Fluids 43 737-753 URL https://link.springer.com/article/10.1007%2Fs00348-007-0387-y# citeas

- [7] Guillot C and Lecuit T 2013 Science 340 1185-1189 (Preprint https: //science.sciencemag.org/content/340/6137/1185.full.pdf) URL https: //science.sciencemag.org/content/340/6137/1185
- [8] Bi D, Yang X, Marchetti M C and Manning M L 2016 Phys. Rev. X 6(2) 021011 URL https://link.aps.org/doi/10.1103/PhysRevX.6.021011
- [9] Buhl J, Sumpter D J T, Couzin I D, Hale J J, Despland E, Miller E R and Simpson S J 2006 <u>Science</u> 312 1402–1406 URL https://science.sciencemag.org/content/312/ 5778/1402
- [10] Cavagna A and Giardina I 2014 <u>Annu. Rev. Condens. Matter Phys.</u> 5 183–207 URL https: //doi.org/10.1146/annurev-conmatphys-031113-133834
- [11] Narayan V, Ramaswamy S and Menon N 2007 Science **317** 105–108
- [12] Kudrolli A, Lumay G, Volfson D and Tsimring L S 2008 Phys. Rev. Lett. 100(5) 058001 URL https://link.aps.org/doi/10.1103/PhysRevLett.100.058001
- [13] Palacci J, Sacanna S, Steinberg A P, Pine D J and Chaikin P M 2013 <u>Science</u> 339 936–940 URL https://science.sciencemag.org/content/339/6122/936
- [14] Ibele M, Mallouk T and Sen A 2009 <u>Angew. Chem. Int. Ed.</u> 48 3308-3312 URL https: //onlinelibrary.wiley.com/doi/abs/10.1002/anie.200804704
- [15] Tailleur J and Cates M E 2008 Phys. Rev. Lett. 100(21) 218103 URL https://link.aps. org/doi/10.1103/PhysRevLett.100.218103
- [16] Ginelli F, Peruani F, Bär M and Chaté H 2010 Phys. Rev. Lett. 104(18) 184502 URL https://link.aps.org/doi/10.1103/PhysRevLett.104.184502
- [17] Fily Y and Marchetti M C 2012 Phys. Rev. Lett. 108(23) 235702 URL https://link. aps.org/doi/10.1103/PhysRevLett.108.235702
- [18] Redner G S, Hagan M F and Baskaran A 2013 <u>Phys. Rev. Lett.</u> 110(5) 055701 URL https://link.aps.org/doi/10.1103/PhysRevLett.110.055701
- [19] Cates M E and Tailleur J 2015 <u>Annu. Rev. Condens. Matter Phys.</u> 6 219–244 URL https: //doi.org/10.1146/annurev-conmatphys-031214-014710
- [20] Cagnetta F, Corberi F, Gonnella G and Suma A 2017 Phys. Rev. Lett. 119(15) 158002 URL https://link.aps.org/doi/10.1103/PhysRevLett.119.158002
- [21] Nemoto T, Fodor E, Cates M E, Jack R L and Tailleur J 2019 Phys. Rev. E 99(2) 022605 URL https://journals.aps.org/pre/abstract/10.1103/PhysRevE.99.022605
- [22] Chiarantoni P, Cagnetta F, Corberi F, Gonnella G and Suma A 2020 J. Phys. A Math. Theor. 53 36LT02 URL https://doi.org/10.1088/1751-8121/ab8f3c
- [23] Keta Y E, Fodor E, van Wijland F, Cates M E and Jack R L 2021 Phys. Rev. E 103(2) 022603 URL https://link.aps.org/doi/10.1103/PhysRevE.103.022603

- [24] Mori F, Doussal P L, Majumdar S N and Schehr G 2021 arXiv preprint arXiv:2103.04637
- [25] Lecomte V, Appert-Rolland C and Van Wijland F 2007 J. Stat. Phys. 127 51-106 URL https://link.springer.com/article/10.1007/s10955-006-9254-0#citeas
- [26] Farago J 2002 J. Stat. Phys. 107 781-803 URL https://link.springer.com/article/ 10.1023/A:1014538214117#article-info
- [27] Dabelow L, Bo S and Eichhorn R 2019 Phys. Rev. X 9(2) 021009 URL https://link. aps.org/doi/10.1103/PhysRevX.9.021009
- [28] Gradenigo G and Majumdar S N 2019 Journal of Statistical Mechanics: Theory and Experiment 2019 053206 URL https://doi.org/10.1088/1742-5468/ab11be
- [29] Mori F, Le Doussal P, Majumdar S N and Schehr G 2020 Phys. Rev. Lett. 124(9) 090603 URL https://link.aps.org/doi/10.1103/PhysRevLett.124.090603
- [30] Mori F, Le Doussal P, Majumdar S N and Schehr G 2020 Phys. Rev. E 102(4) 042133 URL https://link.aps.org/doi/10.1103/PhysRevE.102.042133
- [31] Mori F, Doussal P L, Majumdar S N and Scehr G 2021 https://arxiv.org/abs/2103.04637
- [32] Szamel G 2014 Phys. Rev. E 90(1) 012111 URL https://journals.aps.org/pre/ abstract/10.1103/PhysRevE.90.012111
- [33] Martin D, O'Byrne J, Cates M E, Fodor E, Nardini C, Tailleur J and van Wijland F 2021
 <u>Phys. Rev. E</u> 103(3) 032607 URL https://link.aps.org/doi/10.1103/PhysRevE.103.
 032607
- [34] Fodor E, Nardini C, Cates M E, Tailleur J, Visco P and van Wijland F 2016 Phys. Rev. Lett. 117(3) 038103 URL https://link.aps.org/doi/10.1103/PhysRevLett.117.038103
- [35] Caprini L, Marconi U M B, Puglisi A and Vulpiani A 2019 J. Stat. Mech. Theory Exp. 2019 053203 URL https://doi.org/10.1088/1742-5468/ab14dd
- [36] Koumakis N, Maggi C and Di Leonardo R 2014 Soft Matter 10(31) 5695–5701 URL http: //dx.doi.org/10.1039/C4SM00665H
- [37] Maggi C, Paoluzzi M, Pellicciotta N, Lepore A, Angelani L and Di Leonardo R 2014 Phys. <u>Rev. Lett.</u> 113(23) 238303 URL https://link.aps.org/doi/10.1103/PhysRevLett. 113.238303
- [38] Sekimoto K 1997 Journal of the physical society of Japan 66 1234–1237
- [39] Shankar S and Marchetti M C 2018 Phys. Rev. E 98(2) 020604 URL https://link.aps. org/doi/10.1103/PhysRevE.98.020604
- [40] GrandPre T, Klymko K, Mandadapu K K and Limmer D T 2021 Phys. Rev. E 103(1) 012613 URL https://link.aps.org/doi/10.1103/PhysRevE.103.012613

- [41] Mandal D, Klymko K and DeWeese M R 2017 Phys. Rev. Lett. 119(25) 258001 URL https://link.aps.org/doi/10.1103/PhysRevLett.119.258001
- [42] Pietzonka P and Seifert U 2017 Journal of Physics A: Mathematical and Theoretical 51 01LT01 URL https://doi.org/10.1088%2F1751-8121%2Faa91b9
- [43] Ekeh T, Cates M E and Fodor E 2020 Phys. Rev. E **102**(1) 010101 URL https: //journals.aps.org/pre/abstract/10.1103/PhysRevE.102.010101
- [44] Whitelam S, Klymko K and Mandal D 2018 <u>The Journal of Chemical Physics</u> 148 154902 URL https://doi.org/10.1063/1.5023403
- [45] Tociu L, Fodor E, Nemoto T and Vaikuntanathan S 2019 Phys. Rev. X 9(4) 041026 URL https://journals.aps.org/prx/abstract/10.1103/PhysRevX.9.041026
- [46] Cagnetta F and Mallmin E 2020 Phys. Rev. E 101(2) 022130 URL https://journals. aps.org/pre/abstract/10.1103/PhysRevE.101.022130
- [47] Fodor É, Nemoto T and Vaikuntanathan S 2020 <u>New J. Phys.</u> 22 013052 URL https: //doi.org/10.1088/1367-2630/ab6353
- [48] Cugliandolo L F, Digregorio P, Gonnella G and Suma A 2017 Phys. Rev. Lett. 119(26) 268002 URL https://link.aps.org/doi/10.1103/PhysRevLett.119.268002
- [49] Digregorio P, Levis D, Suma A, Cugliandolo L F, Gonnella G and Pagonabarraga I 2018 Phys. Rev. Lett. 121(9) 098003 URL https://link.aps.org/doi/10.1103/ PhysRevLett.121.098003
- [50] Caporusso C B, Digregorio P, Levis D, Cugliandolo L F and Gonnella G 2020 Phys. <u>Rev. Lett.</u> 125(17) 178004 URL https://link.aps.org/doi/10.1103/PhysRevLett. 125.178004
- [51] Das S, Gompper G and Winkler R G 2018 <u>New J. Phys.</u> 20 015001 URL https://doi. org/10.1088/1367-2630/aa9d4b
- [52] Seifert U 2012 <u>Reports on Progress in Physics</u> 75 126001 URL https://doi.org/10.1088/ 0034-4885/75/12/126001
- [53] Cugliandolo L F 2011 Journal of Physics A: Mathematical and Theoretical 44 483001 URL https://doi.org/10.1088/1751-8113/44/48/483001
- [54] Petrelli I, Cugliandolo L F, Gonnella G and Suma A 2020 Phys. Rev. E 102(1) 012609 URL https://link.aps.org/doi/10.1103/PhysRevE.102.012609
- [55] Suma A, Gonnella G, Laghezza G, Lamura A, Mossa A and Cugliandolo L F 2014 Phys. Rev. E 90(5) 052130 URL https://link.aps.org/doi/10.1103/PhysRevE.90.052130
- [56] Giardinà C, Kurchan J and Peliti L 2006 Phys. Rev. Lett. 96(12) 120603 URL https: //link.aps.org/doi/10.1103/PhysRevLett.96.120603

- [57] Tailleur J and Lecomte V 2009 <u>AIP Conf. Proc.</u> 1091 212-219 URL https://aip. scitation.org/doi/abs/10.1063/1.3082284
- [58] Nemoto T, Bouchet F, Jack R L and Lecomte V 2016 Phys. Rev. E 93(6) 062123 URL https://link.aps.org/doi/10.1103/PhysRevE.93.062123
- [59] Touchette H 2009 Physics Reports 478 1-69 ISSN 0370-1573 URL https://www.sciencedirect.com/science/article/pii/S0370157309001410
- [60] Ellis R S 1995 <u>Scand. Actuar. J.</u> 1995 97–142 URL https://doi.org/10.1080/03461238. 1995.10413952
- [61] Hattori M and Abe S 2016 Physica A: Statistical Mechanics and its Applications 451 198-204 ISSN 0378-4371 URL https://www.sciencedirect.com/science/article/pii/ S0378437116000996
- [62] Gardiner C W et al. 1985 Handbook of stochastic methods vol 3 (springer Berlin)
- [63] Wiegel F W 1986 Introduction to path-integral methods in physics and polymer science (World Scientific)
- [64] Bender C M and Orzsag S A 1978 Advanced Mathematical Methods for Scientists and Engineers 1st ed (Mc Graw-Hill Book Company)
- [65] Dhar A, Kundu A, Majumdar S N, Sabhapandit S and Schehr G 2019 Phys. Rev. E 99(3) 032132 URL https://link.aps.org/doi/10.1103/PhysRevE.99.032132
- [66] Dauchot O and Démery V 2019 Phys. Rev. Lett. 122(6) 068002 URL https://link.aps. org/doi/10.1103/PhysRevLett.122.068002
- [67] Basu U, Majumdar S N, Rosso A and Schehr G 2019 Phys. Rev. E 100(6) 062116 URL https://link.aps.org/doi/10.1103/PhysRevE.100.062116
- [68] Malakar K, Das A, Kundu A, Kumar K V and Dhar A 2020 Phys. Rev. E 101(2) 022610 URL https://link.aps.org/doi/10.1103/PhysRevE.101.022610
- [69] Cengio S D, Levis D and Pagonabarraga I 2020 arXiv preprint arXiv:2007.07322
- [70] Lebowitz J L and Spohn H 1999 Journal of Statistical Physics 95 333-365 URL https: //link.springer.com/article/10.1023/A:1004589714161#article-info
- [71] Gallavotti G and Cohen E G D 1995 Journal of Statistical Physics 80 931-970 URL https: //link.springer.com/article/10.1007/BF02179860#citeas
- [72] Kurchan J 1998 Journal of Physics A: Mathematical and General **31** 3719–3729 URL https://doi.org/10.1088/0305-4470/31/16/003
- [73] Jarzynski C and Wójcik D K 2004 Phys. Rev. Lett. 92(23) 230602 URL https://link. aps.org/doi/10.1103/PhysRevLett.92.230602

- [74] Seifert U 2005 Phys. Rev. Lett. 95(4) 040602 URL https://link.aps.org/doi/10.1103/ PhysRevLett.95.040602
- [75] E Fodor R L J and Cates M E 2021 arXIV preprint arXiv: 2104.06634
- [76] Berlin T H and Kac M 1952 Phys. Rev. 86(6) 821-835 URL https://link.aps.org/doi/ 10.1103/PhysRev.86.821
- [77] Harris R J, Rákos A and Schütz G M 2005 J. Stat. Mech. Theory Exp. 2005 P08003– P08003 URL https://doi.org/10.1088/1742-5468/2005/08/p08003
- [78] Szavits-Nossan J, Evans M R and Majumdar S N 2014 Phys. Rev. Lett. 112(2) 020602 URL https://link.aps.org/doi/10.1103/PhysRevLett.112.020602
- [79] Zannetti M, Corberi F and Gonnella G 2014 Phys. Rev. E 90(1) 012143 URL https: //link.aps.org/doi/10.1103/PhysRevE.90.012143
- [80] Mallmin E, Blythe R A and Evans M R 2019 J. Phys. A Math. Theor. 52 425002 URL https://doi.org/10.1088/1751-8121/ab4349
- [81] Vanden-Eijnden E and Ciccotti G 2006 <u>Chemical Physics Letters</u> 429 310-316 ISSN 0009-2614 URL https://www.sciencedirect.com/science/article/pii/ S0009261406011092
- [82] Caprini L and Marconi U M B 2021 Journal of Chemical Physics 154