# Naive Automated Machine Learning - A Late Baseline for AutoML

Felix Mohr, Marcel Wever

March 22, 2021

#### Abstract

Automated Machine Learning (AutoML) is the problem of automatically finding the pipeline with the best generalization performance on some given dataset. AutoML has received enormous attention in the last decade and has been addressed with sophisticated black-box optimization techniques such as Bayesian Optimization, Grammar-Based Genetic Algorithms, and tree search algorithms. In contrast to those approaches, we present Naive AutoML, a very simple solution to AutoML that exploits important meta-knowledge about machine learning problems and makes simplifying, yet, effective assumptions to quickly come to high-quality solutions. While Naive AutoML can be considered a baseline for the highly sophisticated black-box solvers, we empirically show that those solvers are not able to outperform Naive AutoML; sometimes the contrary is true. On the other hand, Naive AutoML comes with strong advantages such as interpretability and flexibility and poses a strong challenge to current tools.

## 1 Introduction

Automated machine learning (AutoML) is the problem of automatically finding the data transformation and learning algorithms with the best generalization performance on a given dataset. The combination of such algorithms is typically called machine learning *pipeline*, because several algorithms for data manipulation and analysis are concatenated sequentially. To optimize such a machine learning pipeline, important decisions do not only include the learning algorithm itself but also its parameters as well as a definition of which features should be used by the learner. The latter decision is often implicitly resolved by choosing and configuring feature pre-processing algorithms.

Surprisingly, all common AutoML approaches solve the problem with a general-purpose black-box optimization technique without explicitly using knowledge about the AutoML problem [28, 6]. The main argument behind this approach and the alleged superiority of AutoML tools over human data scientists is that a lot of decisions for the pipeline need to be made *simultaneously*, which cannot be easily achieved in a sequential optimization process a human expert would pursue. The surprising part is that imitating a human data scientist seems a natural baseline, but never have the outcomes of such an imitation process been used as a baseline for the complex tools presented in the community. In [28], at least the attempt is made to the degree of running a cross-validation over different learners, but no further steps a data scientist would usually conduct are considered.

In this paper, we make up for this natural AutoML baseline, which imitates the process a human expert might go through to find the best pipeline. Instead of crawling an enormous search space with a black-box optimizer that iteratively evaluates full pipeline candidates to finally pick the best one, the idea is to conduct an analytical process and *derive* the appropriate pipeline from it. In this, we implicitly assume a form of independence of the optimization decisions and hence act a bit *naive* w.r.t. potential interactions between them; this is why we call the approach Naive AutoML. In this sense, we complement the "Ex-def" baseline [28] by what a somewhat more experienced data scientist would maybe do.

Our experimental evaluation evidences the strength of this simple approach and strongly jeopardizes current AutoML tools. Naive AutoML is highly competitive with the state of the art and is sometimes even significantly better. In fact, the experiments convincingly show that, other than reported in [28], even the simple baseline of only trying out once each base learner with its default configuration is often *not* outperformed by the sophisticated optimizers. This is a somewhat puzzling result, because the justifications to use the current AutoML tools seem to disappear. Naive AutoML achieves comparable or better results, is much more simple to understand, more flexible to extend, and easy to implement. Taking all these observations together, Naive AutoML imposes a strong challenge to currently advocated approaches.

At this point, we shall stress that the main goal of this paper is *not* to present yet another tool for AutoML but to propose a different *view* on how automated machine learning could be done. Recent work has revealed that several aspects of the black-box character of current systems impede experts from trusting their output, and that there is a need for more interaction between the tool and the expert[31, 4, 5, 30]. Since Naive AutoML effectively *imitates* a data scientist, it makes an important step into this direction by adopting an optimization process that is much more comprehensive for an expert who interacts with it. Even if Naive AutoML was less competitive than it is, we would still consider this perspective an important contribution of the approach by itself. It paves the way for completely new approaches that are inconceivable with the current black-box techniques.

## 2 Problem Definition

Even though the vision of AutoML is much broader, the AutoML problem in the narrower sense as addressed by most AutoML approaches is to automatically *compose* and *parametrize* machine learning algorithms to maximize a given metric such as predictive accuracy. The available algorithms are typically related either to preprocessing (feature selection, transformation, imputation, etc.) or to the core functionality (classification, regression, ranking, etc.).

In this paper, we are focused on AutoML for supervised learning. Formally, in the supervised learning context, we assume some *instance space*  $\mathcal{X} \subseteq \mathbb{R}^d$  and a *label space*  $\mathcal{Y}$ . A *dataset*  $D \subset \{(x, y) \mid x \in \mathcal{X}, y \in \mathcal{Y}\}$  is a *finite* relation between the instance space and the label space, and we denote as  $\mathcal{D}$  the set of all possible datasets. We consider two types of operations over instance and label spaces:

- 1. Transformers. A transformer is a function  $t : \mathcal{X}_A \to \mathcal{X}_B$ , converting an instance x of instance space  $\mathcal{X}_A$  into an instance of another instance space  $\mathcal{X}_B$ .
- 2. Predictors. A predictor is a function  $p : \mathcal{X}_p \to \mathcal{Y}$ , assigning an instance of its instance space  $\mathcal{X}_p$  a label of the original label space  $\mathcal{Y}$ .

In this paper, a pipeline  $P = t_1 \circ .. \circ t_k \circ p$  is a functional concatenation in which  $t_i : \mathcal{X}_{i-1} \to \mathcal{X}_i$  are transformers with  $\mathcal{X}_0 = \mathcal{X}$  being the original instance space, and  $p : \mathcal{X}_k \to \mathcal{Y}$  is a predictor. Hence, a pipeline is a function  $P : \mathcal{X} \to \mathcal{Y}$  that assigns a label to each object of the instance space. We denote as  $\mathcal{P}$  the space of all pipelines of this kind. In general, the first part of a pipeline could not only be a sequence but also a *transformation tree* with several parallel transformations that are then merged [24], but we do not consider such structures in this paper since they are not necessary for our key argument. An extension to such tree-shaped pipelines is canonical future work.

In addition to the sequential structure, many AutoML approaches restrict the search space still a bit further. First, often a particular best order in which different *types* of transformation algorithms should be applied is assumed. For example, we assume that feature selection should be conducted after feature scaling. So  $\mathcal{P}$  will only contain pipelines compatible with this order. Second, the optimal pipeline uses at most one transformation algorithm of each type. For example, no optimal pipeline will concatenate two feature scalers. These assumptions allow us to express *every* element of  $\mathcal{P}$  as a concatenation of k + 1functions, where k is the number of considered transformation algorithm *types*, e.g., feature scalers, feature selectors, etc. If a pipeline does not adopt an algorithm of one of those types, say the *i*-th type, then  $t_i$  will simply be the identity function.

The theoretical goal in supervised machine learning would be to find

$$P^* \in \underset{P \in \mathcal{P}}{\operatorname{argmin}} \mathcal{R}(P), \qquad (1)$$

with the risk or expected loss of the pipeline P given by

$$\mathcal{R}(P) = \int_{\mathcal{X}, \mathcal{Y}} loss(y, P(x)) d\mathbb{P}(x, y) \,. \tag{2}$$

Here,  $loss(y, P(x)) \in \mathbb{R}$  is the penalty for predicting P(x) for instance  $x \in \mathcal{X}$  when the true label is  $y \in \mathcal{Y}$ , and  $\mathbb{P}$  is a joint probability measure on  $\mathcal{X} \times \mathcal{Y}$  from which the available dataset D has been generated.

In practice, (2) cannot be evaluated as the data-generating process  $\mathbb{P}$  is assumed to exist but is obviously not known to the learner. Hence, the true performance  $\mathcal{R}$  is replaced by some performance estimator  $\phi : \mathcal{D} \times \mathcal{P} \to \mathbb{R}$  that estimates the performance of a candidate pipeline based on some validation data. A typical metric used for this evaluation is the average loss on the validation fold, but, based on the exact problem type, other metrics such as least squares, AUC/ROC, F1 measure, or others are conceivable.

Consequently, a supervised AutoML problem *instance* is defined by a dataset  $D \in \mathcal{D}$ , a search space  $\mathcal{P}$  of pipelines, and a performance estimation metric  $\phi : \mathcal{D} \times \mathcal{P} \to \mathbb{R}$  for solutions. An AutoML solver  $\mathcal{A} : \mathcal{D} \to \mathcal{P}$  is a function that creates a pipeline given some training set  $D_{train} \subset D$ . The performance of  $\mathcal{A}$  is given by

$$\mathbb{E}\left[\phi\left(D_{test}, \mathcal{A}(D_{train})\right)\right],\tag{3}$$

where the expectation is taken with respect to the possible (disjoint) splits of D into  $D_{train}$  and  $D_{test}$ . In practice, this score is typically computed taking a series of random binary splits of D and averaging over the observed scores. Naturally, the goal of any AutoML solver is to optimize this metric, and we assume that  $\mathcal{A}$  has access to  $\phi$  (but not to  $D_{test}$ ) in order to evaluate candidates with respect to the objective function.

# 3 Related Work

Even though the foundation of AutoML is often attributed to the proposal of Auto-WEKA, there have been some works on the topic before. These initial approaches have been based on tree search. Here, a large search tree is given in which each path encodes a machine learning pipeline. There are mainly three approaches in this direction, differing in the way how the search space is defined and how the search process is guided. The very first approach we are aware of was designed for the configuration of RapidMiner modules based on hierarchical planning [13, 14] most notably MetaMiner [22, 23, 21]. With ML-Plan [20], the idea of HTN-based graph definitions was later combined with a best-first search using random roll-outs to obtain node quality estimates. Similarly, [26] introduced AutoML based on Monte-Carlo Tree Search, which is closely related to ML-Plan. However, the authors of [26] do not discuss the layout of the search tree, which is a crucial detail, because it is the main channel to inject knowledge into the search problem.

Another line of research based on Bayesian Optimization was initialized with the advent of Auto-WEKA [28, 16]. Like Naive AutoML, Auto-WEKA assumes a fixed structure of the pipeline, admitting a feature selection step, and a predictor. The decisions are encoded into a large vector that is then optimized using SMAC [12]. Auto-WEKA optimizes pipelines with algorithms of the Java data analysis library WEKA [10]. For the Python framework scikit-learn [25], the same technique was adopted by auto-sklearn [6]. In the original version, auto-sklearn added a data transformation step to the pipeline; meanwhile the tool has been extended to support some more pre-processing functionalities in the pipeline. Besides, auto-sklearn features warm-starting and ensembling. The main difference between these approaches and tree search is that tree search successively *creates* solution candidates as paths of a tree instead of obtaining them from an *acquisition function* as done by Auto-WEKA and auto-sklearn.

The idea of warm-starting introduced by auto-sklearn was also examined in specific works based on recommendations. Approaches here include specifically collaborative filtering like OBOE [33] and probabilistic matrix factorization [8]. These approaches not necessarily require but are specifically designed for cases in which a database of past experiences on other datasets is available.

Another interesting line of research is the application of evolutionary algorithms. One of these approaches is TPOT [24]. In contrast to the above approaches, TPOT allows not just one pre-processing step but an arbitrary number of feature extraction techniques at the same time. TPOT adopts a genetic algorithm to find good pipelines and adopts the scikit-learn framework to evaluate candidates. Another approach is RECIPE [27], which uses a grammarbased evolutionary approach to evolve pipeline construction. In this, it is similar to the tree search based approaches. Another genetic approach, focused on the construction of stacking ensembles, was presented in [3].

A recent line of research adopts a type of black-box optimization relying on the framework of multipliers (ADMM) [1]. The main idea here is to decompose the optimization problem into two sub-problems for different variable types, taking into account that algorithm selection variables are Boolean while most parameter variables are continuous. This approach was first presented in [18].

All of the above approaches can be considered almost entirely black-box optimization approaches. Some approaches like ML-Plan indirectly allow the incorporation of domain knowledge through the search tree definition, and almost all tools make some algorithmic adjustments to at least somewhat inject knowledge to the overall process (like warm-starting, ensemble building, etc.).

Notably, Auto-WEKA is the only tool that has been evaluated against an (automated) data scientist baseline. In the Auto-WEKA publications, this baseline is called "Ex-def", and is simply a for-loop that iterates once over each learner, assesses their performance in some cross-validation, and chooses the best one. This is identical to our probing stage as detailed in Sec. 4.3.1. We are not aware of another work that ever came back to a simulated data scientist baseline.

However, we have two concerns against the "Ex-def" baseline. First, in our experiments, we could not reproduce the weak performance of this automated amateur data scientist and found even this strategy to perform well quite often. But even if this baseline is outperformed, we argue that the goal of beating this performance is not ambitious enough. An expert data scientist would hardly ever conduct like "Ex-def" and stop after this initial analysis but conduct a series of further operations. In [28], a second baseline includes a grid search, but many

data scientists would probably rather focus on data transformation instead of parameter tuning. In this paper, we implement such a stronger baseline and show that the state-of-the-art approaches hardly beat *this* baseline.

### 4 Naive AutoML

### 4.1 Naivety Assumptions

Naive AutoML makes, among others, the assumption that the optimal pipeline is the one that is locally best for each of its transformers and the final predictor. In other words, taking into account pipelines with (up to) k transformers and a predictor, we assume that for all datasets D and all  $1 \le i \le k + 1$ 

$$c_i^* \in \arg\min \phi(D, c_1 \circ .. \circ c_{k+1})$$

is *invariant* to the choices of  $c_1, ..., c_{i+1}, ..., c_{k+1}$ , which are supposed to be fixed in the above equation. Note that we here use the letter c instead of t for transformers or p for the predictor, because c may be any of the two types.

We dub the approach Naive AutoML, because there is a direct link to the assumption made by the Naive Bayes classifier. Consider  $\mathcal{P}$  an urn and denote as Y the event to observe an optimal pipeline in the urn. Then

$$\mathbb{P}(Y \mid c_1, .., c_{k+1}) \propto \mathbb{P}(c_1, .., c_{k+1} \mid Y) \mathbb{P}(Y) \stackrel{naive}{=} \mathbb{P}(c_i \mid Y) \prod_{j=1, j \neq i}^{k+1} \mathbb{P}(c_j \mid Y) \mathbb{P}(Y),$$

in which we consider  $c_j$  to be fixed components for  $j \neq i$ , and only  $c_i$  being subject to optimization. Applying Bayes theorem again to  $\mathbb{P}(c_i \mid Y)$  and observing that the remaining product is a constant regardless the choices of  $c_{i\neq j}$ , it gets clear that the optimal solution is the one that maximizes the probability of being locally optimal, and that this choice is *independent* of the choice of the other components.

The typical approach to optimize the  $c_i$  is not to directly construct those functions but to adopt parametrized model building processes that create these functions. For example,  $c_1$  could be a projection obtained by determining some features which we want to stay with, or  $c_{k+1}$  could be a trained neural network. These induction processes for the components can be described by an algorithm  $a_i$  and a parametrization  $\theta_i$  of the algorithm. The component  $c_i$  is obtained by running  $a_i$  under parameters  $\theta_i$  with some training data. So to optimize  $c_i$ , we need to optimally choose  $a_i$  and  $\theta_i$ .

Within this regime, Naive AutoML makes the additional assumption that even each component  $c_i$  can be optimized by local optimization techniques. More precisely, it is assumed that the algorithm that yields the best component when using the default parametrization is also the algorithm that yields the best component if all algorithms are run with the best parametrization possible.

Observe that this assumption is less far-fetched than one might expect. Our preliminary experiments showed that the tuning of parameters has often no or only a slim improvement over the performance achieved with the default configuration. Literature reports some exceptions, but these are mostly in the area of neural networks, in which the network architecture is considered as a parameter and clearly has a substantial impact on the performance. However, for most learners, the variance of the variable describing the *improvement* of a configuration over the performance with default configuration is rather low. And even if we consider some parameters so important that changing them effectively completely changes the algorithm behavior, consider these instantiations as different algorithms. For example, we could simply treat support vector machines with different kernels and different (orders of) complexity constants as different algorithms. In the large majority of algorithms, this practice does not yield an explosion in the algorithm space. In fact, the only exception we can think of is indeed neural networks.

### 4.2 The Naive AutoML Stage Scheme

The idea of Naive AutoML is to conduct a series of optimization *stages*. Each stage optimizes one aspect of the pipeline. For example, one stage chooses a predictor, and another optimizes its parameters. The order of stages does not need to coincide with the order of the elements in the pipeline, and we also admit that there are several stages for the *same* aspect. In a strictly naive setting, the latter one is not necessary, but it can make sense to adjust an initial decision later when other decisions have been made.

Each stage produces a *candidate pool* and *may* be based on the candidate pool (and other results) of the preceding stages. In Naive AutoML, a *candidate* is simply an encoding that contains all the information necessary to build and evaluate the corresponding pipeline. For example, in our concrete prototype presented in Sec. 4.3, a candidate is encoded by a tuple (*scale*, F, a,  $\theta$ ), where *scale* encodes the feature transformations (applied to all columns), F is a *set* of feature indices to consider, a is the prediction algorithm, and  $\theta$  the parametrization for a.

While every stage is entirely free in the way how it modifies the candidate pool, there is a general pattern underlying the behavior of each stage. We illustrate this pattern in Fig. 1, in which candidate pools are green and stages are blue. The general pattern is that a stage creates and evaluates a new set of candidates, potentially taking into account existing candidates, and finally may also erase some candidates produced by itself or by previous stages. Candidates from the incoming candidate pool might be ignored, e.g. if we just want to try some entirely new type of pipelines. But we can also consider the *whole* incoming pool, e.g. when combining every existing candidate with a particular concept for feature selection. Often, a stage will *sort* the candidates of the incoming pool by their performance, and consider them one by one. For example, in a parameter tuning stage, we might tune the parameters of the algorithms of the incoming candidates, one by one in the order of their previous performance. At the end of the stage, we might eliminate some candidates. For example, a parameter tuning stage may generate a large set of new candidates, but it is

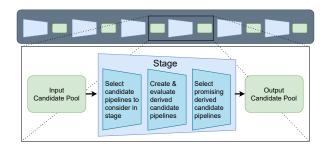


Figure 1: Generic schema of a single stage, taking a candidate pool as input and eventually returning an augmented candidate pool.

reasonable to stay only with a small portion of them. It can also make sense to eliminate candidates that came with the input pool. For example, if we have an initial stage that only considers learners with configurations that enable a very fast runtime, we might want to replace them later when other parametrized versions of them have been tried.

With respect to time limitations, Naive AutoML seems to be more flexible than the black-box approaches, because time can be allocated with respect to certain optimization steps. That is, besides a global timeout, Naive AutoML of course also allows specifying timeouts *per stage* or even for steps *inside* of a stage. For example, if we have a stage to tune the learner hyper-parameters, it usually makes sense to limit the time consumed in this stage and, on top of that, to limit the time used to optimize parameters *per* candidate. The overall runtime for the stage could be 10 minutes, with a time budget of 2 minutes for each learner that is optimized.

The output of Naive AutoML can be obtained by taking the candidate with the best solution observed either in *any* stage or in the *last* stage. The default output is simply the best candidate that has been observed during the process in *any* stage. However, we could also introduce a (final) stage with the sole purpose of *validation and model selection*. For this purpose, we would hold back data from the beginning that is not used in all but the last stage. In this case, we would of course use the best candidate of the last pool only (these scores are not comparable to those of the other stages then anyway).

The candidate pools enable a certain degree of communication between the stages, which might seem a bit contradictory to a strictly independent optimization. However, some optimization steps are just logically dependent. For example, it does not make sense to optimize hyperparameters of the predictor before we have chosen a predictor (unless we optimize for all possible candidates). But even if such logical dependencies do not exist, we argue that our goal here is not to implement a strictly naive approach but to rather mimic an expert data scientist's optimization workflow. While the expert's process is still largely naive in the way how it implicitly prunes large spaces of the search space, it will also employ *some* interaction between the stages. For example, we

could not only select the features to stick with for the case of the original data but also for features that have been scaled before, and where the scaling was determined in a previous stage. This interaction is still fairly reasonable but far away from simultaneous optimization of feature scaling and feature selection and can still be considered "largely" naive.

### 4.3 A Prototype for a Stage Scheme

In this paper, we work with a specific *exemplary* stage scheme. The purpose of this scheme is only to illustrate the scheme idea with a concrete example and to provide a means of evaluating the idea of Naive AutoML. However, this scheme is *not* what we refer to as Naive AutoML but only *one prototypical instantiation* of the Naive AutoML approach. We certainly do not claim this prototype to be the last answer in Naive AutoML; better schemes can be found in future work.

Our prototype stage scheme is sketched in Fig. 2. The first stage simply cross-validates every learning algorithm once without setting any of its hyperparameters. This stage corresponds to the "Ex-def" baseline used in [28]. The second stage simply pairs all feature scalers with all learners and observes their performance. The third stage is independent of the first two stages and adopts filtering techniques to identify a subset of the features that are expected to bring the best performance (on average). The fourth stage combines all previous candidates with each homogeneous meta learner, and the fifth stage tunes the *learner* parameters of the incoming candidates (with a given time budget). In the final stage, the most promising candidates are evaluated against a validation dataset. Below, we discuss each of these stages in detail.

This stage scheme produces pipelines with up to three components. A candidate is encoded by a tuple  $(s, F, a, \theta)$ , where s encodes the feature transformations (applied to all columns), F is a set of feature indices to consider, a is the prediction algorithm, and  $\theta$  the parametrization for a. The reason why s is a function but F is a set is simply that the feature selection is a projection that is entirely described by the features it shall retrain, but the scaling implies a functional transformation of data that cannot be captured so easily. We will use the symbol  $\perp$  to indicate that a choice has been left blank.

Despite being only an example scheme, one advantage of Naive AutoML over black-box optimization that already becomes clear here is that it directly generates important insights that can significantly support the data scientist working with it. For example, even such a simple question as "what is the potential of feature selection on the given data?" cannot be directly answered by the existing black-box approaches. In our scheme, the filtering stage discussed in Sec. 4.3.3 is a very good basis to give an initial answer to this question. More complex stage schemes, e.g. including *wrapping*, can answer such questions even in much more detail. In this sense, Naive AutoML presents itself as more amenable to the growing demand for meaningful *interaction* between the tool and the human [31, 4, 5, 30] compared to the currently adopted black-box approaches.

In the following sub-sections, we will assume that candidates are evaluated

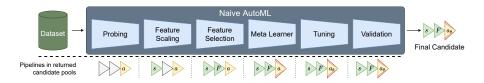


Figure 2: Visualization of the stages of the Naive AutoML machine learning pipeline (top), taking a dataset as an input and returning a final candidate. The lower part of the figure illustrates the potential shapes of machine learning pipelines contained in the candidate pool after the execution of the respective stage.

with some standard evaluation scheme. A typical choice to evaluate candidates is to use standard cross validation techniques. For example, in the evaluation in Sec. 5, we conduct a Monte-Carlo Cross Validation (MCCV) with a train fold size of 70% and 5 repetitions. This means that we build 5 random splits of 70% training data and 30% validation data each, train and test over the 5 folds using the desired metric, and then average these observations to get to a score. However, Naive AutoML is not committed to a particular type of scoring function and could, for example, also be run with a 10-fold cross validation. We hence just shall assume that every pipeline has some *score*, and we leave it to the concrete implementation to implement one or another method.

#### 4.3.1 The Probing Stage

This stage corresponds to the "Ex-def" suggested in the evaluation of [28]. Formally, we create and evaluate *all* candidates of the form  $(\bot, \bot, a, \bot)$ , where *a* is one of the available *base* prediction algorithms. Here, we do not consider ensemble learners like Boosting or Bagging but only those that are already implemented with a specific base learner, such as Random Forests.

#### 4.3.2 The Feature-Scaling Stage

In this step, we examine the benefit of different feature scaling operations for the base learners. To this end, two or three cheap distance-sensitive pilot classifiers like kNN or SVMs are used to assess the impact of different feature scaling techniques such as (mean)-normalization, standardization (mean 0 and std 1), or quantile-based re-scaling. In addition, it can make sense to add as a pilot the one or two best candidates resulting from the probing stage. Formally, for each scaler s and each pilot algorithm  $a_p$ , we evaluate the candidate  $(s, \perp, a_p, \perp)$ .

For each scaling technique s, if at least one pilot classifier improves upon its result of the original data, we evaluate all other candidates  $(s, \perp, a, \perp)$  as well, where a is any non-pilot base learner.

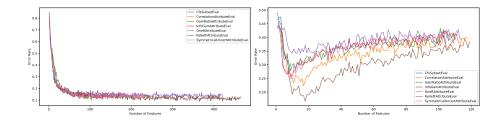


Figure 3: Error rates when applying filtering on the datasets cnae-9 (left) with 856 features in total and Madelon (right) with 500 features in total. Each curve shows at point x the error rate obtained when using the first x attributes according to the ranking created by the respective feature evaluator. In both cases, it is evident that there is little point in using all the features. In the better case, this only implies a waste of computational time (cnae-9) while in the worse case this even implies inferior results (Madelon).

### 4.3.3 The Filtering Stage (Classifier-Independent Attribute Selection).

This stage consists of two steps. In the first step, we compute the set F of features that are considered relevant. In the second step, we examine how the previously created candidates behave when using only the features of F. That is, for every candidate  $(s, \perp, a, \perp)$ , we create and evaluate the candidate  $(s, F, a, \perp)$ . Here s may be  $\perp$  as well, and the candidates are created in the order of the performance of the pipeline without feature selection. Typically, one may want to define a timeout for this stage to not evaluate overly unpromising candidates if a lot of time has already been used.

The feature set F is computed based on the results of different *filtering* techniques [11]. Different techniques to *rank* the relevance of features exist. In contrast to *wrapping* [15], filtering techniques do not adopt (costly) learners to judge feature relevance and hence are typically cheap to compute. We execute all such available filters, which gives us a set of rankings. Then, for each of these rankings, we compute the performance when using the first l features where l is increased until the performance starts to decrease. To assess the performance, a pilot classifier is evaluated on the respective feature set in some kind of cheap cross-validation. In this sense, Naive AutoML uses existing pre-processors only as a source of *suggestions* for candidate feature sets.

To motivate this procedure, it is worth to have a look at the *performance* curves one obtains for the different filters. For each number x of features, we can plot the performance of some pilot learner if using only the first x features in the ranking created by some filter. Fig. 3 illustrates these curves for two datasets and using different filters from WEKA. In the case of the cnae-9 dataset (left), we can see that there is only marginal improvement after x = 100, and for the madelon dataset (right) we can even observe that performance decreases quickly. In both cases, it is evident that only a relatively small portion of the

features is needed to obtain the same or even better results compared to when all features are used (notice that the plot curves to not even show the full range of features for both datasets).

Note that the filtering stage optimizes the feature set F independently of the outcomes of earlier stages. Neither the results of the probing stage nor those of the scaling stage are used in the determination of F. Those outcomes are only relevant in that they define the candidates to which the feature selection F should be added, and their order for the evaluation.

One important additional use case for the analysis of such curves is the reduction of evaluation times during the AutoML process. Even if we do not *need* to reduce the dimensionality to obtain good results as in the case of madelon (right), we can often still *approximate* the prediction performance on the full feature set sufficiently well. For example, in the case of cnae-9 (left), we only need to use 100 of the 856 features to obtain comparable results, which should be good enough to steer the search process. Since we know that the runtime of many learners often increases super-linearly (sometimes quadratically) in the number of attributes [19], there is a huge potential in runtime reduction. For example, the time to train a random forest on cnae-9 on some reference machine is 2.2s on average but only 0.5s on 100 attributes with almost the same outcome.

#### 4.3.4 Meta-Learner Stage.

In this stage, each candidate of the input pool is taken and used as a template to derive new pipelines in which the base learner is wrapped into a meta-learner. The feature transformation algorithms, if present, are not touched in this stage.

The algorithms we consider here as meta-learners are also sometimes called (*homogeneous*) ensembles. The idea of those learners is to take several copies of a base learner and somehow combine them into a new augmented learner. Typical examples are Bagging [2] and AdaBoost [7]. This is opposed to *heterogeneous* ensembles like Stacking [32] or majority vote ensembles, in which different learners of different types are combined. Since we augment existing pipelines (with one learner), we only work with homogeneous ensembles here.

Forming a heterogeneous ensemble is a reasonable final step. This would be identical to the strategy pursued in [6] to eventually take the best k learners seen so far and merge them into a voting ensemble. Alternatively, more sophisticated approaches could try to optimize such an ensemble using previous observations.

#### 4.3.5 Parameter Tuning.

This stage simply tries to find better hyperparameters for the predictor in one or more candidate pipelines. Given a total timeout for this phase, the candidates are optimized in the order of their performance with a (local) timeout and a maximum number of evaluations. For algorithms with a small parameter space, all candidates can be enumerated, e.g. k-nearest neighbors with some reasonable candidate set for the number of neighbors. For all other algorithms, standard techniques for finding good configurations such as SMAC [12], Hyperband [17], etc. can be employed. In this paper, we even only adopt a simple random search.

#### 4.3.6 (Validation-Based) Model Selection.

The default decision of Naive AutoML to select the best seen pipeline might not always be the best. Despite the simplicity and naivity of Naive AutoML, there is some significant optimization going on, potentially leading to over-fitting.

The potential need of some validation has been recognized earlier [20], and we adopt a similar strategy here. More precisely, the idea is to keep back a certain portion of the original data that is not shown to the optimization process and *only* used in this final stage. The main difference to [20] is that we do not add the validation data to the pool and then run a cross-validation on the augmented dataset, but we here simply conduct a "classical" single-fold validation on this hold-out set.

The data portion used for validation can be chosen dynamically based on the desired guarantees on the generalization performance. For a set of m remaining competitive candidates, the Hoeffding bound allows us to estimate the out-of-sample error with  $\mathbb{P}(|\mu - \nu| > \varepsilon) < 2me^{-2\varepsilon n}$ , where  $\mu$  is the true out-of-sample error,  $\nu$  is the error on the validation fold, and n is the *size* of the validation fold. Given sufficient data and for a moderate number m, say m = 10, this can be quite a good bound and impose an important remedy against over-fitting after an exhaustive optimization effort.

Unfortunately, the number of validation samples available is often not sufficient to make the Hoeffding bound meaningful. In most cases, we want to choose  $\varepsilon \approx 0.01$  and have the bound relatively small, say, 0.1. To assure such a bound for even only one candidate (effectively *testing* its performance), the validation fold must already contain roughly 15000 examples. For m = 10, we would need 35,000 validation instances, which are often not available.

We hence propose to use both the "internal" score observed during the optimization process *and* the validation score for model selection and weight the two scores based on the validation set size. To this end, we introduce a parameter  $\bar{n}$  that quantifies the number of validation instances required to exclusively use validation instances to compute the score. Intuitively,  $\bar{n}$  is the number of instances needed to get the desired certainty in the Hoeffding bound, e.g., 35,000 instances. The *satisfaction* of the Hoeffding bound can then be expressed as

$$\tau(n) = \min\{1, \frac{n}{\bar{n}}\},\$$

where n is the actual size of the validation fold. However, a close-to-0 satisfaction does not necessarily mean a close-to-0 weight of the validation score. For example, if we have 500 instances in total and use 100 of them for validation, then 100 is probably far away from  $\bar{n}$ , and the satisfaction is almost 0. Still, the 100 instances are a valuable complement to the 400 instances used for training. In this case, it makes more sense to weight the validation score based on the *ratio* between the number of validation instances and totally available instances; here, this would be 0.2. Hence, instead of using the satisfaction of the validation fold size directly as a weight, we use it to determine the point on a linear scale between the above ratio and 1. Formally, we define the pipeline score in the validation phase then to be

$$\phi_{final}(P) = \phi_{int}(P)(1 - \omega(n)) + \phi_{validate}(P)\omega(n),$$

where  $\phi_{int}$  is the internal score obtained using only the data available for optimization,  $\phi_{validate}$  is the performance obtained using *only* the validation data (the pipeline has still been defined not using these data points), *n* is the number of instances in the validation fold, and

$$\omega(n) = \tau(n) + \frac{n}{N}(1 - \tau(n)).$$

In the last term, N is the total number of instances available.

# 5 Evaluation

In this section, we want to address the following research questions:

- 1. How much can state-of-the-art tools for Python and Java improve over the baseline imposed by Naive AutoML?
- 2. What is the independent merit of each technique over the probing stage?
- 3. Are there any synergetic effects observable when employing several stages?

We stress our point of view that Naive AutoML is in fact the baseline here and not the competing technique. Once more we argue that the baselines proposed in [28] such as "Ex-def" or a grid search do not reflect an expert data scientist. Naive AutoML hence *updates* this baseline by proposing a more sophisticated data scientist (acknowledging that an expert data scientist would be even more flexible and hence might even be stronger than our Naive AutoML). In this sense, our evaluation could be understood as a way of showing how experimental evaluations of other tools might have looked like if a more sophisticated baseline, like Naive AutoML, would have been adopted.

### 5.1 Compared Algorithms

To answer the above questions, we ran Naive AutoML in several configurations. First, we computed results (and runtimes) of Naive AutoML when using no or at most one of the optional stages. This allows us to see whether a particular stage alone can improve over the primitive selection algorithm. In addition, we considered the *monotone* scenarios in which we consider stage setups of increasing "complexity" (scenario i takes all stages prior to i and *adds* stage i to this set). This allows us to observe whether the *combination* of two techniques can improve upon the simpler approach.

In the following, we shortcut the two extreme profiles to give a summarized comparison. We refer to "primitive" as the version of Naive AutoML that *only* adopts the probing stage and nothing else. Once again, this corresponds to the "Ex-def" baseline proposed in [28]. The profile containing *all* the stages (including validation), is referred to as "full". The validation stage, if applied sets  $\bar{n} = 10000$  and considers the best 10 candidates in the pool.

On the state-of-the-art side, we compare solutions with competitive performance for both WEKA [10] and scikit-learn [25]. It is well-known that Auto-WEKA is not competitive even inside the WEKA domain [20], but we still consider it here to contrast our results of the comparison of AutoML with the "Ex-def" baseline to those reported in [28]. To our knowledge, ML-Plan [20] is the best performing AutoML tool for WEKA to date, so we consider it as the second baseline for WEKA. On the scikit-learn side, we consider only auto-sklearn as a baseline (without warm-starting and without final ensemble building). While auto-sklearn has been beaten by several other tools, these tools either rely on warm-starting ([33, 8]) or do not outpferform auto-sklearn to such a degree that we would have to consider it a second-class solution. The latter can be either due to the fact that results are generally comparable, like in the case of TPOT [24], or that results are only reported in the way of average ranks, which obscure the factual improvement [26, 18]. Hence, auto-sklearn is still a state-of-the-art solution to us. In this paper, we consider version 0.12.0, which underwent substantial changes and improvements compared to the original version [6].

### 5.2 Experiment Setup

The evaluation is based on the dataset portfolio proposed in [9]. This is a collection of datasets available on openml.org [29]. To complement these datasets, we have added some of the datasets that were used in the Auto-WEKA paper [28] and have been used frequently for comparison in publications on AutoML. Five datasets of [9] (23, 31, 188, 40996, 41161, 42734) were removed due to technical issues in the data loading process.

For each dataset, 10 random train-test splits were created, and all algorithms were run once on each of these splits, using the train data for optimizing, and the test data to assessing the performance. Needless to say, the splits were the same for all approaches.

Timeouts were configured as follows. For all algorithms, we allowed a total runtime of 1h, and the runtime for a single pipeline execution was configured to take up to 1 minute. In Auto-WEKA, it is not possible to configure the maximum runtime for single executions; this variable is interenally controlled. In Naive AutoML, we imposed stage time bounds for the meta and the parameter tuning stages of 5 minutes respectively (the other stages were not equipped with a dedicated timeout). Of course, on hitting the time bound of 1h, Naive AutoML was stopped regardless the phase in which it was, and the best seen solution was returned.

The computations were executed in a compute center with Linux machines,

each of them equipped with 2.6Ghz Intel Xeon E5-2670 processors and 32GB memory. In spite of the technical possibilities, we did *not* parallelize evaluations. That is, all the tools were configured to run with a single CPU core<sup>1</sup>. Still, Naive AutoML has immediate support for parallelization, and the code (both Java and Python) that was used for the experiments is publicly available<sup>2</sup>.

### 5.3 Results

The high level results of the experiments are shown in Table 1. The reported metric is the *error rate*. For each dataset and each approach, we report the *trimmed* mean (10% trimmed) with standard deviation. Nan entries are caused by memory overflows. We refrain from the now somewhat common practice of reporting average ranks, because, in our view, those obscure a lot of important details in the comparison, e.g. on *which* (and *how many*) datasets which algorithm is better than another and by which *margin*.

The formatting semantics of the table is as follows. The best entries (w.r.t to the trimmed mean) per machine learning library are formatted in **bold**, and those whose result distribution cannot be said to be statistically different (according to a Wilcoxcon signed rank test with confidence 0.05) or where the performance difference is "irrelevant" (< 0.01) are underlined. With respect to the latter one we of course understand that in some cases such marginal difference *can* be relevant, but here we still treat them as equally good to give more significance to the symbols used to denote improvements. For each of the state-of-the-art techniques, we use the  $\bullet$  or  $\circ$  symbol to indicate a score that is "substantially" better or worse than the one obtained with Naive AutoML. The symbols are used twice, once to compare against the "primitive" profile and once comparing against the "full" profile. As above, substantial here means that it is not only statistically significant but also that the absolute improvement is at least 0.01. The symbol  $\dagger$  is used instead of a  $\bullet$  in cases in which auto-sklearn constructed pipelines with feature transformation algorithms not supported in the algorithm scheme of Naive AutoML; examples are the PCA or feature encodings based on trees. Based on these results, we can now answer the three research questions above.

#### 5.3.1 RQ 1: Performance of State-Of-The-Art Approaches over Naive AutoML

When asking how much the currently best AutoML approaches can improve over the Naive AutoML baseline, the answer contained in Table 1 is, put mildly, surprising. While one would expect Naive AutoML to be frequently outperformed by the other approaches, we cannot observe any such type of dominance. In fact, there are even quite some datasets on which Naive AutoML performs *better*.

<sup>&</sup>lt;sup>1</sup>This was mainly due to technical reasons, because the standard parallelization mechanism in Python does not support shared memory and copies contexts by default to the different threads. This can blow-up the memory for some of the considered datasets, so we refrained from parallelism.

<sup>&</sup>lt;sup>2</sup>https://github.com/fmohr/naiveautoml

What is more, the above results seem to contradict the first (and only) comparison of an AutoML tool against a simulated data scientist presented in [28]. In that paper, Auto-WEKA systematically outperforms the "Ex-def" baseline, which here corresponds to the performance in the "primitive" column. On *no* dataset is Auto-WEKA better than this baseline and is even sometimes outperformed by it.

This quite striking observation can also be put into words by saying that if we run a simple **for** loop over the possible base learners (using default parameters and ignoring meta-learners or any kind of feature transformation), then we obtain an equal or better performance than Auto-WEKA, ML-Plan, or auto-sklearn in more than 90% of the cases. This somewhat shocking observation alone strongly jeopardizes the justification to apply resource-intense AutoML tools. As shown in the appendix, the results for the "primitive" solution arrive often in the range of some few seconds or at least some minutes. So they are cheap to obtain, and other approaches rarely can improve upon it even when run for an hour or more. This means that the least we should expect from evaluations of new AutoML approaches is that they come back to compare against the "Ex-def" baseline.

When considering the "full" baseline, the situation looks similar. Clearly, since "primitive" is already such a strong baseline, we would not expect the "full" baseline to improve upon that too often. However, in some cases, the "full" baseline performs better than the "primitive" profile. This can almost always be attributed to advantages gained in the feature scaling or feature selection. Maybe surprisingly, sometimes the opposite is the case and the "full" profile performs worse than the "primitive" one. We discuss this in more detail in Sec. 5.3.2 and 5.3.3, but the short explanation is that "full" can be weaker than "primitive" because it includes the *validation* stage. The latter implies that less data is used to find a model, which is a drawback in some situations.

In our view, there are two possible explanations for the missing superiority of the black-box optimization techniques. The first is simply that the global optimum *is* in fact obtained by choosing the best algorithm without any further optimizations. That is, there is simply no *potential* for optimization. On some datasets (with almost perfect performance) this is clearly the case. The second is that there *maybe* is potential for optimization, but the resource limitations impede that the black-box approaches can develop their full potential. Theoretically, all of the black-box approaches converge to the globally optimal solution. However, only a tiny fraction of the search space can be examined in any reasonable timeout, and the number of evaluations that can be made in that time are not enough to learn enough about the performance landscape to steer the search process in a meaningful way. In other words, the black-box optimizers *might* be better in theory and in the limit, but the limitations imposed by the time constraints impede that any of the algorithms substantially leaves the exploration phase and can actually exploit the model it learnt.

#### 5.3.2 RQ 2: Individual Merits of the Optimization Stages.

To answer the question which of the stages is responsible for improvements over the "primitive" profile, we create a tournament table. The appendix contains the full result tables for the different stages. For each stage, we check how often a substantial improvement over the primitive stage is obtained (win), how often this degree of improvement can be achieved *only* with this stage for the respective dataset (unique win), how often a substantial degradation can be observed (loss), and how often there is just no change (draw).

		WEK.	A backen	d l		scikit	-learn b	ackend	
	filtering	meta	tuning	validation	scaling	filtering	meta	tuning	validation
wins	6	4	1	4	7	2	2	3	1
unique wins	5	1	0	3	7	2	0	0	1
losses	2	5	4	4	1	1	1	2	1
draws	53	52	56	53	53	58	58	56	59

This summary provides several interesting insights. The first observation is that, in the majority of cases, none of the stages has any effect at all onto the overall result. Even in the case of *scaling* in scikit-learn, which presents the highest number of changes compared to the *primitive* setup, less than 15% of the cases exhibit a substantial change in the results. However, we can also observe that at least there is the potential to improve upon the probing stage in some cases.

What is also interesting is that many of the improvements are *unique* to one of the techniques. For example, the scaling stage in scikit-learn achieved wins over the probing stage on 7 datasets, and on all of those datasets, *only* the scaling stage was able to improve upon the probing stage. Summarizing then the row of unique wins, we can assert that out of the 61 examined datasets, we could improve upon 9 datasets with *exactly* one of the stages in WEKA and on 10 in the case of scikit-learn. This result highlights the necessity of complementary stages, and observing the fact that we left out a stage for feature transformation that was responsible for even better performance in auto-sklearn (the  $\dagger$  cases), this effect can be expected to be even bigger when more types of algorithms are considered.

### 5.3.3 RQ 3: Synergies Between Stages

We analyze this question in a similar fashion as the previous one via a tournament table. We now not consider only a single stage but a *range* of stages (starting with the probing stage and including *all* stages up to the one of interest). For example, the stage range defined by *tuning* include (i) probing, (ii) scaling, (iii) filtering, (iv) meta, and (v) tuning. From this logic, there are four relevant stage ranges; the scaling stage range is the same as reported above and is hence omitted. For each such range of stages, we now count the number of datasets on which there was an improvement over the probing stage that was *better* than the improvement achieved by *any* of the stage contained in the range alone (reported above).

	V	VEKA ba	ickend	scikit-l			
	meta	tuning	validation	filtering	meta	tuning	validation
wins	0	0	0	0	2	0	0
losses	0	0	0	2	4	7	8
draws	61	61	61	59	55	54	53

The results show that there are no (positive) synergies between the stages. While this may seem a bit natural for the filtering stage range (because up to there, there is essentially no communication between the stages), it may be surprising for the other stages. The absence of synergies between stages in *this* evaluation can be seen as an *indicator* that the naivity assumption is indeed justified. However and once more, we do not even claim that the naivity assumptions are justified in general but only aim at giving evidence that in *many* situations, the results obtained with a naive approach are competitive. In our view, the performance of the state-of-the-art tools is not particularly challenging this simple view.

Note that the above results do of course *not* mean that we can run Naive AutoML with just one of the stages. What we learn is that if there is an improvement over the probing stage, then this improvement can be attributed to one of the stages. However, we do not know in advance which of the stages that could be. Since most stages imply the same number of deteriorations as of improvements, it seems indeed best to only apply the scaling and filtering stage and omit meta-learners, tuning and validation.

In this whole evaluation, the effect of the validation stage is quite disappointing. It seems natural to adscribe the deteriorations in the earlier stages to an over-fitting effect, and one would hope to combat this over-fitting in the validation stage. Apparently, this does not work in the desired way. A nearby explanation is that the reduction in data available for the optimization process misleads the optimization and proposes sub-optimal models, and this effect cannot be compensated by validation later. However, there might be also other reasons, and studying this effect in more detail may be interesting future work.

### 6 Conclusion

This paper proposes Naive AutoML, a slightly more sophisticated baseline for AutoML than proposed with "Ex-def" in [28]. Instead of searching a complex pipeline search space with a black-box optimizer, Naive AutoML imitates the sequential workflow conducted by a data scientist, which *implicitly* defines a solution pipeline. We empirically demonstrate that state-of-the-art tools are not able to substantially outperform this baseline (sometimes the contrary is true). Given the increasing demand of transparent and understandable AutoML [31, 30, 5], this result highly jeopardizes the approach of using black-box optimization and favors the idea of imitating the data scientist's workflow. Producing competitive results, this process is not only much more transparent and understandable to the expert—and hence allows better interaction between the expert and the machine—, but also is the approach much more flexible, because all modifications can be directly realized in the stage implementations instead of having it to be injected into the solver through the problem encoding.

Our suggestions for future work go hence also into the direction of extending and improving the naive approach instead of spending more time on enhancements of black-box optimization approaches. Besides the obvious option to consider other stage schemes and more complex pipelines (with tree-shaped pre-processing), interesting future work lies in the detection of stage saturation: When can we be sure that a stage will not improve upon the currently best known solution? Also, creating a more interactive version of Naive AutoML in which the expert obtains visual summaries of what has been done and with the option to stop a particular stage and pass to the next seem highly relevant.

## References

- Stephen Boyd, Neal Parikh, and Eric Chu. Distributed optimization and statistical learning via the alternating direction method of multipliers. Now Publishers Inc, 2011.
- [2] Leo Breiman. "Bagging predictors". In: Machine learning 24 (1996).
- [3] Boyuan Chen et al. "Autostacker: A compositional evolutionary learning system". In: Proceedings of the Genetic and Evolutionary Computation Conference. 2018, pp. 402–409.
- [4] Anamaria Crisan and Brittany Fiore-Gartland. "Fits and Starts: Enterprise Use of AutoML and the Role of Humans in the Loop". In: arXiv preprint arXiv:2101.04296 (2021).
- [5] Jaimie Drozdal et al. "Trust in automl: Exploring information needs for establishing trust in automated machine learning systems". In: *Proceedings* of the 25th International Conference on Intelligent User Interfaces. 2020, pp. 297–307.
- [6] Matthias Feurer et al. "Efficient and robust automated machine learning". In: Advances in Neural Information Processing Systems. 2015, pp. 2962–2970.
- [7] Y. Freund and R. E. Schapire. "Large margin classification using the perceptron algorithm". In: 11th Annual Conference on Computational Learning Theory. New York, NY: ACM Press, 1998, pp. 209–217.
- [8] Nicolo Fusi, Rishit Sheth, and Melih Elibol. "Probabilistic matrix factorization for automated machine learning". In: Proceedings of the 32nd International Conference on Neural Information Processing Systems. 2018, pp. 3352–3361.
- [9] Pieter Gijsbers et al. "An open source automl benchmark". In: arXiv preprint arXiv:1907.00909 (2019).
- [10] Mark Hall et al. "The WEKA data mining software: an update". In: *ACM SIGKDD Explorations* 11 (2009).

- [11] Mark Andrew Hall. "Correlation-based feature selection for machine learning". 1999.
- [12] Frank Hutter, Holger H Hoos, and Kevin Leyton-Brown. "Sequential Model-Based Optimization for General Algorithm Configuration." In: *LION* 5 (2011), pp. 507–523.
- [13] J Kietz et al. "Towards cooperative planning of data mining workflows". In: Proceedings of the Third Generation Data Mining Workshop at the 2009 European Conference on Machine Learning. Citeseer. 2009, pp. 1– 12.
- [14] Jörg-Uwe Kietz et al. "Designing KDD-Workflows via HTN-Planning for Intelligent Discovery Assistance". In: 5th Planning to Learn Workshop WS28 at ECAI 2012. 2012, p. 10.
- [15] Ron Kohavi and George H John. "Wrappers for feature subset selection". In: Artificial intelligence 97.1-2 (1997), pp. 273–324.
- [16] Lars Kotthoff et al. "Auto-WEKA 2.0: Automatic model selection and hyperparameter optimization in WEKA". In: *The Journal of Machine Learning Research* 18.1 (2017), pp. 826–830.
- [17] Lisha Li et al. "Hyperband: A Novel Bandit-Based Approach to Hyperparameter Optimization". In: J. Mach. Learn. Res. 18 (2017), 185:1–185:52.
   URL: http://jmlr.org/papers/v18/16-558.html.
- [18] Sijia Liu et al. "An ADMM based framework for automl pipeline configuration". In: Proceedings of the AAAI Conference on Artificial Intelligence. Vol. 34. 04. 2020, pp. 4892–4899.
- [19] F. Mohr et al. "Predicting Machine Learning Pipeline Runtimes in the Context of Automated Machine Learning". In: *IEEE Transactions on Pattern Analysis and Machine Intelligence* (2021), pp. 1–1. DOI: 10.1109/ TPAMI.2021.3056950.
- [20] Felix Mohr, Marcel Wever, and Eyke Hüllermeier. "ML-Plan: Automated machine learning via hierarchical planning". In: *Machine Learning* 107.8 (2018), pp. 1495–1515.
- [21] Phong Nguyen, Melanie Hilario, and Alexandros Kalousis. "Using metamining to support data mining workflow planning and optimization". In: *Journal of Artificial Intelligence Research* 51 (2014), pp. 605–644.
- [22] Phong Nguyen, Alexandros Kalousis, and Melanie Hilario. "A meta-mining infrastructure to support kd workflow optimization". In: *Proceedings of the PlanSoKD-11 Workshop at ECML/PKDD*. 2011, pp. 1–10.
- [23] Phong Nguyen, Alexandros Kalousis, and Melanie Hilario. "Experimental evaluation of the e-lico meta-miner". In: 5th planning to learn workshop WS28 at ECAI. 2012, pp. 18–19.
- [24] Randal S Olson and Jason H Moore. "TPOT: A Tree-based Pipeline Optimization Tool for Automating Machine Learning". In: Workshop on Automatic Machine Learning. 2016, pp. 66–74.

- [25] Fabian Pedregosa et al. "Scikit-learn: Machine learning in Python". In: the Journal of machine Learning research 12 (2011), pp. 2825–2830.
- [26] Herilalaina Rakotoarison, Marc Schoenauer, and Michèle Sebag. "Automated Machine Learning with Monte-Carlo Tree Search". In: Proceedings of the Twenty-Eighth International Joint Conference on Artificial Intelligence, IJCAI 2019, Macao, China, August 10-16, 2019. Ed. by Sarit Kraus. ijcai.org, 2019, pp. 3296-3303. DOI: 10.24963/ijcai.2019/457. URL: https://doi.org/10.24963/ijcai.2019/457.
- [27] Alex GC de Sá et al. "RECIPE: a grammar-based framework for automatically evolving classification pipelines". In: *European Conference on Genetic Programming*. Springer. 2017, pp. 246–261.
- [28] Chris Thornton et al. "Auto-WEKA: combined selection and hyperparameter optimization of classification algorithms". In: The 19th ACM SIGKDD International Conference on Knowledge Discovery and Data Mining, KDD 2013, Chicago, IL, USA. 2013, pp. 847–855.
- [29] Joaquin Vanschoren et al. "OpenML: Networked Science in Machine Learning". In: SIGKDD Explorations 15.2 (2013), pp. 49-60. DOI: 10.1145/2641190.2641190.2641198. URL: http://doi.acm.org/10.1145/2641190.2641198.
- [30] Dakuo Wang et al. "AutoDS: Towards Human-Centered Automation of Data Science". In: arXiv preprint arXiv:2101.05273 (2021).
- [31] Dakuo Wang et al. "Human-AI collaboration in data science: Exploring data scientists' perceptions of automated AI". In: *Proceedings of the ACM on Human-Computer Interaction* 3.CSCW (2019), pp. 1–24.
- [32] David H. Wolpert. "Stacked generalization". In: Neural Networks 5 (1992), pp. 241–259.
- [33] Chengrun Yang et al. "OBOE: Collaborative filtering for AutoML model selection". In: Proceedings of the 25th ACM SIGKDD International Conference on Knowledge Discovery & Data Mining. 2019, pp. 1173–1183.

# Appendix

# A Datasets

All datasets are available via the openml.org platform [29].

# **B** Result Tables for Naive AutoML

The following tables contain the results for the different stages and the respective comparison to the state-of-the-art approaches.

# C Wall-Times per Stage

The following tables show the average runtime of Naive AutoML in the different stages per dataset.

		or rates and					
		WEKA back				t-learn backen	
id	auto-weka	mlplan	primitive	full	asklearn	primitive	full
3	$0.0{\pm}0.0$	$0.01 \pm 0.01$	0.0±0.0	$0.0{\pm}0.0$	0.0±0.0	0.0±0.0	$0.0{\pm}0.0$
12	$0.02{\pm}0.0$	$0.04 \pm 0.01$	$0.03 \pm 0.01$	$0.03 \pm 0.01$	$0.03 \pm 0.02$	$0.02{\pm}0.02$	$0.03 \pm 0.02$
54	$0.18 \pm 0.02$	$0.18 \pm 0.03$	$0.17{\pm}0.02$	$0.18 \pm 0.05$	$0.19 \pm 0.03 \circ \circ$	$0.16{\pm}0.03$	$0.17 \pm 0.03$
181	$0.39 \pm 0.04$	$0.39 \pm 0.04$	$0.38{\pm}0.03$	$0.39 \pm 0.04$	$0.39 \pm 0.04$	$0.38 \pm 0.03$	$0.37{\pm}0.05$
1049	$0.1 \pm 0.02$	$0.09{\pm}0.01$	$0.09{\pm}0.02$	$0.09{\pm}0.02$	$0.09{\pm}0.02$	$0.09{\pm}0.02$	$0.09{\pm}0.01$
1067	$0.15{\pm}0.01$	$0.15{\pm}0.01$	$0.15{\pm}0.02$	$0.15{\pm}0.01$	$0.14{\pm}0.02$	$0.15 \pm 0.02$	$0.15 \pm 0.01$
1111	$0.02{\pm}0.0$	$0.02{\pm}0.0$ •	$0.02{\pm}0.0$	$0.04{\pm}0.0$	$0.02{\pm}0.0$	$0.02{\pm}0.0$	$0.02{\pm}0.0$
1457	$\frac{0.29 \pm 0.0}{0.1 \pm 0.0}$	$\frac{0.25 \pm 0.03}{2}$	$0.25 \pm 0.03$	$0.24{\pm}0.03$	$0.2 \pm 0.02 \bullet \circ$	$0.23 \pm 0.04$	$0.16{\pm}0.03$
1461	0.1±0.0	$0.1{\pm}0.01$	0.1±0.0	0.1±0.0	$0.11{\pm}0.0$	$0.11{\pm}0.0$	$0.11{\pm}0.0$
1464	$\frac{0.22 \pm 0.03}{0.06 \pm 0.02}$	0.24±0.01 °	$0.21{\pm}0.04$	$0.23 \pm 0.03$	$\frac{0.22\pm0.02}{0.05\pm0.02}$	$0.22 \pm 0.02$	$0.21{\pm}0.03$
1468	$\frac{0.06 \pm 0.02}{0.22 \pm 0.02}$	$0.05 {\pm} 0.02$	$0.05 \pm 0.01$	$0.05 \pm 0.01$	$\frac{0.05\pm0.02}{0.20\pm0.02}$	$0.04{\pm}0.02$	$0.04{\pm}0.01$
1475	$0.38 \pm 0.03$	0.36±0.02 0.23±0.05 ∘	$\frac{0.37 \pm 0.02}{0.23 \pm 0.02}$	$\frac{0.37 \pm 0.02}{0.11 \pm 0.02}$	$0.39 \pm 0.03 \circ \circ$	$0.37 \pm 0.02$	$0.37{\pm}0.02$
$1485 \\ 1486$	0.39±0.1 ◦ ◦ 0.03±0.0	$0.23 \pm 0.05 \circ 0.05 \pm 0.01 \circ \circ$	0.23±0.02 0.03±0.0	$0.11 {\pm} 0.02$ $0.03 {\pm} 0.0$	$egin{array}{c} 0.11 {\pm} 0.02 \ \dagger \\ 0.05 {\pm} 0.0 \end{array}$	0.26±0.03 0.05±0.0	$\frac{0.12 \pm 0.01}{0.05 \pm 0.0}$
1480	$0.03 \pm 0.01$ $0.05 \pm 0.01$	$0.05\pm0.01$ 0 0 0 0.06 $\pm0.01$	$0.03 \pm 0.01$ $0.05 \pm 0.01$	$0.03 \pm 0.0$ $0.05 \pm 0.01$	$0.05\pm0.01$	$0.05 \pm 0.01$	$0.05 \pm 0.01$
1489	$0.09 \pm 0.01$ 0.09 $\pm 0.01$	$0.09\pm0.01$	$0.09{\pm}0.01$	$0.09{\pm}0.01$	$0.1\pm0.01$	$0.09{\pm}0.01$	$0.09{\pm}0.01$
1494	$0.13 \pm 0.03$	$0.13 \pm 0.04$	$0.13 \pm 0.02$	$0.12{\pm}0.03$	$0.1\pm0.01$ $0.14\pm0.03$ $\circ$	$0.13 \pm 0.03$	$0.12{\pm}0.03$
1515	$0.09\pm0.03$	$\frac{0.10\pm0.01}{0.13\pm0.04}$	$\frac{0.10\pm0.02}{0.13\pm0.04}$	$0.13 \pm 0.04$	0.07±0.03 •	$\frac{0.10\pm0.00}{0.13\pm0.03}$	$0.07 \pm 0.26$
1590	$0.14{\pm}0.0$	$0.14\pm0.01$	$\frac{0.10\pm0.01}{0.14\pm0.0}$	$0.14\pm0.01$	$0.16{\pm}0.0$	$\frac{0.16\pm0.00}{0.16\pm0.0}$	$0.16 \pm 0.0$
4134	$0.23 \pm 0.02$	$0.2{\pm}0.01$	$0.2{\pm}0.01$	$0.22 \pm 0.05$	$0.2 \pm 0.01$	$0.19{\pm}0.02$	$0.2 \pm 0.02$
4135	$\overline{0.05\pm0.0}$	$0.06 {\pm} 0.01$	$0.05{\pm}0.0$	$\overline{0.08 \pm 0.03}$	$0.05{\pm}0.0$	$0.05{\pm}0.0$	$0.05{\pm}0.0$
4534	$0.03 \pm 0.0$	$\overline{0.04\pm0.01}$ $\circ$ $\circ$	$0.02{\pm}0.0$	$0.02{\pm}0.01$	$0.02{\pm}0.0$	$0.02{\pm}0.01$	$0.02{\pm}0.0$
4538	$0.32 \pm 0.02$	$0.32{\pm}0.01$	$0.32 {\pm} 0.01$	$0.31{\pm}0.01$	$0.31 \pm 0.01$	$0.3{\pm}0.01$	$0.3{\pm}0.01$
4541	$0.43 \pm 0.0$	$0.42{\pm}0.01$	$0.42{\pm}0.01$	$0.42{\pm}0.01$	$\overline{0.42{\pm}0.0}$	$0.42{\pm}0.0$	$0.42{\pm}0.0$
23512	$0.31 {\pm} 0.0$ $\circ$	$0.32{\pm}0.02$ $\circ$	$0.31 {\pm} 0.02$	$0.28{\pm}0.01$	$0.28{\pm}0.0$	$0.28{\pm}0.01$	$0.28{\pm}0.01$
23517	$0.48{\pm}0.01$	$0.48{\pm}0.01$	$0.48{\pm}0.0$	$0.48{\pm}0.01$	$0.48{\pm}0.01$	$0.48{\pm}0.0$	$0.48{\pm}0.0$
40498	$0.31 \pm 0.01$	$0.31 \pm 0.02$	$0.3{\pm}0.01$	$0.3{\pm}0.01$	$0.34 \pm 0.02 \circ \circ$	$0.29{\pm}0.01$	$0.29{\pm}0.01$
40668	0.03±0.0 •	$0.19{\pm}0.01$ •	$0.21 \pm 0.11$	$0.27 {\pm} 0.0$	$0.17 \pm 0.06 \dagger \circ$	$0.26 \pm 0.0$	$0.03{\pm}0.01$
40670	$0.04{\pm}0.01$	$\frac{0.05 \pm 0.01}{0.05 \pm 0.01}$	$0.04{\pm}0.01$	$0.04{\pm}0.02$	$0.03{\pm}0.01$	$0.03{\pm}0.01$	$0.03{\pm}0.01$
40685	0.0±0.0	0.0±0.0	0.0±0.0	0.0±0.0	0.0±0.0	0.0±0.0	0.0±0.0
40701	$\frac{0.05\pm0.01}{0.01\pm0.02}$	$0.04{\pm}0.01$	$\frac{0.05\pm0.01}{0.01\pm0.02}$	$\frac{0.05\pm0.01}{0.01\pm0.01}$	$0.04{\pm}0.0$	$\frac{0.05\pm0.01}{0.01\pm0.02}$	$\frac{0.05 \pm 0.01}{0.01 \pm 0.01}$
$40900 \\ 40975$	$0.01{\pm}0.0 \\ 0.0{\pm}0.0$	$0.01{\pm}0.0$	$0.01{\pm}0.0 \\ 0.0{\pm}0.01$	$0.01{\pm}0.0\ 0.0{\pm}0.01$	$0.01{\pm}0.0 \\ 0.0{\pm}0.0$	0.01±0.0 0.01±0.01	0.01±0.0 0.01±0.01
40975 40978	$0.0\pm0.0$ $0.02\pm0.01$	0.0±0.01 0.03±0.01	$0.0\pm0.01$ $0.02\pm0.01$	$0.0\pm0.01$ $0.03\pm0.01$	$0.0\pm0.0$ $0.03\pm0.01$	$0.01\pm0.01$ 0.03±0.01	$0.01\pm0.01$ 0.03±0.01
40978	$0.02\pm0.01$ $0.14\pm0.05$ $\circ$	$\frac{0.03\pm0.01}{0.14\pm0.03}$ $\circ$	$0.02 \pm 0.01$ $0.12 \pm 0.03$	$\frac{0.03\pm0.01}{0.13\pm0.03}$	$0.03\pm0.01$ $0.12\pm0.03$	$0.03 \pm 0.01$ $0.12 \pm 0.03$	$0.03 \pm 0.01$ $0.12 \pm 0.02$
40982	0.19±0.02	$0.14\pm0.03$ 0 $0.2\pm0.02$	$0.12\pm0.03$ $0.2\pm0.03$	$\frac{0.13\pm0.03}{0.21\pm0.03}$	$0.12\pm0.03$ $0.21\pm0.04$ †	$0.12 \pm 0.03$ $0.21 \pm 0.02$	$0.12\pm0.02$ $0.25\pm0.1$
40983	$0.02{\pm}0.02$	$0.02\pm0.02$	$0.02\pm0.00$	$0.02\pm0.01$	0.01±0.0	$0.01 \pm 0.02$	0.01±0.0
40984	$0.02{\pm}0.01$	0.04±0.01 ° °	$0.02{\pm}0.01$	$0.02{\pm}0.01$	$0.02{\pm}0.01$	$0.02{\pm}0.01$	$0.02{\pm}0.01$
41027	$0.16{\pm}0.02$ $\circ$ $\circ$	$0.15 {\pm} 0.02 \circ \circ$	$0.09{\pm}0.0$	$0.09{\pm}0.02$	$0.07{\pm}0.01$ ††	$0.16 {\pm} 0.01$	$0.14{\pm}0.0$
41138	$0.01{\pm}0.0$	$0.01{\pm}0.0$	$0.01{\pm}0.0$	$0.01{\pm}0.0$	$0.01{\pm}0.0$	$0.01{\pm}0.0$	$0.01{\pm}0.0$
41142	$0.29{\pm}0.02 \circ \circ$	$0.28{\pm}0.02$ $\circ$	$0.27 {\pm} 0.02$	$0.26{\pm}0.03$	$0.27{\pm}0.03$	$0.28 {\pm} 0.02$	$0.28 {\pm} 0.02$
41143	$0.16{\pm}0.0$	$0.17 \pm 0.02$	$0.17 \pm 0.02$	$0.18 \pm 0.02$	$0.18{\pm}0.02$	$0.19 \pm 0.02$	$0.2 \pm 0.04$
41144	$0.27 \pm 0.01$	$0.19{\pm}0.02$ $\circ$	$0.21 \pm 0.05$	$0.09{\pm}0.01$	$0.1{\pm}0.02$ †	$0.24 \pm 0.02$	$0.11 \pm 0.02$
41145	$0.29{\pm}0.03$ $\circ$ $\circ$	$0.26 \pm 0.02$ $\circ$	$0.25 \pm 0.01$	$0.16{\pm}0.03$	$0.18{\pm}0.01$ † †	$0.25 \pm 0.02$	$0.24{\pm}0.01$
41146	$0.04{\pm}0.0$	$0.07 \pm 0.01 \circ \circ$	$0.05 \pm 0.01$	$0.04{\pm}0.01$	$0.05 \pm 0.01$	$0.05 \pm 0.01$	$0.04{\pm}0.01$
41147	nan	$0.32{\pm}0.01$	$0.33 \pm 0.01$	$0.32{\pm}0.0$	nan	$0.32{\pm}0.0$	nan
41150	$0.07{\pm}0.0$	$\frac{0.08 \pm 0.01}{15 \pm 0.02}$	$0.09 \pm 0.0$	$\frac{0.08 \pm 0.01}{15 \pm 0.01}$	$0.06{\pm}0.0$	$\frac{0.07 \pm 0.0}{1.1 \pm 0.01}$	$0.06{\pm}0.0$
41156	$0.15{\pm}0.03$	$0.15{\pm}0.02$	$0.15{\pm}0.01$	$0.15{\pm}0.01$	0.14±0.01	$0.14{\pm}0.01$	$0.14{\pm}0.01$
41157	nan	0.21±0.14 °	$0.15{\pm}0.09$	$0.22 \pm 0.11$	0.24±0.09 °	$0.11 \pm 0.09$	$0.26 \pm 0.15$
$41158 \\ 41159$	0.07±0.01 •	0.07±0.01 •	$0.07 \pm 0.04$	$0.19 \pm 0.05$	$0.05 \pm 0.01$	$0.05 \pm 0.01$	$0.05{\pm}0.01$
41159 41162	nan	$\frac{0.2 \pm 0.01}{0.1 \pm 0.0}$ •	0.21±0.01 0.1±0.0	$0.18 \pm 0.03$	$0.17{\pm}0.01$	$\frac{0.18 \pm 0.01}{0.1 \pm 0.0}$	nan
41162 41163	0.1±0.0 0.08±0.0	$0.1 \pm 0.0$ • $0.03 \pm 0.0$	$0.1\pm0.0$ $0.03\pm0.0$	$\frac{0.22 \pm 0.06}{0.02 \pm 0.01}$	$0.1{\pm}0.0 \\ 0.01{\pm}0.0$	$0.1\pm0.0$ $0.02\pm0.0$	0.1±0.0 0.02±0.0
41165 41164	$0.08\pm0.01 \circ \circ$	$0.03\pm0.00$ $0.32\pm0.02$ $\circ$	$0.03\pm0.01$ 0.3±0.01	$0.02 \pm 0.01$ $0.33 \pm 0.02$	$0.01\pm0.0$ $0.31\pm0.02\circ\circ$	$0.02\pm0.01$ 0.29±0.01	$0.02\pm0.01$
41165	0.55±0.01 0 0	$0.62\pm0.02$ 0	$0.5\pm0.01$ $0.6\pm0.03$	0.55±0.02 nan	0.55±0.02	$0.25 \pm 0.01$ $0.55 \pm 0.01$	$0.29\pm0.01$ $0.56\pm0.01$
41166	$0.36 \pm 0.03$	$\frac{0.02\pm0.02}{0.35\pm0.01}$ $\circ$	$0.3{\pm}0.03$	$0.34 \pm 0.1$	0.28±0.0 † †	$0.33 \pm 0.01$	$\frac{0.50\pm0.01}{0.32\pm0.0}$
41167	nan	$0.96 \pm 0.0 \circ \circ$	$0.12 \pm 0.07$	$0.09 \pm 0.0$	nan	$0.31{\pm}0.0$	nan
41168	$0.34 \pm 0.01$	$0.3 {\pm} 0.0 \bullet$	$0.34{\pm}0.01$	$0.29{\pm}0.01$	0.27±0.0 • •	$0.29 \pm 0.01$	$0.29 \pm 0.0$
41169	$\overline{0.71\pm0.0}$	$0.72 \pm 0.0$ •	$0.72 \pm 0.0$	$0.75 {\pm} 0.01$	$0.69 \pm 0.01 \circ \circ$	$0.65 {\pm} 0.0$	$0.64{\pm}0.0$
42732	nan	$0.12{\pm}0.0$	$0.12{\pm}0.0$	$\overline{0.12{\pm}0.0}$	$0.12{\pm}0.0$	$0.12{\pm}0.0$	$0.12{\pm}0.0$
42733	$0.16{\pm}0.0$	$0.17 \pm 0.02$ •	$0.17 \pm 0.0$	$\underline{0.25{\pm}0.03}$	$0.17{\pm}0.0$	$0.17{\pm}0.0$	$0.17{\pm}0.0$

Table 1: Mean error rates and standard deviations per machine learning library.

openmlid	name	instances	features	classes
3	kr-vs-kp	3196	37	2
12	mfeat-factors	2000	217	10
54	vehicle	846	19	4
181	veast	1484	9	10
1049	pc4	1458	38	2
1067	kc1	2109	22	2
1111	KDDCup09_appetency	50000	231	2
1457	amazon-commerce-reviews	1500	10001	50
1461	bank-marketing	45211	17	2
1464	blood-transfusion-service-center	748	5	2
1468	cnae-9	1080	857	9
1475	first-order-theorem-proving	6118	52	6
1485	madelon	2600	501	2
1486	nomao	34465	119	2
1487	ozone-level-8hr	2534	73	2
1489	phoneme	5404	6	2
1494	qsar-biodeg	1055	42	2
1515	micro-mass	571	1301	20
1590	adult	48842	15	2
4134	Bioresponse	3751	1777	2
4135	Amazon_employee_access	32769	10	2
4534	PhishingWebsites	11055	31	2
4538	GesturePhaseSegmentationProcessed	9873	33	5
4541	Diabetes130US	101766	50	3
23512	higgs	98050	29	2
23517	numerai28.6	96320	22	2
40498	wine-quality-white	4898	12	7
40668	connect-4	67557	43	3
40670	dna	3186	181	3
40685	shuttle	58000	10	7
40701	churn	5000	21	2
40900	Satellite	5100	37	2
40975	car	1728	7	4
40978	Internet-Advertisements	3279	1559	2
40981	Australian	690	15	2
40982	steel-plates-fault	1941	28	7
40983	wilt	4839	6	2
40984	segment	2310	20	7
41027	jungle_chess_2pcs_raw_endgame_complete	44819	7	3
41138	APSFailure	76000	171	2
41142	christine	5418	1637	2
41143	jasmine	2984	145	2
41144	madeline	3140	260	2
41145	philippine	5832	309	2
41146	sylvine	5124	21	2
41147	albert	425240	79	2
41150	MiniBooNE	130064	51	2
41156	ada	4147	49	2
41157	arcene	100	10001	2
41158	gina	3153	971	2
41159	guillermo	20000	4297	2
41162	kick	72983	33	2
41163	dilbert	10000	2001	5
41164	fabert	8237	801	7
41165	robert	10000	7201	10
41166	volkert	58310	181	10
41167	dionis	416188	61	355
41168	jannis	83733	55	4
41169	helena	65196	28	100
42732	sf-police-incidents	2215023	10	2
42733	Click_prediction_small	39948	12	2
	A			

Table 2: Overview of datasets used in the evaluation.

on on m1: 1		La		£14 and		turnin a	
openmlid	auto-we		-	filtering	meta	tuning	validation
3	$0.0{\pm}0.0$	$0.01 \pm 0.01$	$0.0{\pm}0.0$	$0.0{\pm}0.0$	$0.0{\pm}0.0$	$0.0{\pm}0.0$	$0.0{\pm}0.0$
12	$0.02{\pm}0.0$	$0.04{\pm}0.01$	$0.03 \pm 0.01$				
54	$0.18 \pm 0.02$	$0.18 \pm 0.03$	$0.17{\pm}0.02$	$0.17{\pm}0.02$	$0.18 \pm 0.02$	$0.17{\pm}0.02$	$0.18 \pm 0.04$
181	$0.39 \pm 0.04$	$0.39 \pm 0.04$	$0.38{\pm}0.03$	$0.38{\pm}0.02$	$0.38{\pm}0.03$	$0.38{\pm}0.02$	$0.38{\pm}0.03$
1049	$\frac{0.1 \pm 0.02}{15 \pm 0.01}$	$0.09{\pm}0.01$	$0.09{\pm}0.02$	$0.09 {\pm} 0.01$	$0.09 {\pm} 0.01$	$0.09 {\pm} 0.01$	$0.09{\pm}0.02$
1067	$\frac{0.15 \pm 0.01}{0.000}$	$\frac{0.15 \pm 0.01}{0.000}$	$\frac{0.15 \pm 0.02}{0.000}$	$0.14{\pm}0.02$	$\frac{0.15 \pm 0.02}{0.000}$	$\frac{0.15 \pm 0.02}{0.000}$	$0.15 \pm 0.0$
1111	$0.02{\pm}0.0$	$0.02{\pm}0.0$	$0.02{\pm}0.0$	$0.02{\pm}0.0$	$0.02{\pm}0.0$	$0.02{\pm}0.0$	$0.02{\pm}0.02$
1457	$\frac{0.29 \pm 0.0}{0.1 \pm 0.0}$	$0.25{\pm}0.03$	$0.25{\pm}0.03$	$0.25 {\pm} 0.04$	$0.25 {\pm} 0.03$	$0.25{\pm}0.03$	$0.25{\pm}0.04$
1461	$\frac{0.1\pm0.0}{0.2\pm0.02}$	$\frac{0.1\pm0.01}{0.000}$	$\frac{0.1\pm0.0}{1+0.04}$	$0.1\pm0.0$	$\frac{0.1\pm0.0}{1+0.04}$	0.09±0.0	$0.1\pm0.0$
1464	$\frac{0.22 \pm 0.03}{0.02 \pm 0.02}$	0.24±0.01 ° °	$0.21 {\pm} 0.04$	$\frac{0.22 \pm 0.03}{0.22 \pm 0.03}$	$0.21{\pm}0.04$	$\frac{0.22 \pm 0.04}{0.22 \pm 0.01}$	0.22±0.03
1468	$\frac{0.06 \pm 0.02}{0.00 \pm 0.02}$	$0.05{\pm}0.02$	$0.05 \pm 0.01$	$0.05 \pm 0.01$	$0.05 \pm 0.01$	$0.05 \pm 0.01$	$0.05 \pm 0.02$
1475	0.38±0.03	$0.36 \pm 0.02$	$\frac{0.37 \pm 0.02}{0.22 \pm 0.02}$	$\frac{0.37 \pm 0.02}{11 \pm 0.02}$	$\frac{0.37 \pm 0.02}{0.2 \pm 0.02}$	$\frac{0.37 \pm 0.02}{0.24 \pm 0.04}$	$\frac{0.37 \pm 0.02}{0.04 \pm 0.02}$
1485	$0.39 \pm 0.1 \circ \circ \circ \circ$		$0.23 \pm 0.02$	$0.11 \pm 0.02$	$0.2 \pm 0.03$	$0.24 \pm 0.04$	$0.24 \pm 0.03$
1486	$0.03 \pm 0.0$	$0.05 \pm 0.01 \circ \circ \circ \circ$		$0.03 \pm 0.0$	0.03±0.0	0.03±0.0	0.03±0.0
1487	$0.05 \pm 0.01$	$\frac{0.06\pm0.01}{0.00\pm0.01}$	$0.05 {\pm} 0.01$	$0.05{\pm}0.01$	$0.05{\pm}0.01$	$0.05{\pm}0.01$	$0.05 \pm 0.01$
$1489 \\ 1494$	0.09±0.01	$0.09 \pm 0.01$	$0.09 \pm 0.01$	$0.09 \pm 0.01$	$0.09 \pm 0.01$	$0.09{\pm}0.01 \\ 0.12{\pm}0.04$	0.09±0.01
	$\frac{0.13\pm0.03}{0.00\pm0.03}$	$\frac{0.13\pm0.04}{0.12\pm0.04}$	$\frac{0.13\pm0.02}{0.12\pm0.04}$	$\frac{0.13 \pm 0.03}{0.13 \pm 0.04}$	$\frac{0.13 \pm 0.03}{0.14 \pm 0.04}$		$\frac{0.13\pm0.03}{0.14\pm0.03}$
$1515 \\ 1590$	$0.09 \pm 0.03$	$\frac{0.13\pm0.04}{14+0.01}$	$\frac{0.13\pm0.04}{0.14\pm0.0}$	$\frac{0.13 \pm 0.04}{0.14 \pm 0.04}$	$\frac{0.14 \pm 0.04}{0.14 \pm 0.04}$	$\frac{0.13\pm0.04}{0.14\pm0.0}$	$\frac{0.14\pm0.04}{0.14\pm0.04}$
4134	0.14±0.0 0.23±0.02	$0.14{\pm}0.01 \\ 0.2{\pm}0.01$	$0.14{\pm}0.0\ 0.2{\pm}0.01$	$0.14{\pm}0.0\ 0.2{\pm}0.02$	$0.14{\pm}0.0\ 0.2{\pm}0.01$	$0.14{\pm}0.0$ $0.2{\pm}0.01$	$0.14{\pm}0.0$ $0.2{\pm}0.01$
4134 4135	$\frac{0.23\pm0.02}{0.05\pm0.0}$	$0.02\pm0.01$ $0.06\pm0.01$	$0.05 \pm 0.01$	$0.2 \pm 0.02$ $0.05 \pm 0.0$	$0.2 \pm 0.01$ $0.05 \pm 0.0$	$0.2 \pm 0.01$ $0.05 \pm 0.0$	$0.2\pm0.01$ $0.05\pm0.0$
4135 4534	$0.03\pm0.0$ 0.03 $\pm0.0$	$\frac{0.00\pm0.01}{0.04\pm0.01}$ • • • •		$0.03 \pm 0.0$ $0.02 \pm 0.0$	$0.05 \pm 0.01$ $0.02 \pm 0.01$	$0.03 \pm 0.0$ $0.02 \pm 0.0$	$0.05\pm0.000$
4534	$0.32\pm0.02$	0.32±0.01	$0.02\pm0.01$	$0.02\pm0.01$ $0.32\pm0.01$	$0.02 \pm 0.01$ $0.31 \pm 0.01$	$0.02\pm0.01$ $0.32\pm0.01$	$0.02\pm0.01$ $0.32\pm0.01$
4541	$\frac{0.32\pm0.02}{0.43\pm0.0}$	$0.32\pm0.01$	$0.42 \pm 0.01$	$0.32\pm0.01$ $0.42\pm0.01$	$0.31 \pm 0.01$ $0.42 \pm 0.01$	$0.32\pm0.01$ $0.42\pm0.01$	$0.32\pm0.01$ 0.42±0.01
23512	$\frac{0.43\pm0.0}{0.31\pm0.0}$	◦ 0.32±0.02	◦ 0.31±0.02	$0.42\pm0.01$ $0.31\pm0.01$	$0.42\pm0.01$ $0.31\pm0.02$	$0.42\pm0.01$ $0.31\pm0.01$	$0.42\pm0.01$ $0.28\pm0.01$
23512	0.48±0.01	0.48±0.01	0.48±0.0	$0.31\pm0.01$ $0.49\pm0.0$	$0.31 \pm 0.02$ 0.48 $\pm 0.0$	0.48±0.0	$0.28\pm0.01$ $0.48\pm0.01$
40498	$0.31 \pm 0.01$	$0.31 \pm 0.02$	$0.3\pm0.01$	$0.3\pm0.01$	$0.43 \pm 0.01$	$0.43 \pm 0.01$	$0.40\pm0.01$ 0.3±0.01
40668	0.03±0.0 •	<ul> <li> <sup>0.01±0.02</sup> 0.19±0.01     </li> </ul>	$0.21\pm0.11$	$0.18 \pm 0.01$	$0.26 \pm 0.01$	$0.21\pm0.01$	0.24±0.1
40670	0.04±0.01	• 0.15±0.01 ∘	$\frac{0.21\pm0.11}{0.04\pm0.01}$	$\frac{0.10\pm0.12}{0.04\pm0.01}$	0.03±0.01	$\frac{0.21\pm0.11}{0.04\pm0.01}$	$0.24\pm0.0$
40685	0.0±0.0	0.0±0.01	$\frac{0.04\pm0.01}{0.0\pm0.0}$	0.0±0.0	$0.00 \pm 0.01$ $0.0 \pm 0.01$	0.0±0.0	0.0±0.0
40701	$0.05\pm0.01$	$0.04{\pm}0.01$	$0.05\pm0.01$	$0.05\pm0.01$	$0.05\pm0.01$	$0.05\pm0.01$	$0.05 \pm 0.01$
40900	$\frac{0.00\pm0.01}{0.01\pm0.0}$	$0.01 \pm 0.01$	$\frac{0.00\pm0.01}{0.01\pm0.0}$	$\frac{0.00\pm0.01}{0.01\pm0.0}$	$\frac{0.00\pm0.01}{0.01\pm0.0}$	$\frac{0.00\pm0.01}{0.01\pm0.0}$	$\frac{0.00\pm0.00}{0.01\pm0.0}$
40975	$0.0 \pm 0.0$	$0.0 \pm 0.01$	$0.0 \pm 0.01$	$0.0 \pm 0.01$	$0.0 \pm 0.01$	$0.0 \pm 0.01$	$0.0 \pm 0.01$
40978	$0.02 \pm 0.01$	$0.03 \pm 0.01$	$0.02{\pm}0.01$	$0.02{\pm}0.01$	$0.02{\pm}0.01$	$0.02{\pm}0.01$	$0.02{\pm}0.01$
40981	$0.14 \pm 0.05 \circ \circ$	$\frac{0.00\pm0.01}{0.14\pm0.03}$ $\circ$ $\circ$	$0.12 \pm 0.03$	$0.12 \pm 0.04$	$0.13 \pm 0.03$	$0.14 \pm 0.02$	0.14±0.0
40982	$0.19 \pm 0.02$	$0.2\pm0.02$	$0.2 \pm 0.03$	$0.2 \pm 0.03$	$0.19 \pm 0.02$	$0.2 \pm 0.02$	$0.2\pm0.03$
40983	$0.02{\pm}0.0$	$0.02 \pm 0.0$	$0.02\pm0.0$	$0.02\pm0.0$	$0.02{\pm}0.0$	$0.02 \pm 0.0$	$0.02 \pm 0.0$
40984	$0.02{\pm}0.01$	$0.04 \pm 0.01 \circ \circ \circ \circ$		$0.02{\pm}0.01$	$0.02{\pm}0.01$	$0.02{\pm}0.01$	$0.02{\pm}0.02$
41027	$0.16 \pm 0.02 \circ \circ \circ \circ$			$0.09{\pm}0.0$	$0.09{\pm}0.01$	$0.09{\pm}0.0$	$0.09{\pm}0.0$
41138	$0.01{\pm}0.0$	$0.01{\pm}0.0$	$0.01{\pm}0.0$	$0.01{\pm}0.0$	$0.01{\pm}0.0$	$0.01{\pm}0.01$	$0.01 {\pm} 0.0$
41142	$0.29 \pm 0.02 \circ \circ \circ \circ$	◦ 0.28±0.02 ◦	$0.27 \pm 0.02$	$0.25{\pm}0.02$	$0.27 \pm 0.02$	$0.27 \pm 0.02$	$0.27 \pm 0.02$
41143	$0.16{\pm}0.0$	$0.17 \pm 0.02$	$0.17 \pm 0.02$	$0.17 \pm 0.02$	$0.17 \pm 0.02$	$0.17 \pm 0.02$	$0.17 \pm 0.02$
41144	$0.27 \pm 0.01$	$\overline{0.19 \pm 0.02}$ o	$0.21 \pm 0.05$	$0.11 \pm 0.01$	$0.18 \pm 0.03$	$0.2 \pm 0.03$	$0.2 \pm 0.04$
41145	$\overline{0.29\pm0.03}$ $\circ$ $\circ$ $\circ$ $\circ$		$0.25 \pm 0.01$	$0.13{\pm}0.03$	$0.24 \pm 0.01$	$0.25 \pm 0.01$	$0.26 \pm 0.02$
41146	$0.04{\pm}0.0$	$0.07 \pm 0.01 \circ \circ \circ$	$0.05 \pm 0.01$	$0.05 \pm 0.01$	$0.05 {\pm} 0.01$	$0.06 {\pm} 0.01$	$0.06 \pm 0.01$
41147	nan	0.32±0.01 ••	<ul> <li>0.33±0.01</li> </ul>	$0.33 \pm 0.0$	$0.41 \pm 0.08$	$\overline{0.39 \pm 0.07}$	$0.36 \pm 0.06$
41150	$0.07{\pm}0.0$	$0.08 \pm 0.01$	$0.09 \pm 0.0$	$\overline{0.09 \pm 0.0}$	$0.09 \pm 0.0$	$0.09 \pm 0.0$	$0.09 \pm 0.0$
41156	$0.15{\pm}0.03$	$0.15{\pm}0.02$	$0.\overline{15\pm0.01}$	$0.\overline{15\pm0.01}$	$0.\overline{15\pm0.01}$	$0.\overline{15\pm0.02}$	$0.15{\pm}0.01$
41157	nan	$0.21{\pm}0.14$ $\circ$	$0.15{\pm}0.09$	$0.3 {\pm} 0.14$	$0.16 \pm 0.21$	$0.18{\pm}0.11$	$0.24{\pm}0.14$
41158	$0.07 \pm 0.01$	0.07±0.01	$0.07 \pm 0.04$	$0.06{\pm}0.03$	$0.1 \pm 0.06$	$0.1 {\pm} 0.06$	$0.07 \pm 0.04$
41159	nan	0.2±0.01 • •	$0.21 \pm 0.01$	$0.17{\pm}0.01$	$0.21 {\pm} 0.01$	$0.22 {\pm} 0.01$	$0.21 \pm 0.01$
41162	$0.1{\pm}0.0$	$0.1{\pm}0.0$	$0.1{\pm}0.0$	$0.1{\pm}0.0$	$0.1 \pm 0.0$	$0.1{\pm}0.0$	$0.1{\pm}0.0$
41163	$0.08 \pm 0.0$	$0.03 \pm 0.0$	$0.03 \pm 0.0$	$0.02{\pm}0.01$	$0.03 \pm 0.0$	$0.03 \pm 0.0$	$0.03 \pm 0.0$
41164	$0.35 \pm 0.01 \circ \circ \circ \circ$		$0.3 \pm 0.01$	$0.31 \pm 0.01$	$0.31 \pm 0.01$	$0.31 \pm 0.01$	$0.31 \pm 0.01$
41165	nan	$0.62 \pm 0.02$ $\circ \circ$	$\circ$ 0.6 $\pm$ 0.03	$\overline{0.61 \pm 0.03}$	$0.59 \pm 0.02$	$0.6 \pm 0.02$	$0.58{\pm}0.02$
41166	$0.36 \pm 0.03$	$0.35 \pm 0.01 \circ \circ \circ \circ$		$0.3{\pm}0.01$	$\overline{0.3{\pm}0.01}$	$0.3{\pm}0.01$	$0.3{\pm}0.01$
41167	nan	$0.96 \pm 0.0 \circ \circ \circ \circ$		$0.09{\pm}0.0$	$0.11 \pm 0.05$	$0.09{\pm}0.0$	$0.11 \pm 0.05$
41168	$0.34 \pm 0.01$	$0.3 \pm 0.0$ • • • •	$0.34 \pm 0.01$	$0.34{\pm}0.02$	$0.34 \pm 0.01$	$0.34{\pm}0.01$	$0.29{\pm}0.02$
41169	$\overline{0.71{\pm}0.0}$	$0.72 \pm 0.0$	$0.72 \pm 0.0$	$0.72 \pm 0.0$	$0.72 \pm 0.01$	$0.72 \pm 0.01$	$0.72 \pm 0.01$
				$0.12{\pm}0.0$	$\overline{0.12{\pm}0.0}$	$\overline{0.12{\pm}0.0}$	$0.12{\pm}0.0$
42732	nan	$0.12{\pm}0.0$	$0.12{\pm}0.0$	$0.12 \pm 0.0$	$0.12 \pm 0.0$	$0.12 \pm 0.0$	$0.12 \pm 0.0$

Table 3: Stage-Wise Results in Isolated Configuration for WEKA.

openmlid	asklearn	primitive	scaling	filtering	meta	tuning	validation
3	$0.0{\pm}0.0$	$0.0{\pm}0.0$	$0.0{\pm}0.0$	$0.0{\pm}0.0$	nan	$0.0{\pm}0.0$	$0.0{\pm}0.01$
12	$\frac{0.03\pm0.02}{0.10\pm0.02}$	$0.02{\pm}0.02$	$0.02{\pm}0.01$	$0.02{\pm}0.02$	$0.02{\pm}0.02$	$0.02{\pm}0.01$	$0.02{\pm}0.02$
54	$0.19\pm0.03\circ\circ\circ\circ\circ\circ$	$0.16 {\pm} 0.03$	$0.16 {\pm} 0.03$	$0.16 {\pm} 0.03$	$0.16{\pm}0.03$	$0.18 \pm 0.03$	$0.16 \pm 0.03$
181	$\frac{0.39 \pm 0.04}{0.00 \pm 0.000}$	$0.38{\pm}0.03$	$\frac{0.39 \pm 0.05}{0.000}$	$0.39 \pm 0.04$	$0.38{\pm}0.03$	$0.39 \pm 0.04$	$0.39 \pm 0.04$
1049	$\frac{0.09\pm0.02}{1.1\pm0.02}$	$\frac{0.09 \pm 0.02}{0.15 \pm 0.02}$	$0.09 \pm 0.02$	$0.08 {\pm} 0.01$	$0.09 \pm 0.01$	$\frac{0.09 \pm 0.01}{0.15 \pm 0.01}$	$0.08 {\pm} 0.01$
1067	$0.14{\pm}0.02$	$\frac{0.15 \pm 0.02}{0.15 \pm 0.02}$	$0.14{\pm}0.01$	$0.14{\pm}0.02$	$0.14{\pm}0.02$	$\frac{0.15 \pm 0.01}{0.15 \pm 0.01}$	$\frac{0.15 \pm 0.01}{0.000}$
1111	$0.02{\pm}0.0$	$0.02{\pm}0.0$	$0.02{\pm}0.0$	0.02±0.0	nan	$0.02{\pm}0.0$	$0.02{\pm}0.0$
1457	$0.2\pm0.02 \bullet \circ \bullet \bullet \bullet$	$0.23 \pm 0.04$	$0.15{\pm}0.03$	$0.23 \pm 0.04$	$0.22 {\pm} 0.02$	$0.21 \pm 0.06$	$0.23 \pm 0.04$
1461	$0.11 \pm 0.0$	$0.11 \pm 0.0$	$0.11 \pm 0.0$	$0.11 \pm 0.0$	nan	$0.11 \pm 0.0$	0.11±0.0
1464	$\frac{0.22\pm0.02}{0.05\pm0.02}$	$\frac{0.22 \pm 0.02}{0.04 \pm 0.02}$	$0.21{\pm}0.02$	$0.23 \pm 0.01$	$\frac{0.22 \pm 0.02}{0.4 \pm 0.02}$	$\frac{0.22 \pm 0.03}{0.4 \pm 0.01}$	0.23±0.02
1468 1475	$\frac{0.05 \pm 0.02}{0.39 \pm 0.03} \circ \circ \circ \circ \circ \circ \circ$	$0.04{\pm}0.02\ 0.37{\pm}0.02$	$0.04{\pm}0.01\ 0.37{\pm}0.02$	$\frac{0.05\pm0.01}{0.37\pm0.02}$	$0.04{\pm}0.02 \\ 0.37{\pm}0.02$	$0.04{\pm}0.01 \\ 0.37{\pm}0.02$	$0.04{\pm}0.01 \\ 0.37{\pm}0.02$
1475	$0.39 \pm 0.03 \pm $	$0.37 \pm 0.02$ $0.26 \pm 0.03$	$0.37 \pm 0.02$ $0.26 \pm 0.03$	$0.37 \pm 0.02$ $0.12 \pm 0.02$	$0.37 \pm 0.02$ $0.21 \pm 0.03$	$0.37 \pm 0.02$ $0.25 \pm 0.03$	0.37±0.02 0.27±0.03
1485	$0.05\pm0.0$	$0.20 \pm 0.03$ $0.05 \pm 0.03$	$0.20 \pm 0.03$ $0.05 \pm 0.03$	$\frac{0.12\pm0.02}{0.05\pm0.0}$	0.21±0.05 nan	$0.25 \pm 0.05$ $0.05 \pm 0.0$	$0.27 \pm 0.03$ $0.05 \pm 0.0$
1480	$0.05 \pm 0.01$	$0.05 \pm 0.01$	$0.05 \pm 0.01$	$0.05 \pm 0.01$	$0.05 \pm 0.01$	$0.05\pm0.01$ $0.06\pm0.01$	$0.05\pm0.0$ $0.06\pm0.01$
1487	$0.05\pm0.01$ $0.1\pm0.01$	$0.03 \pm 0.01$ $0.09 \pm 0.01$	$0.03 \pm 0.01$ $0.09 \pm 0.01$	$0.03 \pm 0.01$ $0.09 \pm 0.01$	$0.03 \pm 0.01$ $0.09 \pm 0.01$	$0.00\pm0.01$ 0.09±0.01	$0.09\pm0.01$
1409	$0.14\pm0.03$ • •	$0.03\pm0.01$ $0.13\pm0.03$	$0.09 \pm 0.01$ $0.12 \pm 0.03$	$0.03 \pm 0.01$ $0.12 \pm 0.03$	$0.09 \pm 0.01$ $0.12 \pm 0.03$	$0.09 \pm 0.01$ $0.12 \pm 0.03$	$0.03\pm0.01$ $0.13\pm0.03$
1434	$0.07 \pm 0.03 \bullet \bullet \bullet \bullet \bullet$	$\frac{0.13\pm0.03}{0.13\pm0.03}$	$0.12 \pm 0.03$ $0.06 \pm 0.02$	$0.12\pm0.03$ $0.13\pm0.03$	$0.12\pm0.03$ $0.13\pm0.03$	$0.12\pm0.03$ $0.14\pm0.04$	$\frac{0.13\pm0.03}{0.13\pm0.03}$
1515	$\frac{0.07\pm0.03}{0.16\pm0.0}$	$0.15 \pm 0.03$ $0.16 \pm 0.03$	$0.00 \pm 0.02$ $0.16 \pm 0.02$	$0.15 \pm 0.05$ $0.16 \pm 0.03$	0.15±0.05 nan	$0.14 \pm 0.04$ 0.16 \pm 0.04	0.15±0.05
4134	$0.2\pm0.01$	$0.19{\pm}0.02$	$0.19{\pm}0.02$	$0.19{\pm}0.02$	0.19±0.02	$0.2 \pm 0.02$	$0.10\pm0.02$ $0.2\pm0.02$
4135	$0.05\pm0.0$	$0.05 \pm 0.02$	$0.05 \pm 0.02$	$0.05 \pm 0.02$	nan	$0.05\pm0.0$	$0.05\pm0.02$
4534	$0.02{\pm}0.0$	$0.02{\pm}0.01$	$0.02{\pm}0.01$	$0.02{\pm}0.0$	nan	$0.02{\pm}0.0$	$0.02 \pm 0.01$
4538	0.31±0.01 °	$0.3\pm0.01$	$0.3\pm0.01$	$0.3\pm0.01$	$0.3 \pm 0.01$	$0.29{\pm}0.01$	0.3±0.01
4541	$0.42\pm0.01$	$0.42 \pm 0.01$	$0.42 \pm 0.01$	$0.42 \pm 0.01$	nan	$0.42 \pm 0.01$	$0.42\pm0.01$
23512	$0.28 \pm 0.0$	$0.28 \pm 0.01$	$0.28 \pm 0.01$	$0.28 \pm 0.01$	$0.28{\pm}0.01$	$0.28 \pm 0.0$	$0.28 \pm 0.01$
23517	$0.48 \pm 0.01$	$0.48 \pm 0.0$	$0.48 \pm 0.0$	$0.48 \pm 0.01$	$0.48 \pm 0.01$	$0.48 \pm 0.0$	$0.48 \pm 0.0$
40498	$0.34 \pm 0.02 \circ \circ \circ \circ \circ \circ$	$0.29{\pm}0.01$	$0.3 \pm 0.02$	$0.29{\pm}0.02$	$0.29{\pm}0.02$	$0.29{\pm}0.01$	$0.3 \pm 0.02$
40668	$0.17{\pm}0.06$ † † † † †	$0.26 \pm 0.0$	$0.26 \pm 0.0$	$0.26 \pm 0.06$	nan	$0.26 \pm 0.01$	$0.26 \pm 0.07$
40670	$0.03{\pm}0.01$	$0.03{\pm}0.01$	$0.03{\pm}0.01$	$0.03{\pm}0.01$	nan	$0.03{\pm}0.01$	$0.03{\pm}0.01$
40685	$0.0{\pm}0.0$	$0.0{\pm}0.0$	$0.0{\pm}0.0$	$0.0{\pm}0.0$	$0.0{\pm}0.0$	$0.0{\pm}0.0$	$0.0{\pm}0.0$
40701	$0.04{\pm}0.0$	$0.05 {\pm} 0.01$	$0.05 \pm 0.01$	$0.05 \pm 0.01$	nan	$0.05 \pm 0.01$	$0.05 {\pm} 0.01$
40900	$0.01{\pm}0.0$	$\overline{0.01\pm0.0}$	$\overline{0.01{\pm}0.0}$	$0.01 {\pm} 0.0$	$0.01{\pm}0.0$	$\overline{0.01\pm0.0}$	$\overline{0.01\pm0.0}$
40975	$0.0{\pm}0.0$	$0.01 {\pm} 0.01$	$0.01 {\pm} 0.01$	$0.01{\pm}0.01$	nan	$0.0{\pm}0.0$	$0.01 {\pm} 0.01$
40978	$0.03{\pm}0.01$	$0.03{\pm}0.01$	$0.03{\pm}0.01$	$0.03{\pm}0.01$	nan	$0.03{\pm}0.01$	$0.03{\pm}0.01$
40981	$0.12 \pm 0.03$	$0.12 {\pm} 0.03$	$0.13 {\pm} 0.04$	$0.13{\pm}0.03$	nan	$0.11{\pm}0.03$	$0.13 {\pm} 0.03$
40982	$0.21 \pm 0.04$	$0.21 \pm 0.02$	$0.22 \pm 0.02$	$0.21 \pm 0.02$	$0.21 \pm 0.03$	$0.21 \pm 0.03$	$0.2{\pm}0.03$
40983	$\overline{0.01\pm0.0}$	$\overline{0.01\pm0.0}$	$\overline{0.01{\pm}0.0}$	$0.02 \pm 0.01$	$\overline{0.01 \pm 0.0}$	$\overline{0.01\pm0.0}$	$0.02 \pm 0.0$
40984	$0.02{\pm}0.01$	$0.02{\pm}0.01$	$0.03 \pm 0.01$	$0.03 \pm 0.01$	$0.02{\pm}0.01$	$0.02{\pm}0.01$	$0.02{\pm}0.01$
41027	$0.07{\pm}0.01$ $\dagger$ $\dagger$ $\dagger$ $\dagger$ $\dagger$ $\dagger$	$0.16 {\pm} 0.01$	$0.14{\pm}0.0$	$0.16 {\pm} 0.01$	$0.16 {\pm} 0.01$	$0.15 {\pm} 0.01$	$0.16 {\pm} 0.01$
41138	$0.01{\pm}0.0$	$0.01{\pm}0.0$	$0.01{\pm}0.0$	$0.01{\pm}0.0$	$0.01{\pm}0.0$	$0.01{\pm}0.0$	$0.01{\pm}0.0$
41142	$0.27{\pm}0.03$	$0.28 \pm 0.02$	$0.27{\pm}0.02$	$0.27{\pm}0.02$	nan	$0.28 \pm 0.02$	$0.27{\pm}0.02$
41143	$0.18{\pm}0.02$	$0.19 \pm 0.02$	$0.19 \pm 0.03$	$0.18{\pm}0.02$	nan	$0.19 \pm 0.03$	$0.18{\pm}0.01$
41144	$0.1{\pm}0.02$ † †     † † †	$0.24{\pm}0.02$	$0.23 \pm 0.01$	$0.1{\pm}0.03$	$0.2 \pm 0.01$	$0.21 {\pm} 0.02$	$0.24 \pm 0.02$
41145	$0.18{\pm}0.01$ $\dagger$ $\dagger$ $\dagger$ $\dagger$ $\dagger$ $\dagger$	$0.25 {\pm} 0.02$	$0.25 {\pm} 0.01$	$0.24{\pm}0.01$	$0.24{\pm}0.01$	$0.25 {\pm} 0.02$	$0.24{\pm}0.01$
41146	$0.05{\pm}0.01$	$0.05{\pm}0.01$	$0.05{\pm}0.01$	$0.05{\pm}0.01$	$0.05{\pm}0.01$	$0.05{\pm}0.01$	$0.05{\pm}0.01$
41147	nan	$0.32{\pm}0.0$	$0.32{\pm}0.0$	nan	nan	nan	$0.32{\pm}0.0$
41150	$0.06{\pm}0.0$	$0.07 \pm 0.0$	$0.06{\pm}0.0$	$0.07 \pm 0.0$	$0.07 \pm 0.0$	$0.07 \pm 0.0$	$0.07 \pm 0.0$
41156	$0.14 \pm 0.01$	$0.14 \pm 0.01$	$0.14 \pm 0.01$	$0.14 \pm 0.01$	$0.13{\pm}0.01$	$0.14 \pm 0.01$	$0.14 \pm 0.01$
41157	$0.24 \pm 0.09 \circ \circ \circ \circ \circ$	$0.11{\pm}0.09$	$0.15 \pm 0.08$	$0.22 \pm 0.12$	$0.12 \pm 0.09$	$0.14 \pm 0.11$	$0.11{\pm}0.07$
41158	$\frac{0.05 \pm 0.01}{0.05 \pm 0.01}$	$\frac{0.05 \pm 0.01}{0.01}$	$0.04{\pm}0.01$	$0.05 \pm 0.01$	$\frac{0.05 \pm 0.01}{0.05 \pm 0.01}$	$\frac{0.05 \pm 0.01}{0.05 \pm 0.01}$	$0.05 \pm 0.01$
41159	$0.17{\pm}0.01$ †	$0.18 \pm 0.01$	$\frac{0.18 \pm 0.01}{0.18 \pm 0.01}$	$0.17{\pm}0.01$	$0.18 \pm 0.01$	$0.19 \pm 0.01$	$0.18 \pm 0.01$
41162	$0.1{\pm}0.0$	$0.1\pm0.0$	0.1±0.0	0.1±0.0	nan	0.1±0.0	0.1±0.0
41163	$0.01{\pm}0.0$	$0.02 \pm 0.0$	$\frac{0.02 \pm 0.0}{0.02 \pm 0.0}$	$\frac{0.02 \pm 0.0}{0.02 \pm 0.0}$	$\frac{0.02 \pm 0.0}{0.02 \pm 0.0}$	$\frac{0.02 \pm 0.0}{0.02 \pm 0.0}$	$\frac{0.02 \pm 0.0}{0.02 \pm 0.0}$
41164	$0.31\pm0.02\circ\circ\circ\circ\circ$	$0.29{\pm}0.01$	$0.29{\pm}0.01$	$0.29{\pm}0.01$	$0.29{\pm}0.01$	$0.29{\pm}0.01$	$0.3 \pm 0.01$
41165	$0.55{\pm}0.02$	$0.55{\pm}0.01$	$\frac{0.56 \pm 0.01}{0.000}$	$0.55{\pm}0.01$	$\frac{0.56 \pm 0.01}{0.000}$	$0.55{\pm}0.01$	$0.56 \pm 0.02$
41166	$0.28{\pm}0.0$ † † † † † †	$0.33 \pm 0.0$	$0.32 \pm 0.0$	$0.33 \pm 0.0$	$0.33 \pm 0.01$	$0.33 \pm 0.01$	$0.33 \pm 0.0$
41167	nan	$0.31\pm0.0$	nan	nan	nan	$0.24{\pm}0.01$	nan
41168	$0.27 \pm 0.0 \bullet \bullet \bullet \bullet \bullet \bullet$	$0.29 \pm 0.01$	$0.29 \pm 0.0$	$0.29 \pm 0.01$	$0.29 \pm 0.0$	$0.29 \pm 0.0$	0.29±0.0
41169	$0.69\pm0.01\circ\circ\circ\circ\circ\circ$	$\frac{0.65 \pm 0.0}{10 \pm 0.0}$	$0.64{\pm}0.0$	$\frac{0.65\pm0.0}{10+0.0}$	$0.65 \pm 0.0$	$\frac{0.65 \pm 0.0}{12 \pm 0.0}$	$0.64{\pm}0.0$
42732	$0.12{\pm}0.0$	$_{0.12\pm0.0}^{0.12\pm0.0}$	$0.12{\pm}0.0$	$0.12{\pm}0.0$	nan	$0.12{\pm}0.0$	$0.12{\pm}0.0$
42733	$0.17{\pm}0.0$	$0.17{\pm}0.0$	$0.17{\pm}0.0$	$0.17{\pm}0.0$	nan	$0.17{\pm}0.0$	$0.17{\pm}0.0$

Table 4: Stage-Wise Results in Isolated Configuration for scikit-learn.

openmlid	auto-weka	mlplan	primitive	filtering	meta	tuning	full
3	0.0±0.0	$0.01 \pm 0.01$	0.0±0.0	0.0±0.0	0.0±0.0	$0.0{\pm}0.01$	$0.0{\pm}0.0$
12	$0.02{\pm}0.0$	$\overline{0.04 \pm 0.01}$ o	$0.03 {\pm} 0.01$	$0.03 \pm 0.01$	$0.02{\pm}0.01$	$0.03 \pm 0.01$	$0.03 \pm 0.01$
54	$0.18 \pm 0.02$	$0.18 {\pm} 0.03$	$0.17{\pm}0.02$	$0.17{\pm}0.02$	$0.18 {\pm} 0.02$	$0.17{\pm}0.02$	$0.18 \pm 0.05$
181	$0.39 \pm 0.04$	$\overline{0.39 \pm 0.04}$	$0.38{\pm}0.03$	$0.38{\pm}0.02$	$0.39 \pm 0.02$	$0.39 {\pm} 0.02$	$0.39 \pm 0.04$
1049	$0.1 \pm 0.02$	$0.09{\pm}0.01$	$0.09{\pm}0.02$	$0.09{\pm}0.01$	$0.09{\pm}0.02$	$0.09{\pm}0.02$	$0.09 {\pm} 0.02$
1067	$0.15 \pm 0.01$	$0.15 \pm 0.01$	$0.15 \pm 0.02$	$0.14{\pm}0.02$	$0.14{\pm}0.02$	$0.15 \pm 0.02$	$0.15 \pm 0.01$
1111	$0.02{\pm}0.0$	0.02±0.0 •••	$0.02{\pm}0.0$	$0.02{\pm}0.0$	$0.04{\pm}0.0$	$0.04{\pm}0.0$	$0.04{\pm}0.0$
1457	$0.29 \pm 0.0$	$0.25 \pm 0.03$	$0.25 \pm 0.03$	$0.25 \pm 0.04$	$0.25 \pm 0.03$	$0.24{\pm}0.03$	$0.24{\pm}0.03$
1461	$0.1{\pm}0.0$	$0.1{\pm}0.01$	$0.1{\pm}0.0$	$0.1{\pm}0.0$	$0.1{\pm}0.0$	$0.1{\pm}0.0$	$0.1 {\pm} 0.0$
1464	$0.22 \pm 0.03$	$0.24 \pm 0.01 \circ$	$0.21{\pm}0.04$	$0.22 \pm 0.03$	$0.22 \pm 0.03$	$0.23 \pm 0.03$	$0.23 \pm 0.03$
1468	$0.06 \pm 0.02$	$0.05{\pm}0.02$	$0.05{\pm}0.01$	$0.05{\pm}0.01$	$0.05{\pm}0.01$	$0.05{\pm}0.01$	$0.05{\pm}0.01$
1475	$0.38 {\pm} 0.03$	$0.36{\pm}0.02$	$0.37 \pm 0.02$	$0.37 \pm 0.02$	$0.37 \pm 0.02$	$0.37 \pm 0.08$	$0.37 \pm 0.02$
1485	$0.39 \pm 0.1 \circ \circ \circ \circ \circ$	$0.23 \pm 0.05$ • • • • •	$0.23 \pm 0.02$	$0.11{\pm}0.02$	$0.11{\pm}0.01$	$0.11{\pm}0.01$	$0.11{\pm}0.02$
1486	$0.03{\pm}0.0$	$0.05 \pm 0.01 \circ \circ \circ$	$0.03{\pm}0.0$	$0.03{\pm}0.0$	$0.04 \pm 0.01$	$0.04 \pm 0.01$	$0.03{\pm}0.0$
1487	$0.05{\pm}0.01$	$\frac{0.06 \pm 0.01}{0.00 \pm 0.01}$	$0.05{\pm}0.01$	$0.05{\pm}0.01$	$0.06 \pm 0.01$	$0.06 \pm 0.01$	$0.05{\pm}0.01$
1489	0.09±0.01	0.09±0.01	0.09±0.01	$0.09 \pm 0.01$	$0.09 \pm 0.01$	$0.09{\pm}0.01$	$0.09 \pm 0.01$
1494	$\frac{0.13\pm0.03}{0.00\pm0.02}$	$\frac{0.13 \pm 0.04}{0.12 \pm 0.04}$	$\frac{0.13 \pm 0.02}{0.12 \pm 0.04}$	$\frac{0.13 \pm 0.03}{0.12 \pm 0.04}$	$0.14 \pm 0.03$	$\frac{0.13\pm0.03}{0.13\pm0.04}$	$0.12{\pm}0.03$
1515	$0.09 \pm 0.03$	$\frac{0.13 \pm 0.04}{14 \pm 0.01}$	$\frac{0.13\pm0.04}{0.14\pm0.02}$	$\frac{0.13\pm0.04}{0.14\pm0.04}$	$\frac{0.13 \pm 0.04}{0.14 \pm 0.04}$	$\frac{0.13\pm0.04}{0.14\pm0.04}$	$0.13\pm0.04$
$1590 \\ 4134$	0.14±0.0 0.23±0.02	0.14±0.01 0.2±0.01	0.14±0.0 0.2±0.01	0.14±0.0 0.2±0.02	$0.14{\pm}0.0\ 0.19{\pm}0.02$	0.14±0.0 0.21±0.05	0.14±0.01 0.22±0.05
4134 4135	$\frac{0.23\pm0.02}{0.05\pm0.0}$	$0.2\pm0.01$ $0.06\pm0.01$	$0.2\pm0.01$ 0.05±0.0	$0.2 \pm 0.02$ 0.05 $\pm 0.02$	$0.19 \pm 0.02$ $0.05 \pm 0.0$	0.21±0.05 0.05±0.0	
4135 4534	$0.03\pm0.0$ $0.03\pm0.0$	$0.00\pm0.01$ $0.04\pm0.01 \circ \circ \circ \circ \circ$	$0.03 \pm 0.0$ $0.02 \pm 0.0$	$0.03 \pm 0.0$ $0.02 \pm 0.0$	$0.05 \pm 0.01$ $0.02 \pm 0.01$	$0.03{\pm}0.0$ $0.02{\pm}0.0$	0.08±0.03 0.02±0.01
4534	$0.32\pm0.02$	0.32±0.01	$0.02\pm0.01$ $0.32\pm0.01$	$0.02\pm0.01$ $0.32\pm0.01$	$0.02\pm0.01$ $0.32\pm0.01$	$0.02\pm0.01$ $0.32\pm0.01$	$0.02 \pm 0.01$ $0.31 \pm 0.01$
4541	$\frac{0.32\pm0.02}{0.43\pm0.0}$	$0.32\pm0.01$ 0.42±0.01	$0.32\pm0.01$ $0.42\pm0.01$	$0.32\pm0.01$ $0.42\pm0.01$	$0.32\pm0.01$ $0.42\pm0.01$	$\frac{0.32\pm0.01}{0.42\pm0.01}$	$0.31 \pm 0.01$ $0.42 \pm 0.01$
23512	$\frac{0.43 \pm 0.0}{0.31 \pm 0.0}$ • • •	0.32±0.02 •••	$0.31\pm0.02$	$0.42\pm0.01$ $0.31\pm0.01$	$0.42\pm0.01$ $0.29\pm0.01$	$0.29 \pm 0.01$	$0.42\pm0.01$ $0.28\pm0.01$
23512	0.48±0.01	0.48±0.01	0.48±0.02	$0.31 \pm 0.01$ $0.49 \pm 0.0$	$0.23\pm0.01$ 0.48±0.01	$0.48\pm0.01$	$0.28 \pm 0.01$ $0.48 \pm 0.01$
40498	$0.31 \pm 0.01$	$0.31 \pm 0.02$	$0.3 \pm 0.01$	$0.3\pm0.01$	$0.3 \pm 0.01$	$0.3 \pm 0.01$	$0.3\pm0.01$
40668	0.03±0.0 •••	$\frac{0.01\pm0.02}{0.19\pm0.01}$ • • •	$0.21 \pm 0.11$	$0.18 \pm 0.12$	$0.27 \pm 0.0$	$0.27\pm0.0$	0.27±0.0
40670	0.04±0.01	0.05±0.01	$0.04 \pm 0.01$	$0.04 \pm 0.01$	$0.04 \pm 0.01$	$0.04 \pm 0.01$	$0.04 \pm 0.02$
40685	$0.0{\pm}0.0$	0.0±0.0	0.0±0.0	$0.0{\pm}0.0$	0.0±0.0	0.0±0.0	$0.0{\pm}0.0$
40701	$0.05 \pm 0.01$	$0.04{\pm}0.01$	$0.05 {\pm} 0.01$	$0.05 {\pm} 0.01$	$0.05 {\pm} 0.01$	$0.05 {\pm} 0.01$	$0.05 \pm 0.01$
40900	$\overline{0.01\pm0.0}$	$0.01{\pm}0.0$	$\overline{0.01\pm0.0}$	$\overline{0.01\pm0.0}$	$\overline{0.01\pm0.0}$	$\overline{0.01\pm0.0}$	$0.01 \pm 0.0$
40975	$0.0{\pm}0.0$	$0.0{\pm}0.01$	$0.0{\pm}0.01$	$0.0{\pm}0.01$	$0.0{\pm}0.01$	$0.0{\pm}0.01$	$0.0{\pm}0.01$
40978	$0.02{\pm}0.01$	$0.03 \pm 0.01$	$0.02{\pm}0.01$	$0.02{\pm}0.01$	$0.03 {\pm} 0.01$	$0.03 \pm 0.01$	$0.03 \pm 0.01$
40981	$0.14{\pm}0.05 \circ \circ$	$0.14 \pm 0.03 \circ \circ$	$0.12{\pm}0.03$	$0.12{\pm}0.04$	$0.13 \pm 0.03$	$0.15 \pm 0.03$	$0.13 \pm 0.03$
40982	$0.19{\pm}0.02$	$0.2 \pm 0.02$	$0.2 \pm 0.03$	$0.2 \pm 0.03$	$0.2 \pm 0.02$	$0.2 \pm 0.02$	$0.21 \pm 0.03$
40983	$0.02{\pm}0.0$	$0.02{\pm}0.0$	$0.02{\pm}0.0$	$0.02{\pm}0.0$	$0.02{\pm}0.0$	$0.02{\pm}0.0$	$0.02{\pm}0.01$
40984	$0.02{\pm}0.01$	$0.04 \pm 0.01 \circ \circ \circ \circ$	$0.02{\pm}0.01$	$0.02{\pm}0.01$	$0.03 \pm 0.01$	$0.02{\pm}0.01$	$0.02{\pm}0.01$
41027	$0.16 \pm 0.02 \circ \circ \circ \circ \circ$		$0.09{\pm}0.0$	$0.09{\pm}0.0$	$0.09{\pm}0.01$	$0.09{\pm}0.01$	$0.09{\pm}0.02$
41138	$0.01{\pm}0.0$	$0.01{\pm}0.0$	$0.01{\pm}0.0$	$0.01{\pm}0.0$	$0.01{\pm}0.01$	$0.01{\pm}0.0$	$0.01\pm0.0$
41142	$0.29 \pm 0.02 \circ \circ \circ \circ \circ$		$0.27 \pm 0.02$	$0.25{\pm}0.02$	$0.26 \pm 0.03$	$0.26 \pm 0.02$	$0.26 \pm 0.03$
41143	$0.16{\pm}0.0$	$0.17 \pm 0.02$	$0.17 \pm 0.02$	$0.17 \pm 0.02$	$0.17 \pm 0.02$	$0.17 \pm 0.02$	$0.18 \pm 0.02$
41144	$\frac{0.27 \pm 0.01}{0.22 \pm 0.02}$	$0.19 \pm 0.02$ • • • • •	$0.21 \pm 0.05$	0.11±0.01	$0.11 \pm 0.02$	$\frac{0.1 \pm 0.02}{1.0 \pm 0.02}$	$0.09{\pm}0.01$
41145	$0.29 \pm 0.03 \circ \circ \circ \circ \circ$		$0.25 \pm 0.01$	$0.13 \pm 0.03$	$\frac{0.14 \pm 0.03}{0.14 \pm 0.01}$	$0.13{\pm}0.03$	0.16±0.03
41146	$0.04{\pm}0.0$	$0.07 \pm 0.01 \circ \circ \circ \circ \circ$	$\frac{0.05 \pm 0.01}{0.02 \pm 0.01}$	$\frac{0.05 \pm 0.01}{0.02 \pm 0.01}$	$0.04{\pm}0.01$	$0.04{\pm}0.01$	$0.04{\pm}0.01$
41147	nan	$0.32{\pm}0.01$	$\frac{0.33 \pm 0.01}{0.00 \pm 0.00}$	$\frac{0.33 \pm 0.0}{0.00 \pm 0.0}$	0.32±0.0	$0.32{\pm}0.0$	0.32±0.0
41150	$0.07 \pm 0.0$	$\frac{0.08 \pm 0.01}{15 \pm 0.02}$	$0.09\pm0.0$	$\frac{0.09\pm0.0}{15\pm0.01}$	$\frac{0.09\pm0.0}{15\pm0.01}$	$\frac{0.09\pm0.0}{15\pm0.01}$	$0.08 \pm 0.01$
41156	$0.15{\pm}0.03$	0.15±0.02	$0.15 {\pm} 0.01$	$0.15 \pm 0.01$	$0.15 \pm 0.01$	$0.15 \pm 0.01$	$0.15 \pm 0.01$
41157	nan	$0.21 \pm 0.14 \circ \bullet$	0.15±0.09	$0.3 \pm 0.14$	$0.27 \pm 0.12$	$0.26 \pm 0.15$	$0.22 \pm 0.11$
41158	<u>0.07±0.01</u> • • •	$\frac{0.07\pm0.01}{0.2\pm0.01}  \bullet \bullet \bullet$	$\frac{0.07 \pm 0.04}{0.21 \pm 0.01}$	$0.06 {\pm} 0.03$ 0.17 ${\pm} 0.01$	$0.19 \pm 0.02$ 0.17 $\pm 0.01$	$0.19 \pm 0.02$ 0.17 $\pm 0.01$	$0.19 \pm 0.05$ 0.18 $\pm 0.03$
$41159 \\ 41162$	nan 0.1±0.0	$0.2 \pm 0.01 \circ \circ \circ$ $0.1 \pm 0.0 \bullet \bullet \bullet$	0.21±0.01 0.1±0.0	$0.17{\pm}0.01 \\ 0.1{\pm}0.0$	0.17±0.01 0.23±0.04	0.17±0.01 0.17±0.07	$\frac{0.18\pm0.03}{0.22\pm0.06}$
				$0.1\pm0.0$ $0.02\pm0.01$	$0.23 \pm 0.04$ $0.02 \pm 0.01$		$0.22\pm0.00$ $0.02\pm0.01$
$41163 \\ 41164$	$\frac{0.08 \pm 0.0}{0.35 \pm 0.01} \circ \circ \circ$	$\frac{0.03\pm0.0}{0.32\pm0.02}$ • •	$\frac{0.03\pm0.0}{0.3\pm0.01}$	$0.02 \pm 0.01$ $0.31 \pm 0.01$	$0.02 \pm 0.01$ $0.34 \pm 0.01$	$\frac{0.03\pm0.0}{0.34\pm0.01}$	$0.02\pm0.01$ $0.33\pm0.02$
$41164 \\ 41165$	0.35±0.01 ◦ ◦ ◦ nan	$0.32\pm0.02 \circ \bullet \bullet$ $0.62\pm0.02$	$0.3 \pm 0.01 \\ 0.6 \pm 0.03$	$\frac{0.31\pm0.01}{0.61\pm0.03}$	0.34±0.01 nan	0.34±0.01 nan	0.33±0.02 nan
41165 41166	$0.36 \pm 0.03$	$\frac{0.62 \pm 0.02}{0.35 \pm 0.01} \circ \circ \circ \circ$	$0.6 {\pm} 0.03$ $0.3 {\pm} 0.01$	$\frac{0.61\pm0.03}{0.3\pm0.01}$	nan 0.3±0.01	nan 0.3±0.01	$0.34 \pm 0.1$
41166 41167	$\frac{0.30\pm0.03}{\text{nan}}$	$0.35\pm0.01 \circ \circ \circ \circ \circ$ $0.96\pm0.0 \circ \circ \circ \circ \circ \circ$	$0.3\pm0.01$ $0.12\pm0.07$	$0.3 \pm 0.01$ $0.09 \pm 0.0$	$0.3 \pm 0.01$ $0.09 \pm 0.0$	$0.3 \pm 0.01$ $0.09 \pm 0.0$	0.34±0.1 0.09±0.0
41167 41168	$0.34\pm0.01$	$0.96 \pm 0.0 \circ \circ$	$0.12\pm0.07$ $0.34\pm0.01$	$0.09\pm0.0$ $0.34\pm0.02$	$0.09\pm0.0$ $0.36\pm0.0$	$0.09\pm0.0$ $0.36\pm0.0$	$0.09\pm0.0$ $0.29\pm0.01$
41168 41169	$\frac{0.34\pm0.01}{0.71\pm0.0}$	$0.3\pm0.0$ $0.72\pm0.0$ ••••	$0.34\pm0.01$ $0.72\pm0.0$	$0.34\pm0.02$ $0.72\pm0.0$	$0.30\pm0.0$ $0.75\pm0.02$	$0.30\pm0.0$ $0.75\pm0.02$	0.29±0.01 0.75±0.01
	nan	$\frac{0.72\pm0.0}{0.12\pm0.0}$	$0.12\pm0.0$ 0.12 $\pm0.0$	$0.12\pm0.0$ 0.12 $\pm0.0$	$\frac{0.13\pm0.02}{0.12\pm0.0}$	$\frac{0.13\pm0.02}{0.12\pm0.0}$	$0.12\pm0.01$
42732							

Table 5: Stage-Wise Results in Monotone Configuration for WEKA.

openmlid	asklearn	primitive	scale	filtering	meta	tuning	full
3	$0.0{\pm}0.0$	$0.0{\pm}0.0$	$0.0{\pm}0.0$	$0.0{\pm}0.0$	nan	$0.0{\pm}0.0$	$0.0{\pm}0.0$
12	$0.03 \pm 0.02$	$0.02{\pm}0.02$	$0.02{\pm}0.01$	$0.02{\pm}0.01$	$0.02{\pm}0.02$	$0.02{\pm}0.01$	$0.03 \pm 0.02$
54	$0.19 \pm 0.03 \circ \circ \circ \circ \circ \circ$	$0.16{\pm}0.03$	$0.16{\pm}0.03$	$0.16{\pm}0.03$	$0.16{\pm}0.03$	$0.17 \pm 0.03$	$0.17 \pm 0.03$
181	$0.39 \pm 0.04$	$0.38 \pm 0.03$	$0.39 {\pm} 0.05$	$0.39 \pm 0.04$	$0.39 \pm 0.02$	$0.38 \pm 0.03$	$0.37{\pm}0.05$
1049	$\frac{0.09 \pm 0.02}{0.01 \pm 0.02}$	$\frac{0.09 \pm 0.02}{0.01 \pm 0.02}$	$0.09 \pm 0.02$	$0.08{\pm}0.02$	$0.09 \pm 0.01$	$0.1 \pm 0.02$	$0.09 \pm 0.01$
1067	$0.14{\pm}0.02$	$\frac{0.15 \pm 0.02}{0.000}$	$0.14{\pm}0.01$	$\frac{0.15 \pm 0.01}{0.15 \pm 0.01}$	$0.14{\pm}0.01$	$0.14{\pm}0.02$	$\frac{0.15 \pm 0.01}{0.000}$
1111	$0.02{\pm}0.0$	$0.02{\pm}0.0$	$0.02{\pm}0.0$	$0.02{\pm}0.0$	nan	$0.02{\pm}0.0$	$0.02{\pm}0.0$
1457	$0.2\pm0.02 \bullet \circ \circ \circ \circ \circ$	$0.23 \pm 0.04$	$0.15{\pm}0.03$	$0.15{\pm}0.03$	$0.15{\pm}0.03$	$0.15{\pm}0.03$	$\frac{0.16 \pm 0.03}{0.11 \pm 0.03}$
$1461 \\ 1464$	$0.11 \pm 0.0$	$0.11 \pm 0.0$	$0.11{\pm}0.0\ 0.21{\pm}0.02$	$0.11{\pm}0.0\ 0.21{\pm}0.03$	nan	$0.11{\pm}0.0\ 0.21{\pm}0.02$	$0.11{\pm}0.0 \\ 0.21{\pm}0.03$
1464	$\frac{0.22\pm0.02}{0.05\pm0.02}$	$\frac{0.22\pm0.02}{0.04\pm0.02}$	$0.21 \pm 0.02$ $0.04 \pm 0.01$	$0.21 \pm 0.03$ $0.04 \pm 0.01$	$\frac{0.22 \pm 0.03}{0.05 \pm 0.02}$	$0.21 \pm 0.02$ $0.04 \pm 0.01$	$0.21 \pm 0.03$ $0.04 \pm 0.01$
1408	$\frac{0.03\pm0.02}{0.39\pm0.03}\circ\circ\circ\circ\circ\circ\circ$	$0.04{\pm}0.02$ $0.37{\pm}0.02$	$0.04{\pm}0.01$ $0.37{\pm}0.02$	$0.04{\pm}0.01$ $0.37{\pm}0.02$	$0.05\pm0.02$ 0.37±0.02	$0.04{\pm}0.01$ $0.37{\pm}0.02$	$0.04{\pm}0.01$ $0.37{\pm}0.02$
1475	0.11±0.02 † †	$0.26 \pm 0.02$	$0.26 \pm 0.02$	$0.12 \pm 0.02$	$0.12 \pm 0.02$	$0.12 \pm 0.02$	$0.12 \pm 0.02$
1486	$0.05\pm0.0$	0.05±0.05	0.05±0.03	$\frac{0.12\pm0.02}{0.05\pm0.0}$	0.12±0.02 nan	$\frac{0.12\pm0.02}{0.05\pm0.0}$	$\frac{0.12\pm0.01}{0.05\pm0.0}$
1487	$0.05 \pm 0.01$	$0.05 \pm 0.01$	$0.05 \pm 0.01$	$0.05 \pm 0.01$	$0.05\pm0.01$	$0.06 \pm 0.01$	$0.05 \pm 0.01$
1489	0.1±0.01	$0.09 \pm 0.01$	$0.09 \pm 0.01$	$0.09 \pm 0.01$	$0.09 \pm 0.01$	$0.09 \pm 0.01$	$0.09 \pm 0.01$
1494	$0.14\pm0.03$ $\circ \circ \circ \circ$	$0.13 \pm 0.03$	$0.12 \pm 0.03$	$0.11 {\pm} 0.03$	$0.12 \pm 0.03$	$0.12 \pm 0.04$	$0.12 \pm 0.03$
1515	0.07±0.03 •	$0.13 \pm 0.03$	$0.06\pm0.02$	$0.06{\pm}0.02$	$\frac{1}{0.07\pm0.02}$	$\frac{1}{0.07\pm0.02}$	$\frac{1}{0.07\pm0.26}$
1590	$0.16 \pm 0.0$	$0.16{\pm}0.0$	$0.16{\pm}0.0$	$0.16{\pm}0.0$	nan	$\overline{0.16{\pm}0.0}$	$\overline{0.16\pm0.0}$
4134	$0.2 \pm 0.01$	$0.19{\pm}0.02$	$0.19{\pm}0.02$	$0.19{\pm}0.01$	$0.19{\pm}0.02$	$0.2 \pm 0.02$	$0.2 \pm 0.02$
4135	$0.05{\pm}0.0$	$0.05{\pm}0.0$	$0.05{\pm}0.0$	$0.05{\pm}0.0$	nan	$0.05{\pm}0.0$	$0.05{\pm}0.0$
4534	$0.02{\pm}0.0$	$0.02{\pm}0.01$	$0.02{\pm}0.01$	$0.02{\pm}0.01$	nan	$0.02{\pm}0.01$	$0.02{\pm}0.0$
4538	$0.31 \pm 0.01$	$0.3{\pm}0.01$	$0.3{\pm}0.01$	$0.3{\pm}0.01$	$0.3{\pm}0.01$	$0.3{\pm}0.01$	$0.3{\pm}0.01$
4541	$0.42{\pm}0.0$	$0.42{\pm}0.0$	$0.42{\pm}0.0$	$0.42{\pm}0.0$	nan	$0.42{\pm}0.0$	$0.42{\pm}0.0$
23512	$0.28{\pm}0.0$	$0.28{\pm}0.01$	$0.28{\pm}0.01$	$0.28{\pm}0.0$	$0.28{\pm}0.01$	$0.28{\pm}0.01$	$0.28{\pm}0.01$
23517	$0.48{\pm}0.01$	$0.48{\pm}0.0$	$0.48{\pm}0.0$	$0.48{\pm}0.01$	$0.48{\pm}0.0$	$0.48{\pm}0.0$	$0.48{\pm}0.0$
40498	$0.34 \pm 0.02 \circ \circ \circ \circ \circ \circ$	$0.29{\pm}0.01$	$0.3 \pm 0.02$	$0.3 \pm 0.01$	$0.29{\pm}0.01$	$0.3 \pm 0.02$	$0.29{\pm}0.01$
40668	$0.17 \pm 0.06 \dagger \dagger \dagger \circ \circ$	$0.26 \pm 0.0$	$0.26 {\pm} 0.0$	$0.23 {\pm} 0.07$	nan	$0.03{\pm}0.0$	$0.03{\pm}0.01$
40670	$0.03{\pm}0.01$	$0.03{\pm}0.01$	$0.03{\pm}0.01$	$0.03{\pm}0.01$	nan	$0.03{\pm}0.02$	$0.03{\pm}0.01$
40685	0.0±0.0	0.0±0.0	0.0±0.0	0.0±0.0	$0.0{\pm}0.0$	0.0±0.0	0.0±0.0
40701	$0.04{\pm}0.0$	$\frac{0.05 \pm 0.01}{0.01 + 0.01}$	$\frac{0.05 \pm 0.01}{0.01 \pm 0.01}$	$\frac{0.05\pm0.01}{0.01+0.0}$	nan 0.01±0.0	$\frac{0.05\pm0.01}{0.01\pm0.01}$	$\frac{0.05 \pm 0.01}{0.01 \pm 0.01}$
$40900 \\ 40975$	$0.01{\pm}0.0 \\ 0.0{\pm}0.0$	<b>0.01±0.0</b> 0.01±0.01	0.01±0.0 0.01±0.01	$0.01{\pm}0.0\ 0.0{\pm}0.0$	$0.01\pm0.0$ nan	0.01±0.0 0.01±0.01	0.01±0.0 0.01±0.01
40973	$0.0\pm0.0$ $0.03\pm0.01$	$0.01\pm0.01$	$0.01\pm0.01$ 0.03±0.01	$0.0\pm0.01$ $0.03\pm0.01$	nan	$0.01\pm0.01$ 0.03±0.01	$0.01\pm0.01$ 0.03±0.01
40978	$0.03 \pm 0.01$ $0.12 \pm 0.03$	$0.03 \pm 0.01$ $0.12 \pm 0.03$	$0.03\pm0.01$ $0.13\pm0.04$	$0.03 \pm 0.01$ $0.12 \pm 0.03$	nan	$0.03 \pm 0.01$ $0.12 \pm 0.02$	$0.03 \pm 0.01$ $0.12 \pm 0.02$
40982	0.21±0.04 †	$0.21\pm0.02$	$\frac{0.10\pm0.04}{0.22\pm0.02}$	$0.12 \pm 0.03$	$0.21 \pm 0.02$	$0.21 \pm 0.02$	$0.25\pm0.1$
40983	$\frac{0.01\pm0.01}{0.01\pm0.0}$	$\frac{0.01\pm0.02}{0.01\pm0.0}$	$\frac{0.022\pm0.002}{0.01\pm0.0}$	$0.01 \pm 0.00$	$\frac{0.01\pm0.02}{0.01\pm0.0}$	$\frac{0.01\pm0.02}{0.01\pm0.0}$	0.01±0.0
40984	$0.02{\pm}0.01$	$0.02{\pm}0.01$	$0.03 \pm 0.01$	$0.02{\pm}0.01$	$0.02{\pm}0.01$	$0.03 \pm 0.02$	$0.02{\pm}0.01$
41027	$0.07{\pm}0.01$ † † † † † †	$0.16 \pm 0.01$	0.14±0.0	$0.14 \pm 0.0$	$0.14{\pm}0.0$	0.14±0.0	$0.14{\pm}0.0$
41138	$0.01{\pm}0.0$	$0.01{\pm}0.0$	$0.01{\pm}0.0$	$0.01{\pm}0.0$	$0.01{\pm}0.0$	$0.01{\pm}0.0$	$0.01{\pm}0.0$
41142	0.27±0.03 †	$0.28 {\pm} 0.02$	$0.27 {\pm} 0.02$	$0.26{\pm}0.01$	nan	$0.29 {\pm} 0.03$	$0.28 {\pm} 0.02$
41143	0.18±0.02	$0.19 \pm 0.02$	$0.19 \pm 0.03$	$0.2{\pm}0.03$	nan	$0.19 \pm 0.03$	$0.2 \pm 0.04$
41144	$\mathbf{0.1 \pm 0.02}$ ††	$0.24 \pm 0.02$	$\overline{0.23 \pm 0.01}$	$0.1{\pm}0.02$	$0.11 \pm 0.02$	$0.11 \pm 0.02$	$0.11 \pm 0.02$
41145	$0.18{\pm}0.01$ $\dagger$ $\dagger$ $\dagger$ $\dagger$ $\dagger$	$0.25{\pm}0.02$	$0.25 {\pm} 0.01$	$0.25 {\pm} 0.01$	$0.24 \pm 0.01$	$0.25 \pm 0.02$	$0.24 \pm 0.01$
41146	$0.05 \pm 0.01$	$0.05 \pm 0.01$	$0.05 \pm 0.01$	$0.04{\pm}0.01$	$0.05 \pm 0.01$	$0.04{\pm}0.01$	$0.04{\pm}0.01$
41147	nan	$0.32{\pm}0.0$	$0.32{\pm}0.0$	nan	nan	nan	nan
41150	$0.06{\pm}0.0$	$0.07 \pm 0.0$	$0.06{\pm}0.0$	$0.07 \pm 0.0$	$0.06{\pm}0.0$	$0.07 \pm 0.0$	$0.06{\pm}0.0$
41156	0.14±0.01	$0.14{\pm}0.01$	$0.14{\pm}0.01$	$0.14{\pm}0.01$	$0.14{\pm}0.01$	$0.14{\pm}0.01$	$0.14{\pm}0.01$
41157	$0.24 \pm 0.09 \circ \circ$	0.11±0.09	$\frac{0.15 \pm 0.08}{0.15 \pm 0.01}$	$0.21 \pm 0.1$	$0.21 \pm 0.05$	$0.26 \pm 0.13$	$0.26 \pm 0.15$
41158	$\frac{0.05\pm0.01}{17+0.01}$	$\frac{0.05 \pm 0.01}{0.18 \pm 0.01}$	0.04±0.01	$0.04{\pm}0.01$	$0.05 \pm 0.01$	$0.05 \pm 0.01$	$0.05 \pm 0.01$
41159	$0.17 {\pm} 0.01$	$\frac{0.18 \pm 0.01}{0.1 \pm 0.01}$	$\frac{0.18 \pm 0.01}{0.1 \pm 0.01}$	nan	nan	nan	nan
41162	$0.1{\pm}0.0$	$0.1\pm0.0$	$0.1\pm0.0$	$0.1\pm0.0$	nan $0.02\pm0.0$	$0.1\pm0.0$	$0.1\pm0.0$
$41163 \\ 41164$	$0.01 \pm 0.0$ $0.31 \pm 0.02 \circ \circ \circ \circ \circ \circ \circ$	$0.02 \pm 0.00$ 0.29 $\pm 0.01$	$0.02 \pm 0.00$ 0.29 $\pm 0.01$	$0.02 \pm 0.0$ 0.29 $\pm 0.01$	$0.02 \pm 0.01$ 0.29 $\pm 0.01$	$0.02 \pm 0.00$ 0.29 $\pm 0.01$	$0.02 \pm 0.00$ 0.29 $\pm 0.01$
41164 41165	0.51±0.02 0 0 0 0 0 0 0 0 0 0 0 0 0 0 0 0 0 0	$0.29{\pm}0.01$ $0.55{\pm}0.01$	$0.29 \pm 0.01$ $0.56 \pm 0.01$	$0.29 {\pm} 0.01 \\ 0.55 {\pm} 0.02$	$0.29 \pm 0.01$ $0.56 \pm 0.01$	$0.29{\pm}0.01 \\ 0.55{\pm}0.01$	$0.29 \pm 0.01$ $0.56 \pm 0.01$
41165 41166	$0.55\pm0.02$ $0.28\pm0.0$ † † † † † †	$0.33 \pm 0.01$ 0.33 $\pm 0.0$	$\frac{0.56 \pm 0.01}{0.32 \pm 0.01}$	0.55±0.02 0.31±0.0	$\frac{0.56\pm0.01}{0.32\pm0.0}$	$0.55 \pm 0.01$ $0.32 \pm 0.01$	$\frac{0.56\pm0.01}{0.32\pm0.0}$
41160	$0.28\pm0.0$	$0.33\pm0.0$ $0.31\pm0.0$	$0.52\pm0.0$ nan	$0.31\pm0.0$ nan	0.32±0.0 0.2±0.0	$0.32\pm0.0$ nan	$0.32\pm0.0$ nan
41167	0.27±0.0 • • • • • •	$0.31\pm0.0$ $0.29\pm0.01$	$0.29\pm0.0$	$0.29 \pm 0.0$	$0.2\pm0.0$ $0.29\pm0.01$	$0.29\pm0.0$	$0.29 \pm 0.0$
41169	$0.69\pm0.01\circ\circ\circ\circ\circ\circ$	$0.29\pm0.01$ $0.65\pm0.0$	$0.29\pm0.0$ 0.64±0.0	$0.29 \pm 0.0$ 0.64 $\pm 0.0$	$0.29 \pm 0.01$ 0.64 $\pm 0.0$	$0.29 \pm 0.0$ $0.64 \pm 0.0$	$0.29\pm0.0$ 0.64±0.0
42732	0.12±0.0	$0.12\pm0.0$	$0.04\pm0.0$ $0.12\pm0.0$	$0.12{\pm}0.0$	nan	$0.12{\pm}0.0$	$0.04{\pm}0.0$ $0.12{\pm}0.0$
42733	$0.12 \pm 0.0$ $0.17 \pm 0.0$	$0.12 \pm 0.0$ $0.17 \pm 0.0$	$0.12 \pm 0.0$ $0.17 \pm 0.0$	$0.12 \pm 0.0$ $0.17 \pm 0.0$	nan	$0.12 \pm 0.0$ $0.17 \pm 0.0$	$0.12 \pm 0.0$ $0.17 \pm 0.0$
-=		==					

 Table 6: Stage-Wise Results in Monotone Configuration for scikit-learn.

oper-li-1	prol-i		61+ o!	met-	+	malid-41	Tot-1
openmlid	probing	scaling	filtering	meta	tuning	validation	Total
3	123	0	65	80	28	127	423
12	558	0	547	33	58	168	1364
54	19	0	17	26	22	42	126
181	27	0 0	6 44	11	15 21	26	85
1049	62			8		41	176
1067	53	0	34	21	19	42	169
1111	$3600 \\ 1398$	0 0	1085	$0 \\ 50$	0 10	0 299	3600
1457 1461	1398 775	0	$1085 \\ 441$	35 35	10 36	299 248	$2842 \\ 1535$
	2	0	441		50 19	248 12	1555
1464 1468	2413	0	833	3 4	19 14	112	3377
1408 1475	2413 1961	0	833 728	4 23	40	213	3377 2965
1475	1901	0	128	23 7	40 21	213 66	2905
1485	2927	0	673	0	21	00	3600
1480	353	0	195	30	22	174	5000 774
1489	191	0	155	943	74	101	1310
1405	46	0	47	15	25	40	173
1515	3569	0	31	10	20	-10 0	3600
1515	1662	0	446	32	25	335	2500
4134	3600	0	0	0	0	0	3600
4135	3600	0	0	0	0	0	3600
4534	297	Ő	323	18	23	235	896
4538	360	Ő	254	68	62	167	911
4541	3600	Ő	0	0	0	0	3600
23512	1081	0	722	218	243	321	2585
23517	942	0	422	255	122	308	2049
40498	140	0	80	2	28	81	331
40668	3600	0	0	0	0	0	3600
40670	446	0	173	118	47	119	903
40685	671	0	639	19	19	440	1788
40701	274	0	191	15	30	160	670
40900	239	0	96	16	23	129	503
40975	29	0	24	7	23	33	116
40978	3600	0	0	0	0	0	3600
40981	17	0	5	2	20	15	59
40982	384	0	101	1	28	78	592
40983	184	0	122	38	42	138	524
40984	129	0	73	166	27	76	471
41027	520	0	3	36	57	393	1009
41138	3600	0	0	0	0	0	3600
41142	1278	0	654	5	4	1659	3600
41143	320	0	226	4	26	120	696
41144	652	0	212	2	19	65	950
41145	1520	0	334	3	32	159	2048
41146	190	0	84	1	44	99	418
41147	3600	0	0	0	0	0	3600
41150	2692	0	908	0	0	0	3600
41156	245	0	183	36	26	154	644
41157	292	0	495	2	1	50	840
41158	3600	0	0	0	0	0	3600
41159	2493	0	676	42	32	193	3436
41162	3600	0	1200	0	0	0	3600
41163	1210	0	1388	24	15	317	2954
41164	3600	0	0	0	0	0	3600
41165	0	0	0	0	0	0	0
41166	3600	0	0	0	0	0	3600
41167	2072	0	1528	0	0	0	3600
41168	3351	0	249	0	0	0	3600
41169	3600	0	0	0	0	0	3600
42732	1395	0	1091	322	26	766	3600
42733	3600	0	0	0	0	0	3600

Table 7: Average time spent in stage per dataset in WEKA.

openmlid	probing	scaling	filtering	meta	tuning	validation	Total
3	31	25 779	49	1122	510	21	1758
12	202	772	544	2082	0	0	3600
54	9	49	58	1230	373	1	1720
181	18	75	91 48	2415	394	25 20	3018
$1049 \\ 1067$	6 7	49 52	48 54	$2049 \\ 3410$	420 77	30 0	2602 3600
1111	746	381	234	2239	0	0	3600
1457	602	1681	1204	113	0	0	3600
1461	495	88	109	2332	511	22	3557
1464	3	19	22	1727	324		2104
1468	48	145	85	2567	332	46	3223
1475	135	643	640	2182	0	0	3600
1485	81	347	80	2917	139	4	3568
1486	636	564	346	2054	0	0	3600
1487	16	72	74	1474	446	29	2111
1489	23	45	68	1918	359	12	2425
1494	8	41	49	912	453	18	1481
1515	138	710	218	2534	0	0	3600
1590	503	78	204	2038	525	39	3387
$4134 \\ 4135$	201 465	913 269	149 83	$2337 \\ 2172$	$0 \\ 472$	0 139	3600 3600
4135 4534	403 108	209 99	03 116	2172	472 990	23	3543
4534	103	884	944	1591	550 0	23	3600
4541	811	480	403	1906	0	0	3600
23512	823	2777	0	0	0	0	3600
23517	531	765	329	1908	5	Õ	3538
40498	42	255	207	3096	0	0	3600
40668	714	585	265	2036	0	0	3600
40670	108	47	53	2192	430	378	3208
40685	267	1457	1539	337	0	0	3600
40701	16	136	69	3371	8	0	3600
40900	17	65	62	1258	371	11	1784
40975	12	56	74	3458	0	0	3600
40978	278	157	49	2702	332	53	3571
40981 40982	6 32	26 179	25 100	$1134 \\ 3289$	407 0	9 0	1607 3600
40982 40983	32 12	179 74	100	$\frac{5289}{1605}$	571	98	2439
40984	33	154	174	3239	0	0	3600
41027	217	1017	1220	1146	0	0	3600
41138	848	2752	0	0	0	0	3600
41142	291	1359	230	1720	Õ	Ő	3600
41143	77	58	35	1206	1262	104	2742
41144	55	354	115	3076	0	0	3600
41145	196	1064	147	2193	0	0	3600
41146	23	133	113	3331	0	0	3600
41147	0	0	0	0	0	0	0
41150	739	2607	254	0	0	0	3600
41156	12	103	60 62	3209	216	0	3600
41157	40	184	63 256	1453	416	11	2167
$41158 \\ 41159$	96 0	555 0	256 0	2693 0	0 0	0 0	3600 0
41159 41162	638	339	170	2453	0	0	3600
41162	918	2682	170	2455	0	0	3600
41164	472	1051	515	1562	0	0	3600
41165	1428	2172	0	0	0	0	3600
41166	536	2449	615	Ő	Ő	0	3600
41167	0	0	0	0	0	0	0
41168	747	2853	0	0	0	0	3600
41169	836	2764	0	0	0	0	3600
42732	871	495	1186	1048	0	0	3600
42733	479	352	323	2446	0	0	3600

Table 8: Average time spent in stage per dataset in scikit-learn.