SHIPSRDET: AN END-TO-END REMOTE SENSING SHIP DETECTOR USING SUPER-RESOLVED FEATURE REPRESENTATION

Shitian He, Huanxin Zou*, Yingqian Wang, Runlin Li, Fei Cheng

College of Electronic Science and Technology, National University of Defense Technology, Changsha 410073, China

ABSTRACT

High-resolution remote sensing images can provide abundant appearance information for ship detection. Although several existing methods use image super-resolution (SR) approaches to improve the detection performance, they consider image SR and ship detection as two separate processes and overlook the internal coherence between these two correlated tasks. In this paper, we explore the potential benefits introduced by image SR to ship detection, and propose an end-to-end network named ShipSRDet. In our method, we not only feed the superresolved images to the detector but also integrate the intermediate features of the SR network with those of the detection network. In this way, the informative feature representation extracted by the SR network can be fully used for ship detection. Experimental results on the HRSC dataset validate the effectiveness of our method. Our ShipSRDet can recover the missing details from the input image and achieves promising ship detection performance.

Index Terms— Ship detection, image super-resolution, remote sensing, deep neural network

1. INTRODUCTION

Remote sensing (RS) ship detection has attracted extensive attention in recent years due to its large potential in both civilian and military applications (e.g., port management, target surveillance). As a key factor of ship detection, highresolution (HR) images can provide abundant appearance information and thus introduce improvement to the detection accuracy [9]. However, obtaining an HR image posts a high requirement on the satellite sensors and generally results in an expensive cost. Consequently, using image super-resolution (SR) techniques to recover the missing details in RS images has become a popular research topic and has been widely investigated in recent years.

In the area of RS object detection, several methods have been proposed to use image SR as a pre-processing approach to improve the detection accuracy. Dong et al. [2] proposed a second-order multi-scale SR network, and demonstrated




Fig. 1: Visual results achieved by our *ShipSRDet* on the HRSC dataset [7]. Our method recovers missing details in the input image and achieves promising detection performance.

its effectiveness to RS object detection. Rabbi et al. [8] proposed an edge-enhanced generative adversarial network (EESRGAN) to improve the quality of RS images, and combined EESRGAN and SSD detector in an overall framework to perform end-to-end fine-tuning. Courtrai et al. [1] tailored a GAN-based SR network with a detection network to develop an object-focused detection framework. Note that, although these methods have shown their effectiveness, the benefits introduced by image SR has not been fully exploited since only super-resolved images are fed to the detectors while the informative feature representation extracted by SR networks has been overlooked.

Aiming at the aforementioned issue, in this paper, we propose an end-to-end network named *ShipSRDet* to fully use the super-resolved feature representation for RS ship detection. Different from existing SR-based detection methods, we not only feed the super-resolved images to the detector, but also integrate the intermediate features of the SR network with those of the detection network. In this way, more informative cues can be transferred from the SR network to the detection network to enhance the detection performance. Experiments on the HRSC dataset [7] demonstrate the effectiveness of our method. As shown in Fig. 1, our *ShipSRDet* achieves notable improvements on detection performance, and recovers the missing details in the input image.

In summary, the contributions of this paper are as follows: 1) We quantitatively investigate the influence of image quality to RS ship detection. 2) We proposed a *ShipSRDet* to exploit the potential benefits introduced by HR images and their feature representation to RS ship detection. 3) Our *Ship*-

^{*}Corresponding author: Huanxin Zou

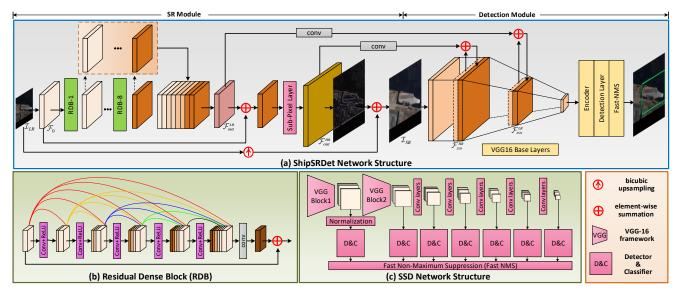


Fig. 2: An overview of our ShipSRDet.

SRDet can recover the missing details in the input images while achieving remarkable detection performance.

2. NETWORK ARCHITECTURE

In this section, we introduce our *ShipSRDet* in details. As shown in Fig. 2(a), our *ShipSRDet* consists of two parts including an SR module and a detection module, which will be described in the following subsections, respectively.

2.1. SR module

As shown in Fig. 2(a), our SR module takes a medium-low resolution image $\mathcal{I}_{LR} \in \mathbb{R}^{H \times W \times 3}$ as its input to produce an SR image $\mathcal{I}_{SR} \in \mathbb{R}^{\alpha H \times \alpha W \times 3}$ and two intermediate features $\mathcal{F}_{out}^{LR} \in \mathbb{R}^{H \times W \times 64}$ and $\mathcal{F}_{out}^{HR} \in \mathbb{R}^{\alpha H \times \alpha W \times 64}$, where *H* and *W* represent the height and width of the input image, and α denotes the upscaling factor. Here, we use the residual dense block (RDB) [15] as the basic block in our SR module since it can fully use features from all preceding layers to generate hierarchical representations, which is demonstrated beneficial to SR reconstruction [14].

Specifically, the input image \mathcal{I}_{LR} is first fed to a 3×3 convolution to generate initial feature $\mathcal{F}_0 \in \mathbb{R}^{H \times W \times 64}$. Then, \mathcal{F}_0 is fed to 8 cascaded RDBs for deep feature extraction. Within each RDB, we use 5 convolutions with a growth rate of 32. As shown in Fig. 2(b), features from all the layers in an RDB are concatenated and fed to a 1×1 convolution for local fusion. Similarly, features from all the RDBs in our SR module are concatenated for global fusion. Afterwards, the fused feature \mathcal{F}_{out}^{LR} is added with the initial feature \mathcal{F}_0 and fed to a sub-pixel layer [10] to generate the upsampled feature \mathcal{F}_{out}^{HR} . Finally, \mathcal{F}_{out}^{HR} is fed to a 3×3 convolution to produce the

residual prediction which is further added with the bicubicly upsampled input image to generate the final SR image \mathcal{I}_{SR} .

2.2. Detection module

Single shot multi-box detector (SSD) [6] is used as the detection module in our *ShipSRDet*. In our detection module, VGG-16 network [11] is used to extract multi-scale features from the input SR image \mathcal{I}_{SR} . Simultaneously, feature adaption is performed to integrate features from the SR module with those extracted by the VGG network. Specifically, two transition convolutions are performed on \mathcal{F}_{out}^{LR} and \mathcal{F}_{out}^{HR} to adjust their feature depth to 256 and 64 to produce feature \mathcal{F}_{SSD}^{LR} and \mathcal{F}_{SSD}^{HR} , respectively. Then, \mathcal{F}_{SSD}^{HR} and \mathcal{F}_{SSD}^{LR} are added to the features in the 2^{nd} and 7^{th} layer of the VGG network to achieve feature integration. After initial feature extraction with the VGG network, an encoder is further employed for high-level feature extraction. Finally, seven feature maps of different resolutions are generated and fed into the detector&classifier to predict the location and category candidates. The final prediction is produced by performing fast non-maximum suppression (fast NMS) on the candidates.

3. EXPERIMENTS

In this section, we first introduce the dataset and implementation details. Then, we present ablation studies to investigate our network. Finally, we present the visual results produced by our *ShipSRDet*.

3.1. Datasets and implementation details

We used the HRSC dataset [7] for both training and test. We followed the original dataset split and performed $2 \times$ and $8 \times$ bicubic downsampling to generate training and test image pairs. Consequently, each HR image has a resolution of 512×512 and its corresponding medium-low resolution conterpart has a resolution of 128×128 . Random horizontal flipping, random vertical flipping and random rotation were performed for data augmentation.

Our *ShipSRDet* was implemented in PyTorch on a PC with an RTX 2080Ti GPU, and trained in a two-stage pipeline. In the first stage, we followed [12, 13] to train our SR module using the generated image pairs with an L_1 loss. Adam method [4] is used for optimization. The batch size was set to 4 and the learning rate was was initially set to 1×10^{-4} and halved for every 200 epochs. The training was stopped after 450 epochs. In the second stage, we concatenated the SR module with the pre-trained detection module¹, and performed end-to-end finetuning for global optimization. In the finetuning stage, the learning rate was initially set to 1×10^{-4} and decreased by a factor of 0.1 for every 10 epochs. The finetuning process was performed for 24 epochs.

For evaluation, we followed [3] to use the mean average precision (mAP) as the quantitative metric with the Intersection over Union (IoU) being set to 0.5.

3.2. Ablation Study

We compare our *ShipSRDet* with several variants to investigate the potential benefits introduced by our network modules and design choices. Here, we validate the effectiveness of our method by introducing the following three variants:

- **Bicubic+SSD**: We use the bicubic interpolation approach to upsample the input image, and use the SSD method for ship detection. This variant is used as a baseline method for comparison.
- SRnet+SSD: We use the pretrained SR module (i.e., SRnet) to super-resolve the input image, and perform ship detection on the super-resolved images by using the SSD method. In this variant, image SR and ship detection are performed separately without end-to-end finetuning.
- (SRnet+SSD)_ft: We canceled the feature integration in our *ShipSRDet* and perform end-to-end finetuning on the variant *SRnet+SSD*. In this way, only superresolved images are transferred from the SR module to the detection module for ship detection.

Table 1 shows the comparative results achieved by our *ShipSRDet* and its variants. It can be observed in the table that using the super-resolved images as the input of SSD, *SRnet+SSD* achieves an improvement of 1.30% in mAP as compared to *Bicubic+SSD*. It demonstrates that the details

Table 1: Comparisons of the mAP and average running time (Avg time) achieved by different variants of our network. Note that, Avg time is calculated based on an input image of size 128×128 . '_ft' denotes end-to-end finetuning.

Model	mAP	Avg time
Bicubic+SSD	58.80 %	81 ms
SRnet+SSD	60.10 %	163 ms
(SRnet+SSD)_ft	63.80 %	163 ms
ShipSRDet (proposed)	64.50 %	190 ms
HR+SSD	68.80 %	81 ms


recovered by the SRnet are contributive to the detection performance to some degree. Note that, a further 3.70% improvement in mAP can be achieved if end-to-end finetuning is performed on the variant *SRnet+SSD*. That is because, by performing end-to-end finetuning, the SRnet can successfully learn to super-resolve an image in a detection-driven manner. The above experimental results also demonstrate that the end-to-end finetuning is significantly beneficial to the overall detection performance. As compared to (SRnet+SSD)_ft which only transfers an image from the SR module to the detection module, our proposed ShipSRDet can further achieve an improvement of 0.70% in mAP by integrating feature representations of these two modules, and approximates the upper bound (i.e., 68.80%) produced by performing SSD on the HR image. This clearly demonstrates that the super-resolved feature representation is beneficial to the performance of ship detection.

Besides the detection accuracy, we also report the average running time in Table 1. As shown in the table, directly performing an SSD detector on the HR image takes 0.81 ms while using our SR module as a pre-processing step will lead to an increase of 0.82 ms in average running time. When the feature representation is transferred in the two modules, the average running times achieves 190 ms. That is because, the feature integration operation decreases the parallel processing capability of the network. In summary, our *ShipSRDet* can achieve improved detection accuracy at the cost of minor decrease of the efficiency.

3.3. Visual Results

Visual results achieved by the bicubic interpolation approach and our *ShipSRDet* are shown in Fig. 3. As compared to bicubicly interpolated images, the images generated by our network have finer details and are more faithful to their HR groundtruths. Since more details are provided in the superresolved images and their feature representations, our network achieves a superior detection performance. In contrast, directly performing SSD detectors on the bicubicaly upsampled images will lead to miss detections (the 4th row in Fig. 3) and false alarms (the 2nd and 3rd rows in Fig. 3).

¹We used the publicly available SSD network which was pre-trained on the COCO [5] dataset.



(a) HR + Ground Truth (b) Bicubic + SSD

Fig. 3: Visual results achieved by our ShipSRDet on the HRSC dataset [7].

4. CONCLUSION AND FUTURE WORK

In this paper, we propose a ShipSRDet to super-resolved remote sensing images for ship detection. Experimental results have demonstrated that both reconstructed high-resolution images and their feature representations are beneficial to ship detection. In the future, we will apply this scheme to more state-of-the-art detectors, and validate its effectiveness on more challenging scenarios such vehicle detection and tiny person detection.

Acknowledgement

This work was supported by the National Natural Science Foundation of China under Grant 62071474.

5. REFERENCES

[1] L. Courtrai, M. Pham, and S. Lefèvre. Small object detection in remote sensing images based on superresolution with auxiliary generative adversarial networks. Remote Sensing, 12(19):3152, 2020.

- [2] X. Dong, L. Wang, X. Sun, X. Jia, L. Gao, and B. Zhang. Remote sensing image super-resolution using secondorder multi-scale networks. IEEE T-GRS, 2020.
- [3] M. Everingham and J. Winn. The pascal visual object classes challenge 2012 (voc2012) development kit. Pattern Analysis, Statistical Modelling and Computational Learning, Tech. Rep, 8, 2011.
- [4] D. P. Kingma and J. Ba. Adam: A method for stochastic optimization. ICLR, 2015.
- [5] T. Lin, M. Maire, S. Belongie, J. Hays, P. Perona, D. Ramanan, P. Dollár, and C. Zitnick. Microsoft coco: Common objects in context. In ECCV, pages 740-755, 2014.
- [6] W. Liu, D. Anguelov, D. Erhan, C. Szegedy, S. Reed, C. Fu, and A. Berg. Ssd: Single shot multibox detector. In ECCV, pages 21–37, 2016.
- [7] Z. Liu, L. Yuan, L. Weng, and Y. Yang. A high resolution optical satellite image dataset for ship recognition and some new baselines. In ICPR, volume 2, pages 324-331, 2017.
- [8] J. Rabbi, N. Ray, M. Schubert, S. Chowdhury, and D. Chao. Small-object detection in remote sensing images with end-to-end edge-enhanced gan and object detector network. Remote Sensing, 12(9):1432, 2020.
- [9] J. Shermeyer and A. Etten. The effects of superresolution on object detection performance in satellite imagery. In CVPR Workshop, 2019.
- [10] W. Shi, J. Caballero, F. Huszár, J. Totz, P. Aitken, R. Bishop, D. Rueckert, and Z. Wang. Real-time single image and video super-resolution using an efficient sub-pixel convolutional neural network. In CVPR, pages 1874-1883, 2016.
- [11] K. Simonyan and A. Zisserman. Very deep convolutional networks for large-scale image recognition. arXiv:1409.1556, 2014.
- [12] Y. Wang, L. Wang, J. Yang, W. An, J. Yu, and Y. Guo. Spatial-angular interaction for light field image superresolution. In ECCV, pages 290-308, 2020.
- [13] Y. Wang, J. Yang, L. Wang, X. Ying, T. Wu, W. An, and Y. Guo. Light field image super-resolution using deformable convolution. IEEE T-IP, 30:1057-1071, 2021.
- [14] Y. Wang, X. Ying, L. Wang, J. Yang, W. An, and Y. Guo. Symmetric parallax attention for stereo image superresolution. arXiv:2011.03802, 2020.
- [15] Y. Zhang, Y. Tian, Y. Kong, B. Zhong, and Y. Fu. Residual dense network for image super-resolution. In CVPR, pages 2472-2481, 2018.