Pretraining Neural Architecture Search Controllers with Locality-based Self-Supervised Learning

Kwanghee Choi* Hyperconnect kwanghee.choi@hpcnt.com Minyoung Choe* Sogang University min05@sogang.ac.kr Hyelee Lee* Naver hyelee.lee@navercorp.com

Abstract

Neural architecture search (NAS) has fostered various fields of machine learning. Despite its prominent dedications, many have criticized the intrinsic limitations of high computational cost. We aim to ameliorate this by proposing a pretraining scheme that can be generally applied to controller-based NAS. Our method, locality-based self-supervised classification task, leverages the structural similarity of network architectures to obtain good architecture representations. We incorporate our method into neural architecture optimization (NAO) to analyze the pretrained embeddings and its effectiveness and highlight that adding metric learning loss brings a favorable impact on NAS. Our code is available at https://github.com/Multi-Objective-NAS/self-supervised-nas.

1 Introduction

Neural architecture search (NAS) has been successful in multiple domains, such as computer vision [55, 37] or natural language processing [35]. NAS optimizes the wiring and operation types of the neural network [49] so that the resulting network can perform well on various target tasks such as object detection [9] or semantic segmentation [15]. Typically, NAS methods such as [54, 55, 19, 1] depend on the controller to generate candidate architectures. Pairs of network architecture and its task performance are fed to the controller and the controller tries to infer better architecture by capturing the underlying relationship between the two. In other words, the controller learns architecture embeddings with respect to the performance of each network.

However, relying solely on the architecture-performance pairs to train the controller has certain drawbacks. First, producing sample pairs requires a tremendous amount of computational cost [55]. Also, structural similarities of the architecture are not considered, where it can be useful to learn better architecture embeddings. For example, isomorphic graphs must have the identical performance, and similar graphs tend to show comparable performance for the target task [53].

We mitigate the aforementioned problems by pretraining the controller on our self-supervised task, *locality-based classification*. We choose a random graph from the target NAS search space as an anchor and generate positive samples on the fly by conducting a few random edits to the graph. Then, metric learning algorithms are applied to embed graphs with low edit-distance in close proximity. Our method does not require expensive architecture-performance pairs, and it can be generally employed to many controller-based NAS algorithms.

Our contributions can be summarized as follows:

• We propose a general pretraining strategy for NAS which exploits structural similarities.

^{*}Equal contributions.

Workshop on Self-Supervised Learning: Theory and Practice, 34th Conference on Neural Information Processing Systems (NeurIPS 2020), Vancouver, Canada.

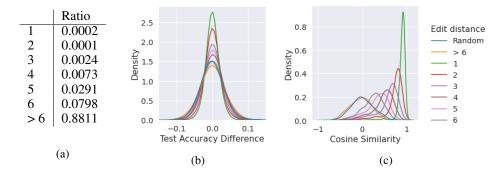


Figure 1: (a) Edit-distance distribution of 10000 randomly sampled architecture pairs. (b) Performance difference distribution of 1000 randomly sampled architecture pairs per edit-distance. (c) Correlation between the edit-distance and the cosine similarity of architecture embeddings which is learned by AngularLoss [43]. We plot (b) and (c) using kernel density estimation.

- We inspect the NAS-Bench-101 [53] search space and reformulate the strategy above as an efficient self-supervised classification task.
- We incorporate our method to Neural Architecture Optimization [19] with various metric learning methods and show the efficacy on NAS.

2 Related Works

Boosting NAS efficiency To overcome the problem of obtaining architecture-performance pairs, several approaches have been suggested. [55] reduces the search space by deconstructing the network architecture into a combination of few smaller motifs. One-shot methods [3, 29] estimate the fully-trained network by weight sharing. [2, 46] predict network performances and [20, 38] adapt the semi-supervised approach to quickly find the best architecture among the search space. These methods, including ours, can be generally used on top of the other.

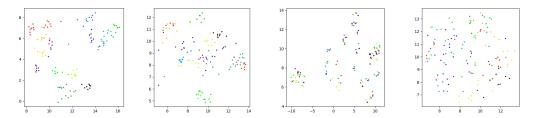
Exploiting graph locality The idea of exploiting similarities between architectures is not new. For example, local search algorithm [27], network morphism [8] or evolutionary algorithm [32, 16, 23, 31, 52] for NAS assume that similar network structures lead to similar performance. However, they utilize the structural locality only during training, whereas our method does on pretraining.

Embedding network architectures To acquire effective representations of network architectures, multilayer perceptrons or recurrent neural networks [12] are often used to map graphs onto the continuous space [54, 14]. Several encoding schemes such as adjacency matrix encoding [55, 53, 46] or path encoding [47, 45] have been proposed to maintain the characteristics of graphs. Also, [46] adopt graph convolutional networks [4, 22]. [51] introduce isomorphism networks [50] and [25] present a novel embedding scheme so that the encoder directly captures the graph information. Most similar approach to our work is [5], where similarity loss between cosine distance of embeddings and the Weisfeiler-Lehman kernel [34] value between graphs are suggested.

Metric Learning With the rise of deep neural networks, metric learning has been used to acquire discriminant representations in the embedding space by learning distance function over individual samples. There are two general approaches, i.e., training with pair-wise labels and class-level labels. The former directly learns the similarity with positive and negative samples [10, 6, 13, 33, 26, 36, 39, 43, 48, 44], and the latter with the classification loss function [30, 18, 17, 40–42, 7].

3 Locality-based Classification

We first show that edit-distance between graphs correlates with task performance to design a selfsupervised dataset. Then we illustrate how we construct the dataset by generating positive and negative samples on the fly. Finally, to demonstrate the applicability of our self-supervised task, we employ our pretraining scheme on Neural Architecture Optimization [19] (NAO) as an example.



(a) Pretrained MarginLoss (b) Trained MarginLoss (c) Pretrained NoMetricLoss (d) Trained NoMetricLoss

Figure 2: Visualization of network embeddings after fully pretrained or fully trained. We randomly choose 16 anchor graphs, generating 7 positive graphs per anchor. Same class samples have the same color. UMAP [21] with euclidean distance metric, minimum distance 0.5 and 32 neighbors are used.

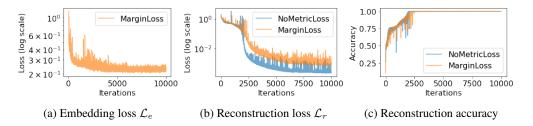


Figure 3: Comparison between MarginLoss [48] and NoMetricLoss, both trained for 10k iterations with batch size 512. Each architecture is decoded as 27 tokens with 7 possible options each. We define reconstruction accuracy as a classification task with 7 classes for 512×27 samples per iteration.

Performance locality In Fig. 1b, we verify the positive correlation between the edit distance and the performance difference by extending the works of NAS-Bench-101 [53]. They focus on the locality near the global optimum architecture, whereas we inspect the entire search space.

Constructing the self-supervised dataset To remove the burden of calculating the edit-distance which is compute-intensive, we formulate the edit-distance prediction task into the classification task between edit-distance ≤ 6 (Positive samples) and > 6 (Negative samples). We chose 6 based on the observations by [53]. Positive samples are inexpensively generated by randomly editing nodes and edges from the initial graph. Also, it is safe to assume that the majority of the randomly chosen graph will fall inside > 6, as shown in Fig. 1a. Note that different anchors may share the same positive samples. This helps samples to fill up the manifold uniformly as they maintain moderate distance between each other. This renders a smoother embedding space as we intended.

Applying our method to Neural Architecture Optimization NAO [19] propose a controller consisting of encoder f_e , performance predictor f_p , decoder f_d with a jointly trainable loss function

$$\mathcal{L}_{train} = \lambda \mathcal{L}_p + (1 - \lambda) \mathcal{L}_r = \lambda (f_p(f_e(a)) - r)^2 + (1 - \lambda) \log P_d(a|f_e(a))$$
(1)

where $a \in \mathcal{A}$ is the target architecture in the search space \mathcal{A} , r is the performance, and $\lambda \in [0, 1]$ is the trade-off parameter between the performance prediction loss \mathcal{L}_p and the reconstruction loss \mathcal{L}_r . To find the embedding e' of the new candidate architecture, NAO performs gradient ascent on f_p from the embedding $e = f_e(a_{seed})$ of the previously best architecture a_{seed} . Then f_d decodes e' to obtain the next candidate. As the train proceeds, the number of sample pairs increases and both architecture embedding and performance prediction jointly improve.

With our self-supervised task, we pretrain the f_e and f_d with the following loss function. Note that pair-wise label losses are used for \mathcal{L}_e , since it is infeasible to train with class-level labels.

$$\mathcal{L}_{pretrain} = \mathcal{L}_r + \lambda_e \mathcal{L}_e = \mathcal{L}_r + \lambda_e \max(d(f_e(a), f_e(p)) - d(f_e(a), f_e(n)) + m, 0)$$
(2)

where $\lambda_e > 0$ is the trade-off parameter and \mathcal{L}_e is the pair-wise metric learning loss for architecture embeddings. TripletMarginLoss [11] is given as an example above, where m is the margin, d is a distance function for the embedding space $f_e(\mathcal{A})$, positive sample architecture $p \in \mathcal{G}(a)$ with graph modifier \mathcal{G} and negative sample architecture $n \in \mathcal{A}$.

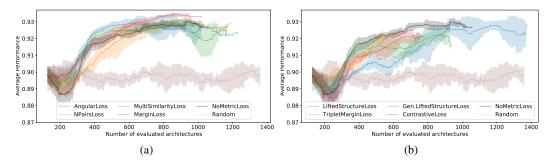


Figure 4: (a), (b) Moving average of the architecture performance with window size 128. The line is the mean of 5 repetitive runs and the shaded area shows the standard deviation. The number of architectures found are inconsistent among metric learning algorithms. This is because some methods end up generating invalid architectures only. Moving average reflects the overall trend of the performance of NAS algorithms.

Method	#Queries		Test Acc. (%)		SD (%)		Test Regret (%)		Ranking	
	Mean	Std	Mean	Std	Mean	Std	Mean	Std	Mean	Std
AngularLoss [43]	751	141.5	94.22	0.004	3.06	1.067	0.10	0.004	3	0.4
MultiSimilarityLoss [44]	763	93.7	94.23	0.000	3.45	0.974	0.09	0.000	2	0.0
NPairsLoss [36]	805	188.4	94.23	0.000	3.94	1.246	0.09	0.000	2	0.0
NoMetricLoss	810	121.2	94.23	0.000	3.94	0.797	0.09	0.000	2	0.0
MarginLoss [48]	838	60.7	94.23	0.000	2.80	0.936	0.09	0.000	2	0.0
LiftedStructureLoss [26]	1007	150.5	94.22	0.005	4.50	0.983	0.10	0.005	3	0.5
TripletMarginLoss [11]	519	34.5	94.07	0.138	4.27	0.860	0.25	0.138	74	147.5
ContrastiveLoss [10]	615	87.2	94.04	0.139	4.52	0.764	0.28	0.139	84	118.1
GenLiftedStructureLoss [11]	733	280.4	94.02	0.127	3.72	0.711	0.30	0.127	81	94.8
Random	560	248.4	93.84	0.068	6.15	1.797	0.48	0.068	336	228.1

Table 1: Performances of different methods. Baseline methods (*NoMetricLoss* and *Random*) are italicized. "#Queries" is the number of architecture-accuracy pairs queried until the best performance is found. "SD" is the standard deviation of performances. "Test Regret" is the gap to the best test accuracy in the dataset (94.32%). "Ranking" is the accuracy ranking of the model found among the whole dataset. Table shows the mean and the standard deviation of 5 repetitive runs.

4 Experimental results

Is edit-distance useful? Fig. 1c verifies that architectures with lower edit-distances are embedded closely. Moreover, comparing Fig. 2a and Fig. 2c indicates that pretraining with metric loss helps clustering positive samples. Also, clusters are maintained after training (Fig. 2b), and NoMetricLoss starts to identify clusters (Fig. 2d). These observations imply that the structural similarities act as an informative prior, hence benefiting NAS.

Regularizing nature of \mathcal{L}_e Adding \mathcal{L}_e results in higher \mathcal{L}_r after convergence (Fig. 3b), but has minimal impact on decoding (Fig. 3c). We suspect that \mathcal{L}_e regularizes \mathcal{L}_r by restricting the embedding space to represent the structural similarities. As \mathcal{L}_e pulls all the positive samples closely, decoder gets confused, hence influencing \mathcal{L}_r .

Comparison between metric learning methods We compare MarginLoss [48], AngularLoss [43], NPairsLoss [36], MultiSimilarityLoss [44], LiftedStructureLoss [26], TripletMarginLoss [11], ContrastiveLoss [10] and GenLiftedStructureLoss [11] with the strong baseline *NoMetricLoss*, which is trained only with the reconstruction loss \mathcal{L}_r , and the weak baseline *Random*, which chooses architectures randomly. f_e and f_d are pretrained with NAS-Bench-101 dataset for 2 epochs. Pretraining dataset has 7 positive samples per anchor with ≤ 3 edits, thus the maximum edit-distance is 6 between positive samples. Training was repeated 5 times to alleviate the impact of randomness. Additional experimental details are attached in Appendix.

Fig. 4 and Table 1 illustrate that our method facilitates efficient architecture search. Besides Triplet-MarginLoss, ContrastiveLoss and GenLiftedStructureLoss, all find the near-optimal architecture. Furthermore, MultiSimilarityLoss, AngularLoss and NpairLoss take fewer resources than NoMetricLoss, and MultiSimilarityLos, MarginLoss and AngularLoss show less variance than NoMetricLoss. This can be attributed to our pretraining scheme producing well-initialized weights. Especially, MarginLoss and AngularLoss consistently outperform NoMetricLoss in terms of average performance, and MultiSimilarityLoss reaches the optimal architecture the quickest, without suffering from the performance drop. Yet, some losses unexpectedly underperform, failing to find valid architectures as training progresses. The reason for this is unclear, but we suspect that they make the embedding space sparse.

5 Conclusion

In this paper, we introduce a novel self-supervised task, *locality-based classification*, which is generally applicable to many controller-based NAS methods. By pretraining architecture embeddings with our self-supervised task, we integrate the structural similarities into the embeddings. Our analysis indicates that structural similarities may act as an informative prior for NAS, providing good initial weights for the controller to boost performance. To further our research, we plan to analyze the impact of regularization and the encoder network structure on the graph embedding space, focusing on why effectiveness differs among metric learning losses.

Broader Impact

Our work concentrates on accelerating pre-existing NAS methods. The positive impacts may include reducing computing costs, hence being environment-friendly. However, pushing the frontier of NAS will have mixed consequences. As discussed before, improving meta-algorithms advances deep learning technology in a general sense. Malicious use of the new techniques will naturally follow. Nonetheless, we believe that our work will accelerate research for the benefit of humanity.

Acknowledgments and Disclosure of Funding

We thank Yunyoung Choi and Siyeong Lee for valuable discussions, Khu-rai Kim and Younjoon Chung for comments on the paper, and Ui-ryeong Lee for technical assistance.

References

- [1] Bowen Baker, Otkrist Gupta, Nikhil Naik, and Ramesh Raskar. Designing neural network architectures using reinforcement learning. *arXiv preprint arXiv:1611.02167*, 2016.
- [2] Bowen Baker, Otkrist Gupta, Ramesh Raskar, and Nikhil Naik. Accelerating neural architecture search using performance prediction. *arXiv preprint arXiv:1705.10823*, 2017.
- [3] Andrew Brock, Theodore Lim, James M Ritchie, and Nick Weston. Smash: one-shot model architecture search through hypernetworks. *arXiv preprint arXiv:1708.05344*, 2017.
- [4] Joan Bruna, Wojciech Zaremba, Arthur Szlam, and Yann LeCun. Spectral networks and locally connected networks on graphs. arXiv preprint arXiv:1312.6203, 2013.
- [5] Hsin-Pai Cheng, Tunhou Zhang, Shiyu Li, Feng Yan, Meng Li, Vikas Chandra, Hai Li, and Yiran Chen. Nasgem: Neural architecture search via graph embedding method. arXiv preprint arXiv:2007.04452, 2020.
- [6] Sumit Chopra, Raia Hadsell, and Yann LeCun. Learning a similarity metric discriminatively, with application to face verification. In 2005 IEEE Computer Society Conference on Computer Vision and Pattern Recognition (CVPR'05), volume 1, pages 539–546. IEEE, 2005.
- [7] Jiankang Deng, Jia Guo, Niannan Xue, and Stefanos Zafeiriou. Arcface: Additive angular margin loss for deep face recognition. In *Proceedings of the IEEE Conference on Computer Vision and Pattern Recognition*, pages 4690–4699, 2019.
- [8] Thomas Elsken, Jan-Hendrik Metzen, and Frank Hutter. Simple and efficient architecture search for convolutional neural networks. arXiv preprint arXiv:1711.04528, 2017.

- [9] Golnaz Ghiasi, Tsung-Yi Lin, and Quoc V Le. Nas-fpn: Learning scalable feature pyramid architecture for object detection. In *Proceedings of the IEEE conference on computer vision and pattern recognition*, pages 7036–7045, 2019.
- [10] Raia Hadsell, Sumit Chopra, and Yann LeCun. Dimensionality reduction by learning an invariant mapping. In 2006 IEEE Computer Society Conference on Computer Vision and Pattern Recognition (CVPR'06), volume 2, pages 1735–1742. IEEE, 2006.
- [11] Alexander Hermans, Lucas Beyer, and Bastian Leibe. In defense of the triplet loss for person reidentification. *arXiv preprint arXiv:1703.07737*, 2017.
- [12] Sepp Hochreiter and Jürgen Schmidhuber. Long short-term memory. *Neural computation*, 9(8):1735–1780, 1997.
- [13] Elad Hoffer and Nir Ailon. Deep metric learning using triplet network. In International Workshop on Similarity-Based Pattern Recognition, pages 84–92. Springer, 2015.
- [14] Chenxi Liu, Barret Zoph, Maxim Neumann, Jonathon Shlens, Wei Hua, Li-Jia Li, Li Fei-Fei, Alan Yuille, Jonathan Huang, and Kevin Murphy. Progressive neural architecture search. In Proceedings of the European Conference on Computer Vision (ECCV), pages 19–34, 2018.
- [15] Chenxi Liu, Liang-Chieh Chen, Florian Schroff, Hartwig Adam, Wei Hua, Alan L Yuille, and Li Fei-Fei. Auto-deeplab: Hierarchical neural architecture search for semantic image segmentation. In Proceedings of the IEEE conference on computer vision and pattern recognition, pages 82–92, 2019.
- [16] Hanxiao Liu, Karen Simonyan, Oriol Vinyals, Chrisantha Fernando, and Koray Kavukcuoglu. Hierarchical representations for efficient architecture search. arXiv preprint arXiv:1711.00436, 2017.
- [17] Weiyang Liu, Yandong Wen, Zhiding Yu, and Meng Yang. Large-margin softmax loss for convolutional neural networks. In *ICML*, volume 2, page 7, 2016.
- [18] Weiyang Liu, Yandong Wen, Zhiding Yu, Ming Li, Bhiksha Raj, and Le Song. Sphereface: Deep hypersphere embedding for face recognition. In *Proceedings of the IEEE conference on computer vision and pattern recognition*, pages 212–220, 2017.
- [19] Renqian Luo, Fei Tian, Tao Qin, Enhong Chen, and Tie-Yan Liu. Neural architecture optimization. In *Advances in neural information processing systems*, pages 7816–7827, 2018.
- [20] Renqian Luo, Xu Tan, Rui Wang, Tao Qin, Enhong Chen, and Tie-Yan Liu. Semi-supervised neural architecture search. arXiv preprint arXiv:2002.10389, 2020.
- [21] Leland McInnes, John Healy, and James Melville. Umap: Uniform manifold approximation and projection for dimension reduction. *arXiv preprint arXiv:1802.03426*, 2018.
- [22] Alessio Micheli. Neural network for graphs: A contextual constructive approach. *IEEE Transactions on Neural Networks*, 20(3):498–511, 2009.
- [23] Risto Miikkulainen, Jason Liang, Elliot Meyerson, Aditya Rawal, Daniel Fink, Olivier Francon, Bala Raju, Hormoz Shahrzad, Arshak Navruzyan, Nigel Duffy, et al. Evolving deep neural networks. In Artificial Intelligence in the Age of Neural Networks and Brain Computing, pages 293–312. Elsevier, 2019.
- [24] Kevin Musgrave, Serge Belongie, and Ser-Nam Lim. Pytorch metric learning. *arXiv preprint arXiv:2008.09164*, 2020.
- [25] Xuefei Ning, Yin Zheng, Tianchen Zhao, Yu Wang, and Huazhong Yang. A generic graph-based neural architecture encoding scheme for predictor-based nas. *arXiv preprint arXiv:2004.01899*, 2020.
- [26] Hyun Oh Song, Yu Xiang, Stefanie Jegelka, and Silvio Savarese. Deep metric learning via lifted structured feature embedding. In *Proceedings of the IEEE conference on computer vision and pattern recognition*, pages 4004–4012, 2016.
- [27] T Den Ottelander, Arkadiy Dushatskiy, Marco Virgolin, and Peter AN Bosman. Local search is a remarkably strong baseline for neural architecture search. *arXiv preprint arXiv:2004.08996*, 2020.
- [28] Adam Paszke, Sam Gross, Francisco Massa, Adam Lerer, James Bradbury, Gregory Chanan, Trevor Killeen, Zeming Lin, Natalia Gimelshein, Luca Antiga, et al. Pytorch: An imperative style, high-performance deep learning library. In *Advances in neural information processing systems*, pages 8026–8037, 2019.
- [29] Hieu Pham, Melody Y Guan, Barret Zoph, Quoc V Le, and Jeff Dean. Efficient neural architecture search via parameter sharing. *arXiv preprint arXiv:1802.03268*, 2018.

- [30] Rajeev Ranjan, Carlos D Castillo, and Rama Chellappa. L2-constrained softmax loss for discriminative face verification. arXiv preprint arXiv:1703.09507, 2017.
- [31] Esteban Real, Sherry Moore, Andrew Selle, Saurabh Saxena, Yutaka Leon Suematsu, Jie Tan, Quoc Le, and Alex Kurakin. Large-scale evolution of image classifiers. arXiv preprint arXiv:1703.01041, 2017.
- [32] Esteban Real, Alok Aggarwal, Yanping Huang, and Quoc V Le. Regularized evolution for image classifier architecture search. In *Proceedings of the aaai conference on artificial intelligence*, volume 33, pages 4780–4789, 2019.
- [33] Florian Schroff, Dmitry Kalenichenko, and James Philbin. Facenet: A unified embedding for face recognition and clustering. In *Proceedings of the IEEE conference on computer vision and pattern recognition*, pages 815–823, 2015.
- [34] Nino Shervashidze, Pascal Schweitzer, Erik Jan Van Leeuwen, Kurt Mehlhorn, and Karsten M Borgwardt. Weisfeiler-lehman graph kernels. *Journal of Machine Learning Research*, 12(9), 2011.
- [35] David So, Quoc Le, and Chen Liang. The evolved transformer. In *International Conference on Machine Learning*, pages 5877–5886, 2019.
- [36] Kihyuk Sohn. Improved deep metric learning with multi-class n-pair loss objective. In Advances in neural information processing systems, pages 1857–1865, 2016.
- [37] Mingxing Tan and Quoc V Le. Efficientnet: Rethinking model scaling for convolutional neural networks. arXiv preprint arXiv:1905.11946, 2019.
- [38] Yehui Tang, Yunhe Wang, Yixing Xu, Hanting Chen, Boxin Shi, Chao Xu, Chunjing Xu, Qi Tian, and Chang Xu. A semi-supervised assessor of neural architectures. In *Proceedings of the IEEE/CVF Conference* on Computer Vision and Pattern Recognition, pages 1810–1819, 2020.
- [39] Evgeniya Ustinova and Victor Lempitsky. Learning deep embeddings with histogram loss. In Advances in Neural Information Processing Systems, pages 4170–4178, 2016.
- [40] Feng Wang, Xiang Xiang, Jian Cheng, and Alan Loddon Yuille. Normface: L2 hypersphere embedding for face verification. In *Proceedings of the 25th ACM international conference on Multimedia*, pages 1041–1049, 2017.
- [41] Feng Wang, Jian Cheng, Weiyang Liu, and Haijun Liu. Additive margin softmax for face verification. IEEE Signal Processing Letters, 25(7):926–930, 2018.
- [42] Hao Wang, Yitong Wang, Zheng Zhou, Xing Ji, Dihong Gong, Jingchao Zhou, Zhifeng Li, and Wei Liu. Cosface: Large margin cosine loss for deep face recognition. In *Proceedings of the IEEE Conference on Computer Vision and Pattern Recognition*, pages 5265–5274, 2018.
- [43] Jian Wang, Feng Zhou, Shilei Wen, Xiao Liu, and Yuanqing Lin. Deep metric learning with angular loss. In *Proceedings of the IEEE International Conference on Computer Vision*, pages 2593–2601, 2017.
- [44] Xun Wang, Xintong Han, Weilin Huang, Dengke Dong, and Matthew R Scott. Multi-similarity loss with general pair weighting for deep metric learning. In *Proceedings of the IEEE Conference on Computer Vision and Pattern Recognition*, pages 5022–5030, 2019.
- [45] Chen Wei, Chuang Niu, Yiping Tang, and Jimin Liang. Npenas: Neural predictor guided evolution for neural architecture search. arXiv preprint arXiv:2003.12857, 2020.
- [46] Wei Wen, Hanxiao Liu, Hai Li, Yiran Chen, Gabriel Bender, and Pieter-Jan Kindermans. Neural predictor for neural architecture search. arXiv preprint arXiv:1912.00848, 2019.
- [47] Colin White, Willie Neiswanger, and Yash Savani. Bananas: Bayesian optimization with neural architectures for neural architecture search. arXiv preprint arXiv:1910.11858, 2019.
- [48] Chao-Yuan Wu, R Manmatha, Alexander J Smola, and Philipp Krahenbuhl. Sampling matters in deep embedding learning. In *Proceedings of the IEEE International Conference on Computer Vision*, pages 2840–2848, 2017.
- [49] Saining Xie, Alexander Kirillov, Ross Girshick, and Kaiming He. Exploring randomly wired neural networks for image recognition. In *Proceedings of the IEEE International Conference on Computer Vision*, pages 1284–1293, 2019.
- [50] Keyulu Xu, Weihua Hu, Jure Leskovec, and Stefanie Jegelka. How powerful are graph neural networks? arXiv preprint arXiv:1810.00826, 2018.

- [51] Shen Yan, Yu Zheng, Wei Ao, Xiao Zeng, and Mi Zhang. Does unsupervised architecture representation learning help neural architecture search? arXiv preprint arXiv:2006.06936, 2020.
- [52] Zhaohui Yang, Yunhe Wang, Xinghao Chen, Boxin Shi, Chao Xu, Chunjing Xu, Qi Tian, and Chang Xu. Cars: Continuous evolution for efficient neural architecture search. In *Proceedings of the IEEE/CVF Conference on Computer Vision and Pattern Recognition*, pages 1829–1838, 2020.
- [53] Chris Ying, Aaron Klein, Eric Christiansen, Esteban Real, Kevin Murphy, and Frank Hutter. Nas-bench-101: Towards reproducible neural architecture search. In *International Conference on Machine Learning*, pages 7105–7114, 2019.
- [54] Barret Zoph and Quoc V Le. Neural architecture search with reinforcement learning. *arXiv preprint arXiv:1611.01578*, 2016.
- [55] Barret Zoph, Vijay Vasudevan, Jonathon Shlens, and Quoc V Le. Learning transferable architectures for scalable image recognition. In *Proceedings of the IEEE conference on computer vision and pattern recognition*, pages 8697–8710, 2018.

Appendix: Implementation Details

Our implementation is based on PyTorch [28] and pytorch-metric-learning [24]. We lightly modified the NAO implementation of SemiNAS [20].

Training was repeated 5 times with different seeds. We run NAO for 50 epochs (Outer epoch), starting with 128 random graphs (Initial count) and sampling maximum 128 graphs (Candidate count) from top 128 graphs (Seed count) for each epoch with maximum 100 steps of gradient ascent (Maximum step size). After populating the graph pool, we train for 100 epochs (Inner epoch). If the controller fails to generate valid architecture or the architecture is already generated in the previous steps, it skips the graph and continues the gradient ascent.

We chose λ_e by choosing $\lambda_e = 1$. Generally, loss is not sensitive to λ_e . But, if reconstruction accuracy fails to achieve 1.0 due to magnitude difference between the reconstruction loss and the embedding loss, we scaled down the embedding loss with the ratio between the converged embedding loss size and the reconstruction loss size.

Pretraining		-	Training	
Epochs	2		λ	0.5
Optimizer	SGD		Gradient clipping	5.0
Learning Rate	1.0		Batch size	64
	Decay at iteration 6000		Optimizer	SGD
	with $\gamma=0.2$	_	Learning rate	0.1

Table 2: Hvt	perparameters	used in	pretraining	and training
14010 2.11	perputation	abea m	produanning	and training

Loss	Loss parameters	Miner		Additional parameters
AngularLoss [43]	$\alpha = 45^{\circ}$	Angular- Miner [43]	Angle = 20°	Batch size = 256 $\lambda_e = 0.1$
Contrastive- Loss [10]	$Margin_+ = 0$ Margin = 0	TripletMargin- Miner [11]	$\begin{aligned} \text{Margin} &= 0.1\\ \text{Semihard} \end{aligned}$	Batch size = 512 $\lambda_e = 1.0$
GenLifted- StructureLoss [11]	$Margin_+ = 0$ Margin = 1	TripletMargin- Miner [11]	$\begin{aligned} \text{Margin} &= 0.1\\ \text{Semihard} \end{aligned}$	Batch size $= 512$ $\lambda_e = 0.1$
LiftedStructure- Loss [26]	$Margin_+ = 0$ Margin = 1	TripletMargin- Miner [11]	$\begin{aligned} \text{Margin} &= 0.1\\ \text{Semihard} \end{aligned}$	Batch size = 64 $\lambda_e = 0.05$
MarginLoss [48]	$\begin{aligned} \text{Margin} &= 0.2 \\ \nu &= 0.0 \\ \text{Fixed } \beta &= 1.2 \end{aligned}$	TripletMargin- Miner [11]	Margin = 0.2 Semihard	Batch size = 512 $\lambda_e = 1.0$
MultiSimilarity- Loss [44]	$\begin{aligned} \alpha &= 2\\ \beta &= 30\\ \text{Base} &= 1.0 \end{aligned}$	Angular- Miner [43]	Angle = 20°	Batch size = 512 $\lambda_e = 1.0$
NPairsLoss [36]		Angular- Miner [43]	Angle = 20°	Batch size = 512 $\lambda_e = 1.0$
TripletMargin- Loss [11]	Margin= 0.1	TripletMargin- Miner [11]	$\begin{aligned} \text{Margin} &= 0.1\\ \text{Semihard} \end{aligned}$	Batch size = 512 $\lambda_e = 1.0$

Table 3: Hyperparameters used for each metric learning loss