IMAGE CLASSIFIERS FOR NETWORK INTRUSIONS

David A. Noever and Samantha E. Miller Noever

PeopleTec, Inc., Huntsville, Alabama, USA david.noever@peopletec.com

ABSTRACT

This research recasts the network attack dataset from UNSW-NB15 as an intrusion detection problem in image space. Using one-hot-encodings, the resulting grayscale thumbnails provide a quarter-million examples for deep learning algorithms. Applying the MobileNetV2's convolutional neural network architecture, the work demonstrates a 97% accuracy in distinguishing normal and attack traffic. Further class refinements to 9 individual attack families (exploits, worms, shellcodes) show an overall 56% accuracy. Using feature importance rank, a random forest solution on subsets show the most important source-destination factors and the least important ones as mainly obscure protocols. The dataset is available on Kaggle.

KEYWORDS

Neural Networks, Computer Vision, Image Classification, Intrusion Detection, MNIST Benchmark

1. INTRODUCTION

This work updates the UNSW-NB15 attack dataset [1-4] and extends the popular intrusions detection system (IDS) originally inspired by the KDD-99/DARPA challenge [5-7]. The details of the UNSW-NB15 dataset are published in a series of previous papers [1-4] which described the raw network packet captures, generated features on labeled attacks, and scored statistical methods for identifying each attack family. As illustrated in Figure 1, the current approach aims to map scaled numerical features to images, a method likened to traditional spectrogram methods. These

fingerprinting techniques have proven useful when image-based neural networks have solved similar but challenging time-dependent [8] or audio [9] problems. We test the capabilities for mapping tabular features image to build fast classifiers. One advantage of this hierarchical method




Figure 1. Nine attack types and one normal traffic dataset. We map the tabular features to grayscale thumbnails.

arises from the unique power of transfer learning to high accuracy, even when the underlying patterns prove difficult for humans to understand or classify. The dataset is available on Kaggle [10].

2. METHODS

The use of convolutional neural networks for network attack classification depends on first converting all tabular feature sets into thumbnail images. We, therefore, recast the UNSW-NB15 tabular set of features as scaled image thumbnails [11] to solve for 9 attack types. This version of

	1	2	3		4		5		6		7		8	
1	dur	spkts	kts dpkts		sbytes		dbytes		rate		sttl		dttl	
2	swin	stcpb	dtcpb	dwin			tcprtt		synack		ackdat		smean	
3	ct_dst_src_ltm	is_ftp_login	ct_ftp_cmd		ct_flw_http_	mthd	thd ct_src_ltm		ct_srv_dst		is_sm_ips_ports		s service	
4	service_smtp	service_snmp	service_ssh		service_ssl		protocol_3pc	: 1	protocol_a		n		protocol_aes-sp3-o	
5	protocol_cbt	protocol_cftp	protocol_ospf on protocol_sccopmce l protocol_swipe		protocol_co	mpaq	protocol_cphb		protocol_cpnx		protocol_crtp		protocol_crudp	
6	protocol_etherip	protocol_fc	protocol_fire		protocol_gg	0	protocol_gmtp		protocol_gre		protocol_hmp		protocol_i-nlsp	
7	protocol_il	protocol_ip	protocol_ipco	mp	protocol_ipcv		protocol_ipip		protocol_iplt		protocol_ipnip		protocol_ippc	
8	protocol_iso-ip	protocol_iso-tp4	protocol_kryp	tolan protocol_l2t		p	protocol_larp		protocol_leaf-1		protocol_leaf-2		protocol_merit-inp	
9	protocol_nsfnet-igp		protocol_ospf		protocol_pg	m	protocol_pim	n p	protocol_pipe		protocol_pn	ni	protocol_pri-enc	
10	protocol_sat-expak	protocol_sat-mon	protocol_scco	pmce	protocol_sc	05	protocol_sctp	p l	protocol_sdrp)	protocol_sec	ure-	protocol_sep	
11	protocol_stp	protocol_sun-nd		e	protocol_tcf		protocol_tcp		protocol_tlsp		protocol_tp+	-	protocol_trunk-1	
12	protocol_vrrp	protocol_wb-expa		non	protocol_ws	n	protocol_xne	-	protocol_xns-	idp	protocol_xtp		protocol_zero	
	pad	pad	pad		pad		pad		pad		pad		pad	
14	pad	pad	pad		pad		pad		pad		pad		pad	
15	pad	pad	pad		pad		pad		pad		pad		pad	
16	pad	pad	pad		pad		pad	1	pad		pad		pad	
	9	10	11		12		13		14		15		16	
1			sloss	dloss		sinp		dinp		siit		d	iit	
2			response_body_le				tate_ttl		st Itm	-		-	dst_sport_ltm	
3			service_ftp		_		ice_http		ice_irc		vice_pop3	_	ervice_radius	
4		_	protocol_aris		col_arp	-			otocol_bbn-rcc_pro				protocol_br-sat-mon	
5			protocol_ddx		col dgp		ocol egp	<u> </u>	ocol_bbn=ree	<u> </u>			rotocol encap	
6			protocol_ddx		col_dgp col_idpr-cm			r	ocol_eigrp	<u> </u>	tocol_igmp	- 1'-	rotocol_igp	
7		protocol_ipv6-fra					_		_	<u> </u>		-r-		
8	protocol_ipv6 protocol_mfe-nsp				col_nobile			-		-			rotocol_isis rotocol_netblt	
-			protocol_micp		_	· · · ·		r	ocol_mux	<u> </u>	tocol_narp	- 11-	-	
9			protocol_pup		col_pvp	-	protocol_qnx						protocol_rvd	
10		_	protocol_smp		col_snp		protocol_sprite-r						protocol_st2	
11	protocol_trunk-2		protocol_udp	protocol_unas state_FIN		protocol_uti		r					protocol_vmtp pad	
12			state_CON	_	FIN	state_INT								
13			pad	pad		pad		pad		pac	-		ad	
14			pad	pad		pad		pad		pad			ad	
15			pad	pad		pad		pad					pad	
16	pad	pad	pad	pad		pad		pad		pad		р	ad	

Figure 2. Layout template for one-hot-encoded images

the dataset renders the corresponding UNSW attack set as 256-pixel grayscale images (16 x16). We employ one-hot-encoding [12] for the categorical inputs and rescale all numerical inputs as grayscale pixel values (0-255) between the training set's minimum and maximum values. The baseline UNSW-NB15 dataset [1-4] yields 194 values and the images are right padded with all black (255) values for any unused pixels (62) identically for all attack labels. This padding assists deep learning approaches [13] which have a stride length in powers of 2. The column labels are also included in the train and test sets as tabular formats (comma-separated value files) to compare image-based classification methods to more statistical approaches like decision trees, random forest, and support vector machines. The expectation is that all the legacy algorithms of both deep learning and statistical machine learning may assist in the new task after mapped to images of feature sets. This approach shares many characteristics with the traditional MNIST dataset [14-20] and thus can build quickly on those findings for algorithmic comparisons. Several image-based problems to solve include simply binary classifiers for attack vs. normal traffic. Like MNIST digits [14], there are 10 categories shown (0=normal; 1-9 various attacks). As shown in Figure 2, the original 42 network features expand to 194 when one-hot-encoded [12]. This process converts all categorical data (services, protocols, and states) into individual columns with their presence marked by 1 and absence by 0. For instance, protocol_http becomes pixel value 255 at the appropriate grayscale image location (row=3, column = 13) if the attack used hypertext transfer protocol. Conversely, the same pixel maps to 0 if the protocol was not used. Each row of the UNSW thus renders 256 features (of which 194 follow directly from the tabular set).

We leave unchanged the train/test split of the original UNSW-NB15 dataset at a 1:2 ratio [1-4]. The detailed counts for each class are shown in Figure 3. It is worth noting that the UNSW-**NB15** dataset updates and statistically rebalances some of the KDD99 counts based on their analysis of duplicates and potential data leakage between training and test sites. The ratio of 1:2 for training and test presents a challenging amount of previously unseen data when an algorithm gets scored or deployed. In total, we created almost a quarter-million images as 256pixel thumbnails using ImageMagick [11]. The

Trai	ning	Family	Count	
		Analysis	677	
Attack	45332	Backdoor	583	
Normal	37000	DoS	4089	
		Exploits	11132 6062 18871	
	82332	Fuzzers		
Tes	ting	Generic		
		Normal	37000	
Attack	119341	Reconnaissance	3496	
Normal	56000	Shellcode	378	
	475244	Worms	44	
	175341	Grand Total	82332	

Figure 3 Training and testing count per attack family count

largest training class (normal traffic: 37,000) outnumbers the smallest attack class (worms: 44) by nearly 1000:1 as a ratio of cases.

To explore whether transfer learning from a convolutional neural network can identify network attacks, we tested the small (2 Mb) MobileNetV2 model [13] as pre-trained, then introduced both the binary and multiclass problems. The binary classifier determines whether a given image pattern represents normal or attack traffic. The multi-class problem identifies one of the 10 possible families (9 attacks in Figure 3 vs. normal). The multi-class example shares an analogous data setup to the traditional MNIST handwriting dataset [14] and thus may benefit from the various state-of-the-art approaches developed to handle those 10 classes. We solve both the binary and multi-class cases with a standard set of hyper-parameters (epochs:50, batch size:16, learning rate: 0.001). Slower learning rates disrupt the pre-trained layers of the neural network and preserve some of its beneficial weights for feature extraction in the images. We also explore the effects of smaller dataset size (<10,000 training examples vs. the full 250k) [22].

To explore the feature importance for detecting attacks, we applied a random forest algorithm (Figure 4) to the binary classifier [23]. The rank order for the top 14 contributors is shown using the Gini Index (or impurity) which effectively gauges the factors contributing to a decision split between normal and attack [23]. The highest contributors include 1) the Source to destination time to live value (sttl); 2) Number for

each state (dependent protocol, e.g. ACC, CLO, CON) according to a specific range of values for source/destination time to live (ct_state_ttl); and 3) Number of connections of the same source and the destination address in 100 connections according to the last time (ct_dst_src_ltm). Not shown in Figure 4 are the least important which somewhat surprisingly include most of the onehot-encoded protocol features that are more exotic than ordinary TCP (e.g. zero, XTP, XMN.IDP, WSN, etc.). In addition to providing a future path to reduce the intrusion detector's dimensionality, this feature importance rank defines what cannot be safely ignored in attack datasets like UNSW-NB15 [1-4].

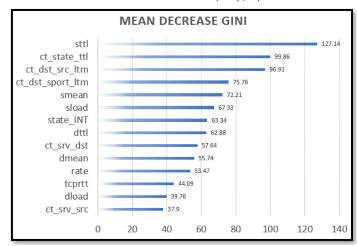


Figure 4 Feature information (GINI) Contribution to Attack Detection

As shown in Figures 4-6, the results for transfer learning with a deep convolutional neural network (MobileNetV2 [13]) demonstrate that the image-based binary classifier achieves greater than 97% accuracy in identifying whether an attack occurs (Figure 5).

Family	Accuracy	Test		
Normal	98%	500		
Attack	97%	542		

Figure 5 Binary classifier results

In Figure 6, the specific identification of an attack family averages 54%

accuracy between the 10 classes, with large deviations between the best (normal and generic traffic: 96+%) and the worst (worms and analysis <19%). Figure 6 shows the error matrix of which attack images confuse the neural network (worms misclassed as exploits). It is worth noting that the majority class (normal) loses no performance as more attack classes get added from the binary to the multi-classification example.

Family	Accuracy	Test	Accuracy	Test	Family	Accuracy	Test	Accuracy	Test
Analysis	19%	102	21%	39	Generic	96%	226		0
Backdoor	69%	88	44%	41	Normal	98%	473	67%	36
DoS	34%	161	54%	41	Reconn	63%	176	5%	44
Exploits	66%	264	44%	50	Shellcode	21%	57	79%	42
Fuzzers	70%	204	82%	39	Worms	0%	7	14%	7

Figure 6 Multi-class results

One contribution to this variance is the relative sparsity of UNSW-NB15 examples for the lower performing classes. To test this hypothesis, we performed the same experiment on a smaller subset (<4000) of images with a hold-out test and validation set that represents 20% of the training set (as

opposed to 200% in the original UNSW-NB15 split). By better balancing, the dataset, undetectable worms, and other lesser represented classes could be detected in Figure 6 (second column). Mapping attacks to images shows the dependence of accuracy on both class size and imbalance [23].

One interesting outcome of using these imagebased detection maps is their portability to small hardware appliances. The small MobileNetV2 architecture [13] is tailored to run on edge devices [24], such as mobile phones. Simple network detectors thus render a complex matrix of packet features into a rapid classifier capable of running in near real-time imagery (e.g. 30 frames -or attacks- per second). The reduction of the model to use tflite (Tensorflow) as a set of stored weights represents a standard model [25] for deploying deep learning to edge devices.

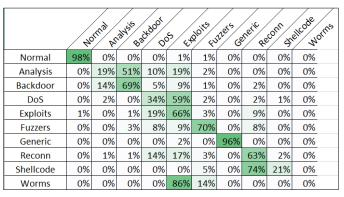


Figure 7. Confusion matrix by class

4. DISCUSSION AND CONCLUSIONS

The results demonstrate a viable path of converting tabular feature data to image thumbnails, then applying convolutional neural networks to classify attack families. One potential shortcoming in our approach is any dependencies on the parametric ordering in the table format. For instance, CNNs tend to highlight close neighbors as being related in the image [26], yet there is no obvious relationship in the generated images between protocols, services, or states that justify making them into a particular attack fingerprint. One could address this flaw quantitatively by shuffling the order and determining the change of accuracy (if any). Future work should compare alternative statistical methods borrowed from the extensive machine learning literature devoted to the MNIST (and its derivative [14-21]) dataset of handwriting recognition. One can anticipate that like MNIST solutions, there exist high accuracy decision trees (like extreme gradient boosted trees – XGBoost [27]) that generate both accuracy and inference speeds comparable to the deep learning approach here. Further work could also use the image dataset [28] to design new attacks (and

defenses) based on the techniques of generative adversarial networks (GANs [28]). The dataset is available on Kaggle [10].

ACKNOWLEDGMENTS

The author would like to thank the PeopleTec Technical Fellows program for encouragement and project assistance.

REFERENCES

- [1] Moustafa, Nour, and Jill Slay. "UNSW-NB15: a comprehensive data set for network intrusion detection systems (UNSW-NB15 network data set)." Military Communications and Information Systems Conference (MilCIS), 2015. IEEE, 2015. See online https://www.unsw.adfa.edu.au/unsw-canberra-cyber/cybersecurity/ADFA-NB15-Datasets/
- [2] Moustafa, Nour, and Jill Slay. "The evaluation of Network Anomaly Detection Systems: Statistical analysis of the UNSW-NB15 dataset and the comparison with the KDD99 dataset." Information Security Journal: A Global Perspective (2016): 1-14.
- [3] Moustafa, Nour, et al. . "Novel geometric area analysis technique for anomaly detection using trapezoidal area estimation on large-scale networks." IEEE Transactions on Big Data (2017).
- [4] Moustafa, Nour, et al. "Big data analytics for intrusion detection system: statistical decisionmaking using finite Dirichlet mixture models." Data Analytics and Decision Support for Cybersecurity. Springer, Cham, 2017. 127-156.
- [5] Özgür, Atilla, and Hamit Erdem. "A review of KDD99 dataset usage in intrusion detection and machine learning between 2010 and 2015." PeerJ Preprints 4 (2016): e1954v1.
- [6] Olusola, A. A., Oladele, A. S., & Abosede, D. O. (2010, October). Analysis of KDD'99 intrusion detection dataset for selection of relevance features. In Proceedings of the world congress on engineering and computer science (Vol. 1, pp. 20-22). WCECS.
- [7] Meena, Gaurav, and Ravi Raj Choudhary. "A review paper on IDS classification using KDD 99 and NSL KDD dataset in WEKA." In 2017 International Conference on Computer, Communications and Electronics (Comptelix), pp. 553-558. IEEE, 2017.
- [8] Hatami, Nima, Yann Gavet, and Johan Debayle. "Classification of time-series images using deep convolutional neural networks." In Tenth international conference on machine vision (ICMV 2017), vol. 10696, p. 106960Y. International Society for Optics and Photonics, 2018.
- [9] Hershey, Shawn, Sourish Chaudhuri, Daniel PW Ellis, Jort F. Gemmeke, Aren Jansen, R. Channing Moore, Manoj Plakal et al. "CNN architectures for large-scale audio classification." In 2017 IEEE international conference on acoustics, speech and signal processing (ICASSP), pp. 131-135. IEEE, 2017.
- [10] Noever, David "Intrusion Detection as an Image Classifier", Kaggle.com, (2021), https://www.kaggle.com/datamunge/intrusion-detection-as-an-image-classifier
- [11] Salehi, Sohail. *ImageMagick Tricks*. Packt publishing ltd, 2006.
- [12] Zhang, Weinan, Tianming Du, and Jun Wang. "Deep learning over multi-field categorical data." In European conference on information retrieval, pp. 45-57. Springer, Cham, 2016.
- [13] Sandler, Mark, Andrew Howard, Menglong Zhu, Andrey Zhmoginov, and Liang-Chieh Chen. "Mobilenetv2: Inverted residuals and linear bottlenecks." In *Proceedings of the IEEE conference* on computer vision and pattern recognition, pp. 4510-4520. 2018.

- [14] LeCun, Yann, Corinna Cortes, and C. J. Burges. "MNIST handwritten digit database." (2010): 18. http://yann.lecun.com/exdb/mnist/ and Y. LeCun, L. Bottou, Y. Bengio, and P. Haffner. "Gradient-based learning applied to document recognition." *Proceedings of the IEEE*, 86(11):2278-2324, November 1998
- [15] Cohen, Gregory, Saeed Afshar, Jonathan Tapson, and Andre Van Schaik. "EMNIST: Extending MNIST to handwritten letters." In 2017 International Joint Conference on Neural Networks (IJCNN), pp. 2921-2926. IEEE, 2017.
- [16] Chen, Li, Song Wang, Wei Fan, Jun Sun, and Satoshi Naoi. "Beyond human recognition: A CNN-based framework for handwritten character recognition." In 2015 3rd IAPR Asian Conference on Pattern Recognition (ACPR), pp. 695-699. IEEE, 2015.
- [17] Image Classification on MNIST, (accessed 01/2021), <u>https://paperswithcode.com/sota/image-classification-on-mnist</u>
- [18] Grim, Jiri, and Petr Somol. "A Statistical Review of the MNIST Benchmark Data Problem." http://library.utia.cas.cz/separaty/2018/RO/grim-0497831.pdf
- [19] Preda, Gabriel, Chinese MNIST: Chinese Numbers Handwritten Characters Images, (accessed 01/2021) <u>https://www.kaggle.com/gpreda/chinese-mnist</u>
- [20] CoMNIST: Cyrillic-oriented MNIST, A Dataset of Latin and Cyrillic Letters, (accessed 01/2021) https://www.kaggle.com/gregvial/comnist
- [21] Prabhu, Vinay Uday. "Kannada-MNIST: A new handwritten digits dataset for the Kannada language." *arXiv preprint arXiv:1908.01242* (2019). https://www.kaggle.com/higgstachyon/kannada-mnist
- [22] Warden, P. "How many images do you need to train a neural network?" (2017). https://petewarden.com/2017/12/14/how-many-images-do-you-need-to-train-a-neural-network/
- [23] Han, Hong, Xiaoling Guo, and Hua Yu. "Variable selection using mean decrease accuracy and mean decrease gini based on random forest." In 2016 7th ieee international conference on software engineering and service science (icsess), pp. 219-224. IEEE, 2016.
- [24] Lee, Juhyun, Nikolay Chirkov, Ekaterina Ignasheva, Yury Pisarchyk, Mogan Shieh, Fabio Riccardi, Raman Sarokin, Andrei Kulik, and Matthias Grundmann. "On-Device Augmented Reality with Mobile GPUs."
- [25] Shah, Vishal, and Neha Sajnani. "Multi-Class Image Classification using CNN and Tflite." International Journal of Research in Engineering, Science and Management 3, no. 11 (2020): 65-68.
- [26] Liu, Li, Jie Chen, Paul Fieguth, Guoying Zhao, Rama Chellappa, and Matti Pietikäinen. "From BoW to CNN: Two decades of texture representation for texture classification." International Journal of Computer Vision 127, no. 1 (2019): 74-109.
- [27] Chen, Tianqi, and Carlos Guestrin. "Xgboost: A scalable tree boosting system." In Proceedings of the 22nd acm sigkdd international conference on knowledge discovery and data mining, pp. 785-794. 2016.
- [28] Shorten, Connor, and Taghi M. Khoshgoftaar. "A survey on image data augmentation for deep learning." Journal of Big Data 6, no. 1 (2019): 1-48.
- [29] Samangouei, Pouya, Maya Kabkab, and Rama Chellappa. "Defense-gan: Protecting classifiers against adversarial attacks using generative models." arXiv preprint arXiv:1805.06605 (2018).