

Symmetry meets AI

Gabriela Barenboim^a, Johannes Hirn^a, and Verónica Sanz^{a,b}

^a*Instituto de Física Corpuscular (IFIC), Universidad de Valencia-CSIC, E-46980, Valencia, Spain and*

^b*Department of Physics and Astronomy, University of Sussex, Brighton BN1 9QH, UK*

We explore whether Neural Networks (NNs) can *discover* the presence of symmetries as they learn to perform a task. For this, we train hundreds of NNs on a *decoy task* based on well-controlled Physics templates, where no information on symmetry is provided. We use the output from the last hidden layer of all these NNs, projected to fewer dimensions, as the input for a symmetry classification task, and show that information on symmetry had indeed been identified by the original NN without guidance. As an interdisciplinary application of this procedure, we identify the presence and level of symmetry in artistic paintings from different styles such as those of Picasso, Pollock and Van Gogh.

I. INTRODUCTION

Symmetries are central to the underlying structure of Nature. The discovery of a symmetry signifies the existence of a fundamental principle and manifests itself in the form of physical laws and selection rules. Indeed, all known fundamental laws of Physics can be derived from an axiom of invariance under a transformation. This is exemplified in Galilean relativity, Maxwell's equations for electromagnetism, Einstein's special and general relativity as well as the gauge theories of the fundamental forces in Particle Physics.

On a more pragmatic note, symmetries have lots of applications, such as those in crystallography or the simplifications they confer to the study of a problem: a symmetry is an organizing structure underlying the information at hand. Discovering such a pattern thus leads to a deeper understanding, as in the simple case of a Rohrschach test: noticing the reflection symmetry of an inkblot helps a child guess how the drawings were made, i.e. by folding a blotted paper onto itself.

This understanding allows for simplifications in the way we handle the data and, at a deeper level, can indicate the presence of a higher-level principle. This connection between symmetry and simplicity *or even elegance* appears frequently in Theoretical Physics.

In Art, symmetry is also often linked to the concept of elegance. This is not to say that symmetric artworks are more beautiful, as it is known that most humans prefer faces, musical pieces, paintings and photographs where the symmetry is not exact, but slightly imperfect or broken [1]. In Physics as well, deviations around a symmetric situations are often considered as a useful approximation technique, since perfect symmetries are seldom found in Nature.

A Physics example of the the discovery of a symmetry is given by the motion of the planet Mars. Before his death in 1601, the astronomer Tycho Brahe had gathered the most accurate records of its position in the night sky. Within these data was an underlying structure that took many years for Johannes Kepler to tease out in the

shape of ellipses ¹. From this simpler representation of the data, Isaac Newton was able to deduce the laws of gravity, which exhibit a central symmetry, no doubt a simpler, deeper and thus more general description of the motion of celestial bodies than the original collection of observations. Fast-forwarding many years, we now understand that Newton's laws can be obtained from imposing a symmetry on an abstract object called the Action.

Our idea in this paper is to lay the foundations for an automated, or artificial intelligence (AI), version of the Kepler intermediate step between Brahe and Newton.

A functional task-oriented implementation of the general concept of AI is called Machine Learning (ML). It involves algorithms that give general prescriptions for computers to progressively approximate (or learn) the appropriate rules to reproduce specific observations. This is in contrast with traditional programs, which lack the level of *expressivity* needed here.

Currently, Science in general and Physics in particular are undergoing a revolution of sorts [2], as the ML methods that have been employed in experimental fields with large datasets are applied to more formal areas and even for symbolic mathematics [3].

ML is indeed particularly good at pattern recognition, and we thus ask the question: as these methods are used to extract information from the data, can they also detect the presence of symmetries in the data they are exposed to? And if they can, do they do so automatically, i.e. do they naturally organize the information according to symmetry patterns?

In this paper we walk the first steps to answer the above questions. Beyond our curiosity and our desire to understand not only the laws of nature but the way ML proceeds, we apply our method to study a deep connection between Physics and Art.

After training algorithms on a Physics-based set-up in Sec. II, we apply them to artworks in Sec. III and

¹ In this example, there are small perturbations to the heliocentric potential acting on Mars, due to the presence of other planets: the symmetry is realized only approximately in Nature.

evaluate their level of symmetry. Many extensions and applications of this work could be pursued and in Sec. IV we will discuss some ideas in this direction.

II. THE PHYSICS TEMPLATE

To train an algorithm that learns about symmetries we need a template to describe them. Physics is an excellent starting point, as the use of symmetries is well understood. We also need to design a situation where the condition of symmetry is clear and controllable, and one can generate many examples with specific symmetries, or lack thereof.

Among the physical situations we could choose from, Mechanics offers a perfect ground for dataset generation. When computing trajectories of objects like stars, rockets or billiard balls, the understanding of symmetry properties of the potential they experience is important to simplify the equations of motion.

The method we will describe is split in two parts, a *Decoy Task* and the training of a *CNN Classification Task*.

II.1. The decoy classification: binary classification of points

The flow of the first task, which we call *decoy*, is schematically shown in Fig. 1. Along the text we will explain each of the steps in the Decoy Task and refer back to this figure.

This task starts by defining potentials with known symmetry properties. For simplicity, we will consider two-dimensional (2D) potentials, $V(x, y)$, as shown in the first step of Fig. 1. We then plot regions in (x, y) with equal values of the potential at given intervals for V . The result is shown in the second step in Fig. 1 where we have chosen 5 equipotentials, which result in 5 contours or more. The image of equipotential lines could be simply viewed as altitude contours drawn on a map, albeit a pixelated map of 256 pixels on each side, and serves as a pictorial representation of the symmetry in $V(x, y)$. For example, for the case $V(x, y) = x^2 + y^2$, the value of the potential is the same as we transform any point (x, y) into a new point (x', y') using a rotation matrix of arbitrary angle θ . Intuitively, it is clear that this image will remain the same as we fix the centre and rotate around it.

Apart from rotation symmetry, denoted by $O(2)$, we will also consider other types of 2D symmetries: reflections (Z_2), translations (T) and discrete translations (T_n). Examples of these situations are shown in the first two rows in Fig. 2.

To learn to identify symmetries requires to learn to identify situations where *no* symmetry is present. We will denote this situation by \emptyset , and show an example in the last row of Fig. 2.

PART I: DECOY TASK

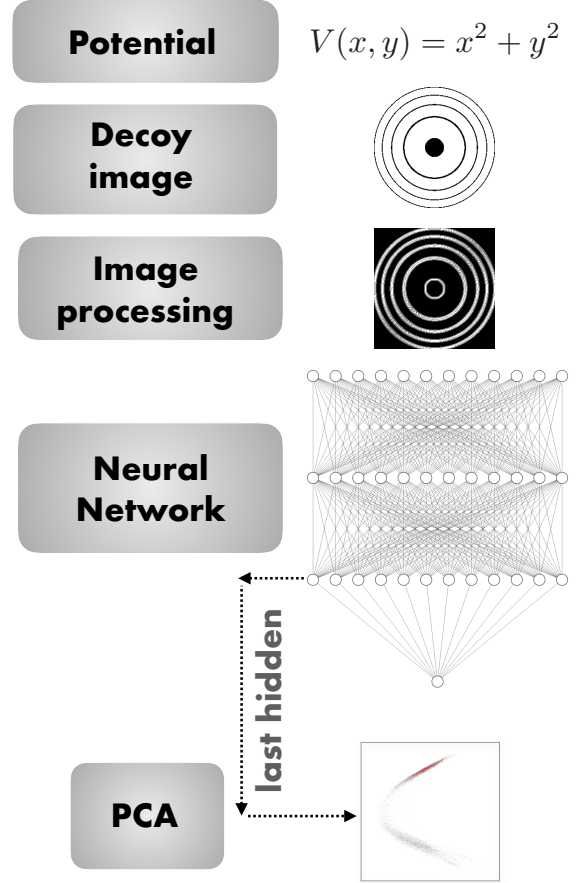


FIG. 1. *Part I Decoy Task*. Schematic view of the main steps of this task: 1.) potential definition, 2.) representation of the equipotential lines (decoy image), 3.) image processing to be fed into 4.) a fully-connected neural network and finally, 5.) extraction of the output of the last hidden layer to perform Principal Component Analysis (PCA).

These image of contour lines are then pre-processed before feeding them into a fully-connected neural network (FCNN). The pre-processing is as follows: we first search for edges using a Canny detector [4]. We then repeatedly perform morphological erosions and dilations [5] until we obtain a stable skeleton which we depict in white. This is the first class in our binary classification problem. We define the second class as the eroded version of the background (shown in black). The last erosion step is designed to create a gap of a few pixels across (depicted in gray) between the two classes, separating them by a no-man's land belonging to neither class. This gives a bit of wiggle room for the FCNN to flip its prediction from one class to the other, making its training easier and less dependent on details of the processing. We then randomly select up to 10,000 pixels per class, making sure that the two classes are balanced. We then train hundreds of FC-




FIG. 2. From left to right and top to bottom: Examples of potentials with symmetries ($O(2)$, Z_2 , T , T_n , \emptyset).

NNs, each on its own binary classification problem.

This is in a sense a decoy task where we do not look for a symmetry pattern, but just a binary classification of points in a space of a given dimensions. This part is similar to Ref. [6], where they also train an FCNN on a task until it has learned it reliably, and then extract the higher-level features that it has learned. In our case, we do not set up a multi-class problem where each class is defined by a different equipotential, as this would not easily apply to Art or any other system where there was no equivalent of equipotential lines.

What we want to find out is whether the FCNN, at some level, organizes the information according to possible symmetries that may be present in the original potential. To study this, the binary classification problems we give our FCNNs are themselves designed to belong to one of 5 symmetry classes: invariant according to reflection, discrete translation, continuous translation, continuous rotation, or problems without a known symmetry. Note that at this stage we do not provide these labels to the FCNN.

We build an FCNN with 20 layers of 200 neurons each, and train it to classify the points according to whether they belong to the contours or to the background.

At this point, it is important to remember that we are not teaching a CNN to recognize shapes in a full image,

but training an FCNN on individual pixels to be classified in either of two classes: only after we complete an epoch have all the selected pixels been seen by the FCNN.

We use `fastai`'s [7] one-cycle policy [8] for 300 epochs, at which point the FCNN has typically reached an accuracy of 99.9%. Note that we are not concerned with training error vs. validation or test error, as we have not introduced noise, and we are not looking for the FCNN to generalize in order to perform inference on similar binary classification problems.

II.2. The actual classification of PCAs according to symmetries

We then turn to the actual problem of identifying which symmetry class the initial task belonged to. We designed a procedure pictorially described in Fig. 3².

To achieve this, we extract the output of the penultimate layer of the FCNN where we expect the FCNN to have organized the data in the most synthetic form. We project the output of the 200 neurons in this layer onto two dimensions according to the most relevant combinations as given by Principal Component Analysis (PCA). In practice, we select the first two components, so that we end with a 2D result for each FCNN, i.e. an image, that we can in turn feed to a convolution neural network (CNN). We then discretize this image to 224×224 pixels, encoding the two classes as different colors and the number of points in each bin/pixel as the intensity of that color.

We repeat this task hundreds of times, each time training a new FCNN on a new 2D function, with some functions being designed to be symmetric under reflection, continuous rotations, continuous translation and discrete translations.

Inspecting the resulting PCAs (see Fig. 3), one would be hard pressed to see any difference between PCAs from problems of different symmetry classes. Actually, to the untrained eye, there seems to be just as much variability between PCAs from the same symmetry class, or even PCAs from different training runs of the same FCNN architecture on the exact same 2D potential, as there is between PCAs corresponding to problems with different symmetry classes. The origin of this variability can be traced back to the stochastic nature of training the FCNN, which means that no two PCAs are the same, even for the exact same potential.

Hoping that a CNN would perform better than our eye at distinguishing between PCAs coming from FCNNs trained on different symmetry classes, we then turn to Part 2 of our workflow, which is to train a single CNN to classify hundreds of PCAs. If the CNN succeeds, it

² Note that this second part of our procedure is very different from the proposal laid out in Ref. [6].

PART II: CNN CLASSIFICATION

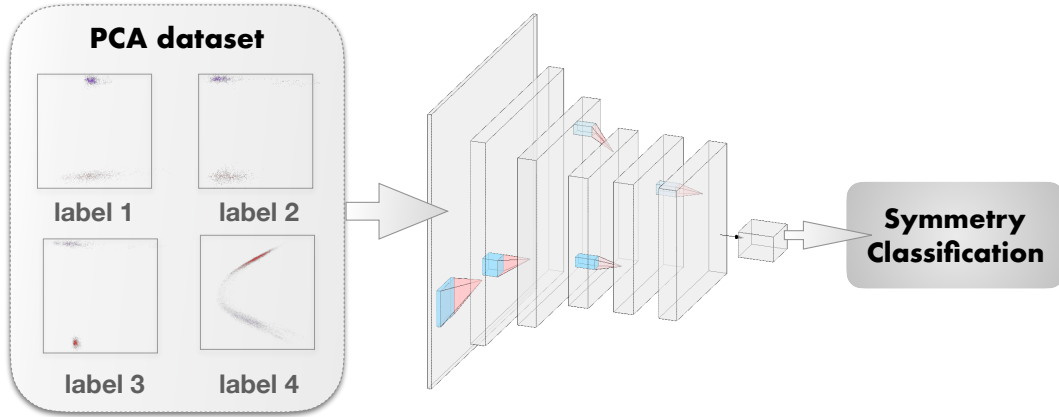


FIG. 3. *Part II: CNN Classification.* The PCAs collected in Part I and labelled are used to train an algorithm to classify symmetries.

means that there is a common pattern in the various PCAs produced by FCNNs trained on different decoy tasks belonging to the same symmetry class. We would therefore conclude that the FCNNs have encoded some information about the symmetry class of the problem it has been learning.

For this image classification tasks, we actually perform transfer learning using the `fastai` package [7]. From a training sample of 1240 PCAs, and using ResNet18 [9], we achieve a validation error of 27% on the 5-class problem and 5-20% for the non-symmetry versus one symmetry binary problem.

We checked how our results were affected by varying the hyperparameters of the FCNN, in particular as they allow a more precise or looser fit (overfitting is not a real concern here, as we have not introduced noise in the binary classification problem, and are not looking for the FCNNs to generalize). The most obvious issue is when the FCNNs do not perform well at their binary classification task, the CNN then has a hard time reaching a good accuracy. To solve this, it is enough to increase the number of layers, units per layer or training epochs (after performing the usual adjustments of batch size and learning rate).

Perhaps less obvious is the fact that it is counterproductive to train the FCNNs until they learn their task perfectly: for instance, we have tried using the same architecture of 20 layers of 200 units, but in one case let all FCNNs train until they reached an average error rate below $1/10000$, i.e. so small that most of them did not make a single mistake in their binary classification task (involving several thousands of points). The CNN trained on the resulting PCAs does not manage to reach the same accuracy, presumably because the FCNN has learned every single detail of the potential instead of relying on simplifying assumptions such as the symmetry.

III. APPLICATION TO ART

Since the very beginning of times, symmetry has been studied not only by scientists but also by artists. Most people are familiar with the broader concept of symmetry. The notions of beauty, proportion, or harmony immediately cross our minds when talking about symmetry, abstract or concrete.

The Merriam Webster Dictionary in its first entry for the term symmetry says: *beauty of form arising from balanced proportions* while the Cambridge dictionary states that symmetry is *the quality of having parts that match each other, especially in a way that is attractive, or similarity of shape or contents*.

Symmetry has been the guiding principle to construct the Physics theories that describe Nature. Even before we developed our first Physics theory, ancient Greeks were captivated by the symmetries of the world around them and believed that these would be reproduced in the underlying principles of Nature itself.

The concept of symmetry is also ubiquitous in the artistic world. The question therefore is whether a concept that crosses scientific and artistic boundaries can be analyzed in the same way by a "blind" observer. Is this rather strict scientific concept correlated with a visual narrative, and does it play a relevant role to the larger appreciation of beauty?

As mentioned in Sec. II, instead of considering a multiclass problem as in Ref. [6], we trained our FCNNs on a binary class for simplicity. This simplicity also allows us to apply the same binary classification problem to other functions of 2D, like paintings or other physical problems. The guiding idea behind our pre-processing is to approximate the main shapes of the painting as one would do in a felt-tip sketch attempting to convey a few lines of the painting. For this, we first transform the paintings into

grayscale images of 256×256 pixels.

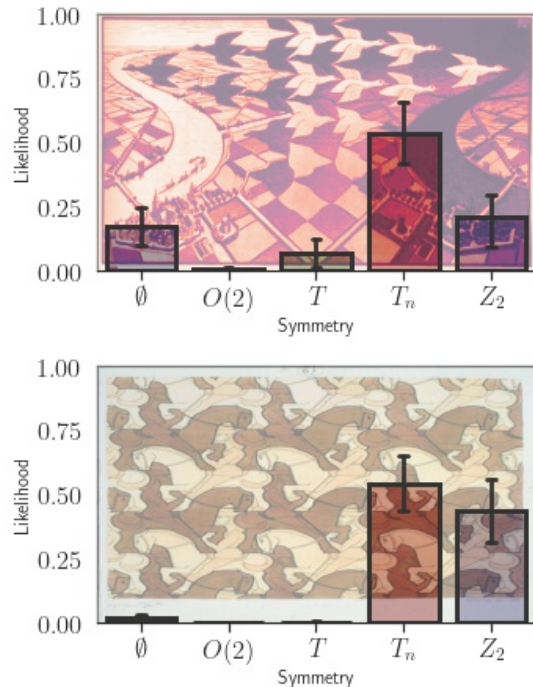


FIG. 4. Escher works *Night and day* and *Horseman*. The algorithm's symmetry scores are overlaid on top.

As also explained in Sec. II, we then use a Canny edge detector to pick up these contours, and then simplify them using successive erosions and dilations until we get a stable skeleton. We then have two classes, namely the contours and their complement: the background. To simplify the problem, we separate the two classes by introducing a no-man's land where they join (a gap of a few pixels belonging to neither class). We do this by performing one morphological erosion on the background.

We move to show various examples of outcomes of the algorithm of symmetry classification on works of Art using the 5-class results. These are illustrative examples of different behaviour, and we have examined a large number of known artistic works, checking that the outcomes are consistent with the approximate symmetries one would expect to find.

We start by analysing the predictions of the algorithm on the drawings of Escher, an artist known for his use of approximate symmetry and optical illusions. In Fig. 4 we depict two drawings, *Night and Day* and *Horses*. We then overlay the AI predictions for each symmetry on top. For each symmetry option (none \emptyset , rotation $O(2)$, continuous translation T , discrete translation T_n and reflection Z_2) we plot the average likelihood from running the algorithm many times, and include the range of 68% confidence level using non-parametric bootstrap.

Both drawings are classified as having discrete translation symmetry and some level of reflection invariance, which they clearly possess. This shows that the algorithm

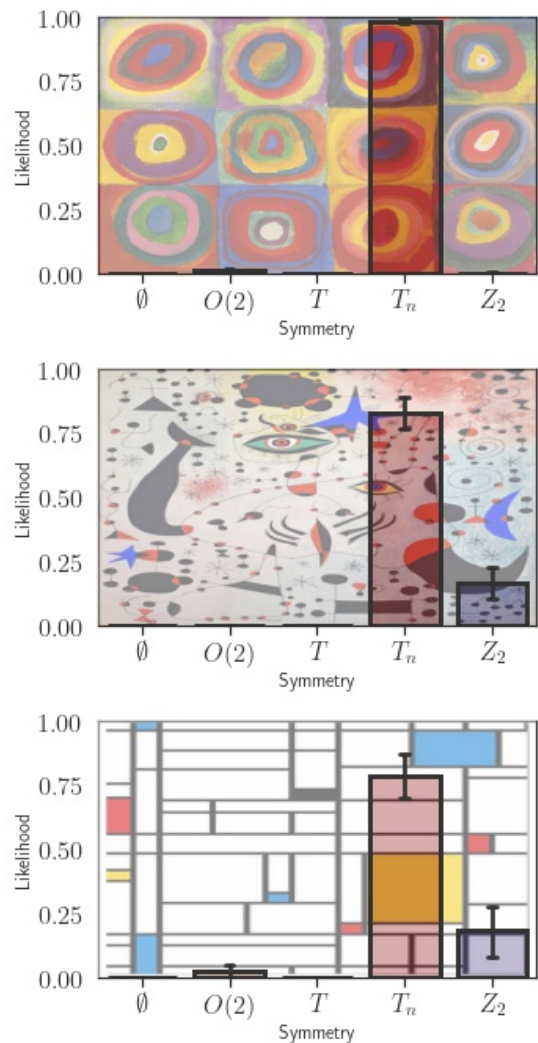


FIG. 5. Examples of discrete translation symmetry across artists and schools.

has been able to generalize from the Physics potentials it has been trained on to other, more complex, situations without exact symmetries.

Escher drawings are complex and playful, but some of the appeal of artistic works may lie in the repetition of a simple pattern. Examples of such situation are shown in Fig. 5, where works by Kandinsky, Miró and Mondrian reveal the same dominance of discrete translation invariance.

Across paintings from the same author and period, one can observe differences in the level of symmetry they contain. This is exemplified by Van Gogh's paintings in the upper panel of Fig. 6 and by Picasso's cubist paintings shown in the lower panel in Fig. 6.

In the first painting of Van Gogh, *Wheat Field with Cypresses*, discrete translation is identified, bearing to the painter's repetitive strokes to depict the sky, clouds and ground. Some level of reflection symmetry is also identified, due to the similarity of the ground and foreground

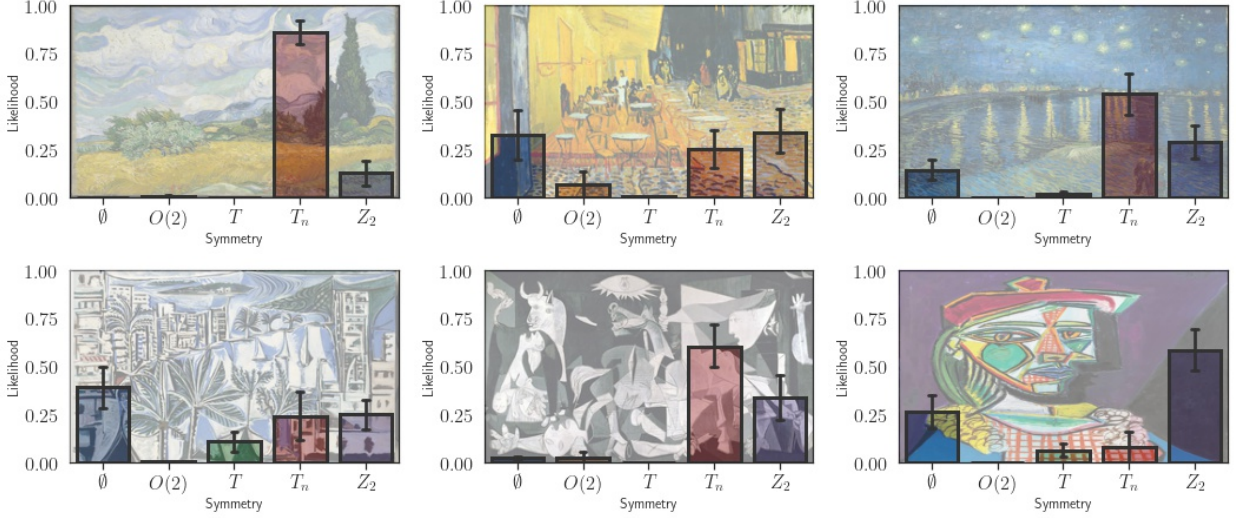


FIG. 6. Upper panel Works by Van Gogh: *Wheat Field with Cypresses*, *Café Terrace at Night*, *Starry Night Over the Rhône*. Lower panel Works by Picasso: *The bay of Cannes*, *Guernica* and *Lover in a beret*. The algorithm's symmetry scores are overlaid on top.

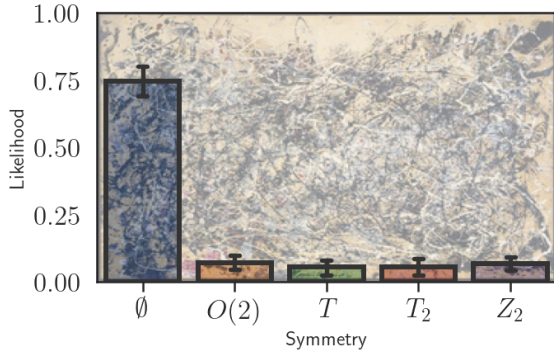


FIG. 7. Work by Pollock *Number 1, 1948* and the algorithm output.

overall shapes.

On the second painting in Fig. 6, *Café Terrace at Night*, the same discrete translation symmetry is found due to the repetition of elements like tables, now competing with the approximate reflection symmetry clearly present in the painting with the lines of café tables.

The third Van Gogh painting is *Starry Night Over the Rhône*, which exhibits a good amount of reflection and discrete translation symmetry, due to the repetitive patterns of stars and water reflections.

A similar discussion can be drawn from the works by Picasso, where many similar elements, placed at more or less similar distances, would generate an approximate discrete translation invariance. Opposed and similar elements within the painting lead to reflection symmetry, and one can observe that this occurs to a larger amount in the woman's face than in the other two due to the duplication of elements in a human face, even when de-

picted by a cubist.

So far we have seen examples of artistic works with some degree of symmetry. But artistic manifestations are very diverse, including in the aspect we are analyzing. A clear example of this diversity can be found in a successful artist whose trademark was precisely the lack of symmetry, Jackson Pollock. The algorithm does indeed find in paintings from his *drip period* a dominant non-symmetric result, see Fig. 7, with a negligible amount of all the symmetries.

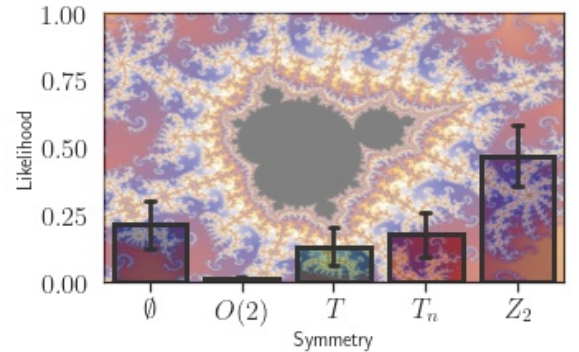


FIG. 8. Representation of a Mandelbrot set and the algorithm output.

We would like to finish this section on Art applications with a different type of artistic expression, not human-made. Nature can also create beautiful patterns from complex phenomena, and a well-known display of this *creativity* are fractal images. In Fig. 8 we show a representation of the Mandelbrot set and the output of our algorithm. Despite the intricacies of the image, the algorithm is able to recognize the symmetries a human ob-

server would have identified: discrete translation symmetry due to the repetition of patterns, and invariance under reflection along the axis cutting through the black shape.

IV. CONCLUSIONS AND OUTLOOK

Both artists and scientists are human beings trying to decipher the world surrounding them. The skills they develop and the tools they use are different, as different as the audiences they target. But the goals are basically the same: they are both dealing with complexity using the tools at hand, as we all are.

Scientists flourish through sophisticated mathematical theories and perform even more sophisticated experiments trying to break into Nature’s hidden secrets. Artists get their messages across going through periods that reflect their vision. The notion of symmetry unifies both worlds, and perhaps a tool to detect symmetry can shed light on both worlds as well.

In this paper we have developed a tool to identify symmetries in 2D representations using Artificial Intelligence methods based on Physics and applied to Art. This work should be understood as a step towards exploring how AI learns about hidden structures, and how this level of abstraction can be put to use.

There are clearly a lot of avenues to explore, and we have just scratched the surface of a field with unprecedented potential: ML techniques can be used not only to learn, but can also teach us what we are missing from our own observations.

To continue exploring, further and more sophisticated algorithms are needed (and are in progress). Towards this end the use of Generative AI techniques [10], with its capacity to learn the deeper *rules of the game*, is showing great potential. Among these tools, Variational Auto-Encoders [11], are specially promising, as well as the generalisation to higher-dimensional representations. Moreover, time-series or issues of self-similarity, as in fractals,

could also be handled following similar ideas.

Focusing on Art, one could ask whether the different stages through which an artist evolves can be related to the hidden symmetries in their work, or whether schools and symmetries show any correlation. The ability of AI to discover underlying patterns is likely not restricted to the concept of symmetry and one could pose more advanced questions such as: could an AI learn to identify schools and individual artists’ works? Or, could an AI predict the price of a painting?

Turning our attention back to Science and in particular to Particle Physics, one could ask: given the data in Gargamelle [12], the historical heavy liquid bubble chamber detector at CERN, would an AI have discovered the Standard Model, arguably the most successful theory ever? Or even, are we sure the Standard Model is the only possibility? Could a symmetry-trained-CNN analysis reveal something else?

Finally, Art and Physics are not the only areas where a symmetry analysis could lead to new insights. Revealing hidden symmetries in datasets would allow us to understand the system more deeply and perform data augmentation. For example, an analysis of traffic patterns in a city could unveil an approximate symmetry, allowing to model this behaviour creating a better *digital twin* and to apply it to other cities.

ACKNOWLEDGMENTS

We thank Sven Krippendorf and Jose Angel Oteo for discussions. GB acknowledges support from the MEC and FEDER (EC) grant FPA2017-845438 and the Generalitat Valenciana under grant PROMETEOII/2017/033. VS acknowledges support from the UK Science and Technology Facilities Council ST/L000504/1. This project has received funding /support from the European Union’s Horizon 2020 research and innovation programme under the Marie Skłodowska-Curie grant agreement 860881-HIDDeN.

-
- [1] P. Locher and C. Nodine. “The perceptual value of symmetry” In *Symmetry* 2, pp. 475-484. Pergamon, 1989.
 - I.C. McManus. “Symmetry and asymmetry in aesthetics and the arts.” *European Review* 13, no. S2 (2005): 157.
 - [2] G. Carleo, I. Cirac, K. Cranmer, L. Daudet, M. Schuld, N. Tishby, L. Vogt-Maranto and L. Zdeborová, “Machine learning and the physical sciences,” *Rev. Mod. Phys.* **91** (2019) no.4, 045002 doi:10.1103/RevModPhys.91.045002 [arXiv:1903.10563 [physics.comp-ph]].
 - [3] S. M. Udrescu and M. Tegmark, “AI Feynman: a Physics-Inspired Method for Symbolic Regression,” *Sci. Adv.* **6** (2020) no.16, eaay2631 doi:10.1126/sciadv.aay2631 [arXiv:1905.11481 [physics.comp-ph]].
 - [4] Canny, J., “A Computational Approach To Edge Detection,” *IEEE Transactions on Pattern Analysis and Machine Intelligence*, 8(6):679–698, 1986.
 - [5] R. M. Haralick, S. R. Sternberg and X. Zhuang, “Image Analysis Using Mathematical Morphology,” in *IEEE Transactions on Pattern Analysis and Machine Intelligence*, vol. PAMI-9, no. 4, pp. 532-550, July 1987, doi: 10.1109/TPAMI.1987.4767941.
 - [6] S. Krippendorf and M. Syvaeri, “Detecting Symmetries with Neural Networks,” [arXiv:2003.13679 [physics.comp-ph]].
 - [7] See the tool’s webpage at <https://www.fast.ai/>
 - [8] L. N. Smith. “A disciplined approach to neural network hyper-parameters: Part 1–learning rate, batch

- size, momentum, and weight decay.” arXiv preprint arXiv:1803.09820 (2018).
- [9] He, Kaiming, Xiangyu Zhang, Shaoqing Ren, and Jian Sun. “Deep residual learning for image recognition,” Proceedings of the IEEE conference on computer vision and pattern recognition, pp. 770-778. 2016.
- [10] Goodfellow, Ian J., Jean Pouget-Abadie, Mehdi Mirza, Bing Xu, David Warde-Farley, Sherjil Ozair, Aaron Courville, and Yoshua Bengio. ”Generative adversarial networks.” arXiv preprint arXiv:1406.2661 (2014).
- [11] Kingma, D. P. and Welling, M. “ An Introduction to Variational Autoencoders,” Foundations and Trends in Machine Learning: Vol. 12 (2019): No. 4, pp 307-392; doi:10.1561/22000000056
- [12] F. J. Hasert *et al.* [Gargamelle Collaboration], Phys. Lett. B **46** (1973), 121-124 doi:10.1016/0370-2693(73)90494-2, Phys. Lett. B **46** (1973), 138-140 doi:10.1016/0370-2693(73)90499-1