Inverse Reinforcement Learning of Autonomous Behaviors Encoded as Weighted Finite Automata

Tianyu Wang

Nikolay Atanasov

Abstract—This paper presents a method for learning logical task specifications and cost functions from demonstrations. Linear temporal logic (LTL) formulas are widely used to express complex objectives and constraints for autonomous systems. Yet, such specifications may be challenging to construct by hand. Instead, we consider demonstrated task executions, whose temporal logic structure and transition costs need to be inferred by an autonomous agent. We employ a spectral learning approach to extract a weighted finite automaton (WFA), approximating the unknown logic structure of the task. Thereafter, we define a product between the WFA for high-level task guidance and a Labeled Markov decision process (L-MDP) for low-level control and optimize a cost function that matches the demonstrator's behavior. We demonstrate that our method is capable of generalizing the execution of the inferred task specification to new environment configurations.

I. INTRODUCTION

Autonomous systems are expected to achieve reliable performance in increasingly complex environments with increasingly complex objectives. Oftentimes, it is challenging to design a mathematical formulation that captures all safety and liveness requirements across various operational conditions. Yet, optimizing a misspecified objective may lead to undesirable performance, regardless of the quality of the optimization algorithm. Expert human or artificial agents, however, are often able to demonstrate desirable or undesirable behavior that implicitly captures such complex task specifications. As an example, consider the navigation task in Fig. 1, requiring a door to be unlocked before reaching a goal state. Instead of encoding the requirements in a logic expression, an expert may demonstrate picking up a key to unlock the door or, alternatively, proceeding directly to the goal if the door is unlocked.

Inverse reinforcement learning (IRL) [1]–[3] is a research area focusing on inferring the latent costs of expert demonstrations and optimizing autonomous agent behaviors that replicate the demonstrations. Early works assume that the cost is linear in a set of state features and minimize the difference between the feature expectation under the learned policy and under the demonstrations. Ziebart et al. [3] propose a IRL formulation which uses dynamic programming to find a maximum entropy (MaxEnt) policy maximizing the likelihood of the demonstrated actions. Later works [4], [5] relax the linear-in-features cost representation and introduce Gaussian process or deep neural networks to learn nonlinear cost functions. Finn et al. [6] use sampling to estimate

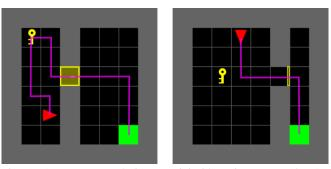


Fig. 1: A DoorKey task in an Minigrid environment [10]. An autonomous agent (red triangle) has to navigate to a goal (green square) but there is a door (yellow square) in its way. If the door is locked (left), the agent has to first pick up a key to unlock the door before reaching its goal. Otherwise, if the door is unlocked (right), the agent may directly proceed to the goal and ignore the key. The optimal trajectory in each scenario is displayed in purple.

the partition function in the MaxEnt formulation and apply to high-dimensional continuous systems. Fu et al. [7] use adversarial learning to find disentangled costs that are robust to environment changes. However, most IRL models consider goal-oriented tasks and cannot capture sequencing, branching and compositional requirements [8], [9]. This paper shows that the logical structure of a complex task can be inferred from demonstrations and, in turn, used as a constraint to enable inverse reinforcement learning of transition costs subject to complex execution requirements.

Hierarchical reinforcement learning and the options framework [11]–[14] are formulations that learn task decomposition and temporal abstraction. Options are high-level macro-actions consisting of primitive actions. Fox et al. [15] introduce a multi-level hierarchical model to discover options from demonstrations. Option boundaries are inferred to segment trajectories into different subtasks and a control policy is learned for each option. Kipf et al. [16] use an unsupervised encoder-decoder model to predict soft sub-task segmentation and categorical latent encoding for each segment. Xie et al. [17] use graph recurrent neural networks with relational features between objects for high-level planning and low-level primitive dynamics prediction.

Linear temporal logic (LTL) [18] has been applied to control and reinforcement learning problems to provide a language for formally specifying complex safety and liveness objectives with temporal ordering constraints [19]–[27]. LTL formulas describe high-level task abstractions in terms of atomic propositions (APs), which are used to evaluate lowlevel geometric and semantic structures of the agent and the environment. Shah et al. [28] present a probabilistic model

We gratefully acknowledge support from ONR SAI N00014-18-1-2828. The authors are with the Department of Electrical and Computer Engineering, University of California San Diego, La Jolla, CA 92093, USA {tiwl61, natanasov}@eng.ucsd.edu.

for inferring task specification as a temporal logic formula via Bayesian inference. Chou et al. [29] consider a similar setting to ours and learn the atomic propositions, temporal logic formula and cost parameters in tandem. In particular, they treat the LTL formula as a directed acyclic graph model and learn graph connectivity from demonstrations.

This work addresses the problem of jointly learning to infer high-level task specifications and low-level control costs to imitate demonstrated behavior and generalize it to new environments. Given a set of demonstrations, labeled with a performance score, we use a spectral method to learn a weighted finite automaton (WFA), encoding the unknown logic task structure. We construct a product between the learned WFA, capturing the task satisfaction constraints, and a Labeled Markov decision process (L-MDP), representing the agent's interaction with the environment. We propose a planning algorithm to search over the WFA-MDP product space for a policy that minimizes the cumulative transition cost estimates while satisfying task requirements specified by the learned WFA. Since the true cost is not directly observable, we differentiate the loss between the agent policy and the demonstrated controls through the planning algorithm to update the cost parameters using a subgradient method introduced in [30]. Evaluation in a Minigrid environment [10] (Fig. 1) shows that our method correctly classifies accepting and rejecting sequences and learns a cost function that can generalize the demonstrated behavior to new environment settings. In summary, this work makes the following **contribution**: We encode task specifications as weight finite automata to enable inverse reinforcement learning of complex behaviors. The learned automata representation can be integrated with forward task planning and backward cost parameter optimization to learn desirable operations from demonstrations.

II. PROBLEM FORMULATION

A. Agent and environment models

We model an agent interacting with its environment as a Labeled Markov Decision Process (L-MDP) [31].

Definition 1. An L-MDP is a tuple $\{\mathcal{X}, \mathcal{U}, \mathbf{x}_0, f, c, \mathcal{AP}, \ell\}$, where \mathcal{X}, \mathcal{U} are finite sets of states and controls, $\mathbf{x}_0 \in \mathcal{X}$ is an initial state, $f : \mathcal{X} \times \mathcal{U} \to \mathcal{X}$ is a deterministic transition function, and $c : \mathcal{X} \times \mathcal{U} \to \mathbb{R}_{\geq 0}$ assigns a non-negative cost when control $\mathbf{u} \in \mathcal{U}$ is applied at state $\mathbf{x} \in \mathcal{X}$. A finite set of atomic propositions \mathcal{AP} provides logic statements that must be true or false (e.g., "the agent is 1 meter away from the closest obstacle" or "the agent possesses a key"). A labeling function $\ell : \mathcal{X} \times \mathcal{U} \to 2^{\mathcal{AP}}$ assigns a set of atomic propositions that evaluate true for a given state transition.

We assume that the state of the L-MDP is fully observable and captures both endogenous variables for the agent, such as position and orientation, as well as exogenous variables for the agent, such as a map of the environment containing objects of interest as illustrated in Fig. 1. The transition function specifies the change of the agent-environment state \mathbf{x} when control \mathbf{u} is executed. The labeling function provides the atomic propositions which are satisfied during this transition. The alphabet of an L-MDP is the set of labels $\Sigma = 2^{\mathcal{AP}}$ that can be assigned to the transitions. The set of words on Σ is denoted by Σ^* and consists of all strings $\sigma_{0:T} = \sigma_0 \dots \sigma_T$ such that $\sigma_t \in \Sigma$. We assume that the transition function f and labeling function ℓ are known. However, the cost function c is unknown and needs to be inferred from expert demonstrations.

B. Demonstrator model

The agent needs to execute a task, whose success is evaluated based on the word $\sigma_{0:T} \in \Sigma^*$ resulting from the agent's actions. More precisely, the task is specified by a function $h: \Sigma^* \to [0, \infty)$, whose value indicates the quality of an execution. An execution $\sigma_{0:T}$ is deemed successful if $h(\sigma_{0:T}) \ge \xi$ for a known threshold ξ , and unsuccessful otherwise. As argued in the introduction, defining the function h explicitly is challenging in many applications. Instead, we consider a training set:

$$\mathcal{D} := \left\{ \left(\mathbf{x}_{0:T_n}^n, \mathbf{u}_{0:T_n}^n, s^n \right) \right\}_{n=1}^N$$
(1)

of N demonstrations of the same task in different environment configurations provided by an expert. Each demonstration n contains the controls $\mathbf{u}_{0:T_n}^n = \mathbf{u}_0^n \dots \mathbf{u}_{T_n}^n$ executed by the expert, the resulting agent-environment states $\mathbf{x}_{0:T_n}^n = \mathbf{x}_0^n \dots \mathbf{x}_{T_n}^n$, and the success level $s^n \in [0, \infty)$ of the task, determined by $h(\sigma_{0:T_n}^n)$, where $\sigma_t^n = \ell(\mathbf{x}_t^n, \mathbf{u}_t^n)$ is the label encountered by the expert at time t. We assume that the demonstrator is aware of the *true* task h and the *true* cost c and can solve an infinite-horizon first-exit deterministic optimal control problem [32] over the L-MDP:

$$Q^{*}(\mathbf{x}, \mathbf{u}) := \min_{T, \mathbf{u}_{1:T}} \sum_{t=0}^{T} c(\mathbf{x}_{t}, \mathbf{u}_{t})$$

s.t. $\mathbf{x}_{t+1} = f(\mathbf{x}_{t}, \mathbf{u}_{t}), \ \mathbf{x}_{0} = \mathbf{x}, \ \mathbf{u}_{0} = \mathbf{u},$
 $\sigma_{t} = \ell(\mathbf{x}_{t}, \mathbf{u}_{t}), \ h(\sigma_{0:T}) \ge \xi,$
$$(2)$$

where $Q^*(\mathbf{x}, \mathbf{u})$ is the optimal value function. Note that, since (2) is a deterministic optimal control problem, there exists an open-loop control sequence which is optimal, i.e., achieves the same cost as an optimal closed-loop policy function [32, Chapter 6]. However, we also consider that the expert does not necessarily choose strictly rational controls. Instead, we model the expert behavior using a stochastic Boltzmann policy over the optimal values:

$$\pi^{*}(\mathbf{u}|\mathbf{x}) = \frac{\exp(-\frac{1}{\alpha}Q^{*}(\mathbf{x},\mathbf{u}))}{\sum_{\mathbf{u}'\in\mathcal{U}}\exp(-\frac{1}{\alpha}Q^{*}(\mathbf{x},\mathbf{u}'))},$$
(3)

where $\alpha \in [0, \infty)$ is a temperature parameter indicating the level of rationality. For example, $\alpha \to \infty$ means that the expert takes strictly optimal controls while $\alpha = 0$ means random controls are selected. The Boltzmann expert model was previously introduced and studied in [30], [33], [34]. It provides an exponential preference of controls that incur low long-term costs. It also allows efficient policy search as we will show in Sec. III-B and gradient computation of the policy with respect to cost to optimize cost parameters in Sec. III-C.



Fig. 2: Overall architecture of jointly learning task specifications and cost function. Given demonstrations \mathcal{D} and a labeling function ℓ , we learn the unknown task specifications with a weighted finite automaton (WFA). The learned WFA h_{ψ} with parameters $\psi = \{\alpha_0, \alpha_{\infty}, \{\mathbf{A}_{\sigma}\}_{\sigma \in \Sigma}\}$ is combined with the environment MDP to construct a product WFA-MDP. We solve a shortest path problem with cost estimate c_{θ} on the product WFA-MDP to obtain the agent policy π_{θ} which is then compared with the demonstrated controls to backpropagate the loss with respect to θ .

C. Problem statement

The agent needs to infer both the unknown task h and the unknown cost c from the expert demonstrations.

Problem 1. Given the demonstrations \mathcal{D} in (1), optimize the parameters ψ of an approximation h_{ψ} of the unknown task function h according to the mean squared error:

$$\min_{\psi} \mathcal{L}_{h}(\psi) := \frac{1}{N} \sum_{n=1}^{N} \left(h_{\psi}(\sigma_{0:T_{n}}^{n}) - s^{n} \right)^{2}, \qquad (4)$$

where $\sigma_t^n = \ell(\mathbf{x}_t^n, \mathbf{u}_t^n)$.

Similarly, the agent aims to obtain an approximation c_{θ} with parameters θ of the unknown cost function c. For a given cost estimate c_{θ} , the agent follows the demonstrator model in (3):

$$\pi_{\theta}(\mathbf{u}|\mathbf{x}) \propto \exp\left(-\frac{1}{\alpha}Q_{\theta}(\mathbf{x},\mathbf{u})\right),$$
 (5)

where Q_{θ} is obtained according to (2) with c and h replaced by c_{θ} and h_{ψ} , respectively.

Problem 2. Given the demonstrations \mathcal{D} in (1), optimize the parameters θ of an approximation c_{θ} of the unknown cost function c such that the log-likelihood of the demonstrated controls \mathbf{u}_{t}^{n} is maximized under the agent policy in (5):

$$\min_{\theta} \mathcal{L}_c(\theta) := -\sum_{n=1}^N \mathbb{1}_{\{s^n \ge \xi\}} \sum_{t=0}^{T_n} \log \pi_{\theta}(\mathbf{u}_t^n | \mathbf{x}_t^n), \quad (6)$$

where ξ is the known task satisfaction threshold.

III. TECHNICAL APPROACH

Our overall approach is illustrated in Fig. 2. We first discuss how to learn the unknown task specification h using a weighted finite automaton (WFA). We then show that the learned WFA can be combined with the L-MDP to construct a product WFA-MDP for forward task planning and inverse cost learning.

A. Spectral learning of task specifications

Definition 2. A weighted finite automaton (WFA) with m states us a tuple $\mathcal{A} = \{\alpha_0, \alpha_\infty, \{\mathbf{A}_\sigma\}_{\sigma \in \Sigma}\}$ where $\alpha_0, \alpha_\infty \in \mathbb{R}^m$ are initial and final weight vectors and $\mathbf{A}_\sigma \in \mathbb{R}^{m \times m}$ is the transition matrix for each symbol $\sigma \in \Sigma$. A WFA \mathcal{A} computes a function $h_{\mathcal{A}} : \Sigma^* \to \mathbb{R}$ by $h_{\mathcal{A}}(\sigma_{0:T}) = \alpha_0^{\top} \mathbf{A}_{\sigma_0} \mathbf{A}_{\sigma_1} \dots \mathbf{A}_{\sigma_T} \alpha_\infty$.

We define a WFA \mathcal{A} with m states as *minimal* if any WFA \mathcal{B} with $h_{\mathcal{A}} = h_{\mathcal{B}}$ has at least m states. A function h is *recognizable* if it can be represented by a WFA and the *rank* of h is the number of states of a minimal WFA that recognizes h.

Given a demonstration trajectory with a word and its score $(\sigma_{0:T}, s)$, we will learn an WFA to approximate the true task specification so that the function $h_{\mathcal{A}}$ WFA computes approximates the score, i.e., $h_{\mathcal{A}}(\sigma_{0:T}) \approx s$. Our approach to learn a minimal WFA is based on the spectral learning method developed by Balle et al. [35]. The spectral method makes use of a Hankel matrix $\mathbf{H}_h \in \mathbb{R}^{\Sigma^* \times \Sigma^*}$ associated with the function $h: \Sigma^* \to \mathbb{R}$, which is a bi-infinite matrix with entries $\mathbf{H}_h(u, v) = h(uv)$ for $u, v \in \Sigma^*$. The rank of a Hankel matrix \mathbf{H}_h is equal to the rank of h, i.e., $rank(\mathbf{H}_h) = rank(h)$ [35, Theorem 1].

We introduce a class of functions that can be learned by a WFA and assume the true task specification h belongs to this class. An example of such functions is the class of rational power series functions [36], [37].

Assumption 1. The true task specification h can be represented by a Hankel matrix \mathbf{H}_h with finite $rank(\mathbf{H}_h)$.

In practice, finite sub-blocks of the Hankel matrix are considered. Given a basis $\mathcal{B} = (\mathcal{P}, \mathcal{S})$ where $\mathcal{P}, \mathcal{S} \subset \Sigma^*$ are finite sets of prefixes and suffixes respectively, we define $\mathbf{H}_{\mathcal{B}}, \{\mathbf{H}_{\sigma}\}_{\sigma \in \Sigma}$ as the finite sub-blocks of \mathbf{H}_h where $\mathbf{H}_{\mathcal{B}}(u, v) = h(uv), \mathbf{H}_{\sigma}(u, v) = h(u\sigma v), \forall u \in \mathcal{P}, v \in \mathcal{S}$. The foundation of the spectral learning method is summarized in the following theorem.

Theorem 1 ([35]). Given a basis $\mathcal{B} = (\mathcal{P}, \mathcal{S})$ such that $\lambda \in \mathcal{P} \cap \mathcal{S}$ and $rank(\mathbf{H}_h) = rank(\mathbf{H}_{\mathcal{B}})$, for any rank m factorization $\mathbf{H}_{\mathcal{B}} = \mathbf{PS}$ where $\mathbf{P} \in \mathbb{R}^{|\mathcal{P}| \times m}$ and $\mathbf{S} \in \mathbb{R}^{m \times |\mathcal{S}|}$, the WFA $\mathcal{A} = \{\alpha_0, \alpha_\infty, \{\mathbf{A}_\sigma\}\}$ is a minimal WFA computing h, where $\alpha_0^\top = \mathbf{P}(\lambda, :)$ is the row vector of \mathbf{P} corresponding to prefix λ , $\alpha_\infty = \mathbf{S}(:, \lambda)$ is the column vector of \mathbf{S} corresponding to suffix λ , and $\mathbf{A}_{\sigma} = \mathbf{P}^{\dagger}\mathbf{H}_{\sigma}\mathbf{S}^{\dagger}, \forall \sigma \in \Sigma$.

A basis can be chosen empirically from a set of demonstrations \mathcal{D} . For example, we can choose a basis that includes all the prefixes and suffixes that appear in words $\{\sigma_{0:T_n}^n\}$ or we can choose one with desired cardinality that includes the most frequent prefixes and suffixes. Given a basis, the spectral method then estimates the Hankel matrices $\mathbf{H}_{\mathcal{B}}$, $\{\mathbf{H}_{\sigma}\}\$ from demonstrations empirically. For example, given a word and its score $(\sigma_{0:T}, s)$, we will set the entries $\mathbf{H}_{\mathcal{B}}(\lambda, \sigma_{0:T}), \mathbf{H}_{\mathcal{B}}(\sigma_0, \sigma_{1:T}), \dots, \mathbf{H}_{\mathcal{B}}(\sigma_{0:T}, \lambda)$ with value s. We can also set the entry $\mathbf{H}_{\sigma}(\sigma_{0:t-1}, \sigma_{t+1:T})$ with s for $\sigma = \sigma_t$. Once the Hankel matrices are built, we find a low rank factorization of $H_{\mathcal{B}}$. For example, we can use truncated singular value decomposition, $\mathbf{H}_{\mathcal{B}} = \mathbf{U}_m \mathbf{\Lambda}_m \mathbf{V}_m^{+}$ where Λ_m is a diagonal matrix of the *m* largest singular values and $\mathbf{U}_m, \mathbf{V}_m$ are columns corresponding to those mlargest singular values. Thus, we can set $\mathbf{P} = \mathbf{U}_m$ and $\mathbf{S} =$ $\Lambda_m \mathbf{V}_m^{\perp}$. Finally, the vectors and matrices $\alpha_0, \alpha_{\infty}, \{\mathbf{A}_{\sigma}\}$ of the learned WFA can be computed from $\mathbf{P}, \mathbf{S}, \{\mathbf{H}_{\sigma}\}$ using the theorem above. The spectral learning method solves

Algorithm 1 Dijkstra planning in a product WFA-MDP

1: Input: WFA-MDP $\{S, U, \mathbf{s}_i, T, S_F, c, AP, \ell\}$ 2: $OPEN \leftarrow \{\mathbf{s}_i\}, CLOSED \leftarrow \{\}$ 3: $g[\mathbf{s}_i] \leftarrow 0, g[\mathbf{s}] \leftarrow \infty \quad \forall \mathbf{s} \in \mathcal{S} \setminus \{\mathbf{s}_i\}$ 4: while True do: Remove $\mathbf{s} = (\mathbf{x}, \boldsymbol{\alpha})$ with smallest $g[\mathbf{s}]$ from *OPEN* 5: $CLOSED \leftarrow CLOSED \cup \{s\}$ 6: if CHECK_DONE(α) then break 7: for $\mathbf{u}\in\mathcal{U}$ do 8: 9: $\mathbf{s}' \leftarrow T(\mathbf{s}, \mathbf{u})$ if $\mathbf{s}' \notin CLOSED$ and $g[\mathbf{s}'] > g[\mathbf{s}] + c(\mathbf{x}, \mathbf{u})$ then 10: $g[\mathbf{s}'] = g[\mathbf{s}] + c(\mathbf{x}, \mathbf{u})$ 11: 12: **Output:** Optimal cost $q[\mathbf{s}]$. 13: 14: procedure CHECK_DONE(α) if $\alpha^{\top} \alpha_{\infty} \geq \xi$ then return True 15: 16: else return False

Problem 1 and minimizes the loss between the predicted and true scores [35, Section 3.1]. The parameters of the learned WFA are $\psi = \{\alpha_0, \alpha_\infty, \{A_\sigma\}\}$.

B. Planning in a product WFA-MDP system

In this section, we assume that we have learned a WFA $\{\alpha_0, \alpha_\infty, \{\mathbf{A}_\sigma\}\}\$ so that $h_{\mathcal{A}}(\sigma_{0:T})$ approximates the unknown task specification $h(\sigma_{0:T})$. We assume that a cost estimate c_{θ} parameterized by θ is given and we design a planning algorithm based on c_{θ} by synchronizing the learned WFA and L-MDP. We will later introduce how to optimize cost function parameters θ after obtaining a policy in Sec. III-C.

We define a product system between the learned WFA and L-MDP. The consequence of the product system is that the WFA provides a goal checking condition for the L-MDP and agent policy can be solved by efficient graph search algorithms.

Definition 3. Given an L-MDP $\{\mathcal{X}, \mathcal{U}, \mathbf{x}_0, f, c, \mathcal{AP}, \ell\}$ and a WFA $\{\alpha_0, \alpha_\infty, \{\mathbf{A}_\sigma\}\}$, a product WFA-MDP model is a tuple $\{\mathcal{S}, \mathcal{U}, \mathbf{s}_0, T, \mathcal{S}_F, c, \mathcal{AP}, \ell\}$ such that:

- $S = \mathcal{X} \times \mathbb{R}^m$ is the product state space,
- $T : S \times U \to S$ is a deterministic transition function such that $T((\mathbf{x}_t, \boldsymbol{\alpha}_t), \mathbf{u}_t) = (\mathbf{x}_{t+1}, \boldsymbol{\alpha}_{t+1})$ where $\mathbf{x}_{t+1} = f(\mathbf{x}_t, \mathbf{u}_t)$, emitting symbol $\sigma_t = \ell(\mathbf{x}_t, \mathbf{u}_t) \in \Sigma$ and causing transition $\boldsymbol{\alpha}_{t+1} = \mathbf{A}_{\sigma_t}^\top \boldsymbol{\alpha}_t$,
- $\mathbf{s}_0 = (\mathbf{x}_0, \boldsymbol{\alpha}_0)$ is the initial state,
- $S_F = \{(\mathbf{x}, \boldsymbol{\alpha}) \in S \mid \boldsymbol{\alpha}^\top \boldsymbol{\alpha}_\infty \geq \xi\}$ are the final states.

To obtain an agent policy in (5) for any state $\mathbf{x}_t \in \mathcal{X}$ and control $\mathbf{u}_t \in \mathcal{U}$, our goal is to compute the optimal cost-to-go values for the WFA-MDP model:

$$Q_{\theta}(\mathbf{s}_{t}, \mathbf{u}_{t}) = c_{\theta}(\mathbf{x}_{t}, \mathbf{u}_{t}) + V_{\theta}(T(\mathbf{s}_{t}, \mathbf{u}_{t}))$$
$$= c_{\theta}(\mathbf{x}_{t}, \mathbf{u}_{t}) + \min_{T, \mathbf{u}_{t+1:T}} \sum_{k=t+1}^{T} c_{\theta}(\mathbf{x}_{k}, \mathbf{u}_{k})$$
s.t. $\mathbf{s}_{t+1} = T(\mathbf{s}_{t}, \mathbf{u}_{t}), \ \boldsymbol{\alpha}_{T}^{\top} \boldsymbol{\alpha}_{\infty} \geq \xi.$ (7)

Note that we have rewritten the terminal state satisfaction requirement as $\alpha_T^{\top} \alpha_{\infty} \geq \xi$ where we keep track of α_t

at each step following the WFA-MDP transition function T. Our observation is that (7) is a deterministic shortest path problem and $V(f(\mathbf{x}_t, \mathbf{u}_t))$ can be obtained via any shortest path algorithm. We choose Dijkstra's algorithm (shown in Alg. 1) due to its simplicity while other motion planning algorithms, such as A* [38] or RRT* [39] may be used. To compute $V(f(\mathbf{x}_t, \mathbf{u}_t))$, we initialize Dijkstra's algorithm with initial state $\mathbf{s}_i = (f(\mathbf{x}_t, \mathbf{u}_t), \boldsymbol{\alpha}_{t+1})$ where $\alpha_{t+1} = (\alpha_0^\top \mathbf{A}_{\sigma_0} \dots \mathbf{A}_{\sigma_t} \mathbf{A}_{\ell(\mathbf{x}_t, \mathbf{u}_t)})^\top$ as the trajectory $(\mathbf{x}_{0:t-1}, \mathbf{u}_{0:t-1})$ leading to \mathbf{x}_t and the labeling function ℓ are known. While it may be possible to obtain the value function in (7) for any desirable state and control with a repairing implementation of a planning algorithm [38], we call Alg. 1 at every state during testing and leave an efficient implementation for future work. In each iteration, we pick a state $\mathbf{s} = (\mathbf{x}, \boldsymbol{\alpha})$ from the set of unvisited states (*OPEN*) with minimum cost q[s]. As we update distance values of adjacent states $\mathbf{s}' = T(\mathbf{s}, \mathbf{u})$, we concurrently compute the corresponding WFA vector $\alpha' = \mathbf{A}_{\sigma}^{\top} \boldsymbol{\alpha}$ where $\sigma = \ell(\mathbf{x}, \mathbf{u})$. Then s' is added to the unvisited states (*OPEN*) and g[s']is updated if the distance from \mathbf{s}_i to \mathbf{s}' $(g[\mathbf{s}] + c_{\theta}(\mathbf{x}, \mathbf{u}))$ is smaller than q[s']. Different from a regular Dijkstra's algorithm where the goal state is known, we check whether a WFA-MDP state satisfies the task specifications via the CHECK_DONE function in Alg. 1. A goal state s_T is found if $\alpha_T^{\top} \alpha_{\infty}$ is above the pre-defined threshold ξ . We return the value $g[\mathbf{s}_T]$, which is the optimal cost $V_{\theta}(f(\mathbf{x}_t, \mathbf{u}_t))$ from state $\mathbf{s}_i = (f(\mathbf{x}_t, \mathbf{u}_t), \boldsymbol{\alpha}_{t+1})$ to \mathbf{s}_T while satisfying the constraint $\alpha_T^{\top} \alpha_{\infty} \geq \xi$.

The agent policy in (5) with respect to the current cost estimate c_{θ} at any state \mathbf{x}_t can thus be obtained by solving the deterministic shortest path problem in (7) with Dijkstra's algorithm provided in Alg. 1.

C. Optimizing cost parameters

We discuss how to differentiate the loss function $\mathcal{L}_c(\theta)$ in (6) with respect to θ through the deterministic shortest path problem defined by the product WFA-MDP model. Wang et al. [30] introduce a sub-gradient descent approach to differentiate the log likelihood of the expert demonstrations evaluated by the Bolzman policy in (5) through the optimal cost-to-go values in (7). The cost parameters can be updated by stochastic subgradient descent at each iteration k with learning rate $\gamma^{(k)}$:

$$\theta^{(k+1)} = \theta^{(k)} - \gamma^{(k)} \nabla \mathcal{L}_c(\theta^{(k)}).$$
(8)

Intuitively, the sub-gradient descent makes the trajectory starting with the demonstrator control more likely, while trajectories starting with other controls are made less likely. More specifically, the analytic computation of a sub-gradient is presented in the proposition below.

Proposition 1. [30, Proposition 1] Define $\mathcal{T}(Q_{\theta}(\mathbf{x}_t, \mathbf{u}_t)) = \{(\mathbf{x}_t, \mathbf{u}_t), (\mathbf{x}_{t+1}, \mathbf{u}_{t+1}), \dots, (\mathbf{x}_T, \mathbf{u}_T)\}$ as the function that extracts the optimal trajectory starting from $(\mathbf{x}_t, \mathbf{u}_t)$ that achieves the minimum $Q_{\theta}(\mathbf{x}_t, \mathbf{u}_t)$ in (7). A subgradient of the loss function $\mathcal{L}_c(\theta)$ in (6) with respect to θ can be obtained

via the chain rule as:

$$\frac{\partial \mathcal{L}_{c}(\theta)}{\partial \theta} = -\sum_{n=1}^{N} \mathbb{1}_{\{s^{n} \geq \xi\}} \sum_{t=1}^{T_{n}} \frac{d \log \pi_{\theta}^{n}(\mathbf{u}_{t}^{n} \mid \mathbf{x}_{t}^{n})}{d\theta}
= -\sum_{n=1}^{N} \mathbb{1}_{\{s^{n} \geq \xi\}} \sum_{t=1}^{T_{n}} \sum_{\mathbf{u}_{t} \in \mathcal{U}} \frac{d \log \pi_{t}^{n}(\mathbf{u}_{t}^{n} \mid \mathbf{x}_{t}^{n})}{dQ_{\theta}^{n}(\mathbf{x}_{t}^{n}, \mathbf{u}_{t})} \frac{dQ_{\theta}^{n}(\mathbf{x}_{t}^{n}, \mathbf{u}_{t})}{d\theta}
= -\sum_{n=1}^{N} \mathbb{1}_{\{s^{n} \geq \xi\}} \sum_{t=1}^{T_{n}} \sum_{\mathbf{u}_{t} \in \mathcal{U}} \frac{1}{\alpha} \left(\mathbb{1}_{\{\mathbf{u}_{t} = \mathbf{u}_{t}^{n}\}} - \pi_{t}^{n}(\mathbf{u}_{t}^{n} \mid \mathbf{x}_{t}^{n}) \right)
\times \sum_{(\mathbf{x}, \mathbf{u}) \in \mathcal{T}(Q_{\theta}(\mathbf{x}_{t}^{n}, \mathbf{u}_{t}))} \frac{\partial Q_{\theta}(\mathbf{x}_{t}^{n}, \mathbf{u}_{t})}{\partial c_{\theta}(\mathbf{x}, \mathbf{u})} \frac{\partial c_{\theta}(\mathbf{x}, \mathbf{u})}{\partial \theta} \tag{9}$$

Proposition 1 provides a subgradient descent solution to backpropagate the loss $\mathcal{L}_c(\theta)$ with respect to θ through Q_{θ} which is obtained by solving a deterministic shortest path problem in (7). The subgradient will only affect the cost parameters through the optimal trajectory $\mathcal{T}(Q_{\theta}(\mathbf{x}_t, \mathbf{u}_t))$ which can be retrieved from the Dijkstra's algorithm in Alg. 1. Thereafter, cost parameters can be optimized depending on the specific form of $\frac{\partial c_{\theta}(\mathbf{x}, \mathbf{u})}{\partial \theta}$. In Sec. IV-C we provide a neural network parameterization of the cost function, whose parameters can be optimized using automatic differentiation libraries like PyTorch [40].

IV. EVALUATION

We demonstrate our model's ability to infer task structure and transition costs from demonstration with the DoorKey task introduced in Fig 1.

A. Minigrid environment

We simulated the DoorKey task in an 8×8 Minigrid environment [10]. Each grid cell can have a semantic category among Wall, Key, Door or Empty. A new grid configuration is randomly generated at each episode with a vertical wall (in gray) at a random column, dividing the grid into left and right rooms. The two rooms are connected via a door (in yellow) at the column of the wall but at a random row. The agent (red arrow) and a key (in yellow) are spawned at random locations in the left room while the goal (in green) is at the bottom right corner of the right room. There is a 30% chance that the door is open so the agent may proceed to the goal directly and ignore the key. Otherwise, the agent should first pick up the key to unlock the door and then reach the goal. The state \mathbf{x}_t at time t includes the grid configuration $\mathbf{m}_t \in \{Wall, Key, Door, Empty\}^{8 \times 8}$, the agent position $\mathbf{p}_t \in \{1, \dots, 8\}^2$, the agent direction $d_t \in \{Up, Left, Down, Right\}, and an object that the agent$ is carrying $o_t \in \{Key, Empty\}$. The control space \mathcal{U} is defined as turn left, turn right, move forward, pick up an object, drop an object, and toggle an object (e.g., open or close a door).

B. Demonstrations

We collect positive and negative demonstrations \mathcal{D} in (1) as follows. A shortest path algorithm with cost of 1 for any feasible transition is used to collect 100 trajectories

with labels s = 1, which reach the goal. Another 100 trajectories with labels s = 0, which do not reach the goal are collected using random exploration. All 200 trajectories are used to learn a WFA representation of the task via the spectral method in Sec. III-A. However, only the positive demonstrations with labels s = 1 are used to learn the cost function c, as described in Sec. III-B and III-C.

C. Neural network cost representation

We use a neural network, shown in Fig. 3 to learn a nonlinear cost function c_{θ} , mapping from each state-control pair to a non-negative cost value. The grid is provided as a 3channel image \mathbf{m}_t where each channel represents the object, its color, and status (door open or closed). The grid image is passed through a convolutional neural network with 2 series of convolutional + ReLU + max-pooling layers. The first convolutional layer uses 32 channels, 3×3 filter size, stride 1, and padding 1, while the second convolutional layer uses 64 channels, 1×1 filter size, stride 1 and padding 0. The resulting image is flattened and passed through two fullyconnected layers with 64 and 32 units and ReLU activations. To provide vector representations for downstream learning, we use embedding layers to convert an agent state and control to vectors of fixed size. The agent position \mathbf{p}_t , direction d_t , and object o_t are converted to embeddings of size 16, 8, and 8 respectively, and the control is converted to an embedding of size 32. The vector representation of the grid image after convolution and the agent and control embeddings are concatenated and passed through three fullyconnected layers of size 64, 32, and 1 with ReLU activations. The neural network cost representation c_{θ} is trained in PyTorch [40] with Adam optimizer [41].

D. Baseline comparison and metrics

We compare our method with maximum entropy inverse reinforcement learning (MaxEnt IRL) [3], which finds a maximum entropy policy whose expected state-control visitation frequency matches that of the demonstrations. Although we study a finite state space using the Minigrid environment, the number of possible states is very large as the grid map configurations are generated randomly. Thus, representing the cost as a linear function over state-control feature vectors in a tabular setting, as in [3], quickly becomes intractable. We instead use the same neural network cost representation described above to parameterize $c_{\theta}(\mathbf{x}, \mathbf{u})$. MaxEnt IRL obtains a maximum entropy policy given a cost estimate c_{θ} via "soft" value iteration where the "max" operator in the Bellman backup is replaced by a "log-sum-exponential" operator. The MaxEnt IRL baseline does not have access to h and is not approximating it from the demonstrations either. It only initializes its value function to be zero at states x such that the agent position **p** is at the goal.

During testing, we randomly generate another set of 100 grid environments that are not seen in the training set. We evaluate the baseline and our method on two metrics: trajectory success rate (TSR) and modified Hausdorff distance (MHD). In the test set, the agent iteratively applies a control

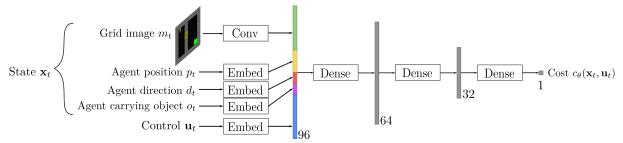


Fig. 3: Neural network architecture representing the transition $\cot c_{\theta}(\mathbf{x}_t, \mathbf{u}_t)$ of a state-control pair $\mathbf{x}_t, \mathbf{u}_t$. The state \mathbf{x}_t consists of the grid image \mathbf{m}_t , the agent position \mathbf{p}_t , direction d_t , object it is carrying o_t . The grid m_t is fed through a convolutional neural network (Conv), while the discrete variables \mathbf{p}_t , d_t , o_t and the control \mathbf{u}_t are converted to embedding vectors (Embed) to provide vector latent representations for learning the cost function. The concatenated vector of Conv and Embed layer outputs is passed through three fully-connected layers (Dense) to obtain $c_{\theta}(\mathbf{x}_t, \mathbf{u}_t)$. The numbers "96", "64", "32" and "1" indicate the sizes of the hidden vectors.

TABLE I: Test results from the Minigrid environment [10] on the DoorKey task, including the trajectory success rate (TSR) and modified Hausdorff distance (MHD) between the agent and the expert trajectories.

Model	TSR (%)	MHD
MaxEnt IRL	67	1.383
Ours	92	0.254

input at each state using its learned policy in (5). *TSR* records the success rate of the resulting trajectories where success is defined as reaching the goal cell (green) within twice the number of steps of the shortest path trajectory. Among the successful trajectories, *MHD* compares how close the agent trajectories $\mathbf{x}_{1:T_n,A}^n$ are to the expert trajectories $\mathbf{x}_{1:T_n,E}^n$:

$$MHD(\{\mathbf{x}_{1:T_{n},A}^{n}\}, \{\mathbf{x}_{1:T_{n},E}^{n}\}) = (10)$$

$$\frac{1}{N} \sum_{n=1}^{N} \max\left\{\frac{1}{T_{n}} \sum_{t=1}^{T_{n}} d(\mathbf{x}_{t,A}^{n}, \{\mathbf{x}_{1:T_{n},E}^{n}\}), \frac{1}{T_{n}} \sum_{t=1}^{T_{n}} d(\mathbf{x}_{t,E}^{n}, \{\mathbf{x}_{1:T_{n},A}^{n}\})\right\},$$

where $d(\mathbf{x}_{t,A}^n, \{\mathbf{x}_{1:T_n,E}^n\})$ is the minimum Euclidean distance from the state $\mathbf{x}_{t,A}^n$ at time *t* to any state in $\mathbf{x}_{1:T_n,E}^n$. This metric indicates whether a policy has learned different modes when the door is open versus locked. If a trajectory is successful but its *MHD* is high, it suggests that the agent is taking a suboptimal trajectory, e.g., the agent is always looking for a key, even when the door is already open.

E. Results

We use the Scikit-SpLearn toolbox [42] to learn the weighted finite automaton, representing h_{ψ} . The hyperparameters for the spectral learning method are the rank of the automaton and the size of the basis, which determines the size of the Hankel matrix that is estimated empirically from the demonstrations. We vary the maximum size of elements used for the Hankel matrix between 2 and 8 (these are parameters lrows and lcolumns in the toolbox) and the matrix rank between 2 to 10. The hyperparameter configuration (lrows = 4, lcols = 4, rank= 7) that achieves the lowest prediction loss is used.

Table I shows the performance of MaxEnt IRL and our method evaluated according to the TSR and MHD metrics. First, MaxEnt IRL does not solve the navigation task as successfully as our method does. TSR for MaxEnt IRL is much lower at 67% versus ours at 91%. Empirically, we find that the MaxEnt IRL agent sometimes does not pick up the key when the door is locked, showing that it fails to find the high-level logical dependence between a locked door and a key. We measure MHD to quantify the difference between the successful trajectories of the agent and the expert. Our model has a much smaller difference with a low MHD. On the other hand. MaxEnt IRL does not always find the shortest path to the key subgoal. It sometimes wanders around in the left room without knowing that it should first pick up the key to open the door. Fig. 4 shows two successful and one failed trajectories using our method. Our model learns the two different modes of the desirable behavior. In the fail case, the agent picks up the key but later drops it. Although it still reaches the goal eventually and satisfies the task specifications, it does not finish within the required number of steps.

V. CONCLUSION

We present an inverse reinforcement learning approach to solve tasks that require high-level reasoning. Our model first learns the underlying task structure with a weighted finite automaton (WFA) which provides a satisfaction condition to measure whether a trajectory solves the task. Next, we build a product space between the WFA and a labeled Markov decision process capturing the agent interactions with the environment to formulate a deterministic shortest path problem. This problem can be solved efficiently forward via any deterministic shortest path algorithm over the agent and WFA state space. It is also possible to perform closedform backpropagation of subgradients which enable learning of the transition costs. Our model outperforms a standard IRL baseline that does not infer the underlying task structure in a DoorKey task.

REFERENCES

- [1] A. Y. Ng and S. Russell, "Algorithms for inverse reinforcement learning," in *International Conference on Machine Learning*, 2000.
- [2] N. D. Ratliff, J. A. Bagnell, and M. A. Zinkevich, "Maximum margin planning," in *International Conference on Machine Learning*, 2006.

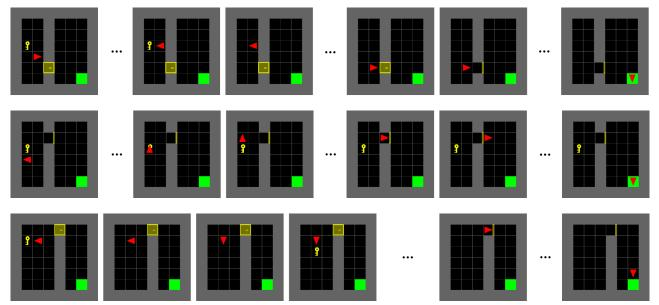


Fig. 4: Example trajectories generated by our model during test time. The agent learns the desired behavior of ignoring the key when the door is open from demonstrations. In the first row, when the door is locked, the agent picks up the key to open the door. In the second row, the agent realizes that the door is open and thus ignores the key. In the third row, the agent first picks up the key but later drops it, causing extra steps to finish the task. This exceeds the required number of steps and is regarded as a failed case. Frames of picking up/ignoring the key and unlocking/walking through the door are shown while intermediate frames are omitted.

- [3] B. D. Ziebart, A. Maas, J. Bagnell, and A. K. Dey, "Maximum entropy inverse reinforcement learning," in AAAI Conference on Artificial Intelligence, 2008.
- [4] S. Levine, Z. Popovic, and V. Koltun, "Nonlinear inverse reinforcement learning with gaussian processes," *Advances in Neural Information Processing Systems*, vol. 24, pp. 19–27, 2011.
- [5] M. Wulfmeier, D. Z. Wang, and I. Posner, "Watch this: Scalable cost-function learning for path planning in urban environments," in *IEEE/RSJ International Conference on Intelligent Robots and Systems*, 2016.
- [6] C. Finn, S. Levine, and P. Abbeel, "Guided cost learning: Deep inverse optimal control via policy optimization," in *International Conference* on Machine Learning, 2016.
- [7] J. Fu, K. Luo, and S. Levine, "Learning robust rewards with adverserial inverse reinforcement learning," *International Conference on Learning Representations*, 2018.
- [8] M. Vazquez-Chanlatte, S. Jha, A. Tiwari, M. K. Ho, and S. A. Seshia, "Learning task specifications from demonstrations," *Advances in Neural Information Processing Systems*, 2017.
- [9] S. Krishnan, A. Garg, R. Liaw, B. Thananjeyan, L. Miller, F. T. Pokorny, and K. Goldberg, "SWIRL: A Sequential Windowed InverseReinforcement Learning Algorithm for RobotTasks With Delayed Rewards," *The International Journal of Robotics Research*, vol. 38, no. 2-3, pp. 126–145, 2019.
- [10] M. Chevalier-Boisvert, L. Willems, and S. Pal, "Minimalistic gridworld environment for openai gym," https://github.com/maximecb/ gym-minigrid, 2018.
- [11] R. S. Sutton, D. Precup, and S. Singh, "Between mdps and semi-mdps: A framework for temporal abstraction in reinforcement learning," *Artificial intelligence*, vol. 112, no. 1-2, pp. 181–211, 1999.
- [12] T. D. Kulkarni, K. Narasimhan, A. Saeedi, and J. Tenenbaum, "Hierarchical Deep Reinforcement Learning: Integrating Temporal Abstraction and Intrinsic Motivation," in Advances in Neural Information Processing Systems, 2016.
- [13] P.-L. Bacon, J. Harb, and D. Precup, "The Option-Critic Architecture," in AAAI Conference on Artificial Intelligence, 2017.
- [14] M. Riemer, M. Liu, and G. Tesauro, "Learning Abstract Options," 2018.
- [15] R. Fox, S. Krishnan, I. Stoica, and K. Goldberg, "Multi-level discovery of deep options," arXiv preprint arXiv:1703.08294, 2017.
- [16] T. Kipf, Y. Li, H. Dai, V. Zambaldi, A. Sanchez-Gonzalez, E. Grefenstette, P. Kohli, and P. Battaglia, "Compile: Compositional Imitation Learning and Execution," in *International Conference on Machine Learning*, 2019.

- [17] F. Xie, A. Chowdhury, M. Kaluza, L. Zhao, L. L. Wong, and R. Yu, "Deep Imitation Learning for Bimanual Robotic Manipulation," in Advances in Neural Information Processing Systems, 2020.
- [18] C. Baier and J.-P. Katoen, *Principles of Model Checking*. MIT press, 2008.
- [19] H. Kress-Gazit, G. E. Fainekos, and G. J. Pappas, "Where's Waldo? Sensor-based Temporal Logic Motion Planning," in *IEEE International Conference on Robotics and Automation*, 2007.
- [20] —, "Temporal-logic-based reactive mission and motion planning," *IEEE transactions on robotics*, vol. 25, no. 6, pp. 1370–1381, 2009.
- [21] G. E. Fainekos, A. Girard, H. Kress-Gazit, and G. J. Pappas, "Temporal Logic Motion Planning for Dynamic Robots," *Automatica*, vol. 45, no. 2, pp. 343–352, 2009.
- [22] G. E. Fainekos, H. Kress-Gazit, and G. J. Pappas, "Hybrid controllers for path planning: A temporal logic approach," in *IEEE Conference* on Decision and Control, 2005.
- [23] A. Bhatia, L. E. Kavraki, and M. Y. Vardi, "Sampling-based motion planning with temporal goals," in *IEEE International Conference on Robotics and Automation*, 2010.
- [24] J. Fu, N. Atanasov, U. Topcu, and G. J. Pappas, "Optimal Temporal Logic Planning in Probabilistic Semantic Maps," in *IEEE International Conference on Robotics and Automation*, 2016.
- [25] L. Z. Yuan, M. Hasanbeig, A. Abate, and D. Kroening, "Modular deep reinforcement learning with temporal logic specifications," *arXiv* preprint arXiv:1909.11591, 2019.
- [26] M. Hasanbeig, Y. Kantaros, A. Abate, D. Kroening, G. J. Pappas, and I. Lee, "Reinforcement Learning for Temporal Logic Control Synthesis with Probabilistic Satisfaction Guarantees," in *IEEE Conference on Decision and Control*, 2019.
- [27] C. Innes and S. Ramamoorthy, "Elaborating on learned demonstrations with temporal logic specifications," *Robotics: Science and Systems*, 2020.
- [28] A. J. Shah, P. Kamath, S. Li, and J. A. Shah, "Bayesian inference of temporal task specifications from demonstrations," 2018.
- [29] G. Chou, N. Ozay, and D. Berenson, "Explaining Multi-stage Tasks by Learning Temporal Logic Formulas from Suboptimal Demonstrations," in *Robotics: Science and Systems (RSS)*, 2020.
- [30] T. Wang, V. Dhiman, and N. Atanasov, "Learning Navigation Costs from Demonstration in Partially Observable Environments," in *IEEE International Conference on Robotics and Automation*, 2020.
- [31] X. C. Ding, S. L. Smith, C. Belta, and D. Rus, "Mdp optimal control under temporal logic constraints," in *IEEE Conference on Decision* and Control and European Control Conference, 2011.

- [32] D. Bertsekas, *Dynamic Programming and Optimal Control*. Athena Scientific, 1995.
- [33] G. Neu and C. Szepesvári, "Apprenticeship learning using inverse reinforcement learning and gradient methods," in *Conference on Uncertainty in Artificial Intelligence*, 2007.
- [34] D. Ramachandran and E. Amir, "Bayesian inverse reinforcement learning," in *International Joint Conference on Artifical Intelligence*, 2007.
- [35] B. Balle and M. Mohri, "Spectral Learning of General Weighted Automata via Constrained Matrix Completion," in Advances in Neural Information Processing Systems, 2012.
- [36] J. Berstel and C. Reutenauer, *Rational Series and Their Languages*. Springer-Verlag, 1988, vol. 12.
- [37] A. Salomaa and M. Soittola, Automata-theoretic Aspects of Formal Power Series. Springer Science & Business Media, 2012.
- [38] M. Likhachev, G. Gordon, and S. Thrun, "ARA*: Anytime A*

with Provable Bounds on Sub-Optimality," in Advances in Neural Information Processing Systems (NeurIPS), 2004, p. 767–774.

- [39] S. Karaman and E. Frazzoli, "Sampling-based algorithms for optimal motion planning," *The International Journal of Robotics Research* (*IJRR*), vol. 30, no. 7, pp. 846–894, 2011.
- [40] A. Paszke, S. Gross, F. Massa, A. Lerer, J. Bradbury, G. Chanan, T. Killeen, Z. Lin, N. Gimelshein, L. Antiga, *et al.*, "PyTorch: An Imperative Style, High-Performance Deep Learning Library," in *Advances in Neural Information Processing Systems*, 2019.
- [41] D. P. Kingma and J. Ba, "ADAM: A method for stochastic optimization," in *International Conference on Learning Representations*, 2014.
- [42] D. Arrivault, D. Benielli, F. Denis, and R. Eyraud, "Scikit-splearn: a toolbox for the spectral learning of weighted automata compatible with scikit-learn," in *Conférence francophone sur l'Apprentissage Aurtomatique*, 2017.