Inseparable time-crystal geometries on the Möbius strip

Krzysztof Giergiel,¹ Arkadiusz Kuroś,¹ Arkadiusz Kosior,^{1,2} and Krzysztof Sacha¹

¹ Instytut Fizyki Teoretycznej, Uniwersytet Jagielloński,

ulica Profesora Stanisława Lojasiewicza 11, PL-30-348 Kraków, Poland

²Max-Planck-Institut für Physik Komplexer Systeme,

Nöthnitzer Strasse 38, D-01187, Dresden, Germany

(Dated: November 3, 2021)

Description of periodically and resonantly driven systems can lead to solid state models where condensed matter phenomena can be investigated in time lattices formed by periodically evolving Wannier-like states. Here, we show that different two-dimensional time lattices with the Möbius strip geometry can be realized for ultra-cold atoms bouncing between two periodically oscillating mirrors. Effective interactions between atoms loaded to a lattice can be long-ranged and can be controlled experimentally. As a specific example we show how to realize a Lieb lattice model with a flat band and how to control long-range hopping of pairs of atoms in the model.

Introduction. In the last few decades, the engineering of elaborate lattice geometries has been a prominent subject of both theoretical and experimental research in ultra-cold atoms [1, 2]. Recent experimental techniques enable to create periodic optical potentials of various dimensions and geometries [3-5]. However, the realization of non-trivial topological geometries in such systems is challenging. The Möbius strip topology can be implemented by using a synthetic lattice that combines real-space dimensions and internal degrees of freedom of atoms [6, 7], nevertheless, the synthetic dimension is limited by a number of atomic internal states. In recent years, there has been an increasing interest in time crystals and modeling crystalline structures in periodically driven systems [8-44] (for reviews see [45-48]). This opens a path to realize temporal analogs of convenient condensed matter physics and explore novel phenomena present exclusively in the time dimension.

In this Letter we propose an ultra-cold atom setup for engineering two dimensional (2D) time crystalline structures of various geometries on the Möbius strip. As a specific example, we show how to realize a Lieb lattice model with a flat band [49–53], where the particle dynamics is governed solely by interactions. Despite the fact that the original interactions between atoms are zero-ranged, the effective interactions in the Lieb model are long-ranged and can be controlled with the help of periodic modulation of the atomic s-wave scattering length [54]. This creates a possibility of studying exotic flat band manybody physics. In the following, we present a step by step procedure how to construct inseparable time crystalline structures with the Möbius topology concentrating on a specific example of a Lieb lattice model.

Classical approach. Let us consider a classical particle bouncing between two mirrors that oscillate with the frequency ω in the presence of the gravitational field. The mirrors, located around x = 0 and x - y = 0, form a wedge with the angle 45° (Fig. 1). In the gravitational units [55, 56], the Hamiltonian reads

$$H = H_0 + F \left[x + f_x(t) \right] + F \left[y - x + f_{y-x}(t) \right], \quad (1)$$

where $H_0 = (p_x^2 + p_y^2)/2 + x + y$, F is a function that models the repulsive potential of the mirrors (in the following we assume a hard wall potential), $f_x(t)$ and $f_{y-x}(t)$ are T-periodic functions with $T = 2\pi/\omega$.

In the theoretical description, it is convenient to switch from the laboratory frame to the frame oscillating with mirrors [57]. Then, the Hamiltonian takes the form

$$H = H_0 + V_{x+y} + V_y, (2)$$

where $V_{x+y} = (x+y)f''_x(t)$ and $V_y = yf''_{y-x}(t)$, with the constraint $y \ge x \ge 0$ coming from the hard wall potential (for a Gaussian shaped mirror potential see [58]). When a particle hits a mirror, the component of the momentum parallel to the mirror remains unchanged while the perpendicular component is reversed in the opposite direction. Thus, when a particle collides with the vertical mirror, the Cartesian momenta are exchanged $p_x \leftrightarrows p_y$, whereas when a particle hits the other mirror p_y remains the same but $p_x \rightarrow -p_x$, see Fig. 1.

Consider first the static mirrors. To find how to describe a particle confined in the wedge with the angle 45° one can start with the problem of two perpendicular mirrors as in Fig. 1. When the angle between two mirrors is 90° , the system is separable in the Cartesian coordinate frame and it is convenient to switch to the actionangle variables I_{α} and θ_{α} corresponding to the $\alpha = x$ and $\alpha = y$ degrees of freedom. Then, the unperturbed Hamiltonian H_0 depends on the actions I_{α} only [59, 60]. The dynamics of the angles is given by Hamilton's equations $\dot{\theta}_{\alpha} = \partial H_0 / \partial I_{\alpha} \equiv \Omega_{\alpha}(I_{\alpha})$, where $\Omega_{\alpha}(I_{\alpha})$ are the frequencies of motion along the x and y directions. Since the actions I_{α} are constants of motion, the solution for the angles are trivial, $\theta_{\alpha}(t) = \Omega_{\alpha}(I_{\alpha})t + \theta_{\alpha}(0) \pmod{2\pi}$. Motion of a particle is confined on the surface of a twodimensional invariant torus. If the frequencies are commensurable, i.e. $k_x \Omega_x(I_x) = k_y \Omega_y(I_y)$ where k_x and k_y

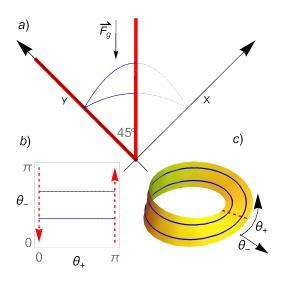


FIG. 1: (a) A geometry of the system where a particle in the presence of the gravitational force \vec{F}_g is bouncing between two mirrors (thick red lines) forming a 45° wedge. (b) If the mirrors do not oscillate, a set of trajectories (a sample trajectory shown in blue) corresponding to equal energies $E_x = E_y$ cover a region with $\theta_{\pm} \in [0, \pi)$. In a collision with the vertical mirror, i.e. at $\theta_+ = \pi$, the momenta components of a particle are exchanged what actually reverses the direction of the momentum vector $p_{x,y} \to -p_{x,y}$ because for $E_x = E_y$ we have $p_x = -p_y$. This results in $\theta_{\pm} \to \pi - \theta_{\pm}$. These conditions identify points $\{\theta_+ = \pi, \theta_-\} = \{\theta_+ = 0, \pi - \theta_-\}$ and actually define the Möbius strip geometry (c).

are integer numbers, then trajectories of a particle are periodic orbits. In such a case the system is classically degenerate and there exists the third independent integral of motion $I_{\theta} = (k_y \theta_y - k_x \theta_x) \pmod{2\pi}$ and a periodic orbit can be described by a single frequency only [61–65].

In this Letter we consider the periodic trajectories of a particle which are symmetric with respect to the vertical mirror. It implies that the initial conditions correspond to equal energies of the x and y degrees of freedom, i.e. $E_x = E_y$ (or equivalently $I_x = I_y$) and thus $\Omega_x(I_x) = \Omega_y(I_y)$. To reduce the number of frequencies we perform a canonical transformation from $(I_\alpha, \theta_\alpha)$ to new variables (I_{\pm}, θ_{\pm}) [66]. The equations of motion in such variables have the form $\dot{I}_{\pm} = 0$, $\dot{\theta}_{-} = 0$ and $\dot{\theta}_{+} = \Omega_{+}(I_{+})$ where $I_{-} = I_y - I_x = 0$ and the value of the action $I_{+} = I_x + I_y$ determines the frequency of a periodic orbit [63]. Thus, θ_{+} describes the motion along a periodic orbit while θ_{-} is a constant.

Let us come back to the wedge with the angle 45°, where the motion is restrained to $y \ge x$ (or $0 < \theta_+ \le \pi$). When a particle bounces off a vertical mirror, then the Cartesian momenta are exchanged $p_x \leftrightarrows p_y$. For a symmetric case, i.e. for $E_x = E_y$, we have $p_x = -p_y$ and therefore $p_\alpha \to -p_\alpha$ at y = x, or equivalently $\theta_{\pm} \to \pi - \theta_{\pm}$ at $\theta_+ = \pi$. The latter exchange identifies the points $\{\theta_+ = \pi, \theta_-\} = \{\theta_+ = 0, \pi - \theta_-\}$ and actually defines the Möbius strip geometry (see Fig. 1).

Now, let us turn on the oscillations of the mirrors with the frequency ω that fulfills the s : 1 resonant condition, i.e. $\omega = s\Omega_+(I^0_+)$ where s is an integer number, I^0_+ is the resonant value of the action I_+ and $I_- = I_-^0 = 0$. When we perform a canonical transformation to the moving frame, $\Theta_+ = \theta_+ - \Omega_+ t$, $\Theta_- = \theta_-$ and $P_{\pm} = I_{\pm} - I_{\pm}^0$, all dynamical variables evolve slowly if we choose initial conditions close to the resonant orbits, i.e. if $P_{\pm} \approx 0$. Then, we may average the Hamiltonian over time keeping fixed all dynamical variables which leads to the timeindependent effective Hamiltonian that describes the motion of a particle close to the resonant orbit. While performing the averaging we keep Θ_{\pm} fixed but for any t when $\theta_+ = \Theta_+ + \Omega_+ t$ reaches π we have to switch $\Theta_{\pm} \rightarrow \pi - \Theta_{\pm}$ which is required by the Möbius strip geometry. Such a secular perturbation approach can be applied to any s: 1 resonance and various periodic driving $f_x(t)$ and $f_{y-x}(t)$.

Here we concentrate on the even resonance numbers s and $f_x(t) = -(\lambda_1/\omega^2)\cos(\omega t) - (\lambda_2/\omega^2)\cos(2\omega t)$ and $f_{y-x}(t) = (\lambda_3/\omega^2)\cos(2\omega t + \phi)$ which lead to the following effective Hamiltonian [66]

$$H_{\rm eff} = -\frac{P_-^2 + P_+^2}{2|m_{\rm eff}|} - \frac{\lambda_2}{2\omega^2} \cos\left(2s\Theta_+\right) \cos\left(2s\Theta_-\right)$$

$$-\frac{2\lambda_1}{\omega^2} \cos(s\Theta_+) \cos(s\Theta_-) + \frac{\lambda_3}{4\omega^2} \cos\left(2s\Theta_+ + \phi\right),$$
(3)

with flips $\Theta_{\pm} \rightarrow \pi - \Theta_{\pm}$ at $\Theta_{+} = \pi$, where $|m_{\rm eff}| = (3I_{0+})^{4/3}/(2\pi^2)^{1/3}$. The effective Hamiltonian (3) describes a particle with the negative effective mass $-|m_{\rm eff}|$ moving on the Möbius strip in the presence of an inseparable lattice potential. Fig. 2 presents two examples of such a potential. In the remaining part of the letter we focus on the Lieb lattice case [Fig. 2(b)] as a concrete example.

Quantum approach. In order to obtain a quantum description of a particle resonantly bouncing between the mirrors one can either quantize the classical Hamiltonian (3), i.e. replace $P_{\pm} \rightarrow -i\partial/\partial\Theta_{\pm}$, or apply the fully quantum secular approximation method. The latter is a more systematic quantum description which allows us to easily incorporate the boundary conditions on the mirrors and particle interactions.

In the quantum secular approximation method we find the Floquet states of the system (eigenstates of the Floquet Hamiltonian $H_F = H - i\partial_t$) corresponding to the classical s:1 resonant dynamics. In the case of perpendicular mirrors one can define a Hilbert space basis as a product of the eigenstates ϕ_n of the 1D problem of a particle bouncing on a static mirror, i.e. $(p_x^2/2 + x)\phi_n =$ $E_n\phi_n$. When the angle between the mirrors is 45° , in order to guarantee that any wavefunction vanishes along the vertical mirror (Fig.1), we antisymmetrize the basis, i.e., define $\psi_{nm}(x, y) \propto \phi_n(x)\phi_m(y) - \phi_m(x)\phi_n(y)$ with

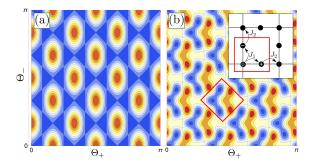


FIG. 2: Examples of the effective potential in Eq. (3). Dark blue color represents areas around maxima of the effective potential which correspond to the lowest energies of a particle with a negative effective mass. The geometry of the $\{\Theta_+, \Theta_-\}$ space is the Möbius strip geometry as in Fig. 1. (a): The effective potential for $\lambda_3/\lambda_1 = 4$, $\lambda_2 = 0$ and $\phi = 0$ creates a hexagonal lattice structure [3, 4]. (b): Maxima of the effective potential for $\lambda_2/\lambda_1 = 4$, $\lambda_3/\lambda_2 = 1.62$ and $\phi = \pi/4$ correspond to the the Lieb lattice with a well separated central flat band. A unit cell (red square) of the Lieb lattice is composed of three sites. Inset: A tunneling structure in the Lieb lattice.

n > m. The resonant Hilbert subspace corresponds to the set of states ψ_{nm} for which the differences of the 1D eigenenergies $E_{n\pm 1} - E_n$ and $E_{m\pm 1} - E_m$ are close to ω/s . Switching to the rotating frame by means of the unitary transformation $e^{-(\hat{m}+\hat{n})\omega t/s}$ and neglecting timeoscillating terms we obtain the matrix elements of the effective secular Floquet Hamiltonian H_F . As long as $I_+^0 \gg 1$, the matrix elements of H_F in the resonant subspace match perfectly the matrix elements of the quantized Hamiltonian, Eq. (3) [67].

In the moving frame, the quantized Hamiltonian (3) describes a particle in a spatially periodic potential on a Möbius strip. In the lab frame when we locate a detector close to the resonant orbit (i.e. we fix $\theta_{x,y}$ and $I_{\pm} \approx I_{\pm}^{0}$), the probability of clicking of the detector in time reproduces a cut of the probability density in the $\{\Theta_x, \Theta_y\}$ space along a line $\Theta_y = \Theta_x + \theta_y - \theta_x$ because the transformation between the lab and moving frames is linear $\Theta_{x,y} = \theta_{x,y} - \omega t/s$.

We concentrate on an example where maxima of the effective potential in the Hamiltonian [Eq. (3)] with the negative effective mass correspond to the Lieb lattice [Fig. 2(b)]. The Lieb lattice is a Bravais lattice with a three point basis, and therefore the lattice sites can be labeled by a unit cell index j and an intra cell index $\beta = 0, \pm$, see Fig. 2(b). Description of the lowest energy manifold of the effective Hamiltonian can be reduced to the tight-binding model

$$H_F \approx -J_1 \sum_{i,\beta=\pm} \hat{a}_{i,0}^{\dagger} \hat{a}_{i,\beta} - J_2 \sum_{\langle ij \rangle,\beta=\pm} \hat{a}_{i,0}^{\dagger} \hat{a}_{j,\beta} + \text{H.c.} \quad (4)$$

where $\hat{a}_{i,\beta}/\hat{a}_{i,\beta}^{\dagger}$ are bosonic operators that annihi-

late/create a particle in the Wannier states $W_{i,\beta}(\Theta_x, \Theta_y)$. J_1 and J_2 are intra- and intercell tunneling amplitudes respectively, cf. Fig. 2(b). As long as $J_1 \neq J_2$, eigenvalues of Eq. (4) form three separated bands, where the central one is flat [53, 68]. In the flat band group velocity is zero and consequently the transport in the flat band is totally ceased unless there are interactions between particles. In the next paragraph, we will focus on the physics of interacting bosons in the flat band.

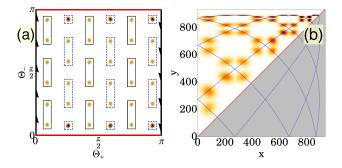


FIG. 3: Panel (a): Probability density of the Wannier states w_i belonging to the flat band of the effective Lieb lattice potential, cf. Fig. 2(b). Most of the Wannier states (enclosed by rectangles) are superpositions of two localized wavepackets. (Note that some Wannier states at the edge of the Möbius strip are composed of single localized wavepackets). Panel (b): Same as in (a) but in the laboratory frame and in the Cartesian coordinates at $t = \omega \pi/5$. It is worth stressing that wavepackets corresponding to the same Wannier states are not necessarily neighbors in the laboratory frame and, for the sake of clarity, the rectangles present in (a) are not plotted in (b). Both panels correspond to s = 6, $\omega = 0.315$, $\lambda_1 = 2.48 \cdot 10^{-4}$, $\lambda_2 = 9.9 \cdot 10^{-4}$, $\lambda_3 = 1.61 \cdot 10^{-3}$ and $\phi = \pi/4$ in Eq. (3).

Quantum many-body physics in the flat band. In the previous paragraph we have shown how to realize an effective potential in the $\{\Theta_+, \Theta_-\}$ space, where a localized particle tunnels between the Wannier states $W_{j,\beta}(\Theta_+, \Theta_-)$ centered at the sites of the Lieb lattice [Eq. (4)]. The eigenstates of the flat band can be chosen as the maximally localized Wannier states w_j . For $J_1/J_2 \gg 1$, the Wannier states w_j spanning the flat band can be approximated by superpositions of two localized states, i.e. $w_j \approx (W_{j,+} - W_{j,-})/\sqrt{2}$, for the bulk states, and $w_j \approx W_{j,\pm}$ for the states close to the edge of the Möbius strip, see Fig. 3.

Hopping of bosons in the flat band can only happen if there are interactions between them. In ultra-cold atoms, the interactions are zero-range and we assume that the interaction energy per particle is much smaller than the energy gaps between the flat and adjacent bands. Then, we may still restrict to the flat band only and the effective Floquet Hamiltonain reads

$$H_F = \frac{1}{sT} \int_0^{sT} dt \int dx dy \, \hat{\psi}^{\dagger} \left(H - i\partial_t + \frac{g_0}{2} \hat{\psi}^{\dagger} \hat{\psi} \right) \hat{\psi}$$

$$\approx \sum_{ijkl} U_{ijkl} \hat{b}_i^{\dagger} \hat{b}_j^{\dagger} \hat{b}_k \hat{b}_l + \text{const}, \qquad (5)$$

where *H* is a single particle Hamiltonian of Eq. (2), $\hat{\psi} \approx \sum_{i=1}^{s(s+1)/2} w_i \hat{b}_i$ with the bosonic operators $[\hat{b}_i, \hat{b}_j^{\dagger}] = \delta_{ij}$, and $U_{ijkl} = (sT)^{-1} \int dt \ g_0 \ u_{ijkl}(t)$ with

$$u_{ijkl}(t) = \int dxdy \ w_i^* w_j^* w_k w_l. \tag{6}$$

In the lab frame, the Wannier states $w_i(x, y, t)$ of the flat band are superpositions of localized wave packets evolving periodically with the period sT. Indices i, j, \ldots label sites of the effective square lattice which correspond to a unit cell index of the Lieb lattice, cf. Fig. 3. In the course of time evolution different localized wavepackets can overlap in the lab frame at different moments of time. The strength g_0 of the atom-atom interactions depends on the s-wave scattering length and can be controlled by means of the Feshbach resonance. Suppose that g_0 is periodically modulated in time, i.e. $g_0(t) = g_0(t+sT)$. The interaction strength $g_0(t)$ can be turned on only for a moment of time when specific Wannier states overlap in the lab frame. Thus, we can engineer the interaction coefficients U_{ijkl} in the flat band system, Eq. (5), almost at will which allows one to explore different exotic flat band models. Let us analyze what kinds of the models are attainable in flat band of the the Lieb lattice potential presented in Fig. 2(b).

Even if the localized wavepackets belonging to Wannier states w_i , w_j , w_k and w_l overlap in the lab frame at a certain moment of time, it does not necessarily mean that the corresponding $u_{ijkl}(t)$ in (6) is not zero. An atom which occupies a localized wavepacket is characterized by a quite well defined momentum and if the sum of the momenta of two atoms before and after a collision at t is not conserved, the corresponding $u_{ijkl}(t)$ vanishes. If, however, $u_{ijkl}(t)$ does not vanish at a certain time moment t, then, we can get the interaction coefficient U_{ijkl} as we wish by choosing an appropriate $g_0(t)$. In the case of the flat band of the Lieb lattice presented in Fig. 2(b), the effective selection rules for non-vanishing $u_{ijkl}(t)$ are described in Fig. 4.

To sum up, apart from the simultaneous hopping of pairs of atoms described in Fig. 4, on-site and long-range density-density interactions can be present in the flat band but no density induced tunneling is allowed. Taking into account all possible processes, a general many-body effective Floquet Hamiltonian in the flat band becomes

$$H_F = \sum_i U_i \hat{n}_i (\hat{n}_i - 1) - \sum_{\{ijkl\}} J_{ijkl} \hat{b}_i^{\dagger} \hat{b}_j^{\dagger} \hat{b}_k \hat{b}_l, \quad (7)$$

where $\hat{n}_i = \hat{b}_i^{\dagger} \hat{b}_i$. The first sum describes the on-site interactions with the coupling strengths $U_i = U_{iiii}$ while the second sum, with terms proportional to J_{ijkl} =

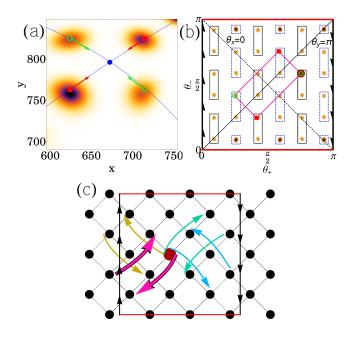


FIG. 4: (a): Four encountering localized wavepackets (in the lab frame and in the Cartesian coordinates) belonging to four different Wannier states w_i of the flat band. Suppose that two atoms initially occupy two of the four wavepackets and after a collision they are transferred to the other two wavepackets. The corresponding coefficient $u_{ijkl}(t)$ in (6) does not vanish if the sum of the momenta of two atoms before and after the collision is conserved. (b): The Wannier states of the flat band in the lab frame for a certain moment of time [compare with Fig. 3(a)]. In the course of time evolution the entire structure is moving uniformly along the θ_+ axis and fulfills the Möbius strip boundary conditions. Corners of a symmetrically located rectangle (wrt the diagonal and antidiaginal of the plot) correspond to the same position in the Cartesian space $\{x, y\}$ but to four different pairs of the Cartesian momenta $\{\pm p_x, \pm p_y\}$ [69]. Thus, if at a certain moment of time four localized wavepackets are at the corners of a certain symmetric rectangle, we have a guarantee that a collision of two atoms which leads to a non-vanishing $u_{ijkl}(t)$ is possible. If a $u_{ijkl}(t)$ does not vanish, the corresponding coefficient U_{ijkl} (which determines hopping of a pair of atoms in the Lieb lattice) can be non-zero. (c): The effective lattice of the flat band (dots correspond to the Wannier states w_i) where the horizontal direction is related to the direction along the Möbius strip while the vertical one to the perpendicular direction, cf. Fig. 1(c). Arrows with the same color and style indicate hopping of pairs of atoms that involve annihilation of one atom in the site indicated by the brown dot. Only hopping which correspond to the rectangles in (b) are shown. Note that for illustrative purposes we have copied two columns on both sides of the lattice.

 $4U_{ijkl}|_{i\neq j}$, is responsible for the long-range densitydensity interactions and the simultaneous hopping of pairs of atoms. In Fig. 4 we illustrate the simultaneous hopping of atoms by only two lattice sites and other possible kinds of hopping are shown in [69]. Studies of many-body phases of the Lieb model we describe here is beyond the scope of the present letter.

Conclusions and perspectives. In this letter we show that a very simple setting of two oscillating mirrors has a potential for the realization of non-equilibrum many-body physics on inseparable lattices with the Möbius strip geometry. Our system reduces to a time lattice where localized wavpackets are moving along classical resonant orbits and by controlling motion of the mirrors one is able to change the geometry of the lattice. The lattices can be inseparable and the effective interactions between ultra-cold atoms loaded to the lattices can be engineered which allows one to investigate a wide range of interaction induced phenomena. As a specific example we have shown how to realize the Lieb lattice with a flat band and how to control long-range hopping of pairs of atoms in the flat band.

Our results open up new perspectives for the exploration of interaction induced phenomena, which are inaccessible by standard platforms. Future directions of research include the study of non-equilibrium phases and phenomena of the many body Hamiltonian (7). In particular, it would be interesting to investigate ergodicity breaking and many-body scars with constrained manybody dynamics without full lattice transnational symmetry. Furthermore, it is also possible to follow the approach of Ref. [70], and focus on many body bound states of interacting particles on engineered effective lattices.

Acknowlegement. KG and A. Kuroś contributed equally to the present work. This work was supported by the National Science Centre, Poland via Projects No. 2016/20/W/ST4/00314 and No. 2019/32/T/ST2/00413 (KG), QuantERA Programme No. 2017/25/Z/ST2/03027 (A. Kuroś) No. 2018/31/B/ST2/00349 (A. Kosior), No. 2018/31/B/ST2/00349 (KS). KG acknowledges the support of the Foundation for Polish Science (FNP).

SUPPLEMENTAL MATERIAL

In the Supplemental Material, we present details of the classical analysis of a single particle bouncing resonantly between two oscillating mirrors which form the wedge with a angle 45° . We also explain how to obtain the tight-binding model that describes the flat band of the Lieb lattice on a Möbius strip. Moreover, we present what kinds of pair hopping can be induced by contact interactions between ultra-cold atoms that are loaded in the flat band Hilbert space of the Lieb lattice.

UNPERTURBED PROBLEM

If the mirrors are static and form a wedge with the angle 90° or 45° , the system is classically integrable [71, 72].

The case with the perpendicular mirrors is separable in Cartesian coordinates because the corresponding energies E_x and E_y are integrals of motion. Then, it is quite easy to obtain the action-angle variables which turn out to be also convenient in theoretical analyses of the wedge with the angle 45°.

Perpendicular mirrors

The unperturbed Hamiltonian,

$$H_0(x, y, p_x, p_y) = \frac{p_x^2}{2} + x + \frac{p_y^2}{2} + y, \qquad (S.1)$$

where $x, y \geq 0$, in the action-angle variables $(I_x, I_y, \theta_x, \theta_y)$ depends on the actions only [59, 60]

$$H_0(I_x, I_y) = \frac{(3\pi)^{2/3}}{2} \left(I_x^{2/3} + I_y^{2/3} \right), \qquad (S.2)$$

where

$$I_{\alpha} = \frac{(2E_{\alpha})^{3/2}}{3\pi}, \quad \theta_{\alpha} = \pi \left(1 - \frac{p_{\alpha}}{\sqrt{2E_{\alpha}}}\right), \quad (S.3)$$

with $\alpha = x, y$. The actions I_{α} are constants of motion and the angles θ_{α} evolve linearly in time $\theta_{\alpha} = \Omega_{\alpha}(I_{\alpha})t + \theta_{\alpha}(0) \pmod{2\pi}$, where $\Omega_{\alpha}(I_{\alpha}) = \partial H_0/\partial I_{\alpha} = \pi^{2/3}/(3I_{\alpha})^{1/3}$ are the frequencies of motion of a particle along the x and y directions. The canonical transformation from the action-angle variables to the Cartesian coordinates is given by

$$\alpha = \frac{(3I_{\alpha}\pi^2)^{2/3}}{2}(2\pi - \theta_{\alpha})\theta_{\alpha}, \qquad (S.4)$$

and

$$p_{\alpha} = \left(\frac{3I_{\alpha}}{\pi^2}\right)^{1/3} (\pi - \theta_{\alpha}).$$
 (S.5)

In the Letter we consider the symmetric case where the unperturbed energies E_x and E_y corresponding to the x and y degrees of freedom are equal $E_x = E_y$ and consequently $I_x = I_y$. In this case the system is classically degenerate and both the frequencies are identical $\Omega_x(I_x) = \Omega_y(I_y)$. We can switch from the variables $(I_\alpha, \theta_\alpha)$ to a new set of the action-angle variables (I_\pm, θ_\pm) where for $E_x = E_y$ one of the new frequencies is zero [63]

$$\theta_{+} = \frac{\theta_{x} + \theta_{y}}{2} + \pi h(\theta_{x} - \theta_{y}) \operatorname{sign}(2\pi - \theta_{x} - \theta_{y}),$$
(S.6)

$$\theta_{-} = \frac{\theta_y - \theta_x}{2} + \pi h(\theta_x - \theta_y), \qquad (S.7)$$

$$I_{\pm} = I_y \pm I_x, \tag{S.8}$$

where h(x) is the Heaviside step function, $\theta_+ \in [0, 2\pi)$ and $\theta_- \in [0, \pi)$. The Hamiltonian H_0 in the new variables has the form

$$H_0(I_+, I_-) = \frac{1}{2} \left(\frac{3\pi}{2}\right)^{2/3} \left[(I_+ + I_-)^{2/3} + (I_+ - I_-)^{2/3} \right],$$
(S.9)

where for $I_x = I_y$ we obtain $I_+ = 2I_x$, $I_- = 0$ and $\theta_+ = \Omega_+(I_+, I_-)t + \theta_+(0)$ while θ_- = constant. Indeed, one can easily see that

$$\Omega_{+}(I_{+}, I_{-}) = \left. \frac{\partial H_{0}}{\partial I_{+}} \right|_{I_{-}=0} = \left(\frac{2\pi^{2}}{3I_{+}} \right)^{1/3}, \qquad (S.10)$$

while

$$\Omega_{-}(I_{+}, I_{-}) = \left. \frac{\partial H_{0}}{\partial I_{-}} \right|_{I_{-}=0} = 0.$$
 (S.11)

For the sake of completeness, the inverse transformation, i.e. from (I_{\pm}, θ_{\pm}) to $(I_{\alpha}, \theta_{\alpha})$, reads

$$\theta_x = \theta_+ - \theta_- + 2\pi h(\theta_- - \theta_+), \qquad (S.12)$$

$$\theta_y = \theta_+ + \theta_- - 2\pi h(\theta_- + \theta_+ - 2\pi),$$
 (S.13)

$$I_x = \frac{1}{2}(I_+ - I_-),$$
 (S.14)

$$I_y = \frac{1}{2}(I_+ + I_-).$$
 (S.15)

Wedge with an angle 45°

The action-angle variables introduced in the previous subsection are useful to identify the topology of the phase space in the case of the wedge with the angle 45°. Due to the presence of the vertical mirror one should impose extra conditions which are not captured by the definition of the $(I_{x,y}, \theta_{x,y})$ and (I_{\pm}, θ_{\pm}) variables. Such conditions correspond to the constraint $y \ge x$ which for $I_x = I_y$ reduces to $(\theta_x - \theta_y)(\theta_x + \theta_y - 2\pi) \ge 0$ and $\pi - \theta_+ \ge 0$. Moreover, at y = x both the momenta are reversed in the opposite directions, $p_\alpha \to -p_\alpha$, which implies the Möbius strip geometry in the $\{\theta_x, \theta_y\}$ (or $\{\theta_+, \theta_-\}$) space (see Fig. 5 and Fig. 1 in the Letter).

PERIODICALLY OSCILLATING MIRRORS

When the mirrors oscillate with the frequency ω we are interested in the motion of a particle in the vicinity of a periodic orbit corresponding to the unperturbed energies $E_x = E_y$. The period of the orbit $2\pi/\Omega_+(I^0_+, I^0_-)$, cf. (S.10), is *s* times longer than the driving period $2\pi/\omega$ where I^0_+ is the resonant value of the action I_+ while the resonant value of the other action $I_- = I^0_- = 0$. Let us switch to the frame moving along such an orbit

$$\Theta_+ = \theta_+ - \Omega_+ t, \qquad (S.16)$$

$$\Theta_{-} = \theta_{-}. \tag{S.17}$$

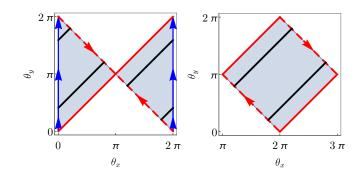


FIG. 5: Möbius strip in the θ_x and θ_y variables. Left panel: the condition $y \ge x$ entails the restricted phase space domain $(\theta_x - \theta_y)(\theta_x + \theta_y - 2\pi) \ge 0$ introducing new boundaries. The hard boundary (red solid) corresponds to trajectories along with the vertical mirror (x = y). The later defines the Möbius strip. See also Fig. 1 in the Letter for a similar construction in the θ_{\pm} variables. Black lines shows an example of a typical trajectory on the Möbius strip.

For actions I_+ and I_- close to the resonant values I^0_+ and $I^0_- = 0$, respectively, all variables, i.e. I_{\pm} and Θ_{\pm} , change slowly. The Cartesian coordinates $x(I_{\pm}, \Theta_{\pm})$ and $y(I_{\pm}, \Theta_{\pm})$ can be expanded in the Fourier series

$$\alpha = \sum_{n=-\infty}^{\infty} c_n^{\alpha} (I_+, \Theta_-) e^{in(\Omega_+ t + \Theta_+)}, \qquad (S.18)$$

where

$$c_n^y = \begin{cases} \frac{I_+(2\pi^2 + 3\pi\Theta_- - 3\Theta_-^2)}{(2^53\pi^4)^{1/3}} & \text{if } n = 0, \\ -\frac{(3I_+)^{2/3}(\pi + (-1 + (-1)^n)\Theta_-)}{2^{2/3}n^2\pi^{7/3}} & \text{if } n \neq 0, \end{cases}$$
(S.19)

and

$$c_n^x = \begin{cases} \frac{I_+(2\pi^2 - 3\pi\Theta_- + 3\Theta_-^2)}{(2^5 3\pi^4)^{1/3}} & \text{if } n = 0, \\ -\frac{\pi(1 + e^{2in\Theta_-}) - e^{in\Theta_-}(\pi + (-1 + (-1)^n)\Theta_-)}{2^{2/3}n^2\pi^{7/3}(3I_+)^{-2/3}e^{in\Theta_-}} & \text{if } n \neq 0. \end{cases}$$
(S.20)

The full time-dependent Hamiltonian has a form

$$H = H_0 + V_{x+y} + V_y, (S.21)$$

where $H_0(I_+, I_-)$ is given in (S.9) and

$$V_{x+y}(I_{+}, I_{-}, \Theta_{+}, \Theta_{-}) = f_{x}''(t) \sum_{n=-\infty}^{\infty} (c_{n}^{x} + c_{n}^{y}) e^{in(\Omega_{+}t + \Theta_{+})},$$
(S.22)

and

$$V_y(I_+, I_-, \Theta_+, \Theta_-) = f_{y-x}''(t) \sum_{n=-\infty}^{\infty} c_n^y e^{in(\Omega_+ t + \Theta_+)}.$$
(S.23)

As an example and without loss of generality let us consider the following driving $f_{y-x}(t) = f_x(t) = \lambda/\omega^2 \cos(k\omega + \phi)$, where k is an integer number and ϕ an arbitrary phase. Assuming the resonance condition, i.e. $\omega = s\Omega_+(I^0_+, I^0_-)$ where s is an even integer number, we can carry out averaging of the Hamiltonian (S.21) over time keeping all dynamical variables fixed. However, we should remember that when for fixed Θ_{\pm} , the position variable in the lab frame $\theta_+ = \Theta_+ + \Omega_+ t$ reaches π we have to switch $\Theta_{\pm} \to \pi - \Theta_{\pm}$. The resulting effective potential reads

$$\langle V_{x+y} \rangle_t = \frac{2\lambda}{k^2 \omega^2} \cos(ks\Theta_+ + \phi) \cos(ks\Theta_-),$$
 (S.24)

and

$$\langle V_y \rangle_t = \frac{\lambda}{k^2 \omega^2} \cos(ks\Theta_+ + \phi).$$
 (S.25)

Performing the Taylor expansion of $H_0(I_+, I_-)$ around the resonant values I^0_{\pm} of the actions, we can express the entire effective Hamiltonian as follows (with a constant term omitted)

$$H_{\rm eff} \approx \frac{P_+^2 + P_-^2}{2m_{\rm eff}} + \frac{2\lambda}{k^2\omega^2}\cos(ks\Theta_+ + \phi)\cos(ks\Theta_-) + \frac{\lambda}{k^2\omega^2}\cos(ks\Theta_+ + \phi), \qquad (S.26)$$

with the identification of the points $\{\Theta_+ = \pi, \Theta_-\} = \{\Theta_+ = 0, \pi - \Theta_-\}$, where

$$m_{\rm eff}^{-1} = \left. \frac{\partial^2 H_0(I_+, I_-)}{\partial I_{\pm}^2} \right|_{I_{\pm} = I_{\pm}^0},\tag{S.27}$$

and $P_{\pm} = I_{\pm} - I_{\pm}^0$. The same Hamiltonian (S.26), but in the $(\Theta_x, \Theta_y, I_x, I_y)$ variables has the form

$$H_{\text{eff}} \approx \frac{P_x^2 + P_y^2}{2m_0} + \frac{\lambda}{k^2\omega^2} \cos\left(\frac{ks}{2}(\Theta_x + \Theta_y) + \phi\right) \\ + \frac{\lambda}{k^2\omega^2} \left[\cos(ks\Theta_x + \phi) + \cos(ks\Theta_y + \phi)\right],$$
(S.28)

with the constraint $\Theta_y(2\pi - \Theta_y) \geq \Theta_x(2\pi - \Theta_x)$, where $P_{x,y} = I_{x,y} - I_{x,y}^0$ and $m_0 = (\partial^2 H_0(I_x, I_y)/\partial I_{x,y}^2)|_{I_{x,y}=I_{x,y}^0}$.

LIEB LATTICE

Tight-binding approximation

If the mirrors, that form a wedge with the angle 45° , oscillate according to (cf. Eq. (1) in the Letter)

$$f_x(t) = -\frac{\lambda_1}{\omega^2}\cos(\omega t) - \frac{\lambda_2}{\omega^2}\cos(2\omega t), \quad (S.29)$$

$$f_{y-x}(t) = \frac{\lambda_3}{\omega^2} \cos(2\omega t + \phi), \qquad (S.30)$$

then, for $\lambda_2/\lambda_1 = 4$, $\lambda_3/\lambda_2 = 1.62$ and $\phi = \pi/4$, the classical effective Hamiltonian,

$$H_{\text{eff}} = -\frac{P_{-}^{2} + P_{+}^{2}}{2|m_{\text{eff}}|} - \frac{\lambda_{2}}{2\omega^{2}}\cos\left(2s\Theta_{+}\right)\cos\left(2s\Theta_{-}\right) -\frac{2\lambda_{1}}{\omega^{2}}\cos(s\Theta_{+})\cos(s\Theta_{-}) + \frac{\lambda_{3}}{4\omega^{2}}\cos\left(2s\Theta_{+} + \phi\right),$$
(S.31)

describes a particle in the Lieb lattice potential on a Möbius strip which is presented in Fig. 2(b) in the Letter.

In order to reduce the quantum description of the system to the tight-binding model, Eq. (4) in the Letter, we perform the quantum secular approximation approach. First we define the basis of antisymmetric states

$$\psi_{nm}(x,y) \propto \phi_n(x)\phi_m(y) - \phi_m(x)\phi_n(y),$$
 (S.32)

with n > m, where ϕ_n are eigenstates of the 1D problem of a particle bouncing on a static mirror. The basis states $\psi_{nm}(x, y)$ fulfill the proper boundary conditions on the mirrors. Next we switch to the rotating frame by means of the unitary transformation $e^{-i(\hat{m}+\hat{n})\omega t/s}$ and neglect time-oscillating terms which leads to the effective quantum Hamiltonian. Eigenenergies of the effective Hamiltonian form energy bands and we restrict to the Hilbert subspace of the first three bands. In order to define the Wannier states basis in such a subspace we define the plane wave representation of the basis states

$$\psi_{nm}(\Theta_x, \Theta_y) \propto \phi_n(\Theta_x)\phi_m(\Theta_y) - \phi_m(\Theta_x)\phi_m(\Theta_y),$$
(S.33)

where $\phi_n(\Theta_x) = \langle \Theta_x | \phi_n \rangle \propto e^{in\Theta_x}$ and $\phi_m(\Theta_y) = \langle \Theta_y | \phi_m \rangle \propto e^{im\Theta_y}$, and diagonalize the operators $e^{i\Theta_x}$ and $e^{i\Theta_y}$ within the subspace. The eigenstates of these operators are the Wannier states $W_{i,\beta}$, where *i* is a unit cell index, and $\beta = 0, \pm$ is a intra cell index, cf. Fig. 2(b) of the Letter. The Wannier states are localized wavepackets $W_{i,\beta}(x, y, t)$ which are moving along resonant orbits in the laboratory frame with the period *sT*. When we expand the bosonic field operator in the series of annihilation operators $\hat{a}_{i,\beta}$ which annihilate a boson in the Wannier states, i.e. $\hat{\psi}(x, y, t) \approx \sum_{i,\beta} W_{i,\beta}(x, y, t) \hat{a}_{i,\beta}$, we obtain the effective Hamiltonian (which is actually the Floquet Hamiltonian for non-interacting bosons) in the tight-binding form, Eq. (4) in the Letter, i.e.

$$H_F = \frac{1}{sT} \int_0^{sT} dt \int dx dy \, \hat{\psi}^{\dagger} \left(H - i\partial_t\right) \hat{\psi} \\\approx -J_1 \sum_{i,\beta=\pm} \hat{a}_{i,0}^{\dagger} \hat{a}_{i,\beta} - J_2 \sum_{\langle ij \rangle,\beta=\pm} \hat{a}_{i,0}^{\dagger} \hat{a}_{j,\beta} + \text{H.c.},$$
(S.34)

where we omitted constant terms. Single-particle spectrum of the tight-binding Hamiltonian (S.34) is shown in Fig. 6 and indicates the presence of three energy bands where the middle one is flat.

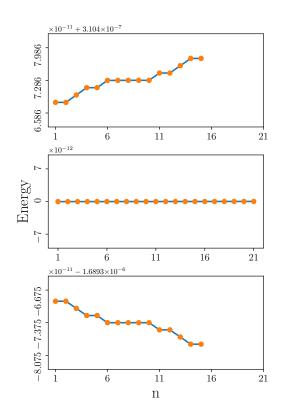


FIG. 6: Eigenenergies of the tight-binding Hamiltonian (S.34) for a single particle in the Lieb lattice in the case of s = 6, cf. (S.31). Three bands are formed where the middle one is flat. Top panel shows the upper band, middle panel the flat middle band and bottom panel the lower band. Ranges in the vertical axes are the same in all panels which allows us to demonstrate how flat the middle band is as compared to the band widths of the upper and lower bands. Note that the number of energy levels of the flat band is greater by s = 6 because lattice sites close to the edge of the Möbius strip belong to the Hilbert space of the bland band only.

We are interested in the flat band physics and in order to derive the tight-binding model restricted to the flat band we again perform diagonalization of the operators $e^{i\Theta_x}$ and $e^{i\Theta_y}$ but this time in the Hilbert subspace restricted to the eigenstates that belong to the flat band. The diagonalization results in a new set of Wannier states w_i which, for $J_1/J_2 \gg 1$, are either nearly identical with the former Wannier states $W_{i,\beta}$ or are superposition of two states $W_{i,+}$ and $W_{i,+}$, cf. Fig. 3(a) in the Letter.

If the contact interaction between bosons are present and the interaction energy per particle is much smaller than the energy gaps between the flat band and the adjacent bands, to describe the flat band physics we may truncate the bosonic field operator to the sum of the annihilation operators \hat{b}_i that annihilate a boson in the new Wannier states w_i , i.e. $\hat{\psi}(x, y, t) \approx \sum_{i=1}^{s(s+1)/2} w_i(x, y, t) \hat{b}_i$. It allows us to obtain the desired tight-binding model (Eq. (5) in the Letter) which describes dynamics of interacting bosons in the flat band, i.e.

$$H_F = \frac{1}{sT} \int_0^{sT} dt \int dx dy \,\hat{\psi}^{\dagger} \left(H - i\partial_t + \frac{g_0}{2} \hat{\psi}^{\dagger} \hat{\psi} \right) \hat{\psi} \\\approx \sum_{ijkl} U_{ijkl} \hat{b}_i^{\dagger} \hat{b}_j^{\dagger} \hat{b}_k \hat{b}_l + \text{const}, \qquad (S.35)$$

where

 $U_{ijkl} = \int_0^{sT} \frac{dt}{sT} g_0 u_{ijkl}(t), \qquad (S.36)$

with

$$u_{ijkl}(t) = \int dx dy \ w_i^*(x, y, t) \ w_j^*(x, y, t) \times w_k(x, y, t) \ w_l(x, y, t).$$
(S.37)

The interaction coefficients U_{ijkl} in (S.35), which actually determine hopping of pairs of bosons in the Lieb lattice, depend on the interaction strength g_0 which is proportional to the s-wave scattering length of ultra-cold atoms bouncing between the mirrors. Feshbach resonances allows one to change s-wave scattering by means of an external magnetic field. If g_0 is changing periodically in time, $g_0(t + sT) = g_0(t)$, then one can control which coefficients U_{ijlk} are significant and which negligible because different Wannier states overlap in the laboratory frame in different moments of time. However, even if four Wannier states w_i , w_j , w_k and w_l overlap at certain moment of time t, the coefficient $u_{ijkl}(t)$ in (S.37) can still vanish and consequently the corresponding U_{ijkl} will be zero. The Wannier states w_i consist of a single or two localized wavepackets $W_{i,\beta}$. An atom in a localized wavepacket $W_{i,\beta}$ is characterized by quite well defined momentum. If two atoms occupying different wavepackets collide at time moment t, then the coefficient $u_{ijkl}(t)$ does not vanish if the sum of the momenta of the atoms before and after the collision is conserved. It leads to simple selection rules for hopping of pairs of atoms in the Lieb lattice on a Möbius strip which are explained in Fig. 4 of the Letter. In Fig. 7 we illustrate all pair hopping which are possible in the Lieb lattice on the Möbius strip in the case of s = 6. At different moments of time wavepackets belonging to different Wannier states w_i overlap and different coefficients $u_{ijkl}(t)$ are non-zero.

References

[1] M. Lewenstein, A. Sanpera, and V. Ahufinger, Ultracold Atoms in Optical Lattices: Simulating Quantum

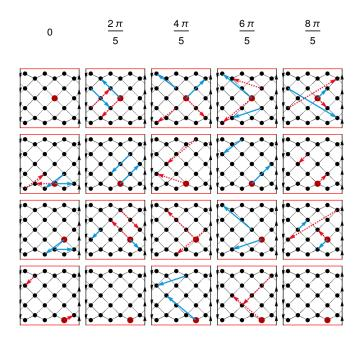


FIG. 7: Panels present all possible pair hopping between sites of the flat band of the Lieb lattice in the case of s = 6, cf. (S.31). Dots denote the Wannier states w_i of the flat band. Each column corresponds to a different moment of time indicated by the value of ωt on the top of the figure. At different ωt , different pair hopping are possible, i.e. different $u_{ijlk}(t)$ in (S.37) do not vanish. In each row different representative initial sites (indicated by brown dots) where one atom of a hopping pair is located are considered. Note that the Lieb lattice has the Möbius strip geometry and in order to glue together the left and right sides of each square, one has to first twist it so that the arrows of the both sides of a square point in the same direction.

Many-body Systems (Oxford University Press, 2017), ISBN 9780198785804, URL https://books.google.pl/ books?id=JsebjwEACAAJ.

- [2] A. Eckardt, Rev. Mod. Phys. 89, 011004 (2017), URL https://link.aps.org/doi/10.1103/RevModPhys.89. 011004.
- [3] L. Tarruell, D. Greif, T. Uehlinger, G. Jotzu, and T. Esslinger, Nature 483, 302 (2012), ISSN 1476-4687, URL https://doi.org/10.1038/nature10871.
- [4] P. Windpassinger and K. Sengstock, Reports on progress in physics 76, 086401 (2013).
- [5] A. Kosior and K. Sacha, Phys. Rev. A 87, 023602 (2013), URL https://link.aps.org/doi/10.1103/PhysRevA. 87.023602.
- [6] O. Boada, A. Celi, J. I. Latorre, and M. Lewenstein, Phys. Rev. Lett. **108**, 133001 (2012), URL https:// link.aps.org/doi/10.1103/PhysRevLett.108.133001.
- [7] O. Boada, A. Celi, J. Rodríguez-Laguna, J. I. Latorre, and M. Lewenstein, New Journal of Physics 17, 045007 (2015).
- [8] F. Wilczek, Phys. Rev. Lett. 109, 160401 (2012), URL http://link.aps.org/doi/10.1103/PhysRevLett.109. 160401.
- [9] L. Guo, M. Marthaler, and G. Schön, Phys. Rev. Lett.

111, 205303 (2013), URL https://link.aps.org/doi/ 10.1103/PhysRevLett.111.205303.

- [10] K. Sacha, Phys. Rev. A 91, 033617 (2015), URL http: //link.aps.org/doi/10.1103/PhysRevA.91.033617.
- [11] V. Khemani, A. Lazarides, R. Moessner, and S. L. Sondhi, Phys. Rev. Lett. **116**, 250401 (2016), URL http://link.aps.org/doi/10.1103/PhysRevLett.116. 250401.
- [12] D. V. Else, B. Bauer, and C. Nayak, Phys. Rev. Lett. 117, 090402 (2016), URL http://link.aps.org/doi/ 10.1103/PhysRevLett.117.090402.
- [13] N. Y. Yao, A. C. Potter, I.-D. Potirniche, and A. Vishwanath, Phys. Rev. Lett. 118, 030401 (2017), URL http://link.aps.org/doi/10.1103/PhysRevLett.118. 030401.
- [14] J. Zhang, P. W. Hess, A. Kyprianidis, P. Becker, A. Lee, J. Smith, G. Pagano, I.-D. Potirniche, A. C. Potter, A. Vishwanath, et al., Nature 543, 217 (2017), ISSN 0028-0836, letter, URL http://dx.doi.org/10.1038/ nature21413.
- [15] A. Lazarides and R. Moessner, Phys. Rev. B 95, 195135 (2017), URL https://link.aps.org/doi/10. 1103/PhysRevB.95.195135.
- [16] A. Russomanno, F. Iemini, M. Dalmonte, and R. Fazio, Phys. Rev. B 95, 214307 (2017), URL https://link. aps.org/doi/10.1103/PhysRevB.95.214307.
- [17] T.-S. Zeng and D. N. Sheng, Phys. Rev. B 96, 094202 (2017), URL https://link.aps.org/doi/10. 1103/PhysRevB.96.094202.
- [18] W. W. Ho, S. Choi, M. D. Lukin, and D. A. Abanin, Phys. Rev. Lett. **119**, 010602 (2017), URL https:// link.aps.org/doi/10.1103/PhysRevLett.119.010602.
- [19] B. Huang, Y.-H. Wu, and W. V. Liu, Phys. Rev. Lett. 120, 110603 (2018), URL https://link.aps.org/doi/ 10.1103/PhysRevLett.120.110603.
- [20] F. Iemini, A. Russomanno, J. Keeling, M. Schirò, M. Dalmonte, and R. Fazio, Phys. Rev. Lett. 121, 035301 (2018), URL https://link.aps.org/doi/10. 1103/PhysRevLett.121.035301.
- [21] R. R. W. Wang, B. Xing, G. G. Carlo, and D. Poletti, Phys. Rev. E 97, 020202 (2018), URL https://link. aps.org/doi/10.1103/PhysRevE.97.020202.
- [22] S. Pal, N. Nishad, T. S. Mahesh, and G. J. Sreejith, Phys. Rev. Lett. **120**, 180602 (2018), URL https://link.aps. org/doi/10.1103/PhysRevLett.120.180602.
- [23] J. Rovny, R. L. Blum, and S. E. Barrett, Phys. Rev. Lett. 120, 180603 (2018), URL https://link.aps.org/doi/ 10.1103/PhysRevLett.120.180603.
- [24] J. Rovny, R. L. Blum, and S. E. Barrett, Phys. Rev. B 97, 184301 (2018), URL https://link.aps.org/doi/ 10.1103/PhysRevB.97.184301.
- [25] J. Smits, L. Liao, H. T. C. Stoof, and P. van der Straten, Phys. Rev. Lett. **121**, 185301 (2018), URL https:// link.aps.org/doi/10.1103/PhysRevLett.121.185301.
- [26] L. Liao, J. Smits, P. van der Straten, and H. T. C. Stoof, Phys. Rev. A 99, 013625 (2019), URL https://link. aps.org/doi/10.1103/PhysRevA.99.013625.
- [27] F. M. Surace, A. Russomanno, M. Dalmonte, A. Silva, R. Fazio, and F. Iemini, Phys. Rev. B 99, 104303 (2019), URL https://link.aps.org/doi/10.1103/PhysRevB. 99.104303.
- [28] K. Mizuta, K. Takasan, M. Nakagawa, and N. Kawakami, Phys. Rev. Lett. **121**, 093001 (2018), URL https:// link.aps.org/doi/10.1103/PhysRevLett.121.093001.

- [29] K. Giergiel, A. Kosior, P. Hannaford, and K. Sacha, Phys. Rev. A 98, 013613 (2018), URL https://link. aps.org/doi/10.1103/PhysRevA.98.013613.
- [30] E. Lustig, Y. Sharabi, and M. Segev, Optica 5, 1390 (2018), URL http://www.osapublishing.org/optica/ abstract.cfm?URI=optica-5-11-1390.
- [31] A. Kosior and K. Sacha, Phys. Rev. A 97, 053621 (2018), URL https://link.aps.org/doi/10.1103/PhysRevA. 97.053621.
- [32] A. Kosior, A. Syrwid, and K. Sacha, Phys. Rev. A 98, 023612 (2018), URL https://link.aps.org/doi/ 10.1103/PhysRevA.98.023612.
- [33] K. Giergiel, A. Kuroś, and K. Sacha, Phys. Rev. B 99, 220303 (2019), URL https://link.aps.org/doi/ 10.1103/PhysRevB.99.220303.
- [34] A. Pizzi, J. Knolle, and A. Nunnenkamp, Phys. Rev. Lett. **123**, 150601 (2019), URL https://link.aps.org/ doi/10.1103/PhysRevLett.123.150601.
- [35] P. Liang, M. Marthaler, and L. Guo, New Journal of Physics 20, 023043 (2018).
- [36] R. W. Bomantara and J. Gong, Phys. Rev. Lett. 120, 230405 (2018), URL https://link.aps.org/doi/10. 1103/PhysRevLett.120.230405.
- [37] C. Fan, D. Rossini, H.-X. Zhang, J.-H. Wu, M. Artoni, and G. C. La Rocca, arXiv e-prints arXiv:1907.03446 (2019), 1907.03446.
- [38] V. K. Kozin and O. Kyriienko, Phys. Rev. Lett. 123, 210602 (2019), URL https://link.aps.org/doi/10. 1103/PhysRevLett.123.210602.
- [39] P. Matus and K. Sacha, Phys. Rev. A 99, 033626 (2019), URL https://link.aps.org/doi/10.1103/PhysRevA. 99.033626.
- [40] A. Pizzi, J. Knolle, and A. Nunnenkamp, arXiv e-prints arXiv:1910.07539 (2019), 1910.07539.
- [41] A. Syrwid, A. Kosior, and K. Sacha, Phys. Rev. Lett. 124, 178901 (2020), URL https://link.aps.org/doi/ 10.1103/PhysRevLett.124.178901.
- [42] A. Syrwid, A. Kosior, and K. Sacha, Phys. Rev. Research 2, 032038 (2020), URL https://link.aps.org/doi/10. 1103/PhysRevResearch.2.032038.
- [43] A. Russomanno, S. Notarnicola, F. M. Surace, R. Fazio, M. Dalmonte, and M. Heyl, Phys. Rev. Research 2, 012003 (2020), URL https://link.aps.org/doi/10. 1103/PhysRevResearch.2.012003.
- [44] A. Kuroś, R. Mukherjee, W. Golletz, F. Sauvage, K. Giergiel, F. Mintert, and K. Sacha, New Journal of Physics 22, 095001 (2020), URL https://doi.org/10. 1088%2F1367-2630%2Fabb03e.
- [45] K. Sacha and J. Zakrzewski, Rep. Prog. Phys. 81, 016401 (2018), URL https://doi.org/10.1088/1361-6633/aa8b38.
- [46] V. Khemani, R. Moessner, and S. L. Sondhi, arXiv eprints arXiv:1910.10745 (2019).
- [47] L. Guo and P. Liang, New Journal of Physics 22, 075003 (2020), URL https://doi.org/10.1088/ 1367-2630/ab9d54.
- [48] K. Sacha, *Time Crystals* (Springer International Publishing, Cham, 2020), ISBN 978-3-030-52523-1, URL https://doi.org/10.1007/978-3-030-52523-1.
- [49] S. Taie, H. Ozawa, T. Ichinose, T. Nishio, S. Nakajima, and Y. Takahashi, Science Advances 1 (2015), URL https://advances.sciencemag.org/content/1/ 10/e1500854.
- [50] A. Dauphin, M. Müller, and M. A. Martin-Delgado,

Phys. Rev. A **93**, 043611 (2016), URL https://link. aps.org/doi/10.1103/PhysRevA.93.043611.

- [51] D. Leykam, A. Andreanov, and S. Flach, Advances in Physics: X 3, 1473052 (2018), https://doi.org/10.1080/23746149.2018.1473052, URL https://doi.org/10.1080/23746149.2018.1473052.
- [52] M. Tylutki and P. Törmä, Phys. Rev. B 98, 094513 (2018), URL https://link.aps.org/doi/10. 1103/PhysRevB.98.094513.
- [53] S. Taie, T. Ichinose, H. Ozawa, and Y. Takahashi, Nature Communications 11, 257 (2020), ISSN 2041-1723, URL https://doi.org/10.1038/s41467-019-14165-3.
- [54] K. Giergiel, A. Miroszewski, and K. Sacha, Phys. Rev. Lett. **120**, 140401 (2018), URL https://link.aps.org/ doi/10.1103/PhysRevLett.120.140401.
- [55] A. Buchleitner, D. Delande, and J. Zakrzewski, Physics reports 368, 409 (2002), URL http: //www.sciencedirect.com/science/article/pii/ S0370157302002703.
- [56] We use the gravitational units, but assume that the gravitational acceleration is given by $g/\sqrt{2}$.
- [57] In order to switch from the laboratory frame to the coordinate frame where the mirrors do not move one should apply following canonical transformations $\tilde{x} = x + f_x(t)$, $\tilde{y} = y + f_x(t) + f_{y-x}(t)$, $\tilde{p}_x = p_x + f'_x(t)$, $\tilde{p}_y = p_y + f'_x(t) + f'_{y-x}(t)$. In the Letter, we drop tilde over variables.
- [58] K. Giergiel, T. Tran, A. Zaheer, A. Singh, A. Sidorov, K. Sacha, and P. Hannaford, New Journal of Physics 22, 085004 (2020), URL https://doi.org/10.1088/ 1367-2630/aba3e6.
- [59] L. Landau and E. Lifshitz, *Mechanics*, t. 1 (Elsevier Science, 1982), ISBN 9780080503479, URL https://books.google.pl/books?id=bE-9tUH2J2wC.
- [60] A. Lichtenberg and M. Lieberman, Regular and chaotic dynamics, Applied mathematical sciences (Springer-Verlag, 1992), ISBN 9783540977452, URL https:// books.google.pl/books?id=2ssPAQAAMAAJ.
- [61] H. Goldstein, C. Poole, and J. Safko, *Classical mechanics* (2002).
- [62] P. Stehle and M. Han, Physical Review 159, 1076 (1967).
- [63] M. Antonowicz, Journal of Physics A: Mathematical and General 14, 1099 (1981).
- [64] S. Weigert and H. Thomas, American journal of physics 61, 272 (1993).
- [65] W. Dittrich and M. Reuter, Classical and quantum dynamics (Springer, 1994).
- [66] See Supplemental Material for the detailed derivation of the effective Hamiltonian.
- [67] The matrix elements of (3) are calculated in the same basis ψ_{nm} but in the angle representation where $\langle \Theta_{x,y} | \phi_n \rangle = e^{in\Theta_{x,y}}$.
- [68] See Supplemental Material for the spectrum of the finite Lieb lattice and a description of a numerical procudure identifing the Wannier states w_j .
- [69] See Supplemental Material for the extended analysis of the selection rules for nonvanishing simultaneous tunnelng processes.
- [70] G. Salerno, G. Palumbo, N. Goldman, and M. Di Liberto, Phys. Rev. Research 2, 013348 (2020), URL https://link.aps.org/doi/10.1103/ PhysRevResearch.2.013348.
- [71] P. H. Richter, H. J. Scholz, and A. Wittek, Nonlinearity 3, 45 (1990), URL https://doi.org/10.1088%

2F0951-7715%2F3%2F1%2F004.

[72] M. P. Wojtkowski, Communications in mathematical

physics **126**, 507 (1990).