# MetaSCI: Scalable and Adaptive Reconstruction for Video Compressive Sensing

Zhengjue Wang<sup>†</sup>, Hao Zhang<sup>†</sup>, Ziheng Cheng, Bo Chen<sup>\*</sup> National Laboratory of Radar Signal Processing, Xidian University, Xian, China

{zhengjuewang, zhanghao\_xidian}@163.com, zhcheng@stu.xidian.edu.cn, bchen@mail.xidian.edu.cn

Xin Yuan\* Bell Labs, NJ USA

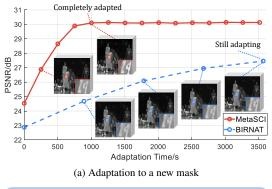
xyuan@bell-labs.com

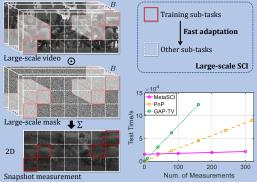
#### Abstract

To capture high-speed videos using a two-dimensional detector, video snapshot compressive imaging (SCI) is a promising system, where the video frames are coded by different masks and then compressed to a snapshot measurement. Following this, efficient algorithms are desired to reconstruct the high-speed frames, where the state-of-the-art results are achieved by deep learning networks. However, these networks are usually trained for specific small-scale masks and often have high demands of training time and GPU memory, which are hence **not flexible** to i) a new mask with the same size and ii) a larger-scale mask. We address these challenges by developing a Meta Modulated Convolutional Network for SCI reconstruction, dubbed MetaSCI. MetaSCI is composed of a shared backbone for different masks, and light-weight meta-modulation parameters to evolve to different modulation parameters for each mask, thus having the properties of fast adaptation to new masks (or systems) and ready to scale to large data. Extensive simulation and real data results demonstrate the superior performance of our proposed approach. Our code is available at https://github.com/xyvirtualgroup/MetaSCI-CVPR2021.

# 1. Introduction

High-speed video imaging system is desirable in our daily life, which often faces challenges in capturing and saving high-dimensional (HD) data, e.g., high memory, bandwidth and power demand. Inspired by compressive sensing (CS) [2, 5] techniques, video snapshot compressive imaging (SCI) has attracted much attention, which enjoys the advantages of low memory, low bandwidth, low power and potentially low cost [39]. The video SCI sys-





(b) MetaSCI for large-scale SCI reconstruction by fast adaptation

Figure 1: Illustration of the *fast adaptation* property of MetaSCI, as training on  $256 \times 256$  measurements and adapted to (a) a new  $256 \times 256$  measurement compressed by *different masks*, and (b) a  $768 \times 1792$  measurement compressed by large masks. The results in (a) is evaluated on a benchmark data, Kobe [15]. Compared with BIRNAT [4], a SOTA deep model, MetaSCI realizes much faster adaptation. In (b), we decompose the large-scale SCI reconstruction task into 21 sub-tasks without overlap. MetaSCI is trained on 4 sub-tasks, and then fast adapted to the others. After the adaptation stage, MetaSCI can realize real-time reconstruction using feed-forward mapping. By contrast, PnP [39] and GAP-TV [37], the only two existing methods suitable for large-scale SCI, need iterative optimization for every measurement.

<sup>&</sup>lt;sup>†</sup>Equal contributions. \* Corresponding authors.

tem constructs a pipeline of an optical hardware encoder and a software decoder [38]. In one exposure time, the optical encoder modulates the HD data via dynamic masks and then compresses multiple high-speed frames into a twodimensional (2D) snapshot measurement. The decoder, on the other hand, aims to recover or reconstruct the highspeed video frames using advanced algorithms. This paper focuses on video SCI reconstruction. More specifically, we develop a *fast adaptive* decoder motivated by *meta learning*, which is flexible to different systems and ready to scale to large data.

In general, a desirable decoder should have good properties in *i*) high fidelity (often with PSNR  $\geq$  30dB) and *ii*) fast recovery. With more than a decade of development, more and more optical encoders are constructed [9, 16, 25, 26, 27, 28, 29, 30, 31, 40, 41], which arouses more considerations for a practical algorithm. As a new encoding system is built, one may often wonder whether a well learned decoder can be fast adapted to this new encoder. A relatively simple scenario is that the physical masks are changed but with the same spatial size such as  $256 \times 256$  pixels. Even more challenging, the physical masks are scaled to higher spatial dimension such as  $512 \times 512$  or even up to  $2048 \times 2048$ pixels when a high resolution system is built. Therefore, the properties of *iii*) fast adaptation and *iv*) scalability are also desired to make video SCI system being practical. However, existing SCI reconstruction networks often lack fast adaptation, *i.e.*, not flexible. As the mask changes, the network has to be re-trained, which again needs a long time, as shown in Fig. 1a.

Bearing all these four-aspect concerns in mind, we propose a **meta modulated convolutional network** for **flexible SCI** reconstruction, dubbed MetaSCI. With the following contributions and appealing properties, MetaSCI will pave the way of applying deep learning methods to largescale SCI in our daily life.

- We discuss the fast adaptation problem of video SCI in real applications, which have not been studied before, especially for deep learning models.
- To realize fast adaptation, we construct a multi-encodingsystem training regime and build MetaSCI. MetaSCI consists of a shared backbone for different systems, and light-weight meta-modulation parameters that can evolve to different modulation parameters for each individual system.
- A hybrid learning algorithm is developed to train the network, with standard gradient descend for the shared backbone and meta updates for meta parameters.
- Besides achieving competing performance and fast adaptation on widely used small-scale video benchmarks, using the attractive property of fast adaptation, MetaSCI is the first deep model to perform real-time large-scale video reconstruction as shown in Fig. 1b.

Table 1: Property of typical SCI reconstruction algorithms.

		••	ę	
Algorithm	Fidelity	Inference speed	Fast adaptation	Scalability
DeSCI [15]	High	Low	Middle	Low
PnP [39]	High	Middle	Middle	High
BIRNAT [4]	High	High	Low	Low
MetaSCI	High	High	High	High

## 2. Related Work

Existing SCI reconstruction models can be divided into two categories, optimization based ones and deep learning based ones.

The optimization based methods consider the ill-posed SCI reconstruction task as a regularized optimization problem, and usually solve it via iterative algorithms. Among traditional methods [1, 15, 34, 35, 37, 36], DeSCI in [15] achieves the state-of-the-art (SOTA) reconstruction performance. Yet, it takes more than one hour to recover a  $256 \times 256 \times 8$  video, which precludes DeSCI to be applied to a higher-dimensional scenario. To accelerate the optimization speed, Yuan et al. [39, 43] develop a plug-and-play (PnP) framework. By plugging a pre-trained denoising network into every iteration of the optimization, PnP achieves comparable PSNR scores and much faster inference speed. Generally, the major drawback of optimization based models is that one needs to perform iterative optimization for every new-coming snapshot measurement (sometimes needs to fine-tune the parameters), making it time-consuming as processing large amounts of snapshots, as shown in Fig. 1b.

Compared with optimization based methods, the most attractive property of deep learning based ones is the realtime test speed. In [3, 4, 11, 12, 17, 18, 19, 20, 27], various end-to-end networks are proposed, whose input is the measurement (and optionally masks) and the output is the recovered video, optimized by reconstruction loss such as mean square error (MSE) and adversarial loss [7]. Among them, the BIRNAT in [4] achieves comparable or even superior PSNR than DeSCI. Even though, based on the bidirectional RNN structure, BIRNAT needs a significant amount of GPU memories, scarcely possible for large-scale SCI. More importantly, as the mask changes, the network has to be retrained, as shown in Fig. 1a. Unfortunately, the training time is on the order of days or weeks.

To make more evident comparisons, Table 1 summarizes the property of some typical SCI reconstruction algorithms<sup>1</sup>, highlighting our motivations to propose a scalable and adaptive reconstruction model for video SCI.

<sup>&</sup>lt;sup>1</sup>Note that though DeSCI and PnP can easily adapt to new systems, one usually needs to fine-tune the parameters to achieve good results. Therefore, we dub their adaptation to 'middle'.

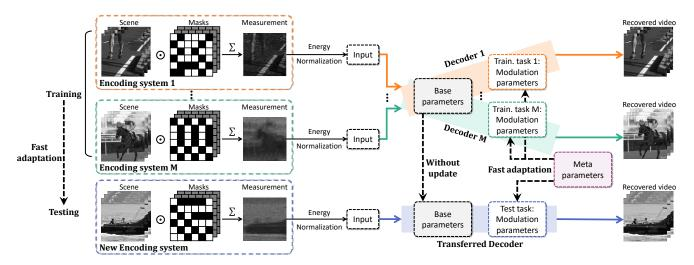


Figure 2: Pipelines of video SCI (*optical encoder*) and our proposed MetaSCI (*software decoder*) for reconstruction. A video scene, represented by a sequence of images, is coded ( $\odot$ ) by binary masks and then integrated ( $\sum$ ) over time on a camera, forming a single-frame compressed measurement. At the training stage, by minimizing MSE between recovered and original videos, we use M masks (tasks) to train our proposed network including shared base parameters and meta parameters, where meta parameters evolve to modulation parameters, modulating (see Fig. 3 for details) the shared base parameters for respective tasks. After training, we get well-learned base and meta parameters. During testing, we have a new mask, fixing the base parameters, we only need to run a few iterations to update well-learned meta parameters to fit our new mask, realizing fast adaptation.

## 3. Problem Statement

We first provide the mathematical model of video SCI, and then discuss the importance of fast adaptation in SCI.

## 3.1. Mathematical Model of Video SCI

We assume that a scene with *B* high-speed frames  $\{\mathbf{X}_b\}_{b=1}^B \in \mathbb{R}^{d_x \times d_y}$  is modulated by the coding patterns (masks)  $\{\mathbf{C}_b\}_{b=1}^B \in \mathbb{R}^{d_x \times d_y}$ . As shown in Fig. 2, a measurement  $\mathbf{Y} \in \mathbb{R}^{d_x \times d_y}$  is then obtained by

$$\mathbf{Y} = \sum_{b=1}^{B} \mathbf{X}_b \odot \mathbf{C}_b + \mathbf{Z},\tag{1}$$

where  $\odot$  and  $\mathbf{Z} \in \mathbb{R}^{d_x \times d_y}$  denote the matrix element-wise product and noise, respectively. Denoting the vectorization operation on a matrix as Vec(·), (1) can be re-written as

$$y = \mathbf{H}\boldsymbol{x} + \boldsymbol{z}, \tag{2}$$

where  $\boldsymbol{y} = \operatorname{Vec}(\mathbf{Y}) \in \mathbb{R}^{d_x d_y}$  and  $\boldsymbol{z} = \operatorname{Vec}(\mathbf{Z}) \in \mathbb{R}^{d_x d_y}$ . Correspondingly, the video  $\boldsymbol{x}$  is expressed as

$$\boldsymbol{x} = \left[\operatorname{Vec}(\mathbf{X}_1)^T, \cdots, \operatorname{Vec}(\mathbf{X}_B)^T\right]^T \in \mathbb{R}^{d_x d_y B}.$$
 (3)

Unlike traditional CS methods [5, 23] using a dense sensing matrix, in SCI, the sensing matrix  $\mathbf{H} \in \mathbb{R}^{d_x d_y \times d_x d_y B}$  is sparse and can be represented as a concatenation of B diagonal matrices as  $\mathbf{H} = [\mathbf{D}_1, \dots, \mathbf{D}_B]$ , where  $\{\mathbf{D}_b = \text{diag}(\text{Vec}(\mathbf{C}_b)) \in \mathbb{R}^{d_x d_y \times d_x d_y}\}_{b=1}^B$ . Therefore, the compression ratio of SCI is B, and the theoretical analysis have been studies in [13].

#### **3.2. Why Is Fast Adaptation Important?**

Recently, deep-learning based SCI reconstruction models have achieved promising results in both fidelity and inference speed [4, 22]. To be concrete, given the mask matrices  $\{\mathbf{C}_b\}_{b=1}^B$  and a training dataset Q containing N data pairs  $\{\mathbf{Y}, \mathbf{X}\}$ , a deep reconstruction network  $f_{\Theta}$  is learned by optimizing

$$\min_{\Theta} \sum_{\{\mathbf{Y}, \mathbf{X}\} \in \mathcal{Q}} d\left(\mathbf{X}, f_{\Theta}(\mathbf{Y}, \{\mathbf{C}_b\}_{b=1}^B)\right), \quad (4)$$

where  $d(\cdot)$  is a distance metric such as MSE, and  $\Theta$  denotes all trainable parameters. For every testing measurement, unlike optimization based methods performing iterative inferences, deep-learning methods [4, 22, 27] directly use the well-learned model  $f_{\Theta}$  to perform real-time reconstruction.

However, as the system changes, *i.e.*, masks  $\{\mathbf{C}_b\}_{b=1}^B$ become  $\{\mathbf{C}_b'\}_{b=1}^B$ , the network  $f_{\Theta}$  trained on  $\{\mathbf{C}_b\}_{b=1}^B$  does not work on the new system, as shown in Fig. 1a. Yet, in real applications, the mask can be changed due to different practical reasons, such as mask drifting or illumination change [16]. If  $\mathbf{C}_b'$  has the same size as  $\mathbf{C}_b$ , one still has the opportunity to re-train the model, at the expense of time. Whereas, if  $\mathbf{C}_b'$  has larger spatial size than  $\mathbf{C}_b$ , directly re-training the network often faces enormous challenges in both GPU memory and training time.

For some video SCI systems, *e.g.*, CACTI system [16], the measurement, mask and signal are *spatially decoupled*. This provides a potential solution to the large-scale video

reconstruction problem, *i.e.*, decomposing the video into multiple blocks and reconstructing them separately and in parallel. For example, as shown in Fig. 1b, one can decompose a video with  $768 \times 1792$  pixels into  $21\ 256 \times 256$  non-overlapping blocks<sup>2</sup>. However, with limited computational resources, for existing deep learning based methods, the training time for these 21 models is on the order of months or even years. Therefore, if we build a model with the fast adaptation property, we can also apply it to realize large-scale video reconstruction via spatial decomposition. That is to say, we train the model only on a small number of sub-masks and then perform fast adaptation to all sub-masks, which will be discussed specifically in Sec. 4.5. In this manner, our model would be more flexible in real applications.

## 4. MetaSCI

MetaSCI considers data from multiple encoding systems as training. During testing, with fast adaptation, the model is flexible to different systems (with different masks) and ready to scale to large data. Toward this end, we start by presenting the task definition of MetaSCI. Based on it, we construct a CNN backbone and introduce meta parameters into the network architecture. Then, a hybrid learning algorithm is developed to train the network.

#### 4.1. Task Definition of MetaSCI

Since the optical encoder in SCI can typically be modeled accurately, it is widely used to train the reconstruction network on simulated data and test on real data [4]. In order to consider the adaptive capability into the network learning, we simulate a multi-system training scenario, which can be realized in multiple ways. For example, we can randomly generate M sets of masks or crop sub-masks from large-scale masks. Each set of masks corresponds to an encoding system. Without loss of generality, we denote the masks of these M encoding systems as  $\{\mathbf{C}_b^m\}_{b=1,m=1}^{B,M}$ , all of which have the same spatial size. Correspondingly, for a ground-truth video  $\mathbf{X}$ , its snapshot measurement in the m-th encoding system is denoted as  $\mathbf{Y}^m$ .

For a specific task m, the reconstruction network aims to output a recovered video  $\widehat{\mathbf{X}}^m$  given the inputs  $\mathbf{Y}^m$  and  $\{\mathbf{C}_b^m\}_{b=1}^B$ . Jointly considering all these M tasks, our goal is to learn a reconstruction network, whose parameters can be fast adapted to a specific/new task via a few numbers of updates on this task.

## 4.2. Fully Convolutional Network Backbone

We start by considering the network structure for a single task. Here we take the *m*-th task as an example.

To enhance the motion information in the measurement and achieve better fusion between the measurement and masks, an energy normalization method [4] is applied, with the normalized measurement  $\overline{\mathbf{Y}}^m$  derived by

$$\overline{\mathbf{Y}}^{m} = \mathbf{Y}^{m} \oslash \left( \sum_{b=1}^{B} \mathbf{C}_{b}^{m} \right),$$
(5)

where  $\oslash$  represents the matrix element-wise division. Considering the fact that  $\{\overline{\mathbf{Y}}^m \odot \mathbf{C}_b^m\}_{b=1}^B$  can be used to approximate the real modulated frames  $\{\mathbf{X}_k \odot \mathbf{C}_b^m\}_{b=1}^B$  [4], we fuse all current visual information by

$$\mathbf{O}^{m} = \left[\overline{\mathbf{Y}}^{m}, \overline{\mathbf{Y}}^{m} \odot \mathbf{C}_{1}^{m}, ..., \overline{\mathbf{Y}}^{m} \odot \mathbf{C}_{B}^{m}\right]_{3}, \quad (6)$$

where  $\mathbf{O}_m \in \mathbb{R}^{d_x \times d_y \times (B+1)}$ , and  $[\cdot]_3$  denotes concatenation along the third dimension. Then, we consider  $\mathbf{O}^m$  as the input of our proposed fully CNN backbone  $\mathcal{F}_{\Theta_1}(\cdot)$  and achieve reconstruction by

$$\widehat{\mathbf{X}}^m = \mathcal{F}_{\mathbf{\Theta}_1}(\mathbf{O}^m) \in \mathbb{R}^{d_x \times d_y \times B}, \ m = 1, \cdots, M, \quad (7)$$

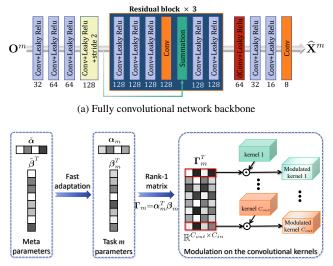
where  $\Theta_1$  denotes the network parameters. As shown in Fig. 3a, the network has three Res-blocks [8] for better information transmission, each of which has six convolutional layers and one residual connection. Detailed network structure is given in the supplementary material (SM). Different from BIRNAT [4] that builds a type of CNN only to reconstruct the first frame and employs a time- and memory-consuming RNN to sequentially reconstruct the rest frames, our proposed fully CNN is able to generate all frames quickly in a memory efficient way.

Inspired by the success of meta learning in various fast adaptation tasks [6, 33], we hope to use meta learning to train our proposed backbone, so that it can realize adaptive reconstruction. A straight forward way is to consider every parameter in  $\Theta_1$  as a meta-parameter, which is then optimized via a meta-learning algorithm [6]. During the test, with the well-learned meta-parameters as initialization, the backbone is adapted to a new system (or task) by a few numbers of updates. Though effective, suppose we have  $\tilde{M}$ new systems (tasks), the backbone would evolve as  $\tilde{M}$  models, that means the volume of parameters would increase  $\tilde{M}$ times. A specific example is discussed in Sec. 4.5. This is undesired for the SCI application on edge devices.

To address this challenge, we develop *meta-modulation parameters* based on our proposed fully CNN. Specifically, the following methods are employed to balance the speed and memory.

- We assume the backbone is shared by all (training and testing) tasks, and introduce *task-specific parameters*, whose volume is much smaller than the backbone, as shown in Fig. 3b.
- We propose the rank-one convolutional kernel modulation to save the memory during training and also for fast adaptation, with details as follows.

<sup>&</sup>lt;sup>2</sup>The number of blocks increases with the video spatial size.



(b) Rank-one convolutional kernel modulation by meta parameters

Figure 3: (a) The brief structure of our proposed fully CNN backbone for SCI reconstruction, where the numbers denote the number of kernels at each layer. (b) Illustration of our proposed rank-1 convolutional kernel modulation, which is applied to every convolutional layer in (a).

## 4.3. Rank-one Kernel Modulation

The basic operation of the backbone in (7) is the convolution written as  $\mathbf{Q} = \mathbf{G} * \mathbf{W} + \mathbf{E}$ , where  $\mathbf{G} \in \mathbb{R}^{I_x \times I_y \times C_{in}}$  is the input feature map,  $\mathbf{Q} \in \mathbb{R}^{I_x \times I_y \times C_{out}}$  is the output feature map,  $\mathbf{W} \in \mathbb{R}^{k_x \times k_y \times C_{in} \times C_{out}}$  is the convolutional kernel, \* denotes the convolutional operation, and  $\mathbf{E} \in \mathbb{R}^{C_{out}}$ is the bias. For multiple-task purpose, hereby, instead of learning different kernels for different tasks, we utilize a task-specific matrix  $\Gamma_m \in \mathbb{R}^{C_{in} \times C_{out}}$  to modulate the convolutional kernel W. This is

$$\mathbf{Q} = \mathbf{G} * (\mathbf{W} \odot \boldsymbol{\Gamma}_m) + \mathbf{E}, \quad m = 1, \cdots, M, \quad (8)$$

where  $\odot$  denotes element-wise product with appropriate broadcasting. Furthermore, to decrease the volume of the task-specific parameters, we assume  $\Gamma_m$  is a rank-1 matrix, denoted by

$$\boldsymbol{\Gamma}_m = \boldsymbol{\alpha}_m^T \boldsymbol{\beta}_m, \quad \boldsymbol{\alpha}_m \in \mathbb{R}^{1 \times C_{in}}, \quad \boldsymbol{\beta}_m \in \mathbb{R}^{1 \times C_{out}}.$$
 (9)

Compared with  $\Gamma_m$  having  $C_{in} \times C_{out}$  parameters,  $\alpha_m$  and  $\beta_m$  only have  $(C_{in} + C_{out})$  parameters<sup>3</sup>.

To perform fast adaptation from training to testing tasks, rather than learning  $\alpha_m$  and  $\beta_m$  directly, we construct meta-modulation parameters  $\tilde{\alpha} \in \mathbb{R}^{1 \times C_{in}}$  and  $\tilde{\beta} \in \mathbb{R}^{1 \times C_{out}}$  correspondingly, such that  $\tilde{\alpha}$  and  $\tilde{\beta}$  can evolve to  $\{\alpha_m\}_{m=1}^M$  and  $\{\beta_m\}_{m=1}^M$ , respectively, via a few number of updates.

Denoting all meta-modulation parameters as  $\Theta_2$ , all learnable parameters of MetaSCI are  $\Theta = \{\Theta_1, \Theta_2\}$ . Next, we introduce how to train MetaSCI and then perform fast adaptation.

#### 4.4. Training and Fast Adaptation

**Training:** Supposing that each task (corresponding to one set of masks) has N measurements denoted by  $\mathcal{T} = \left\{ \mathbf{Y}_{n}^{m}, \{\mathbf{X}_{n,b}^{m}, \mathbf{C}_{b}^{m}\}_{b=1}^{B} \right\}_{n=1,m=1}^{N,M}$  for M tasks. The training objective is to minimize the MSE loss between real and recovered videos:

$$\mathcal{L}(\boldsymbol{\Theta}; \mathcal{T}) = \sum_{m=1, n=1, b=1}^{M, N, B} \left\| \mathbf{X}_{n, b}^{m} - \widehat{\mathbf{X}}_{n, b}^{m} \right\|_{2}.$$
 (10)

Different from general network parameters,  $\Theta$  contains both shared base parameters  $\Theta_1$  and meta-modulation parameters  $\Theta_2$ . Therefore, the adaptation of  $\Theta_2$  to taskspecific parameters should be considered into the learning algorithm. Specifically, in each iteration, we sample a minibatch data  $\mathcal{T}_{pre,m}$  for the *m*-th task, and run *U* (often small, set to 3 in our experiments) iterations of standard gradient descend to obtain task-specific parameters  $\Theta'_{2,m}$ . Then, based on another mini-batch data  $\mathcal{T}_{obj,m}$  and parameters  $\{\Theta_1, \Theta'_{2,m}\}$ , we use Adam [14] to update both  $\Theta_1$  and  $\Theta_2$ . Note that, the task-specified parameters  $\Theta'_{2,m}$  evolved from  $\Theta_2$  is actually a function w.r.t.  $\Theta_2$ . Thus, rather than updating  $\{\Theta_1, \{\Theta'_{2,m}\}_{m=1}^M\}$ , we update  $\{\Theta_1, \Theta_2\}$  during training. The entire training process is exhibited in Algorithm 1.

Algorithm 1 Training algorithm of MetaSCI **Require:** Step size  $\beta$ , number of inner-loop U. 1: Randomly initialize  $\Theta = \{\Theta_1, \Theta_2\}.$ while not done do 2: for all training tasks  $m = 1, \dots, M$  do 3: Sample a mini-batch of data 4:  $\mathcal{T}_{pre,m} = \{\mathbf{Y}_{n}^{m}, \{\mathbf{X}_{n,b}^{m}, \mathbf{C}_{b}^{m}\}_{b=1}^{B}\}_{n=1}^{N_{1}}.$ Initialize  $\mathbf{\Theta}'_{2,m} \leftarrow \mathbf{\Theta}_2$ 5: for u = 1 to U do 6:  $\mathcal{L}_1 = \mathcal{L}(\{\boldsymbol{\Theta}_1, \boldsymbol{\Theta}'_{2,m}\}; \mathcal{T}_{pre,m});$ 7:  $\boldsymbol{\Theta}_{2,m}' \leftarrow \boldsymbol{\Theta}_{2,m}' - \beta \nabla_{\boldsymbol{\Theta}_{2,m}'} \mathcal{L}_1.$ 8: end for 9: Sample another mini-batch of data  $\mathcal{T}_{obi,m}$ . 10: end for 11: Obtain loss:  $\mathcal{L}_2 = \sum_m \mathcal{L}(\{\Theta_1, \Theta'_{2,m}\}; \mathcal{T}_{obj,m}).$ Update all parameters  $\Theta = \{\Theta_1, \Theta_2\}$  via 12: 13:  $\Theta \leftarrow \Theta - Adam[\mathcal{L}_2].$ 14: end while Fast adaptation: After training, we obtain the well-learned

**Fast adaptation:** After training, we obtain the well-learned base parameters  $\Theta_1$  and meta-modulation parameters  $\Theta_2$ . During testing, aiming for fast adaptation, we fix  $\Theta_1$  and only update  $\Theta_2$  for a new task (with new masks).

<sup>&</sup>lt;sup>3</sup>For our proposed fully CNN backbone with B = 8, the total number of meta-modulation parameters is 8.7k with our developed rank-1 kernel modulation, while it will be 537.8k with full-matrix modulation.

Given  $\tilde{M}$  new tasks, for task  $\tilde{m} = 1, \ldots, \tilde{M}$ , the model parameters is represented by  $\{\Theta_1, \Theta_{2,\tilde{m}}\}$ .  $\Theta_{2,\tilde{m}}$  is firstly initialized by  $\Theta_2$ . In every iteration, after sampling a minibatch data  $\mathcal{T}_{ad,\tilde{m}}$ , we use Adam to update  $\Theta_{2,\tilde{m}}$ . Algorithm 2 exhibits how to perform fast adaptation.

Hereby, we describe the difference between our proposed algorithm (Algorithms 1 and 2) and [6]. In [6], all parameters are regraded as meta parameters, while our propped model exploits a small number of meta parameters to modulate the base backbone. As a result, as shown in Fig. 2 and Algorithm 2, when performing fast adaptation, all  $\tilde{M}$  tasks share a large fixed (thus no need to update) backbone  $\Theta_1$  but with a small number of task-specific parameters  $\{\Theta_{2,\tilde{m}}\}_{\tilde{m}=1}^{\tilde{M}}$  that need to be updated from meta parameters  $\Theta_2$ . Considering the application of MetaSCI for large-scale SCI reconstruction by fast adaptation discussed in the following Sec. 4.5, this distinct property makes MetaSCI memory efficient and can be performed in parallel for multiple new tasks.

Algorithm 2 Fast adaptation of MetaSCI

**Require:**  $\Theta = \{\Theta_1, \Theta_2\}$ : the well-learned base and metamodulation parameters from Algorithm 1.

- 1: Initialize  $\Theta_{2,\tilde{m}} = \Theta_2, \tilde{m} = 1, \cdots, \tilde{M}$ .
- 2: while not done do
- 3: for all testing tasks  $\tilde{m} = 1, \cdots, \tilde{M}$  do

- $\mathcal{T}_{ad,\tilde{m}} = \{\mathbf{Y}_{n}^{\tilde{m}}, \{\mathbf{X}_{n,b}^{\tilde{m}}, \mathbf{C}_{b}^{\tilde{m}}\}_{b=1}^{B}\}_{n=1}^{N_{2}}.$ 5: end for
- 6: Obtain loss:  $\sum_{\tilde{m}} \mathcal{L}(\{\Theta_1, \Theta'_{2,\tilde{m}}\}; \mathcal{T}_{ad,\tilde{m}})$
- 7: Update  $\{\Theta_{2,\tilde{m}}\}_{\tilde{m}=1}^{\tilde{M}}$  via Adam in parallel.
- 8: end while

## 4.5. Efficient Reconstruction for Large-scale SCI Using MetaSCI

Existing deep models, such as BIRNAT [4], are difficult to handle large-scale videos due to limited GPU memory. Interestingly, besides adapting the model for new masks quickly, fast adaptation makes MetaSCI feasible for largescale SCI reconstruction. Without loss of generality, in this section, we take videos of size  $2048 \times 2048 \times B$  as an example to illustrate the efficient reconstruction using MetaSCI.

Basically, we can spatially decompose a  $2048 \times 2048 \times B$ video into 64 non-overlapping  $256 \times 256 \times B$  sub-videos<sup>4</sup>, corresponding to 64 small tasks. At training stage, we only randomly choose M ( $M \ll 64$ ) sub-videos as training tasks and construct a training set to learn parameters  $\Theta$  by Algorithm 1. And then, we use Algorithm 2 to perform fast adaptation for the other  $\tilde{M}$  ( $\tilde{M} + M = 64$ ) sub-videos. Finally, after aggregating all  $\tilde{M} + M$  sub-videos, we realize large-scale video SCI recovery in an end-to-end manner.

In our experiments, to accelerate the training process, we find M = 4 is enough to achieve a good  $\Theta$ . As a result, when adapting it to other  $\tilde{M}$  masks, since all tasks share a large fixed backbone with a small number of learnable task-specific modulation parameters, it is efficient to perform parallel fast adaptation on all  $\tilde{M}$  masks with a much smaller model<sup>5</sup>; please refer to Fig. 1 for an example.

#### 5. Experiments

We evaluate the proposed MetaSCI on both simulated data [4, 15, 17] and real data captured by the SCI cameras [27, 30]. Considering that most existing methods can only work on small-scale datasets (benchmarks), for comprehensive comparison, we first evaluate MetaSCI on the simulated benchmark datasets, discussing the reconstruction performance and the adaptation speed to different masks. Further, we show the appealing results of MetaSCI on large-scale simulated and real datasets, while most existing methods fail because of the limitations of memory or speed.

#### 5.1. Implementation Details of MetaSCI

The high-speed training videos are acquired using the code provided by [4], containing about 26,000 videos of size  $256 \times 256 \times B$  cropped from the *DAVIS2017* dataset [24] with data augmentation. To simulate a multi-task scenario, we randomly generate four different sets of binary masks of size  $256 \times 256$ , *i.e.*, M = 4. This means that each task has about 26,000 training samples. For Algorithm 1, the number of training epochs is set as 100; the number of inner-loop U is set as 3; step size  $\beta = 10^{-5}$ ; we use the default Adam setting [14]. During the adaptation by Algorithm 2, we only need 4 epochs to achieve good results. For MetaSCI in reconstructing the large-scale video, we decompose the videos into overlapping  $256 \times 256 \times B$  sub-videos using a spatial interval of 128 pixels.

#### 5.2. Counterparts and Evaluation Metrics

We compare our method with three representative optimization-based ones, including GAP-TV [37], DeSCI [15], and PnP-FFDNet [39], and two deep-learning based ones, including U-net [27] and BIRNAT [4]. Among them, DeSCI and BIRNAT have achieved the SOTA performance.

Both peak-signal-to-noise ratio (PSNR) and structural similarity (SSIM) [32] are employed to evaluate the performance. The adaptation and inference speed are assessed by adaptation time and test time, respectively. The scalability is evaluated on large-scale scenes.

<sup>&</sup>lt;sup>4</sup>Actually, in SM, we discuss the effect of overlapping size in recovering large-scale videos, showing that appropriate overlapping will bring better reconstruction, especially at boundaries.

 $<sup>^{5}</sup>$ If we regard all parameters as meta parameters as [6], it needs at least (without overlapping) 213.18M parameters to recover videos with size of  $2048 \times 2048 \times 8$ . Our proposed MetaSCI only needs 3.89M parameters.

Table 2: The results of PSNR in dB (left entry in each cell), SSIM (right entry in each cell), and running time per measurement in seconds on  $256 \times 256 \times 8$  simulation benchmarks. The results above double lines denote the testing mask appears at training stage while the results under double lines denote the test mask does NOT appear at the training stage. 'FT' and 'AD' represent 'fine-tuning' and 'adaptation', respectively. The AD time is determined when training is converged. Note that, with the same AD time as MetaSCI, BIRNAT only achieves about 27dB in average.

	A 1 1.1	** 1		-	-	-				T. (T.
	Algorithm	Kobe	Traffic	Runner	Drop	Aerial	Vehicle	Average	AD Time	Test Time
	GAP-TV	26.45, 0.845	20.89, 0.715	28.81, 0.909	34.74, 0.970	25.05, 0.828	24.82, 0.838	26.79, 0.858	0	4.2
	DeSCI	33.25, 0.952	28.72, 0.925	38.76, 0.969	43.22, 0.993	25.33, 0.860	27.04, 0.909	32.72, 0.935	0	6180
	PnP-FFDNet	30.50, 0.926	24.18, 0.828	32.15, 0.933	40.70, 0.989	25.27, 0.829	25.42, 0.849	29.70, 0.892	0	3.0
	U-net	29.79, 0.807	24.62, 0.840	34.12, 0.947	36.56, 0.949	27.18, 0.869	26.43, 0.882	29.45, 0.882	0	0.0312
	BIRNAT	32.71, 0.950	29.33, 0.942	38.70, 0.976	42.28, 0.992	28.99, 0.927	27.84, 0.927	33.31, 0.951	0	0.16
	MetaSCI	30.12, 0.907	26.95, 0.888	37.02, 0.967	40.61, 0.985	28.31, 0.904	27.33, 0.906	31.72, 0.926	0	0.025
	U-net-w/o-FT	20.13, 0.221	16.63, 0.165	23.15, 0.765	23.02, 0.502	22.85, 0.527	20.94, 0.486	21.12, 0.443	0	0.0312
	U-net-w-FT	29.81, 0.811	24.70, 0.843	34.31, 0.951	36.51, 0.950	26.98, 0.860	26.54, 0.890	29.81, 0.884	2013	0.0312
H	BIRNAT-w/o-FT	21.45, 0.243	18.55, 0.186	26.67, 0.796	26.12, 0.539	24.22, 0.559	22.29, 0.509	23.22, 0.387	0	0.16
	BIRNAT-w-FT	32.73, 0.952	29.30, 0.941	38.83, 0.975	42.16, 0.989	28.93, 0.923	27.48, 0.907	33.23, 0.948	20376	0.16
	MetaSCI	30.10, 0.905	27.01, 0.891	37.01, 0.969	40.52, 0.982	28.35, 0.904	27.22, 0.901	31.70, 0.925	1004	0.025

Table 3: PSNR, SSIM and running time per measurement in seconds on large-scale simulation data with B=8. Note that *BIRNAT fails* in these large-scale datasets due to high demanding of GPU memory, as well as other deep learning methods.

$\begin{array}{c} & \\ & \\ & \\ 512 \times 512 & \\ & \\ PnP-F \end{array}$	rithm         Beauty           P-TV         32.13, 0.857           FDNet         30.70, 0.855           aSCI         35.10, 0.901	5 35.36, 0.952	HoneyBee 31.40, 0.887 31.94, 0.872	Jockey 31.01, 0.940 34.88, 0.955	ShakeNDry 32.52, 0.882 30.72, 0.875	Average 31.25, 0.900 32.72, 0.902	Test Time 44.67 14.22
$512 \times 512$ PnP-F	FDNet 30.70, 0.855	5 35.36, 0.952	31.94, 0.872	,	,		
		,	,	34.88, 0.955	30.72, 0.875	32.72, 0.902	14 22
N	aSCI 35.10, 0.901	38.37, 0.950	24.07 0.012				17.22
Meta			34.27, 0.913	36.45, 0.962	33.16, 0.901	35.47, 0.925	0.12
Size Algo	rithm Beauty	Jockey	ShakeNDry	ReadyGo	YachtRide	Average	Test Time
GAI	P-TV 33.59, 0.852	2 33.27, 0.971	33.86, 0.913	27.49, 0.948	24.39, 0.937	30.52, 0.924	178.11
$1024 \times 1024$ PnP-F	FDNet 32.36, 0.857	35.25, 0.976	32.21, 0.902	31.87, 0.965	30.77, 0.967	32.49, 0.933	52.47
Meta	aSCI 35.23, 0.929	9 37.15, 0.978	36.06, 0.939	33.34, 0.973	32.68, 0.955	34.89, 0.955	0.59
Size Algo	rithm City	Kids	Lips	Night	RiverBank	Average	Test Time
GAI	P-TV 21.27, 0.902	2 26.05, 0.956	26.46, 0.890	26.81, 0.875	27.74, 0.848	25.67, 0.894	764.75
$2048 \times 2048$ PnP-F	FDNet 29.31, 0.926	5 30.01, 0.966	27.99, 0.902	31.18, 0.891	30.38, 0.888	29.77, 0.915	205.62
Meta	aSCI 32.63, 0.930	) 32.31, 0.965	30.90, 0.895	33.86, 0.893	32.77, 0.902	32.49, 0.917	2.38

#### 5.3. Results on Simulated Small-scale Benchmarks

The widely used six videos [17], including Kobe, Traffic, Runner, Drop, Vehicle, and Aerial, are considered, with spatial size  $256 \times 256$ . We follow the simulation setup in [4, 15, 39], compressing B=8 frames into a snapshot measurement. Besides the standard testing (training and testing have the same set of masks) as usual, we also conduct experiments to evaluate the performance of adaptation to a new set of masks during the test.

**Training and testing have the same masks.** The quantitative results on the standard testing are listed in Table 2 (the upper half). In general, compared with optimization based ones (in group 1) that need iterative inferences, end-to-end deep learning based methods (in group 2) have much ( $\geq 150\times$ ) faster testing speed. Though BIRNAT have achieved the SOTA fidelity performance, the recurrent structure (a sequential forward and then backward frame-by-frame reconstruction) limits its testing speed. MetaSCI achieves comparable PSNR and SSIM scores with BIRNAT and a superior ( $\geq 6\times$  shorter) testing speed. Some reconstructed frames are shown in the left of Fig. 4. It can be seen that MetaSCI is able to recover fine details and have

little artifacts.

**Training and testing have different masks.** As mentioned in Sec. 3.2 and shown in Fig. 1a, deep-learning based SCI reconstruction models are sensitive to masks. When the masks change, directly employing the network trained on the original masks to perform testing often results in poor recovery (see U-net-w/o-FT and BIRNAT-w/o-FT in Tab. 2). Although one can fine-tune the model of U-net or BIRNAT on the testing masks, it is time-consuming. With half adaptation time, MetaSCI achieves superior fidelity performance than U-net-w-FT. Using about 1/20 adaptation time, MetaSCI achieves comparable fidelity performance with BIRNAT-w-FT.

#### 5.4. Results on Simulated Large-scale Data

Since limited researches provide large-scale data for SCI, we create a large-scale benchmark, including  $512 \times 512 \times 8$ ,  $1024 \times 1024 \times 8$ , and  $2048 \times 2048 \times 8$  videos cropped from the Ultra Video Group (UVG) dataset [21]. Each scale have five different videos, and the compression ratio is B = 8. Details are provided in the SM.

As the increase of spatial size, existing deep-learning




Figure 4: Reconstructed frames on multi-scale simulation benchmarks.

based models often face challenges in both GPU memory and time expense. Among all existing works, only GAP-TV, PnP-FFDNet, and our proposed MetaSCI can be applied to large-scale SCI reconstruction. The quantitative comparisons are provided in Tab. 3. Obviously, MetaSCI demonstrates the superior PSNR and SSIM scores, and also testing speed. Specifically, MetaSCI outperforms GAP-TV 5.13dB in average, and outperforms PnP-FFDNet 2.62dB in average. Further, MetaSCI accelerates the test speed over  $100 \times$  than GAP-TV and PnP-FFDNet. As selected reconstructed frames shown in the right of Fig. 4, MetaSCI provides sharper boundaries than GAP-TV and less artifacts than PnP-FFDNet. See recovered videos in the SM.

#### 5.5. Results on Real Data

We now apply the proposed MetaSCI to real data. Different from simulation, real measurements always have noise inside and thus make the reconstruction more challenging. In addition to this, the mask is not ideal due to nonuniform illumination and other reasons. To handle large scale problems, as mentioned before, for the sake of fast reconstruction, deep learning models need a huge amount of training data and time plus GPU memory. Our proposed MetaSCI, on the other hand, provides a solution to train the model on small-scale and efficiently scale to large data as shown in Fig. 1b. We use the real data captured by SCI cameras [27, 30], with the mask controlled by a digital micromirror device. The real data Domino and Water Balloon are snapshot measurements of size  $512 \times 512$ , encoding B = 10frames. The UCF snapshot measurement has  $850 \times 1100$ pixels [30], which is also a compression of 10 frames.

The results compared with other algorithms are shown in Fig. 5, where we can see that the recovered frames of MetaSCI show sharper borders and finer details (recovered videos are in SM). Meanwhile, on the large scale  $(850 \times 1100)$  UCF data, the time cost of MetaSCI is the least after adaptation. It is worth noting that, in this scale data, BIRNAT fails due to the large memory requirement and we thus only compare with GAP-TV, DeSCI and PnP-FFDnet. DeSCI takes more than 4 hours while MetaSCI only needs 0.51 seconds.




Figure 5: Reconstructed frames on real data, *Domino, Water Balloon*, and *UCF*. The test time on the challenging *UCF* is: 0.51s (MetaSCI), 300.84s (GAP-TV), 15045s (DeSCI), 12.52s (PnP-FFDNet).

## 6. Conclusions and Future Work

Fast and high quality reconstruction plays a pivot role in inverse problems. This paper takes one step further to devise *flexible* reconstruction networks considering the application of video snapshot compressive imaging, where masks can be different for different systems and thus it is desirable to have fast, accurate and flexible reconstruction algorithms. Towards this end, we have developed a meta modulated convolutional network for SCI reconstruction, dubbed MetaSCI, which contains a shared fully CNN as the backbone but being modulated by a small number of meta parameters for different tasks (masks). In this manner, MetaSCI has accomplished fast adaptation using our proposed algorithms. MetaSCI is the first end-to-end deep model to realize high-quality and efficient large-scale SCI recovery.

The proposed MetaSCI is actually a backbone-free framework, in which different deep models can be used. Furthermore, how to realize fast adaptation among different compression ratios is also a practical problem, which would be considered in the future.

In addition to the video SCI considered in this paper, our proposed MetaSCI can also be used in the spectral SCI reconstruction where large-scale real data are available [19, 20, 42] and different networks [10, 22, 44] have been proposed for the inversion. MetaSCI is able to speed up the training process and reduce the model size.

## References

- José M. Bioucas-Dias and Mário A. T. Figueiredo. A new twist: Two-step iterative shrinkage/thresholding algorithms for image restoration. *IEEE Transactions on Image processing*, 16(12):2992–3004, 2007. 2
- [2] E. J. Candès, J. Romberg, and T. Tao. Robust uncertainty principles: exact signal reconstruction from highly incomplete frequency information. *IEEE Transactions on Information Theory*, 52(2):489–509, Feb 2006. 1
- [3] Z. Cheng, B. Chen, G. Liu, H. Zhang, R. Lu, Z. Wang, and X. Yuan. Memory-efficient network for large-scale video compressive sensing. In *IEEE/CVF Conference on Computer Vision and Pattern Recognition (CVPR)*, June 2021. 2
- [4] Ziheng Cheng, Ruiying Lu, Zhengjue Wang, Hao Zhang, Bo Chen, Ziyi Meng, and Xin Yuan. Birnat: Bidirectional recurrent neural networks with adversarial training for video snapshot compressive imaging. In *European Conference on Computer Vision*, 2020. 1, 2, 3, 4, 6, 7
- [5] David L. Donoho. Compressed sensing. *IEEE Transactions* on information theory, 52(4):1289–1306, 2006. 1, 3
- [6] Chelsea Finn, Pieter Abbeel, and Sergey Levine. Modelagnostic meta-learning for fast adaptation of deep networks. In *ICML*, 2017. 4, 6
- [7] Ian Goodfellow, Jean Pouget-Abadie, Mehdi Mirza, Bing Xu, David Warde-Farley, Sherjil Ozair, Aaron Courville, and Yoshua Bengio. Generative adversarial nets. In Advances

in neural information processing systems, pages 2672–2680, 2014. 2

- [8] Kaiming He, Xiangyu Zhang, Shaoqing Ren, and Jian Sun. Deep residual learning for image recognition. In *Proceed-ings of the IEEE conference on computer vision and pattern recognition*, pages 770–778, 2016. 4
- [9] Yasunobu Hitomi, Jinwei Gu, Mohit Gupta, Tomoo Mitsunaga, and Shree K. Nayar. Video from a single coded exposure photograph using a learned over-complete dictionary. In 2011 International Conference on Computer Vision, pages 287–294. IEEE, 2011. 2
- [10] T. Huang, W. Dong, X. Yuan, J. Wu, and G. Shi. Deep gaussian scale mixture prior for spectral compressive imaging. In *IEEE/CVF Conference on Computer Vision and Pattern Recognition (CVPR)*, June 2021. 9
- [11] Michael Iliadis, Leonidas Spinoulas, and Aggelos K. Katsaggelos. Deep fully-connected networks for video compressive sensing. *Digital Signal Processing*, 72:9–18, 2018. 2
- [12] Michael Iliadis, Leonidas Spinoulas, and Aggelos K. Katsaggelos. Deepbinarymask: Learning a binary mask for video compressive sensing. *Digital Signal Processing*, 96:102591, 2020. 2
- [13] Shirin Jalali and Xin Yuan. Snapshot compressed sensing: performance bounds and algorithms. *IEEE Transactions on Information Theory*, 65(12):8005–8024, 2019. 3
- [14] Diederik P. Kingma and Jimmy Lei Ba. Adam: A method for stochastic optimization. *arXiv preprint arXiv:1412.6980*, 2014. 5, 6
- [15] Yang Liu, Xin Yuan, Jinli Suo, David J. Brady, and Qionghai Dai. Rank minimization for snapshot compressive imaging. *IEEE transactions on pattern analysis and machine intelli*gence, 41(12):2990–3006, 2019. 1, 2, 6, 7
- [16] Patrick Llull, Xuejun Liao, Xin Yuan, Jianbo Yang, David Kittle, Lawrence Carin, Guillermo Sapiro, and David J. Brady. Coded aperture compressive temporal imaging. *Optics express*, 21(9):10526–10545, 2013. 2, 3
- [17] Jiawei Ma, Xiao-Yang Liu, Zheng Shou, and Xin Yuan. Deep tensor admm-net for snapshot compressive imaging. In *Proceedings of the IEEE International Conference on Computer Vision*, pages 10223–10232, 2019. 2, 6, 7
- [18] Ziyi Meng, Shirin Jalali, and Xin Yuan. Gap-net for snapshot compressive imaging. arXiv: 2012.08364, December 2020.
   2
- [19] Z Meng, J Ma, and X Yuan. End-to-end low cost compressive spectral imaging with spatial-spectral self-attention. In *European Conference on Computer Vision (ECCV)(August* 2020), 2020. 2, 9
- [20] Ziyi Meng, Mu Qiao, Jiawei Ma, Zhenming Yu, Kun Xu, and Xin Yuan. Snapshot multispectral endomicroscopy. *Optics Letters*, 45(14):3897–3900, 2020. 2, 9
- [21] Alexandre Mercat, Marko Viitanen, and Jarno Vanne. Uvg dataset: 50/120fps 4k sequences for video codec analysis and development. In *Proceedings of the 11th ACM Multimedia Systems Conference*, pages 297–302, 2020. 7, 11
- [22] Xin Miao, Xin Yuan, Yunchen Pu, and Vassilis Athitsos. lambda-net: Reconstruct hyperspectral images from a snapshot measurement. In 2019 IEEE/CVF International Confer-

ence on Computer Vision (ICCV), pages 4058–4068. IEEE, 2019. 3, 9

- [23] Deanna Needell and Roman Vershynin. Signal recovery from incomplete and inaccurate measurements via regularized orthogonal matching pursuit. *IEEE Journal of selected topics in signal processing*, 4(2):310–316, 2010. 3
- [24] Jordi Pont-Tuset, Federico Perazzi, Sergi Caelles, Pablo Arbeláez, Alexander Sorkine-Hornung, and Luc Van Gool. The 2017 davis challenge on video object segmentation. arXiv preprint arXiv:1704.00675, 2017. 6
- [25] Mu Qiao, Xuan Liu, and Xin Yuan. Snapshot spatial– temporal compressive imaging. *Opt. Lett.*, 45(7):1659–1662, Apr 2020. 2
- [26] Mu Qiao, Xuan Liu, and Xin Yuan. Snapshot temporal compressive microscopy using an iterative algorithm with untrained neural networks. *Opt. Lett.*, 2021. 2
- [27] Mu Qiao, Ziyi Meng, Jiawei Ma, and Xin Yuan. Deep learning for video compressive sensing. *APL Photonics*, 5(3):030801, 2020. 2, 3, 6, 8
- [28] Dikpal Reddy, Ashok Veeraraghavan, and Rama Chellappa.
   P2c2: Programmable pixel compressive camera for high speed imaging. In *CVPR 2011*, pages 329–336. IEEE, 2011.
   2
- [29] Y. Sun, X. Yuan, and S. Pang. High-speed compressive range imaging based on active illumination. *Optics Express*, 24(20):22836–22846, Oct 2016. 2
- [30] Y. Sun, X. Yuan, and S. Pang. Compressive high-speed stereo imaging. *Optics Express*, 25(15):18182–18190, 2017. 2, 6, 8
- [31] T.-H. Tsai, P. Llull, X. Yuan, D. J. Brady, and L. Carin. Spectral-temporal compressive imaging. *Optics Letters*, 40(17):4054–4057, Sep 2015. 2
- [32] Zhou Wang, Alan C. Bovik, Hamid R. Sheikh, and Eero P. Simoncelli. Image quality assessment: from error visibility to structural similarity. *IEEE transactions on image processing*, 13(4):600–612, 2004. 6
- [33] Zhengjue Wang, Bo Chen, Ruiying Lu, Hao Zhang, Hongwei Liu, and Pramod K. Varshney. Fusionnet: An unsupervised convolutional variational network for hyperspectral and multispectral image fusion. *IEEE Transactions on Image Processing*, 29:7565–7577, 2020. 4
- [34] Jianbo Yang, Xuejun Liao, Xin Yuan, Patrick Llull, David J. Brady, Guillermo Sapiro, and Lawrence Carin. Compressive sensing by learning a gaussian mixture model from measurements. *IEEE Transactions on Image Processing*, 24(1):106– 119, 2015. 2
- [35] Jianbo Yang, Xin Yuan, Xuejun Liao, Patrick Llull, David J. Brady, Guillermo Sapiro, and Lawrence Carin. Video compressive sensing using gaussian mixture models. *IEEE Transactions on Image Processing*, 23(11):4863–4878, 2014. 2
- [36] P. Yang, L. Kong, X. Liu, X. Yuan, and G. Chen. Shearlet enhanced snapshot compressive imaging. *IEEE Transactions* on *Image Processing*, 29:6466–6481, 2020. 2
- [37] Xin Yuan. Generalized alternating projection based total variation minimization for compressive sensing. In 2016 IEEE International Conference on Image Processing (ICIP), pages 2539–2543. IEEE, 2016. 1, 2, 6

- [38] X. Yuan, D. J. Brady, and A. K. Katsaggelos. Snapshot compressive imaging: Theory, algorithms, and applications. *IEEE Signal Processing Magazine*, 38(2):65–88, 2021. 2
- [39] Xin Yuan, Yang Liu, Jinli Suo, and Qionghai Dai. Plug-andplay algorithms for large-scale snapshot compressive imaging. In Proceedings of the IEEE/CVF Conference on Computer Vision and Pattern Recognition, pages 1447–1457, 2020. 1, 2, 6, 7
- [40] Xin Yuan, Patrick Llull, Xuejun Liao, Jianbo Yang, David J Brady, Guillermo Sapiro, and Lawrence Carin. Low-cost compressive sensing for color video and depth. In Proceedings of the IEEE Conference on Computer Vision and Pattern Recognition, pages 3318–3325, 2014. 2
- [41] X. Yuan and S. Pang. Structured illumination temporal compressive microscopy. *Biomedical Optics Express*, 7:746– 758, 2016. 2
- [42] X. Yuan, T. Tsai, R. Zhu, P. Llull, D. Brady, and L. Carin. Compressive hyperspectral imaging with side information. *IEEE Journal of Selected Topics in Signal Process-ing*, 9(6):964–976, Sep. 2015. 9
- [43] Xin Yuan, Jinli Suo Yang Liu, Frédo Durand, and Qionghai Dai. Plug-and-play algorithms for video snapshot compressive imaging. arXiv: 2101.04822, Jan 2021. 2
- [44] Siming Zheng, Yang Liu, Ziyi Meng, Mu Qiao, Zhishen Tong, Xiaoyu Yang, Shensheng Han, and Xin Yuan. Deep plug-and-play priors for spectral snapshot compressive imaging. *Photon. Res.*, 9(2):B18–B29, Feb 2021. 9

# **A. Network Structure**

In this section, we provide the detailed network structure of the proposed fully convolutional network backbone in Section 4.2, with the illustrations shown in Fig. 6 and Table 4.

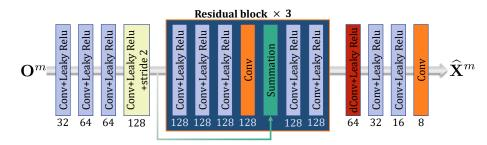


Figure 6: The brief structure of our proposed fully CNN backbone for SCI reconstruction, where the numbers denote the number of kernels at each layer.

	Module	Stride	Kernel Size	Output Size
	Conv. + Leaky Relu	1	$5 \times 5 \times (B+1) \times 32$	$256\times256\times32$
×1	Conv. + Leaky Relu	1	$3 \times 3 \times 32 \times 64$	$256 \times 256 \times 64$
XI	Conv. + Leaky Relu	1	$1 \times 1 \times 64 \times 64$	$256\times256\times64$
	Conv. + Leaky Relu	2	$3\times3\times64\times128$	$128 \times 128 \times 128$
	Conv. + Leaky Relu	1	$3 \times 3 \times 128 \times 128$	$128 \times 128 \times 128$
	Conv. + Leaky Relu	1	$1 \times 1 \times 128 \times 128$	$128\times128\times128$
$\times 3$	Conv. + Leaky Relu	1	$3 \times 3 \times 128 \times 128$	$128\times128\times128$
×ə	Conv. + Leaky Relu	1	$3 \times 3 \times 128 \times 128$	$128\times128\times128$
	Summation	-	_	$128\times128\times128$
	Conv. + Leaky Relu	1	$3 \times 3 \times 128 \times 128$	$128 \times 128 \times 128$
	Conv. + Leaky Relu	1	$1\times1\times128\times128$	$128\times128\times128$
	dConv. + Leaky Relu	1	$3 \times 3 \times 64 \times 128$	$256\times256\times64$
×1	Conv. + Leaky Relu	1	$3 \times 3 \times 64 \times 32$	$256\times256\times32$
×1	Conv. + Leaky Relu	1	$1 \times 1 \times 32 \times 16$	$256\times 256\times 16$
	Conv. + Leaky Relu	1	$3\times3\times16\times B$	$256\times 256\times B$

Table 4: Network Structure of the proposed fully CNN backbone for SCI reconstruction.

## **B. Simulated Large-scale Benchmark**

Since limited researches provide large-scale data for SCI, we create a large-scale benchmark, including  $512 \times 512 \times 8$ ,  $1024 \times 1024 \times 8$ , and  $2048 \times 2048 \times 8$  videos cropped from the Ultra Video Group (UVG) dataset [21]. Each scale have five different video sequences, and the compression ratio is B = 8. We download the original UVG dataset from http://ultravideo.cs.tut.fi/#testsequences, with the parameters listed in Table 5. Since the motion speed varies among different videos, for each video, we sequentially choose 64 frames at an interval of '*Step*' frame(s). For example, for the video '*Beauty*' of spatial size  $512 \times 512$ , we extract 1 frame from every 5 frames in the original video, and totally obtain 64 frames.

## C. Discussion on the Overlapping Size in Large-scale Video Reconstruction

Spatial Size	Name	Resolution	Original Bit depth	data Format	Container	Step	Proce Num. of frames	essing Num. of measurements
	Beauty	$1920 \times 1080$	8	YUV	RAW	5	64	8
	Bosphorus	$1920 \times 1080$	8	YUV	RAW	5	64	8
$512 \times 512$	HoneyBee	$1920 \times 1080$	8	YUV	RAW	1	64	8
	Jockey	$1920 \times 1080$	8	YUV	RAW	1	64	8
	ShakeNDry	$1920 \times 1080$	8	YUV	RAW	3	64	8
	Beauty	$1920 \times 1080$	8	YUV	RAW	5	64	8
	Jockey	$1920 \times 1080$	8	YUV	RAW	5	64	8
$1024\times1024$	ReadyGo	$1920 \times 1080$	8	YUV	RAW	5	64	8
	ShakeNDry	$1920 \times 1080$	8	YUV	RAW	3	64	8
	YachtRide	$1920 \times 1080$	8	YUV	RAW	9	64	8
	City	$3840 \times 2160$	8	YUV	RAW	8	64	8
	Kids	$3840 \times 2160$	8	YUV	RAW	5	64	8
$2048\times 2048$	Lips	$3840 \times 2160$	8	YUV	RAW	5	64	8
	Night	$3840 \times 2160$	8	YUV	RAW	5	64	8
	RiverBank	$3840 \times 2160$	8	YUV	RAW	5	64	8

Table 5: Details of the Simulated Large-scale Benchmark.

Table 6: Number of sub-tasks on large-scale video reconstruction with different overlapping sizes.

Overlapping size	$512 \times 512$	Scale   1024 × 1024	$2048 \times 2048$
0	4	16	64
64	9	25	100
128	9	49	196
192	25	100	400

Table 7: PSNR on large-scale video reconstruction with different overlapping sizes.

Overlapping size	$512 \times 512$	Scale   1024 × 1024	$2048 \times 2048$
0	34.81	34.18	31.87
64	35.25	34.66	32.28
128	35.47	34.89	32.49
192	35.50	34.87	32.51