Self-Supervised Multi-View Learning via Auto-Encoding 3D Transformations

Xiang Gao, Student Member, IEEE, Wei Hu, Member, IEEE, and Guo-Jun Qi, Senior Member, IEEE

Abstract—3D object representation learning is a fundamental challenge in computer vision to infer about the 3D world. Recent advances in deep learning have shown their efficiency in 3D object recognition, among which view-based methods have performed best so far. However, feature learning of multiple views in existing methods is mostly performed in a supervised fashion, which often requires a large amount of data labels with high costs. In contrast, self-supervised learning aims to learn multi-view feature representations without involving labeled data. To this end, we propose a novel self-supervised paradigm to learn Multi-View Transformation Equivariant Representations (MV-TER), exploring the equivariant transformations of a 3D object and its projected multiple views. Specifically, we perform a 3D transformation on a 3D object, and obtain multiple views before and after the transformation parameters from the fused feature representations of multiple views before and after the transformation parameters from the fused feature representations of multiple views before and after the transformation and retrieval tasks, and show the generalization to real-world datasets.

Index Terms—Self-supervised learning, multi-view learning, transformation equivariant representation.

1 INTRODUCTION

3D object representation has become increasingly prominent for a wide range of applications, such as 3D object recognition and retrieval [1], [2], [3], [4], [5], [6], [7], [8], [9], [10]. Recent advances in Convolutional Neural Network (CNN) based methods have shown their success in 3D object recognition and retrieval [7], [8], [9], [10]. One important family of methods are view-based methods, which project a 3D object into multiple views and learn compact 3D representation by fusing the feature maps of these views for downstream tasks. Feature learning of multiple views in existing approaches is mostly trained in a supervised fashion, hinging on a large amount of data labels that prevents the wide applicability. Hence, self-supervised learning is in demand to alleviate the dependencies on labels by exploring unlabeled data for the training of multi-view feature representations in an unsupervised or (semi-)supervised fashion.

Many attempts have been made to explore selfsupervisory signals at various levels of visual structures for representation learning. The self-supervised learning framework requires only unlabeled data in order to formulate a *pretext* learning task [11], where a target objective can be computed without any supervision. These pretext tasks can be summarized into four categories [12]: generation-based [13], [14], [15], context-based, free semantic label-based [16], [17], [18], and cross modal-based [19], [20]. Among them, context-based pretext tasks include representation learning from image transformations, which is well connected with transformation equivariant representations as they transform equivalently as the transformed images.

Transformation Equivariant Representation learning assumes that representations equivarying to transformations are able to encode the intrinsic structures of data such that the transformations can be reconstructed from the representations before and after transformations [21]. Learning transformation equivariant representations has been advocated in Hinton's seminal work on learning transformation capsules [22]. Following this, a variety of approaches have been proposed to learn transformation equivariant representations [23], [24], [25], [26], [27], [28], [29], [30], [31], [32], [33], [34]. Specifically, Zhang et al. [31] propose to learn unsupervised representations of single images via Auto-Encoding Transformations (AET) by decoding transformation parameters from the learned representations of both the original and transformed images. Further, Gao et al. [33] extend transformation equivariant representations to graph data that are irregularly structured (e.g., 3D point clouds), and formalize graph transformation equivariant representation learning by auto-encoding node-wise transformations in an unsupervised manner. Nevertheless, these works focus on transformation equivariant representation learning of a single modality, such as 2D images or 3D point clouds.

In this paper, we propose to learn Multi-View Transformation Equivariant Representations (MV-TER) by decoding the 3D transformations from multiple 2D views. This is inspired by the equivariant transformations of a 3D object and its projected multiple 2D views. That is, when we perform 3D transformations on a 3D object, the 2D views projected from the 3D object via fixed viewpoints will transform equivariantly. In contrast to previous works where 2D/3D transformations are decoded from the original single image/point cloud and transformed counterparts, we exploit the equivariant transformations of a 3D object and the projected 2D views. We propose to decode 3D transfor-

X. Gao and W. Hu are with Wangxuan Institute of Computer Technology, Peking University, No. 128 Zhongguancun North Street, Beijing, China. E-mail: {gyshgx868, forhuwei}@pku.edu.cn

[•] G.-J. Qi is with the Futurewei Seattle Cloud Lab, Seattle, WA. E-mail: guojung@gmail.com

The corresponding author is W. Hu (forhuwei@pku.edu.cn).

mations from multiple views of a 3D object before and after transformation, which is taken as self-supervisory regularization to enforce the learning of intrinsic 3D representation. By estimating 3D transformations from the fused feature representations of multiple original views and those of the equivariantly transformed counterparts from the same viewpoints, we enable the accurate learning of 3D object representation even with limited amount of labels.

Specifically, we first perform 3D transformation on a 3D object (*e.g.*, point clouds, meshes), and render the original and transformed 3D objects into multiple 2D views with fixed camera setup. Then, we feed these views into a representation learning module to infer representations of the multiple views before and after transformation respectively. A decoder is set up to predict the applied 3D transformation from the fused representations of multiple views before and after transformation gas a regularizer along with the loss of a specific task (*e.g.*, classification) to train the entire network end-to-end. Experimental results demonstrate that the proposed method significantly outperforms the state-of-the-art view-based models in 3D object classification and retrieval tasks.

The proposed method distinguishes from AET [31] in two aspects: 1) AET aims to learn equivariant representations of *single images* by estimating the applied 2D *transformations*. In contrast, we focus on representations equivarying to projected 3D *transformations* onto *multiple 2D views* by estimating the applied 3D transformation; 2) While the projection operator varies to different viewpoints, the acquired representations of 2D views share the same 3D transformation. In other words, the 3D transformation *links* the learned features of all the views. By decoding the 3D transformation from the feature representations of multiple 2D views, the model learns 3D information that reveals the intrinsic structure of the 3D object.

Our main contributions are summarized as follows.

- We propose Multi-View Transformation Equivariant Representations (MV-TER) to learn 3D object representations from multiple 2D views that transform equivariantly with the 3D transformation in a selfsupervised fashion.
- We formalize the MV-TER as a self-supervisory regularizer to learn the 3D object representations by decoding 3D transformation from fused features of projected multiple views before and after the 3D transformation of the object.
- Experiments demonstrate the proposed method outperforms the state-of-the-art view-based methods in 3D object classification and retrieval tasks in a selfsupervised fashion.

The remainder of this paper is organized as follows. We first review related works in Section 2. Then we formalize our model and provide analysis in Section 3, and discuss the proposed algorithm in Section 4. Finally, experimental results and conclusions are presented in Section 5 and Section 6, respectively.

2 RELATED WORKS

In this section, we review previous works on self-supervised representation learning, transformation equivariant representations, as well as multi-view based neural networks.

2.1 Self-Supervised Representation Learning

Many self-supervised learning approaches have been proposed to train deep neural networks using self-supervised signals, which can be derived from data themselves without being manually labeled. These self-supervised frameworks only require unlabeled data to formulate a pretext learning task [11]. These pretext tasks can be summarized into four categories [12]: generation-based, context-based, free semantic label-based, and cross modal-based. Generationbased methods learn visual features by solving pretext tasks that involve image generation [13], [14] or video prediction [15]. Context-based pretext tasks mainly employ the context features of images or videos to train neural networks, such as context similarity [35], [36], spatial structure [37], [38], [39], or temporal structure [40], [41]. Free semantic labelbased methods train neural networks with automatically generated semantic labels. The labels are generated by traditional hardcode algorithms [16], [17] or by game engines [18]. Cross modal-based methods aim to train convolutional neural networks to verify whether two different channels of input data are corresponding to each other [19], [20].

Contrastive learning instantiates a family of selfsupervised methods [42], [43], [44], [45], [46], [47], which maximizes the agreements between the augmented views of the same image in an embedding feature space, while avoiding the mode collapse of the embedded features by maximizing the disagreements between negative examples constructed from different images. Recently, an adversarial approach [48] is presented to demonstrate the negative pairs of examples can be directly trained end-to-end together with the backbone network so that the contrastive model can be learned more efficiently as a whole. In summary, these approaches employ self-supervised signals to train deep neural networks instead of manually labeled data.

2.2 Transformation Equivariant Representations

Many approaches have been proposed to learn equivariant representations, including transforming auto-encoders [22], equivariant Boltzmann machines [23], [24], equivariant descriptors [25], and equivariant filtering [26]. Lenc et al. [27] prove that the AlexNet [49] trained on ImageNet learns representations that are equivariant to flip, scaling and rotation transformations. Gens et al. [28] propose an approximately equivariant convolutional architecture, which utilizes sparse and high-dimensional feature maps to deal with groups of transformations. Dieleman et al. [29] show that rotation symmetry can be exploited in convolutional networks for effectively learning an equivariant representation. Dieleman et al. [30] extend this work to evaluate on other computer vision tasks that have cyclic symmetry. Cohen et al. [50] propose group equivariant convolutions that have been developed to equivary to more types of transformations. The idea of group equivariance has also been introduced to the capsule nets [51] by ensuring the equivariance of output pose vectors to a group of transformations.

To generalize to generic transformations, Zhang *et al.* [31] propose to learn unsupervised feature representations via Auto-Encoding Transformations (AET) by estimating transformations from the learned feature representations of both the original and transformed images. Qi *et al.* [32] extend AET by introducing a variational transformation decoder, where the AET model is trained from an information-theoretic perspective by maximizing the lower bound of mutual information. Gao *et al.* [33] extend AET to graph data that are irregularly structured, and formalize graph transformation equivariant representation learning by auto-encoding node-wise transformations. Wang *et al.* [34] extend the AET to Generative Adversarial Networks (GANs) for unsupervised image synthesis and representation learning.

2.3 Multi-View Learning

Recently, many view-based approaches have been proposed for 3D object learning. These methods project 3D objects (e.g., point clouds, meshes) into multiple views and extract view-wise features receptively via CNNs, and then fuse these features as the descriptor of 3D objects. Su et al. [7] first propose a multi-view convolutional neural network (MVCNN) to learn a compact descriptor of an object from multiple views, which fuses view-wise features via a max pooling layer. Qi et al. [2] introduce a new multi-resolution component into MVCNNs, and improve the classification performance. However, max pooling only retains the maximum elements from views, which leads to information loss. In order to address this problem, many subsequent works have been proposed to fuse multiple view-wise features into an informative descriptor for 3D objects. Feng et al. [8] propose a group-view convolutional neural network (GVCNN) framework, which produces a compact descriptor from multiple views using a grouping strategy. Yu et al. [9] propose a multi-view harmonized bilinear network (MHBN), which learns 3D object representation by aggregating local convolutional features through the proposed bilinear pooling.

To take advantage of the spatial relationship among views, Han *et al.* [52] and Han *et al.* [53] propose to aggregate the global features of sequential views via attention-based RNN and CNN, respectively. Kanezaki *et al.* [54] propose to learn global features by treating pose labels as latent variables which are optimized to self-align in an unsupervised manner. Yang *et al.* [10] propose a relation network to connect corresponding regions from different viewpoints, and reinforce the information of individual views. Jiang *et al.* [55] propose a Multi-Loop-View Convolutional Neural Network (MLVCNN) for 3D object retrieval by introducing a novel loop normalization to generate loop-level features. Wei *et al.* [56] design a view-based graph convolutional network (GCN) framework to aggregate multi-view features by investigating relations of views.

3 MV-TER: THE FORMULATION

In this section, we first define multi-view equivariant transformation in Section 3.1. Then we formulate the MV-TER model and introduce two transformation decoding schemes in Section 3.2 and Section 3.3, respectively. Further, some analysis and discussion of the proposed MV-TER are provided in Section 3.4.

3.1 Multi-View Equivariant Transformation

2D views are projections of a 3D object from various viewpoints, which transform in an equivariant manner as the 3D object transforms. Formally, given a 3D object $\mathbf{M} \in \mathbb{R}^{n \times 3}$ consisting of *n* points and a 3D transformation distribution \mathcal{T} , we sample a transformation $\mathbf{t} \sim \mathcal{T}$ and apply it to \mathbf{M} :

$$\mathbf{M} = \mathbf{t}(\mathbf{M}). \tag{1}$$

We project **M** onto 2D views from *m* viewpoints, denoted as $\mathcal{V} = {\mathbf{V}_1, ..., \mathbf{V}_m}$, *i.e.*,

$$\mathbf{V}_i = p_i(\mathbf{M}),\tag{2}$$

where $p_i : \mathbb{R}^3 \mapsto \mathbb{R}^2$ is a projection function for the *i*th view. Subsequent to the transformation on \mathbf{M} , the *m* views transform *equivariantly*, leading to $\widetilde{\mathcal{V}} = {\widetilde{\mathbf{V}}_1, ..., \widetilde{\mathbf{V}}_m}$. We have

$$\widetilde{\mathbf{V}}_{i} = p_{i}\left(\widetilde{\mathbf{M}}\right) = p_{i}\left(\mathbf{t}(\mathbf{M})\right) = \mathbf{f}_{i,t}\left(\mathbf{V}_{i}\right), i = 1, ..., m, \quad (3)$$

where $\mathbf{f}_{i,t}$'s are 2D transformations that are equivariant under the same 3D transformation t. Though \mathbf{V}_i and $\widetilde{\mathbf{V}}_i$ are projected along the same viewpoint *i* (*i.e.*, the same camera setup), they are projections of the original 3D object and its transformed counterpart, thus demonstrating different perspectives of the same 3D object. Our goal is to learn the representations of 3D objects from their multiple 2D views by estimating the 3D transformation t from sampled multiple views before and after the transformation, *i.e.*, \mathcal{V} and $\widetilde{\mathcal{V}}$.

3.2 The Formulation

Considering the *i*th 2D views $\{\mathbf{V}_i, \widetilde{\mathbf{V}}_i\}$ before and after a 3D transformation t applied to the corresponding 3D object, a function $E(\cdot)$ is *transformation equivariant* if it satisfies

$$E(\mathbf{V}_i) = E(\mathbf{f}_{i,t}(\mathbf{V}_i)) = \rho(\mathbf{t})E(\mathbf{V}_i), \tag{4}$$

where $\rho(\mathbf{t})$ is a homomorphism of transformation \mathbf{t} in the representation space.

We aim to train a shared representation module $E(\cdot)$ that learns equivariant representations of multiple views. In the setting of self-supervised learning, we formulate MV-TER as a regularizer along with the (semi-)supervised loss of a specific task to train the entire network. Given a neural network with learnable parameters Θ , the network is trained end-to-end by minimizing the weighted sum of two loss functions: 1) the loss of a specific task ℓ_{task} (*e.g.*, a cross-entropy loss in 3D object classification); and 2) the MV-TER loss that is the expectation of estimation error $\ell_{\mathbf{M}}(\mathbf{t}, \hat{\mathbf{t}})$ over each sample \mathbf{M} given a distribution of 3D objects \mathcal{M} and each transformation $\mathbf{t} \sim \mathcal{T}$:

$$\min_{\Theta} \ \ell_{\text{task}} + \lambda_{\mathbf{t} \sim \mathcal{T}} \underset{\mathbf{M} \sim \mathcal{M}}{\mathbb{E}} \ \ell_{\mathbf{M}}(\mathbf{t}, \hat{\mathbf{t}}).$$
(5)

 $\ell_{\mathbf{M}}(\mathbf{t}, \hat{\mathbf{t}})$ is the mean squared error (MSE) between the estimated transformation $\hat{\mathbf{t}}$ and the ground truth \mathbf{t} . λ is a weighting parameter to strike a balance between the loss of a specific task and the MV-TER loss. Here, the loss ℓ_{task} can

be taken over all the data labels (fully-supervised) or partial labels (semi-supervised). In (5), $\hat{\mathbf{t}}$ is decoded as a function of \mathcal{V} and $\widetilde{\mathcal{V}}$ in multiple views as defined in (2) and (3), and we will present two schemes to decode $\hat{\mathbf{t}}$ in the next subsection.

3.3 Two Transformation Decoding Schemes

We propose two schemes to decode the transformation t in (5) from the feature representations of multiple views $E(\mathbf{V}_i)$ and $E(\tilde{\mathbf{V}}_i), i = 1, ..., m$.

3.3.1 Fusion Scheme

The first scheme is to decode from fused representations of multiple views (before and after transformations). Suppose the neural network extracts features of \mathbf{V}_i and $\tilde{\mathbf{V}}_i$ from a representation learning module $E(\cdot)$, and estimates the 3D transformation from both features via a transformation decoding module $D(\cdot)$, then we have

$$\hat{\mathbf{t}} = D\left[F\left(E(\mathbf{V}_1), ..., E(\mathbf{V}_m)\right), F\left(E(\widetilde{\mathbf{V}}_1), ..., E(\widetilde{\mathbf{V}}_m)\right)\right],$$
(6)

where $F(\cdot)$ is a function of feature fusion. The fused feature of multiple views essentially represents the 3D object representation.

3.3.2 Average Scheme

In the second decoding scheme, we estimate the transformation \hat{t} from each view before and after transformation, and then take the average of the estimates. The idea is each view captures the projected 3D structures under a transformation. This essentially models a 3D object from different perspectives from which the underlying 3D transformation can be revealed. By averaging the estimated transformations across multiple views, a reasonable estimation of the 3D transformation can be made.

This actually pushes the model to learn a good 3D representation from individual 2D views and leads to an estimation $\hat{\mathbf{t}}_i$ from the *i*th view:

$$\hat{\mathbf{t}}_{i} = D\left[E(\mathbf{V}_{i}), E(\widetilde{\mathbf{V}}_{i})\right], i = 1, ..., m.$$
(7)

The final decoded 3D transformation is taken as the expectation of \hat{t}_i 's:

$$\hat{\mathbf{t}} = \frac{1}{m} \sum_{i=1}^{m} \hat{\mathbf{t}}_i.$$
(8)

Hence, we update the parameters Θ in the representation learning module $E(\cdot)$ and the transformation decoding module $D(\cdot)$ iteratively by backward propagation of the regularized loss in (5).

Interestingly, the second decoding scheme can reach an even better performance than the first scheme in experiments. This should not be surprising since our ultimate goal is to enable multi-view learning by fusing the representations of individual 2D views to reveal the target 3D objects. The second scheme follows this motivation by pushing each view to encode as much information as possible about the 3D transformation, as implied by the multi-view learning.

3.4 Discussion

We provide some analysis and discussion on how the MV-TER loss helps to learn transformation equivariant representations, the difference between data augmentation and MV-TER, as well as the connection between multi-view transformation equivariance and 3D transformation equivariance.

3.4.1 The MV-TER Loss

We minimize the MV-TER loss to enforce the property of the transformation equivariance as in (4). Specifically, we implement the definition by decoding the 3D transformation parameters t from the feature representations of multiple views before and after the transformation, *i.e.*, $E(\mathbf{V}_i)$ and $E(\tilde{\mathbf{V}}_i)$. The proposed MV-TER loss measures the estimation accuracy of the 3D transformation, thus minimizing the MV-TER loss leads to the learning of transformation equivariant representations.

3.4.2 Difference between Data Augmentation and MV-TER

Compared with data augmentation where the transformed samples are used as additional training samples, the proposed MV-TER differs in the following three aspects:

- Data augmentation needs to mark different augmented versions of a sample with the same label, while the proposed self-supervised MV-TER does not require the label information of transformed samples.
- 2) Data augmentation needs to ensure the "class invariance" of samples, which limits the types of data augmentation (*e.g.*, rotation-based data augmentation cannot be used in handwriting digit recognition, because "6" would be rotated to "9"). In comparison, the proposed MV-TER aims at modeling transformation equivariance, which admits a larger family of 3D transformations used in the MV-TER loss that measures the estimation accuracy of the applied transformations.
- 3) The property of transformation equivariant representations is not guaranteed by simply adopting data augmentation, as the transformation equivariance and class invariance are two different concepts in unsupervised and supervised settings respectively.

3.4.3 Connection to 3D Transformation Equivariance

Another perspective of the transformation decoding schemes takes inspiration from 3D Transformation Equivariance. Taking the Fusion Scheme as an example, as the 3D object **M** can be reconstructed from its multiple projections $\{\mathbf{V}_1, ..., \mathbf{V}_m\}$, we treat the fused feature of these views as the learned feature of **M**. Hence, we assume the feature of **M** as $E_{\mathbf{M}}(\mathbf{M}) = F(E(\mathbf{V}_1), ..., E(\mathbf{V}_m))$ and that of the transformed object $\widetilde{\mathbf{M}}$ as $E_{\mathbf{M}}(\widetilde{\mathbf{M}}) = F\left(E(\widetilde{\mathbf{V}}_1), ..., E(\widetilde{\mathbf{V}}_m)\right)$. Then, (6) can be interpreted as

$$\hat{\mathbf{t}} = D\left[E_{\mathbf{M}}(\mathbf{M}), E_{\mathbf{M}}(\widetilde{\mathbf{M}})\right],$$
(9)

which essentially infers the 3D transformation from the feature representations of the 3D object before and after transformation.

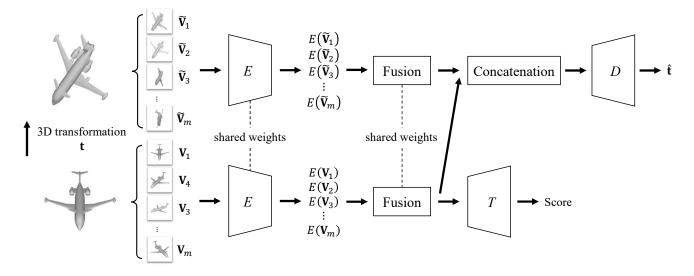


Fig. 1. The architecture of the proposed MV-TER in the fusion decoding scheme. *E* and *D* represent the feature representation module and transformation decoding module respectively, and *T* is a specific task, *e.g.*, 3D object classification or retrieval.

Similar to the Fusion Scheme, we assume the feature of \mathbf{M} as $E_{\mathbf{M}}(\mathbf{M}) = E(\mathbf{V}_i)$ and that of the transformed counterpart $\widetilde{\mathbf{M}}$ as $E_{\mathbf{M}}(\widetilde{\mathbf{M}}) = E(\widetilde{\mathbf{V}}_i)$ in the Average Scheme. That is, we push function $E(\cdot)$ to learn a good 3D representation from a single view as much as possible. Thus, (7) can also be interpreted by (9).

We view the interpretation of the decoding schemes by (9) as implicit learning of 3D transformation equivariant representations, *i.e.*,

$$E_{\mathbf{M}}(\mathbf{M}) = E_{\mathbf{M}}(\mathbf{t}(\mathbf{M})) = \rho_{\mathbf{M}}(\mathbf{t})E_{\mathbf{M}}(\mathbf{M}), \quad (10)$$

where $\rho_{\mathbf{M}}(\mathbf{t})$ is a homomorphism of 3D transformation \mathbf{t} in the representation space.

4 MV-TER: THE ALGORITHM

Given a 3D object \mathbf{M} , we randomly draw a transformation $\mathbf{t} \sim \mathcal{T}$ and apply it to \mathbf{M} to obtain a transformed $\widetilde{\mathbf{M}}$. Then we have m views $\mathcal{V} = {\mathbf{V}_1, ..., \mathbf{V}_m}$ by projecting \mathbf{M} to 2D views. Accordingly, the views after the 3D transformation are $\widetilde{\mathcal{V}} = {\widetilde{\mathbf{V}}_1, ..., \widetilde{\mathbf{V}}_m}$.

To learn the applied 3D transformation t, we design an end-to-end architecture as illustrated in Figure 1 for the fusion decoding scheme. We choose existing CNN models as the representation learning module $E(\cdot)$ (e.g., AlexNet [49], GoogLeNet [57]), which extract the representation of each view separately. The learned feature representations will be fed into a fusion module and a transformation decoding module $D(\cdot)$ respectively. The fusion module is to fuse the features of multiple views as the overall 3D object representation, e.g., by a view-wise max-pooling layer [7] or group pooling layer [8]. The fused feature will serve as the general descriptor of the 3D object for the subsequent downstream learning tasks (e.g., classification and retrieval). The transformation decoding module $D(\cdot)$ is to estimate the 3D transformation parameters from the feature representations of multiple views. Next, we will discuss the representation learning module and transformation decoding module in detail.

4.1 Representation Learning Module

The representation learning module $E(\cdot)$ takes the original 2D views \mathcal{V} and their transformed counterparts $\widetilde{\mathcal{V}}$ as the input. $E(\cdot)$ learns feature representations of \mathcal{V} and $\widetilde{\mathcal{V}}$ through a Siamese encoder network with shared weights. Specifically, we employ the feature learning layers of a pre-trained CNN model as the backbone. Then, we obtain the features of each view before and after transformation.

4.2 Transformation Decoding Module

To estimate the 3D transformation t, we concatenate extracted features of multiple views before and after transformation at feature channel, which are then fed into the transformation decoder. The decoder consists of several linear layers to aggregate the representations of multiple views for the prediction of the 3D transformation. As discussed in Section 3.3, we have two strategies for decoding the transformation parameters. We can decode from the fused representations of multiple views before and after transformation as in (6), or from each pair of original and equivariantly transformed views { V_i , V_i } to take average for final estimation as in (8). Based on the loss in (5), t is decoded by minimizing the mean squared error (MSE) between the ground truth and estimated transformation parameters.

5 EXPERIMENTS

In this section, we evaluate the proposed MV-TER model on two representative downstream tasks: 3D object classification and retrieval. In particular, we apply the MV-TER to 3D object classification in Section 5.2 and retrieval in Section 5.3. Ablation studies are then conducted in Section 5.4 to demonstrate the effectiveness of the MV-TER under low labeling rates and few number of views. Further, we show the generalization performance on both synthetic and real-world datasets in Section 5.5, and evaluate the 3D transformation estimation and feature maps in Section 5.6.

TABLE 1 3D object classification and retrieval results on ModelNet40 dataset.

Methods	Training Configuration		M . J . 191-	Classification	Retrieval
Methods	Pre-train	Fine tune	Modality	(Accuracy)	(mAP)
VoxNet [1]	-	ModelNet40	voxels	83.0	-
SubvolumeSup [2]	-	ModelNet40	voxels	89.2	-
Voxception-ResNet [3]	-	ModelNet40	voxels	91.3	-
PointNet [4]	-	ModelNet40	points	89.2	-
PointNet++ [5]	-	ModelNet40	points	91.9	-
KD-Networks [6]	-	ModelNet40	points	91.8	-
MVCNN [7]	ImageNet1K	ModelNet40	12 views	89.9	70.1
MVCNN, metric [7]	ImageNet1K	ModelNet40	12 views	89.5	80.2
MVCNN, multi-resolution [2]	ImageNet1K	ModelNet40	20 views	93.8	-
RotationNet [54]	ImageNet1K	ModelNet40	12 views	90.7	-
MHBN [9]	ImageNet1K	ModelNet40	12 views	93.4	-
SeqViews2SeqLabels [52]	ImageNet1K	ModelNet40	12 views	93.4	89.1
3D2SeqViews [53]	ImageNet1K	ModelNet40	12 views	93.4	90.8
Relation Network [10]	ImageNet1K	ModelNet40	12 views	94.3	86.7
MLVCNN, Center Loss [55]	ImageNet1K	ModelNet40	36 views	94.2	92.8
View-GCN [56]	ImageNet1K	ModelNet40	12 views	96.2	-
MVCNN (GoogLeNet) [8]	ImageNet1K	ModelNet40	12 views	92.2	74.1
MVCNN (GoogLeNet), metric [8]	ImageNet1K	ModelNet40	12 views	92.2	83.0
MV-TER (MVCNN), average	ImageNet1K	ModelNet40	12 views	95.5	83.0
MV-TER (MVCNN), fusion	ImageNet1K	ModelNet40	12 views	93.1	84.9
MV-TER (MVCNN), average, Center Loss	ImageNet1K	ModelNet40	12 views	95.1	86.6
MV-TER (MVCNN), fusion, Center Loss	ImageNet1K	ModelNet40	12 views	93.2	89.0
GVCNN (GoogLeNet) [8]	ImageNet1K	ModelNet40	12 views	92.6	81.3
GVCNN (GoogLeNet), metric [8]	ImageNet1K	ModelNet40	12 views	92.6	85.7
MV-TER (GVCNN), average	ImageNet1K	ModelNet40	12 views	97.0	88.8
MV-TER (GVCNN), fusion	ImageNet1K	ModelNet40	12 views	96.4	88.3
MV-TER (GVCNN), average, Center Loss	ImageNet1K	ModelNet40	12 views	95.7	91.5
MV-TER (GVCNN), fusion, Center Loss	ImageNet1K	ModelNet40	12 views	96.3	91.1

5.1 Datasets

We employ four datasets to evaluate the classification performance of the proposed MV-TER model, including two *synthetic* datasets ModelNet40 [58] and ShapeNetCore55 [59], and two *real-world* multi-view datasets RGB-D [60] and ETH-80 [61]. We conduct 3D object classification and retrieval on the ModelNet40 dataset, and perform transfer learning on the ShapeNetCore55, RGB-D, and ETH-80 datasets, respectively. The details of these datasets are as follows.

ModelNet40 [58]. This dataset contains 12,311 CAD models from 40 categories. We follow the standard training and testing split settings, *i.e.*, 9,843 models are used for training and 2,468 models are for testing.

ShapeNetCore55 [59]. This dataset contains 51, 162 CAD models categorized into 55 classes. The training, validation and test sets consist of 35, 764, 5, 133 and 10, 265 objects respectively.

RGB-D [60]. This dataset is a real-world multi-view dataset containing both RGB and depth images of 300 objects from 51 categories taken from multiple viewpoints. We sample 24 views for each object instance for taining and testing. As suggested in [60], we perform 10-fold cross validation to report the average accuracies.

ETH-80 [61]. This dataset contains 80 real-world models from eight categories. For each category, there are 10 object instances and 41 views for each object instance captured from different viewpoints. We employ the leave-one-object-out cross validation strategy as suggested in [61] to report the classification accuracies.

Data preprocessing. To acquire projected 2D views of the synthetic 3D object datasets ModelNet40 and ShapeNet-Core55, we follow the experimental settings of MVCNN [7] to render multiple views of each 3D object. Here, 12 virtual cameras are employed to capture views with an

interval angle of 30 degree. Next, we employ rotation as our 3D transformations on objects and perform a random rotation with three parameters all in the range $[-180^\circ, 180^\circ]$ on the entire 3D object. We also render the views of the transformed 3D object using the same settings as the original 3D object. The rendered multiple views before and after 3D transformations are taken as the input to our method.

5.2 3D Object Classification

In this task, we employ the MV-TER as a self-supervisory regularizer to two competitive multi-view based 3D object classification methods: MVCNN [7] and GVCNN [8], which are referred to as **MV-TER (MVCNN)** and **MV-TER (GVCNN)**. Further, we implement with two transformation decoding schemes as discussed in Section 3.3, including the **fusion** scheme and **average** scheme. Then our model has four variants as presented in Table 1.

Implementation Details: We deploy GoogLeNet [57] as our backbone CNN as in GVCNN [8]. The backbone GoogLeNet is pre-trained on ImageNet1K dataset. We remove the last linear layer as the Siamese representation learning module to extract features for each view. Subsequent to the representation learning module, we employ one linear layer as the transformation decoding module. The output feature representations of the Siamese network first go through a channel-wise concatenation, which are then fed into the transformation decoding module to estimate the transformation parameters. The entire network is trained via the SGD optimizer with a batch size of 24. The momentum and weight decay rate are set to 0.9 and 10^{-4} , respectively. The initial learning rate is 0.001, which then decays by a factor of 0.5 for every 10 epochs. The weighting parameter λ in (5) is set to 1.0. Also note that, MVCNN in Table 1 has two variants with different backbones: MVCNN [7] and MVCNN (GoogLeNet) [8]. MVCNN [7] uses the VGG-M [62] as the

 Query
 Top 10 retrieved 3D objects

 Image: State of the s

Fig. 2. 3D object retrieval examples on ModelNet40 dataset. Top 10 matches are shown for each query, with mistakes highlighted in red.

backbone, while MVCNN (GoogLeNet) implemented in [8] employs the GoogLeNet [57]. In addition, RotationNet [54] and View-GCN [56] are set up with 12 views taken by the default camera system for fair comparison.

Experimental Results: As listed in Table 1, the **MV-TER (MVCNN), average** and **MV-TER (GVCNN), average** achieve classification accuracy of 95.5% and 97.0% respectively, which outperform the state-of-the-art View-GCN [56]. Also, the **MV-TER (MVCNN), average** outperforms its baseline MVCNN (GoogLeNet) by 3.3%, while **MV-TER (GVCNN), average** outperforms the baseline GVCNN (GoogLeNet) by 4.4%, which demonstrates the effectiveness of our proposed MV-TER as a self-supervisory regularizer.

5.3 3D Object Retrieval

In this task, we directly employ the fused feature representations of **MV-TER (MVCNN)** and **MV-TER (GVCNN)** as the 3D object descriptor for retrieval. We denote \mathbf{F}_X and \mathbf{F}_Y as the 3D object descriptor of two 3D objects **X** and **Y** respectively, and use the Euclidean distance between them for retrieval. The distance metric is defined as

$$\operatorname{dist}(\mathbf{X}, \mathbf{Y}) = \|\mathbf{F}_X - \mathbf{F}_Y\|_2. \tag{11}$$

We take the mean average precision (mAP) on retrieval as the evaluation metric, and present the comparison results in the last column of Table 1. For MVCNN and GVCNN, a low-rank Mahalanobis metric learning [7] is applied to boost the retrieval performance. In comparison, we train our MV-TER model without the low-rank Mahalanobis metric learning, but still achieve better retrieval performance, which validates the superiority of our feature representation learning for 3D objects. Further, we apply Triplet Center Loss [63] to our MV-TER. With Center Loss, our model further achieves an average gain of 3.3% in mAP. As presented in the last column of Table 1, the MV-TER (GVCNN), average and MV-TER (GVCNN), fusion achieve mAP of 91.5%and 91.1% respectively, which is comparable to MLVCNN with Center Loss [55] while we only take 12 views as input instead of 36 views. We demonstrate some visual results of 3D object retrieval in Figure 2.

5.4 Ablation Studies

5.4.1 On the Number of Views

We quantitatively evaluate the influence of number of views on the classification task. Specifically, we randomly choose $\{8, 12\}$ views from all the views as the input to train

TABLE 2 Experimental comparison between GVCNN and our MV-TER (GVCNN), average with different number of input views for 3D object classification on ModelNet40 dataset. Here we use MV-TER for brevity.

Training	Testing	Accuracy (%)	
Views	Views	GVCNN	MV-TER
8	2	71.2	91.9
	4	91.1	94.6
	8	93.1	95.4
	12	91.5	96.0
12	2	76.8	84.3
	4	90.3	92.5
	8	92.1	95.8
	12	92.6	97.0

MV-TER (GVCNN), average respectively, leading to two learned networks. Then, we randomly select {2,4,8,12} views from all the testing views to evaluate the classification accuracy of the two networks respectively, as reported in Table 2. We see that we constantly outperform GVCNN with different number of training views and testing views. In particular, when the number of testing views reaches the extreme of two views for multi-view learning, our MV-TER model is still able to achieve the classification accuracy of 91.9% and 91.2%, which outperforms GVCNN by a large margin.

It is worth noting that though views are projected along fixed viewpoints in the training stage, the proposed model learns the transformation equivariant representations that capture the intrinsic and generalizable representations of multiple views, which is *independent of how the views are sampled*. This is validated by the experimental results in Table 2: we train the MV-TER on 8 views and test on 12 views where some views are not present in the training data. Results show that the MV-TER achieves the classification accuracy of 96.0%, which is comparable to training and testing on 12 views.

5.4.2 On Different Labeling Rates

We adopt six different label rates in the set $\{0.01, 0.02, 0.03, 0.04, 0.05, 0.10\}$ to train four models for comparison: MVCNN (AlexNet), GVCNN (AlexNet), MV-TER (MVCNN), average and MV-TER (GVCNN), average. When training MVCNN (AlexNet) and GVCNN (AlexNet), we only use a small amount of labeled data to minimize the cross entropy loss for training, and then employ all the test data for evaluation. When training MV-TER (MVCNN), average and MV-TER (GVCNN), average, we adopt all the data (labeled and unlabeled) to predict the 3D transformations without the use of labels, and then adopt only labeled data to acquire classification scores. That is, we minimize (5) with a small amount of labels taken for the classification loss $\ell_{task}.$ In all the four models, a pre-trained AlexNet [49] on ImageNet1K dataset is employed as the backbone CNN.

Figure 3 presents the classification accuracy under the six label rates on ModelNet40 dataset. When the label rate is 0.10, we see that the four models achieve comparable results, which benefits from the pre-training of the backbone AlexNet. When the label rate keeps decreasing, the performance of both MVCNN and GVCNN drop quickly, while the MV-TER models are much more robust. Even at the

Fig. 3. Classification accuracy with different label rates.

TABLE 3 Classification comparison of MV-TER and two baseline methods under the ShapeNetCore55 pre-training strategy.

LABEL RATE

Method	Accuracy (%)	Method	Accuracy (%)				
ModelNet40							
MVCNN	85.9	GVCNN	87.9				
MV-TER, average	88.7	MV-TER, average	91.2				
MV-TER, fusion	89.0	MV-TER, fusion	90.3				
RGB-D							
MVCNN	74.12 ± 4.22	GVCNN	76.41 ± 4.08				
MV-TER, average	75.75 ± 2.59	MV-TER, average	78.56 ± 3.52				
MV-TER, fusion	76.60 ± 4.30	MV-TER, fusion	80.20 ± 3.18				
ETH-80							
MVCNN	92.50 ± 8.25	GVCNN	93.75 ± 10.08				
MV-TER, average	93.75 ± 6.25	MV-TER, average	97.50 ± 5.00				
MV-TER, fusion	95.00 ± 6.12	MV-TER, fusion	92.50 ± 8.29				

extremely low label rate 0.01, **MV-TER (MVCNN)**, average and **MV-TER (GVCNN)**, average achieve the classification accuracy of 58.6% and 55.2% respectively, thus demonstrating the robustness of the proposed MV-TER model.

5.5 Transfer Learning

We further show the generalization performance of the proposed MV-TER under average and fusion schemes. We take the same network architecture and parameter settings as in Section 5.2, except that we set $\lambda = 0.5$ in (5). In particular, we train the MV-TER model on the ShapeNet-Core55 dataset, and test on other datasets by a linear SVM classifier using the feature representations of dimension 2048 obtained from the second last fully-connected layer of MV-TER. Table 3 reports the classification comparison of MV-TER and two baseline methods on three datasets under the ShapeNetCore55 pre-training strategies. As we can see, the proposed MV-TER with two decoding schemes improves the average classification accuracy by 2.95% and 2.85% respectively on the synthetic dataset ModelNet40 under the ShapeNetCore55 pre-training strategy compared with the two baseline methods MVCNN and GVCNN, thus validating the generalizability.

We then evaluate our MV-TER on the *real-world* multiview datasets RGB-D and ETH-80. As shown in the middle and bottom parts of Table 3, compared with the two baseline methods MVCNN and GVCNN, the MV-TER improves the average classification accuracy by 2.05% and 2.97% respectively on the RGB-D dataset, and 1.88% and 1.25% on the ETH-80 dataset. Also, our classification results are




Fig. 4. Illustration of multiple views projected from 3D objects in the same posture: (a) Car and (b) Bowl. The four rows of (a) and (b) demonstrate multiple views projected from the 3D object with the following 3D transformations applied respectively: 1) the ground-truth 3D transformation; 2) the estimated 3D transformation of the *fusion* decoding scheme; 3) the individually estimated 3D transformations \hat{t}_i 's from each view during the *average* decoding scheme (with \hat{t}_i applied to the *i*th view); and 4) the finally averaged 3D transformation of the *average* decoding scheme.

more stable with less variation during the cross validation in general. This demonstrates the generalizability of the MV-TER to real-world data.

5.6 Further Evaluation

5.6.1 Evaluation of the 3D Transformation Estimation

Further, to intuitively interpret the estimated 3D transformations from the proposed *fusion* and *average* decoding schemes, we visualize the multiple views projected from 3D objects Car and Bowl with the estimated 3D transformations applied. In Figure 4(a) and Figure 4(b), the first, second and fourth rows demonstrate the projected views from the 3D object with the *same* 3D transformation: the ground truth, the estimation from the *fusion* scheme and the estimation from the *average* scheme. In the third row, each view is the result of each individually estimated 3D transformation \hat{t}_i as in (7), *i.e.*, view-wise transformations. Note that each column is rendered under the same viewpoint. We see that our MV-TER model estimates more accurate 3D transformations via

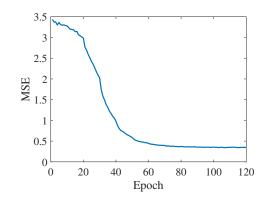


Fig. 5. Transformation estimation error from the average scheme.

the *average* scheme, which is consistent with the objective results.

Moreover, Figure 5 shows the transformation estimation error on the ModelNet40 dataset under the *average* scheme.




Fig. 6. Illustration of feature maps of multiple views projected from 3D objects before and after transformation in the *same* category **Airplane.** (a) and (b) demonstrate multiple views projected from the 3D object before and after transformations, respectively; (c) and (d) show the feature maps of the corresponding views above.




Fig. 7. Illustration of feature maps of multiple views projected from 3D objects before and after transformation in *different* categories Sofa (left) and TV Stand (right). (a) and (b) demonstrate multiple views projected from the 3D object before and after transformations, respectively; (c) and (d) show the feature maps of the corresponding views above.

The horizontal axis is the index of the training epoch, while the vertical axis refers to the mean squared error. We observe that the MV-TER loss decreases rapidly in the first 40 epochs. Until the 60th epoch, the mean squared error basically converges to a very small number, thus validating the effectiveness of our model in the transformation estimation.

5.6.2 Visualization of Feature Maps

We visualize the feature maps of multiple views projected from 3D objects before and after transformation in Figure 6 for the same category and Figure 7 for different categories. We see that the feature maps of projected multiple views transform equivariantly with those of the input views. In Figure 6, the feature maps from the same category are similar. In contrast, in Figure 7, although the 3D objects from two different categories are similar, their feature maps are discriminative. This shows the robustness and effectiveness of the learned descriptor.

6 CONCLUSION

In this paper, we propose a novel self-supervised learning paradigm of Multi-View Transformation Equivariant Representations (MV-TER) via auto-encoding 3D transformations, exploiting the equivariant transformations of a 3D object and its projected multiple views. We perform a 3D transformation on a 3D object, which leads to equivariant transformations in projected multiple views. By decoding the 3D transformation from the fused feature representations of multiple views before and after transformation, the MV-TER enforces the representation learning module to learn intrinsic 3D object representations. Experimental results demonstrate that the proposed MV-TER significantly outperforms the state-of-the-art view-based approaches in 3D object classification and retrieval tasks.

REFERENCES

- D. Maturana and S. Scherer, "Voxnet: A 3D convolutional neural network for real-time object recognition," in *IEEE/RSJ International Conference on Intelligent Robots and Systems (IROS)*. IEEE, 2015, pp. 922–928.
- [2] C. R. Qi, H. Su, M. Nießner, A. Dai, M. Yan, and L. J. Guibas, "Volumetric and multi-view CNNs for object classification on 3D data," in *Proceedings of the IEEE Conference on Computer Vision and Pattern Recognition (CVPR)*, 2016, pp. 5648–5656.
- [3] A. Brock, T. Lim, J. M. Ritchie, and N. Weston, "Generative and discriminative voxel modeling with convolutional neural networks," arXiv preprint arXiv:1608.04236, 2016.
- [4] C. R. Qi, H. Su, K. Mo, and L. J. Guibas, "PointNet: Deep learning on point sets for 3D classification and segmentation," in Proceedings of the IEEE Conference on Computer Vision and Pattern Recognition (CVPR), 2017, pp. 652–660.
- [5] C. R. Qi, L. Yi, H. Su, and L. J. Guibas, "PointNet++: Deep hierarchical feature learning on point sets in a metric space," in Advances in Neural Information Processing Systems (NIPS), 2017, pp. 5099–5108.
- [6] R. Klokov and V. Lempitsky, "Escape from cells: Deep kdnetworks for the recognition of 3D point cloud models," in *Proceed*ings of the IEEE International Conference on Computer Vision (CVPR), 2017, pp. 863–872.
- [7] H. Su, S. Maji, E. Kalogerakis, and E. Learned-Miller, "Multiview convolutional neural networks for 3D shape recognition," in *Proceedings of the IEEE International Conference on Computer Vision* (CVPR), 2015, pp. 945–953.

- [8] Y. Feng, Z. Zhang, X. Zhao, R. Ji, and Y. Gao, "GVCNN: Groupview convolutional neural networks for 3D shape recognition," in *Proceedings of the IEEE Conference on Computer Vision and Pattern Recognition (CVPR)*, 2018, pp. 264–272.
- [9] T. Yu, J. Meng, and J. Yuan, "Multi-view harmonized bilinear network for 3D object recognition," in *Proceedings of the IEEE Conference on Computer Vision and Pattern Recognition (CVPR)*, 2018, pp. 186–194.
- [10] Z. Yang and L. Wang, "Learning relationships for multi-view 3D object recognition," in *Proceedings of the IEEE International Conference on Computer Vision (ICCV)*, 2019, pp. 7505–7514.
- [11] A. Kolesnikov, X. Zhai, and L. Beyer, "Revisiting self-supervised visual representation learning," in *Proceedings of the IEEE Conference on Computer Vision and Pattern Recognition (CVPR)*, 2019, pp. 1920–1929.
- [12] L. Jing and Y. Tian, "Self-supervised visual feature learning with deep neural networks: A survey," arXiv preprint arXiv:1902.06162, 2019.
- [13] R. Zhang, P. Isola, and A. A. Efros, "Colorful image colorization," in *European Conference on Computer Vision (ECCV)*. Springer, 2016, pp. 649–666.
- [14] D. Pathak, P. Krahenbuhl, J. Donahue, T. Darrell, and A. A. Efros, "Context encoders: Feature learning by inpainting," in *Proceedings* of the IEEE Conference on Computer Vision and Pattern Recognition (CVPR), 2016, pp. 2536–2544.
- [15] N. Srivastava, E. Mansimov, and R. Salakhudinov, "Unsupervised learning of video representations using lstms," in *International Conference on Machine Learning (ICML)*, 2015, pp. 843–852.
- [16] A. Faktor and M. Irani, "Video segmentation by non-local consensus voting," in *British Machine Vision Conference (BMVC)*, vol. 2, no. 7, 2014, p. 8.
- [17] O. Stretcu and M. Leordeanu, "Multiple frames matching for object discovery in video." in *British Machine Vision Conference* (*BMVC*), vol. 1, no. 2, 2015, p. 3.
- [18] Z. Ren and Y. Jae Lee, "Cross-domain self-supervised multi-task feature learning using synthetic imagery," in *Proceedings of the IEEE Conference on Computer Vision and Pattern Recognition (CVPR)*, 2018, pp. 762–771.
- [19] N. Sayed, B. Brattoli, and B. Ommer, "Cross and learn: Crossmodal self-supervision," in *German Conference on Pattern Recognition*. Springer, 2018, pp. 228–243.
- [20] B. Korbar, D. Tran, and L. Torresani, "Cooperative learning of audio and video models from self-supervised synchronization," in Advances in Neural Information Processing Systems (NeurIPS), 2018, pp. 7763–7774.
- [21] G.-J. Qi, L. Zhang, F. Lin, and X. Wang, "Learning generalized transformation equivariant representations via autoencoding transformations," *IEEE Transactions on Pattern Analysis and Machine Intelligence (TPAMI)*, 2020.
- [22] G. E. Hinton, A. Krizhevsky, and S. D. Wang, "Transforming autoencoders," in *International Conference on Artificial Neural Networks* (*ICANN*). Springer, 2011, pp. 44–51.
- [23] J. J. Kivinen and C. K. Williams, "Transformation equivariant boltzmann machines," in *International Conference on Artificial Neu*ral Networks (ICANN). Springer, 2011, pp. 1–9.
- [24] K. Sohn and H. Lee, "Learning invariant representations with local transformations," in *International Conference on Machine Learning* (*ICML*), 2012, pp. 1339–1346.
- [25] U. Schmidt and S. Roth, "Learning rotation-aware features: From invariant priors to equivariant descriptors," in *Proceedings of the IEEE Conference on Computer Vision and Pattern Recognition (CVPR)*. IEEE, 2012, pp. 2050–2057.
- [26] H. Skibbe, "Spherical tensor algebra for biomedical image analysis," Ph.D. dissertation, Verlag nicht ermittelbar, 2013.
- [27] K. Lenc and A. Vedaldi, "Understanding image representations by measuring their equivariance and equivalence," in *Proceedings* of the IEEE Conference on Computer Vision and Pattern Recognition (CVPR), 2015, pp. 991–999.
- [28] R. Gens and P. M. Domingos, "Deep symmetry networks," in Advances in Neural Information Processing Systems (NIPS), 2014, pp. 2537–2545.
- [29] S. Dieleman, K. W. Willett, and J. Dambre, "Rotation-invariant convolutional neural networks for galaxy morphology prediction," *Monthly Notices of the Royal Astronomical Society*, vol. 450, no. 2, pp. 1441–1459, 2015.

- [30] S. Dieleman, J. De Fauw, and K. Kavukcuoglu, "Exploiting cyclic symmetry in convolutional neural networks," in *International Conference on Machine Learning (ICML)*, 2016, pp. 1889–1898.
- [31] L. Zhang, G.-J. Qi, L. Wang, and J. Luo, "AET vs. AED: Unsupervised representation learning by auto-encoding transformations rather than data," in *Proceedings of the IEEE Conference on Computer Vision and Pattern Recognition (CVPR)*, 2019, pp. 2547–2555.
- [32] G.-J. Qi, L. Zhang, C. W. Chen, and Q. Tian, "AVT: Unsupervised learning of transformation equivariant representations by autoencoding variational transformations," in *Proceedings of the IEEE International Conference on Computer Vision (ICCV)*, 2019.
- [33] X. Gao, W. Hu, and G.-J. Qi, "GraphTER: Unsupervised learning of graph transformation equivariant representations via autoencoding node-wise transformations," in *Proceedings of IEEE/CVF Conferences on Computer Vision and Pattern Recognition (CVPR)*, 2020.
- [34] J. Wang, W. Zhou, G.-J. Qi, Z. Fu, Q. Tian, and H. Li, "Transformation GAN for unsupervised image synthesis and representation learning," in *Proceedings of IEEE/CVF Conferences on Computer Vision and Pattern Recognition (CVPR)*, 2020.
- [35] M. Noroozi, A. Vinjimoor, P. Favaro, and H. Pirsiavash, "Boosting self-supervised learning via knowledge transfer," in *Proceedings* of the IEEE Conference on Computer Vision and Pattern Recognition (CVPR), 2018, pp. 9359–9367.
- [36] M. Caron, P. Bojanowski, A. Joulin, and M. Douze, "Deep clustering for unsupervised learning of visual features," in *European Conference on Computer Vision (ECCV)*, 2018, pp. 132–149.
- [37] M. Noroozi and P. Favaro, "Unsupervised learning of visual representations by solving jigsaw puzzles," in *European Conference* on Computer Vision (ECCV). Springer, 2016, pp. 69–84.
- [38] D. Kim, D. Cho, D. Yoo, and I. S. Kweon, "Learning image representations by completing damaged jigsaw puzzles," in *IEEE Winter Conference on Applications of Computer Vision (WACV)*. IEEE, 2018, pp. 793–802.
- [39] C. Doersch, A. Gupta, and A. A. Efros, "Unsupervised visual representation learning by context prediction," in *Proceedings of the IEEE International Conference on Computer Vision (ICCV)*, 2015, pp. 1422–1430.
- [40] I. Misra, C. L. Zitnick, and M. Hebert, "Shuffle and learn: unsupervised learning using temporal order verification," in *European Conference on Computer Vision (ECCV)*. Springer, 2016, pp. 527– 544.
- [41] D. Wei, J. J. Lim, A. Zisserman, and W. T. Freeman, "Learning and using the arrow of time," in *Proceedings of the IEEE Conference on Computer Vision and Pattern Recognition (CVPR)*, 2018, pp. 8052– 8060.
- [42] R. D. Hjelm, A. Fedorov, S. Lavoie-Marchildon, K. Grewal, P. Bachman, A. Trischler, and Y. Bengio, "Learning deep representations by mutual information estimation and maximization," in *International Conference on Learning Representations (ICLR)*, 2019.
- [43] P. Velickovic, W. Fedus, W. L. Hamilton, P. Liò, Y. Bengio, and R. D. Hjelm, "Deep graph infomax," in *International Conference on Learning Representations (ICLR)*, 2019.
- [44] P. Bachman, R. D. Hjelm, and W. Buchwalter, "Learning representations by maximizing mutual information across views," in *Advances in Neural Information Processing Systems (NeurIPS)*, 2019, pp. 15509–15519.
- [45] T. Chen, S. Kornblith, M. Norouzi, and G. Hinton, "A simple framework for contrastive learning of visual representations," in *International Conference on Machine Learning (ICML)*. PMLR, 2020, pp. 1597–1607.
- [46] K. He, H. Fan, Y. Wu, S. Xie, and R. Girshick, "Momentum contrast for unsupervised visual representation learning," in *Proceedings of the IEEE/CVF Conference on Computer Vision and Pattern Recognition* (CVPR), 2020, pp. 9729–9738.
- [47] X. Chen, H. Fan, R. Girshick, and K. He, "Improved baselines with momentum contrastive learning," arXiv preprint arXiv:2003.04297, 2020.
- [48] Q. Hu, X. Wang, W. Hu, and G.-J. Qi, "Adco: Adversarial contrast for efficient learning of unsupervised representations from self-trained negative adversaries," arXiv preprint arXiv:2011.08435, 2020.
- [49] A. Krizhevsky, I. Sutskever, and G. E. Hinton, "Imagenet classification with deep convolutional neural networks," in Advances in Neural Information Processing Systems (NIPS), 2012, pp. 1097–1105.
- [50] T. Cohen and M. Welling, "Group equivariant convolutional net-

works," in International Conference on Machine Learning (ICML), 2016, pp. 2990–2999.

- [51] J. E. Lenssen, M. Fey, and P. Libuschewski, "Group equivariant capsule networks," in Advances in Neural Information Processing Systems (NeurIPS), 2018, pp. 8844–8853.
- [52] Z. Han, M. Shang, Z. Liu, C.-M. Vong, Y.-S. Liu, M. Zwicker, J. Han, and C. P. Chen, "Seqviews2seqlabels: Learning 3d global features via aggregating sequential views by rnn with attention," *IEEE Transactions on Image Processing (TIP)*, vol. 28, no. 2, pp. 658–672, 2018.
- [53] Z. Han, H. Lu, Z. Liu, C.-M. Vong, Y.-S. Liu, M. Zwicker, J. Han, and C. P. Chen, "3D2SeqViews: Aggregating sequential views for 3D global feature learning by CNN with hierarchical attention aggregation," *IEEE Transactions on Image Processing (TIP)*, vol. 28, no. 8, pp. 3986–3999, 2019.
- [54] A. Kanezaki, Y. Matsushita, and Y. Nishida, "Rotationnet: Joint object categorization and pose estimation using multiviews from unsupervised viewpoints," in *Proceedings of the IEEE Conference on Computer Vision and Pattern Recognition (CVPR)*, 2018, pp. 5010– 5019.
- [55] J. Jiang, D. Bao, Z. Chen, X. Zhao, and Y. Gao, "Mlvcnn: Multiloop-view convolutional neural network for 3d shape retrieval," in *Proceedings of the AAAI Conference on Artificial Intelligence (AAAI)*, vol. 33, 2019, pp. 8513–8520.
- [56] X. Wei, R. Yu, and J. Sun, "View-gcn: View-based graph convolutional network for 3d shape analysis," in *Proceedings of the IEEE Conference on Computer Vision and Pattern Recognition (CVPR)*, June 2020.
- [57] C. Szegedy, W. Liu, Y. Jia, P. Sermanet, S. Reed, D. Anguelov, D. Erhan, V. Vanhoucke, and A. Rabinovich, "Going deeper with convolutions," in *Proceedings of the IEEE Conference on Computer Vision and Pattern Recognition (CVPR)*, 2015, pp. 1–9.
- [58] Z. Wu, S. Song, A. Khosla, F. Yu, L. Zhang, X. Tang, and J. Xiao, "3d shapenets: A deep representation for volumetric shapes," in Proceedings of the IEEE Conference on Computer Vision and Pattern Recognition (CVPR), 2015, pp. 1912–1920.
- [59] A. X. Chang, T. Funkhouser, L. Guibas, P. Hanrahan, Q. Huang, Z. Li, S. Savarese, M. Savva, S. Song, H. Su *et al.*, "ShapeNet: An information-rich 3d model repository," *arXiv preprint arXiv*:1512.03012, 2015.
- [60] K. Lai, L. Bo, X. Ren, and D. Fox, "A large-scale hierarchical multi-view rgb-d object dataset," in *IEEE International Conference* on Robotics and Automation. IEEE, 2011, pp. 1817–1824.
- [61] B. Leibe and B. Schiele, "Analyzing appearance and contour based methods for object categorization," in *IEEE Conference on Computer Vision and Pattern Recognition (CVPR)*, vol. 2. IEEE, 2003, pp. II– 409.
- [62] K. Chatfield, K. Simonyan, A. Vedaldi, and A. Zisserman, "Return of the devil in the details: Delving deep into convolutional nets," in *British Machine Vision Conference (BMVC)*, 2014.
- [63] X. He, Y. Zhou, Z. Zhou, S. Bai, and X. Bai, "Triplet-center loss for multi-view 3d object retrieval," in *Proceedings of the IEEE Conference* on Computer Vision and Pattern Recognition (CVPR), 2018, pp. 1945– 1954.