Handling Epistemic and Aleatory Uncertainties in Probabilistic Circuits

Federico Cerutti¹, Lance M. Kaplan², Angelika Kimmig³, and Murat Sensov⁴

¹Department of Information Engineering, Università degli Studi di Brescia, Brescia, Italy, Cardiff University, Crime and Security Research Institute, Cardiff, UK, federico.cerutti@unibs.it ²CCDC Army Research Laboratory, Adelphi, MD, USA, lance.m.kaplan.civ@mail.mil ³Department of Computer Science, KU Leuven, Belgium, angelika.kimmig@kuleuven.be ⁴Blue Prism AI Labs, London, UK, Department of Computer Science, Ozyegin University, Istanbul, Turkey, murat.sensoy@ozyegin.edu.tr

Submitted to MACH: Under Review

Abstract

When collaborating with an AI system, we need to assess when to trust its recommendations. If we mistakenly trust it in regions where it is likely to err, catastrophic failures may occur, hence the need for Bayesian approaches for probabilistic reasoning in order to determine the confidence (or epistemic uncertainty) in the probabilities in light of the training data. We propose an approach to overcome the independence assumption behind most of the approaches dealing with a large class of probabilistic reasoning that includes Bayesian networks as well as several instances of probabilistic logic. We provide an algorithm for Bayesian learning from sparse, albeit complete, observations, and for deriving inferences and their confidences keeping track of the dependencies between variables when they are manipulated within the unifying computational formalism provided by probabilistic circuits. Each leaf of such circuits is labelled with a betadistributed random variable that provides us with an elegant framework for representing uncertain probabilities. We achieve better estimation of epistemic uncertainty than state-of-the-art approaches, including highly engineered ones, while being able to handle general circuits and with just a modest increase in the computational effort compared to using point probabilities.

1 Introduction

Even in simple collaboration scenarios—like those in which an artificial intelligence (AI) system assists a human operator with predictions—the success of the team hinges on the human correctly deciding when to follow the recommendations of the AI system and when to override them [6]. Extracting benefits from collaboration with the AI system depends on the human developing insights (i.e., a mental model) of when to trust the AI system with its recommendations [6]. If the human mistakenly trusts the AI system in regions where it is likely to err, catastrophic failures may occur. This is a strong argument in favour of Bayesian approaches to probabilistic reasoning: research in the intersection of AI and HCI has found that interaction improves when setting expectations right about what the system can do and how well it performs [39, 5]. Guidelines have been produced [1], and they recommend to *Make clear what the system can do* (G1), and *Make clear how well the system can do what it can do* (G2).

To identify such regions where the AI system is likely to err, we need to distinguish between (at least) two different sources of uncertainty: *aleatory* (or *aleatoric*), and *epistemic* uncertainty [26, 27]. Aleatory uncertainty refers to the variability in the outcome of an experiment which is due to inherently random effects (e.g. flipping a fair coin): no additional source of information but Laplace's daemon¹ can reduce such a variability. Epistemic uncertainty refers to the epistemic state of the agent using the model, hence its lack of knowledge that—in principle—can be reduced on the basis of additional data samples. Particularly when considering sparse data, the epistemic uncertainty around the learnt model can significantly affect decision making [2, 3], for instance when used for computing an expected utility [58].

In this paper, we propose an approach to probabilistic reasoning that manipulates distributions of probabilities without assuming independence and without resorting to sampling approaches within the unifying computational formalism provided by arithmetic circuits [59], sometimes named probabilistic circuits when manipulating probabilities, or simply *circuits*. This is clearly a novel contribution as the few approaches [47, 29, 10] resorting to distribution estimation via moment matching like we also propose, still assume statistical independence in particular when manipulating distributions within the circuit. Instead, we provide an algorithm for Bayesian learning from sparse—albeit completeobservations, and for probabilistic inferences that keep track of the dependencies between variables when they are manipulated within the circuit. In particular, we focus on the large class of approaches to probabilistic reasoning that rely upon algebraic model counting (AMC) [37] (Section 2.1), which has been proven to encompass probabilistic inferences under [50]'s semantics, thus covering not only Bayesian networks [49], but also probabilistic logic programming approaches such as ProbLog [21], and others as discussed by [11]. As AMC is defined in terms of the set of models of a propositional logic theory, we can exploit the results of [16] (Section 2.2) who studied the succinctness relations

¹ "An intelligence that, at a given instant, could comprehend all the forces by which nature is animated and the respective situation of the beings that make it up" [41, p.2].

between various types of circuits and thus their applicability to model counting. To stress the applicability of this setting, circuit compilation techniques [13, 14, 44] are behind state-of-the-art algorithms for (1) exact and approximate inference in discrete probabilistic graphical models [12, 38, 22]; and (2) probabilistic programs [21, 8]. Also, learning tractable circuits is the current method of choice for discrete density estimation [23, 48, 57, 56, 42]. Finally, [60] also used circuits to enforce logical constraints on deep neural networks.

In this paper, we label each leaf of the circuit with a beta-distributed random variable (Section 3). The beta distribution is a well-defined theoretical framework that specifies a distribution of probabilities representing all the possible values of a probability when the exact value is unknown. In this way, the expected value of a beta-distributed random variable relates to the aleatory uncertainty of the phenomenon, and the variance to the epistemic uncertainty: the higher the variance, the *less certain* the machine is, thus targeting directly [1, **G1** and **G2**]. In previous work [10] we provided operators for manipulating beta-distributed random variables under strong independence assumptions (Section 4). This paper significantly extends and improves our previous approach by eliminating the independence assumption in manipulating beta-distributed random variables within a circuit.

Indeed, our main contribution (Section 5) is an algorithm for reasoning over a circuit whose leaves are labelled with beta-distributed random variables, with the additional piece of information describing which of those are actually independent (Section 5.1). This is the input to an algorithm that *shadows* the circuit by superimposing a second circuit for computing the probability of a query conditioned on a set of pieces of evidence (Section 5.2) in a single feed forward. While this at first might seems unnecessary, it is actually essential when inspecting the main algorithm that evaluates such a shadowed circuit (Section 5.3), where a covariance matrix plays an essential role by keeping track of the dependencies between random variables while they are manipulated within the circuit. We also include discussions on memory management of the covariance matrix in Section 5.4.

We evaluate our approach against a set of competing approaches in an extensive set of experiments detailed in Section 6, comparing against leading approaches to dealing with uncertain probabilities, notably: (1) Monte Carlo sampling; (2) our previous proposal [10] taken as representative of the class of approaches using moment matching with strong independence assumptions; (3) Subjective Logic [30], that provides an alternative representation of beta distributions as well as a calculus for manipulating them applied already in a variety of domains, e.g. [31, 43, 52]; (4) Subjective Bayesian Network (SBN) on circuits derived from singly-connected Bayesian networks [28, 32, 33], that already showed higher performance against other traditional approaches dealing with uncertain probabilities, such as (5) Dempster-Shafer Theory of Evidence [18, 53], and (6) replacing single probability values with closed intervals representing the possible range of probability values [61]. We achieve better estimation of epistemic uncertainty than state-of-the-art approaches, including highly engineered ones for a narrow domain such as SBN, while being able to

handle general circuits and with just a modest increase in the computational effort compared to using point probabilities.

2 Background

2.1 Algebraic Model Counting

[37] introduce the task of *algebraic model counting (AMC)*. AMC generalises weighted model counting (WMC) to the semiring setting and supports various types of labels, including numerical ones as used in WMC, but also sets, polynomials, Boolean formulae, and many more. The underlying mathematical structure is that of a commutative semiring.

A semiring is a structure $(\mathcal{A}, \oplus, \otimes, e^{\oplus}, e^{\otimes})$, where addition \oplus and multiplication \otimes are associative binary operations over the set \mathcal{A}, \oplus is commutative, \otimes distributes over $\oplus, e^{\oplus} \in \mathcal{A}$ is the neutral element of $\oplus, e^{\otimes} \in \mathcal{A}$ that of \otimes , and for all $a \in \mathcal{A}, e^{\oplus} \otimes a = a \otimes e^{\oplus} = e^{\oplus}$. In a commutative semiring, \otimes is commutative as well.

Algebraic model counting is now defined as follows. Given:

- a propositional logic theory T over a set of variables \mathcal{V} ,
- a commutative semiring $(\mathcal{A}, \oplus, \otimes, e^{\oplus}, e^{\otimes})$, and
- a labelling function $\rho : \mathcal{L} \to \mathcal{A}$, mapping literals \mathcal{L} of the variables in \mathcal{V} to elements of the semiring set \mathcal{A} ,

compute

$$\mathbf{A}(T) = \bigoplus_{I \in \mathcal{M}(T)} \bigotimes_{l \in I} \rho(l), \tag{1}$$

where $\mathcal{M}(T)$ denotes the set of models of T.

Among others, AMC generalises the task of probabilistic inference according to [50]'s semantics (**PROB**), [37, Thm. 1], [24, 19, 4, 7, 36].

A query q is a finite set of algebraic literals $q \subseteq \mathcal{L}$. We denote the set of interpretations where the query is true by $\mathcal{I}(q)$,

$$\mathcal{I}(q) = \{ I \mid I \in \mathcal{M}(T) \land q \subseteq I \}$$

$$\tag{2}$$

The label of query q is defined as the label of $\mathcal{I}(q)$,

$$\mathbf{A}(q) = \mathbf{A}(\mathcal{I}(q)) = \bigoplus_{I \in \mathcal{I}(q)} \bigotimes_{l \in I} \rho(l).$$
(3)

As both operators are commutative and associative, the label is independent of the order of both literals and interpretations.

In the context of this paper, we extend AMC for handling **PROB** of queries with evidence by introducing an additional division operator \oslash that defines the conditional label of a query as follows:

$$\mathbf{A}(q|\boldsymbol{E} = \boldsymbol{e}) = \mathbf{A}(\mathcal{I}(q \land \boldsymbol{E} = \boldsymbol{e})) \oslash \mathbf{A}(\mathcal{I}(\boldsymbol{E} = \boldsymbol{e}))$$
(4)

where $\mathbf{A}(\mathcal{I}(q \land \mathbf{E} = \mathbf{e})) \oslash \mathbf{A}(\mathcal{I}(\mathbf{E} = \mathbf{e}))$ returns the label of $q \land \mathbf{E} = \mathbf{e}$ given the label of a set of pieces of evidence $\mathbf{E} = \mathbf{e}$.

In the case of probabilities as labels, i.e. $\rho(\cdot) \in [0, 1]$, (5) presents the AMCconditioning parametrisation S_p for handling **PROB** of (conditioned) queries:

$$\begin{aligned}
\mathcal{A} &= \mathbb{R}_{\geq 0} \\
a \oplus b &= a + b \\
a \otimes b &= a \cdot b \\
e^{\oplus} &= 0 \\
e^{\otimes} &= 1 \\
\rho(f) \in [0, 1] \\
\rho(\neg f) &= 1 - \rho(f) \\
a \oslash b &= \frac{a}{b}
\end{aligned}$$
(5)

A naïve implementation of (4) is clearly exponential: [14] introduced the first method for deriving tractable circuits (d-DNNFs) that allow polytime algorithms for clausal entailment, model counting and enumeration.

2.2 Probabilistic Circuits

As AMC is defined in terms of the set of models of a propositional logic theory, we can exploit the succinctness results of the knowledge compilation map of [16]. The restriction to two-valued variables allows us to directly compile AMC tasks to circuits without adding constraints on legal variable assignments to the theory.

In their knowledge compilation map, [16] provide an overview of succinctness relationships between various types of circuits. Instead of focusing on classical, flat target compilation languages based on conjunctive or disjunctive normal forms, [16] consider a richer, nested class based on representing propositional sentences using directed acyclic graphs: NNFs. A sentence in *negation normal* form (NNF) over a set of propositional variables \mathcal{V} is a rooted, directed acyclic graph where each leaf node is labeled with true (\top) , false (\bot) , or a literal of a variable in \mathcal{V} , and each internal node with disjunction (\vee) or conjunction (\wedge) .

An NNF is *decomposable* if for each conjunction node $\bigwedge_{i=1}^{n} \phi_i$, no two children ϕ_i and ϕ_j share any variable.

An NNF is *deterministic* if for each disjunction node $\bigvee_{i=1}^{n} \phi_i$, each pair of different children ϕ_i and ϕ_j is logically contradictory, that is $\phi_i \wedge \phi_j \models \bot$ for $i \neq j$. In other terms, only one child can be true at any time.²

The function EVAL specified in Algorithm 1 evaluates an NNF circuit for a commutative semiring $(\mathcal{A}, \oplus, \otimes, e^{\oplus}, e^{\otimes})$ and labelling function ρ . Evaluating an NNF representation N_T of a propositional theory T for a semiring $(\mathcal{A}, \oplus, \otimes, e^{\oplus}, e^{\otimes})$ and labelling function ρ is a sound AMC computation iff EVAL $(N_T, \oplus, \otimes, e^{\oplus}, e^{\otimes}, \rho) = \mathbf{A}(T)$.

²In the case ϕ_i and ϕ_j are seen as events in a sample space, the determinism can be equivalently rewritten as $\phi_i \cap \phi_j = \emptyset$ and hence $P(\phi_i \cap \phi_j) = 0$.

Algorithm 1 Evaluating an NNF circuit N for a commutative semiring $(\mathcal{A}, \oplus, \otimes, e^{\oplus}, e^{\otimes})$ and labelling function ρ .

1: procedure EVAL $(N, \oplus, \otimes, e^{\oplus}, e^{\otimes}, \rho)$ if N is a true node \top then return e^{\otimes} 2: if N is a false node \perp then return e^{\oplus} 3: if N is a literal node l then return $\rho(l)$ 4: if N is a disjunction $\bigvee_{i=1}^{m} N_i$ then 5: return $\bigoplus_{i=1}^{m} \operatorname{EVAL}(N_i, \bigoplus, \otimes, e^{\oplus}, e^{\otimes}, \rho)$ 6: 7:end if if N is a conjunction $\bigwedge_{i=1}^{m} N_i$ then return $\bigotimes_{i=1}^{m} \operatorname{Eval}(N_i, \oplus, \otimes, e^{\oplus}, e^{\otimes}, \rho)$ 8: 9: end if 10: 11: end procedure

In particular, [37, Theorem 4] shows that evaluating a d-DNNF representation of the propositional theory T for a semiring and labelling function with neutral (\oplus, ρ) is a sound AMC computation. A semiring addition and labelling function pair (\oplus, ρ) is *neutral* iff $\forall v \in \mathcal{V} : \rho(v) \oplus \rho(\neg v) = e^{\otimes}$.

Unless specified otherwise, in the following we will refer to d-DNNF circuits labelled with probabilities or distributions of probability simply as circuits, and any addition and labelling function pair (\oplus, ρ) are neutral. Also, we extend the definition of the labelling function such that it also operates on $\{\bot, \top\}$, i.e. $\rho(\bot) = e^{\oplus}$ and $\rho(\top) = e^{\otimes}$.

Let us now introduce a graphical notation for circuits in this paper: Figure 1 illustrates a d-DNNF circuit where each node has a unique integer (positive or negative) identifier. Moreover, circled nodes are labelled either with \oplus for disjunction (a.k.a. \oplus -gates) or with \otimes for conjunction (a.k.a. \otimes -gates). Leaves nodes are marked with a squared box and they are labelled with the literal, \top , or \bot , as well as its label via the labelling function ρ .

Unless specified otherwise, in the following we will slightly abuse the notation by defining an $\overline{\cdot}$ operator both for variables and \top , \bot , i.e. for $x \in \mathcal{V} \cup \{\bot, \top\}$,

$$\overline{x} = \begin{cases} \neg x & \text{if } x \in \mathcal{V} \\ \bot & \text{if } x = \top \\ \top & \text{if } x = \bot \end{cases}$$
(6)

and for elements of the set \mathcal{A} of labels, s.t. $\overline{\rho(x)} = \rho(\overline{x})$.

Finally, each leaf node presents an additional parameter λ —i.e. the indicator variable cf. [21]—that assumes values 0 or 1, and we will be using it for reusing the same circuit for different purposes.

In the following, we will make use of a running example based upon the burglary example as presented in [21, Example 6]. In this way, we hope to convey better to the reader the value of our approach as the circuit derived from it using [14] will have a clear, intuitive meaning behind. However, our approach is independent from the system that employs circuit compilation for

```
0.1::burglary.
1
2
  0.2::earthquake.
3
  0.7::hears_alarm(john).
4
  alarm :- burglary.
5
  alarm :- earthquake.
  calls(john) :- alarm, hears_alarm(john).
6
7
  evidence(calls(john)).
8
  query(burglary).
```

Listing 1: Problog code for the Burglary example, originally Example 6 in [21].

its reasoning process, as long as it can make use of d-DNNFs circuits. The d-DNNF circuit for our running example is depicted in Figure 1 and has been derived by compiling [14] in a d-DNNF the ProbLog [21] code listed in Listing 1 [21, Example 6]. For compactness, in the graph each literal of the program is represented only by the initials, i.e. burglary becomes b, hears_alarm(john) becomes h(j). ProbLog is an approach to augment³ prolog programs [40, 9] annotating $facts^4$ with probabilities: see Appendix A for an introduction. As discussed in [21], the prolog language admits a propositional representation of its semantics. For the example the propositional representation of Listing 1 is:

$$\begin{array}{c} \texttt{alarm} \leftrightarrow \texttt{burglary} \lor \texttt{earthquake} \\ \texttt{calls(john)} \leftrightarrow \texttt{alarm} \land \texttt{hears_alarm(john)} \\ \texttt{calls(john)} \end{array} \tag{7}$$

Figure 1 thus shows the result of the compilation of (7) in a circuit, annotated with a unique id that is either a number x or \overline{x} to indicate the node that represent the negation of the variable represented by node x; and with weights (probabilities) as per Listing 1.

To enforce that we know calls(john) is true (see line 7 of Listing 1). This translates in having $\lambda = 1$ for the double boxed node with index 2 in Figure 1that indeed is labelled with the shorthand for calls(john), i.e. c(j)—while $\lambda = 0$ for the double boxed node with index $\overline{2}$ that is instead labelled with the shorthand for $\overline{calls(john)}$, i.e. $\overline{c(j)}$.

The λ indicators modify the execution of the function EVAL (Alg. 1) in the way illustrated by Algorithm 2: note that Algorithm 2 is analogous to Algorithm 1 when all $\lambda = 1$. Hence, in the following, when considering the function EVAL, we will be referring to the one defined in Algorithm 2.

Finally, the ProbLog program in Listing 1 queries the value of burglary, hence we need to compute the probability of burglary given calls(john),

 $^{^{3}}$ We refer readers interested in probabilistic augmentation of logical theories in general to

^{[11].} ⁴Albeit ProbLog allows for rules to be annotated with probabilities: rules of the form p::h :- b are translated into h :- b,t with t a new fact of the form p::t.

Algorithm 2 Evaluating an NNF circuit N for a commutative semiring $(\mathcal{A}, \oplus, \otimes, e^{\oplus}, e^{\otimes})$ and labelling function ρ , considering indicators λ .

1: procedure EVAL $(N, \oplus, \otimes, e^{\oplus}, e^{\otimes}, \rho)$ 2: if N is a true node \top then if $\lambda = 1$ then return e^{\otimes} 3: else return e^{\oplus} 4: end if 5: if N is a false node \perp then return e^{\oplus} 6: 7:if N is a literal node l then if $\lambda = 1$ then return $\rho(l)$ 8: else return e^{\oplus} 9: end if 10:if N is a disjunction $\bigvee_{i=1}^{m} N_i$ then return $\bigoplus_{i=1}^{m} \text{EVAL}(N_i, \bigoplus, \otimes, e^{\oplus}, e^{\otimes}, \rho)$ 11: 12:end if 13:if N is a conjunction $\bigwedge_{i=1}^{m} N_i$ then return $\bigotimes_{i=1}^{m} \text{EVAL}(N_i, \oplus, \otimes, e^{\oplus}, e^{\otimes}, \rho)$ 14:15:end if 16:17: end procedure

$$p(\texttt{burglary} \mid \texttt{calls(john)}) = \frac{p(\texttt{burglary} \land \texttt{calls(john)})}{p(\texttt{calls(john)})} \tag{8}$$

While the denominator of (8) is given by EVAL of the circuit in Figure 1, we need to modify it in order to obtain the numerator $p(\texttt{burglary} \land \texttt{calls(john)})$ as depicted in Figure 2, where $\lambda = 0$ for the node labelled with burglary. Eval on the circuit in Figure 2 will thus return the value of the denominator in (8).

It is worth highlighting that computing $p(query \mid evidences)$ for an arbitrary query and arbitrary set of evidences requires EVAL to be executed at least twice on slightly modified circuits.

In this paper, similarly to [38], we are interested in learning the parameters of our circuit, i.e. the ρ function for each of the leaves nodes, or ρ in the following, thus representing it as a vector. We will learn ρ from a set of *examples*, where each *example* is an instantiation of all propositional variables: for *n* propositional variables, there are 2^n of such instantiations. In the case the circuit is derived from a logic program, an example is a complete interpretation of all the ground atoms. A *complete dataset* \mathcal{D} is then a sequence (allowing for repetitions) of examples, each of those is a vector of instantiations of independent Bernoulli distributions with true but unknown parameter p_x . From this, the *likelihood* is thus:

$$p(\mathcal{D} \mid \boldsymbol{p}) = \prod_{i=1}^{|\mathcal{D}|} p(\boldsymbol{x}_i \mid \boldsymbol{p}_{x_i})$$
(9)

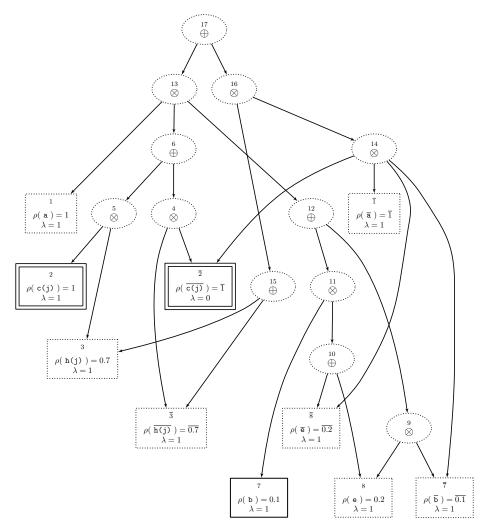


Figure 1: Circuit computing p(calls(john)) for the Burglary example (Listing 1). Solid box for query, double box for evidence.

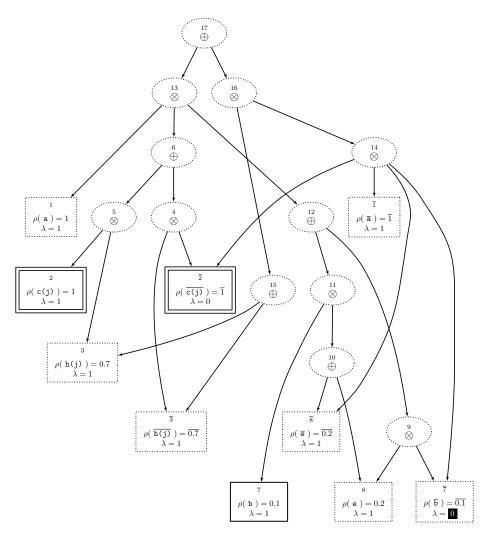


Figure 2: Circuit computing $p(\texttt{burglary} \land \texttt{calls(john)})$ for the Burglary example (Listing 1). Solid box for query, double box for evidence. White over black for the numeric value that has changed from Figure 1. In particular, in this case, λ for the node labelled with $\overline{\texttt{burglary}}$ is set to 0.

where x_i represents the *i*-th example in the dataset \mathcal{D} . Differently, however, from [38], we do not search for a maximum likelihood solution of this problem, rather we provide a Bayesian analysis of it in Section 3.

The following analysis provides the distribution of the probabilities (secondorder probabilities) for each propositional variables. For complete datasets, these distributions factor meaning that the second-order probabilities for the propositional variables are statistically independent (see Appendix C). Nevertheless, it is shown that second-order probabilities of a variable and its negation are correlated because the first-order probabilities (i.e. the expected values of the distributions) sum up to one.

The inference process proposed in this paper does not assume independent second-order probabilities as it encompasses dependencies between the random variables associated to the proposition in the form of a covariance matrix. For complete datasets, the covariances at the leaves are only non-zero between a variable and its negation. More generally, when the training dataset \mathcal{D} is not complete (i.e., variable values cannot always be observed for various instantiations), the second-order probabilities become correlated. The derivations of these correlations during the learning process with partial observations is left for future work. Nevertheless, the proposed inference method can accommodate such correlations without any modifications.

This is one of our main contributions, that separates our approach from the literature. Indeed, ours is clearly not the only Bayesian approach to learning parameters in circuits, see for instance [29, 62, 54, 57, 47, 63]. In addition, similarly to [47, 29] we also apply the idea of moment matching instead of using sampling.

3 A Bayesian Account of Uncertain Probabilities

Let us now expand further (9): for simplicity, let us consider here only the case of a single propositional variable, i.e. a single binary random variable $x \in \{0, 1\}$, e.g. flipping coin, not necessary fair, whose probability is thus conditioned by a parameter $0 \leq p_x \leq 1$:

$$p(x=1 \mid p_x) = p_x \tag{10}$$

The probability distribution over x is known as the *Bernoulli* distribution:

$$Bern(x \mid p_x) = p_x^x (1 - p_x)^{1 - x}$$
(11)

Given a data set \mathcal{D} of i.i.d. observations $(x_1, \ldots, x_N)^T$ drawn from the Bernoulli with parameter p_x , which is assumed unknown, the *likelihood* of data given p_x is:

$$p(\mathcal{D} \mid p_x) = \prod_{n=1}^{N} p(x_n \mid p_x) = \prod_{n=1}^{N} p_x^{x_n} (1 - p_x)^{1 - x_n}$$
(12)

To develop a Bayesian analysis of the phenomenon, we can choose as prior the beta distribution, with parameters $\boldsymbol{\alpha} = \langle \alpha_x, \alpha_{\overline{x}} \rangle$, $\alpha_x \ge 1$ and $\alpha_{\overline{x}} \ge 1$, that is conjugate to the Bernoulli:

$$Beta(p_x \mid \boldsymbol{\alpha}) = \frac{\Gamma(\alpha_x + \alpha_{\overline{x}})}{\Gamma(\alpha_x)\Gamma(\alpha_{\overline{x}})} p_x^{\alpha_x - 1} (1 - p_x)^{\alpha_{\overline{x}} - 1}$$
(13)

where

$$\Gamma(t) \equiv \int_0^\infty u^{t-1} e^{-u} \mathrm{d}u \tag{14}$$

is the gamma function.

Given a beta-distributed random variable X,

$$s_X = \alpha_x + \alpha_{\overline{x}} \tag{15}$$

is its Dirichlet strength and

$$\mathbb{E}[X] = \frac{\alpha_x}{s_X} \tag{16}$$

is its expected value. From (15) and (16) the beta parameters can equivalently be written as:

$$\boldsymbol{\alpha}_{\boldsymbol{X}} = \langle \mathbb{E}[X] s_X, \ (1 - \mathbb{E}[X]) s_X \rangle. \tag{17}$$

The variance of a beta-distributed random variable X is

$$\operatorname{var}[X] = \operatorname{var}[1 - X] = \frac{\mathbb{E}[X](1 - \mathbb{E}[X])}{s_X + 1}$$
 (18)

and because X + (1 - X) = 1, it is easy to see that

$$\operatorname{cov}[X, 1 - X] = -\operatorname{var}[X].$$
(19)

From (18) we can rewrite s_X (15) as

$$s_X = \frac{\mathbb{E}[X](1 - \mathbb{E}[X])}{\operatorname{var}[X]} - 1.$$
(20)

Considering a beta distribution prior and the binomial likelihood function, and given N observations of x such that for r observations x = 1 and for s = N - r observations x = 0

$$p(p_x \mid \mathcal{D}, \boldsymbol{\alpha}^0) = \frac{p(\mathcal{D} \mid p_x)p(p_x \mid \boldsymbol{\alpha}^0)}{p(\mathcal{D})} \propto p_x^{r+\alpha_x^0-1} (1-p_x)^{s+\alpha_x^0-1}$$
(21)

Hence $p(p_x \mid r, s, \boldsymbol{\alpha}^0)$ is another beta distribution such that after normalization via p(D),

$$p(p_x \mid r, s, \boldsymbol{\alpha}^0) = \frac{\Gamma(r + \alpha_x^0 + s + \alpha_{\overline{x}}^0)}{\Gamma(r + \alpha_x^0)\Gamma(s + \alpha_{\overline{x}}^0)} p_x^{r + \alpha_x^0 - 1} (1 - p_x)^{s + \alpha_{\overline{x}}^0 - 1}$$
(22)

We can specify the parameters for the prior we are using for deriving our beta distributed random variable X as $\boldsymbol{\alpha}^0 = \langle a_X W, (1 - a_X)W \rangle$ where a_X is

the prior assumption, i.e. p(x = 1) in the absence of observations; and W > 0 is a prior weight indicating the strength of the prior assumption. Unless specified otherwise, in the following we will assume $\forall X, a_X = 0.5$ and W = 2, so to have an uninformative, uniformly distributed, prior.

The complete dataset \mathcal{D} is modelled as samples from independent binomials distributions for facts and rules. As such, the posterior factors as a product of beta distributions representing the posterior distribution for each fact or rule as in (22) for a single fact (see Appendix C for further details). This posterior distribution enable the computation of the means and covariances for the leaves of the circuit, and because it factors, the different variables are statistically independent leading to zero covariances. Only the leaves associated to a variable and its complement exhibit nonzero covariance via (19). Now, the means and covarainces of the leaves can be propagated through the circuit to determine the distribution of the queried conditional probability as described in Section 5.

Given an inference, like the conditioned query of our running example (8), we approximate its distribution by a beta distribution by finding the corresponding Dirichlet strength to match the compute variance. Given a random variable Z with known mean $\mathbb{E}[Z]$ and variance var[Z], we can use the method of moments and (20) to estimate the α parameters of a beta-distributed variable Z' of mean $\mathbb{E}[Z'] = \mathbb{E}[Z]$ and

$$s_{Z'} = \max\left\{\frac{\mathbb{E}[Z](1-\mathbb{E}[Z])}{\operatorname{var}[Z]} - 1, \frac{Wa_Z}{\mathbb{E}[Z]}, \frac{W(1-a_Z)}{(1-\mathbb{E}[Z])}\right\}.$$
(23)

(23) is needed to ensure that the resulting beta-distributed random variable Z' does not lead to a $\alpha_{Z'} < \langle 1, 1 \rangle$.

3.1 Subjective Logic

Subjective logic [30] provides (1) an alternative, more intuitive, way of representing the parameters of beta-distributed random variables, and (2) a set of operators for manipulating them. A subjective opinion about a proposition X is a tuple $\omega_X = \langle b_X, d_X, u_X, a_X \rangle$, representing the belief, disbelief and uncertainty that X is true at a given instance, and, as above, a_X is the prior probability that X is true in the absence of observations. These values are non-negative and $b_X + d_X + u_X = 1$. The projected probability $p(x) = b_X + u_X \cdot a_X$, provides an estimate of the ground truth probability p_x .

The mapping from a beta-distributed random variable X with parameters $\alpha_X = \langle \alpha_x, \alpha_{\overline{x}} \rangle$ to a subjective opinion is:

$$\omega_X = \left\langle \frac{\alpha_x - Wa_X}{s_X}, \frac{\alpha_{\overline{x}} - W(1 - a_X)}{s_X}, \frac{W}{s_X}, a_X \right\rangle \tag{24}$$

With this transformation, the mean of X is equivalent to the projected probability p(x), and the Dirichlet strength is inversely proportional to the uncertainty of the opinion:

$$\mathbb{E}[X] = p(x) = b_X + u_X a_X, \quad s_X = \frac{W}{u_X}$$
(25)

Conversely, a subjective opinion ω_X translates directly into a beta-distributed random variable with:

$$\boldsymbol{\alpha}_X = \left\langle \frac{W}{u_X} b_X + W a_X, \frac{W}{u_X} d_X + W (1 - a_X) \right\rangle$$
(26)

Subjective logic is a framework that includes various operators to indirectly determine opinions from various logical operations. In particular, we will make use of \boxplus_{SL} , \boxtimes_{SL} , and \boxtimes_{SL} , resp. summing, multiplying, and dividing two subjective opinions as they are defined in [30] (Appendix B). Those operators aim at faithfully matching the projected probabilities: for instance the multiplication of two subjective opinions $\omega_X \boxtimes_{SL} \omega_Y$ results in an opinion ω_Z such that $p(z) = p(x) \cdot p(z)$.

4 AMC-conditioning parametrisation with strong independence assumptions

Building upon our previous work [10], we allow manipulation of imprecise probabilities as labels in our circuits. Figure 3 shows an example of the circuits we will be manipulating, where probabilities from the circuit depicted in Fig. 1 has been replaced by uncertain probabilities represented as beta-distributed random variables and formalised as SL opinion, in a shorthand format listing only belief and uncertainty values.

4.1 SL AMC-conditioning parametrisation with strong independence assumptions

The straightforward approach to derive an AMC-conditioning parametrisation under complete independence assumptions at each step of the evaluation of the probabilistic circuit using subjective logic, is to use the operators \boxplus , \boxtimes , and \boxtimes . This gives rise to the SL AMC-conditioning parametrisation S_{SL} , defined as

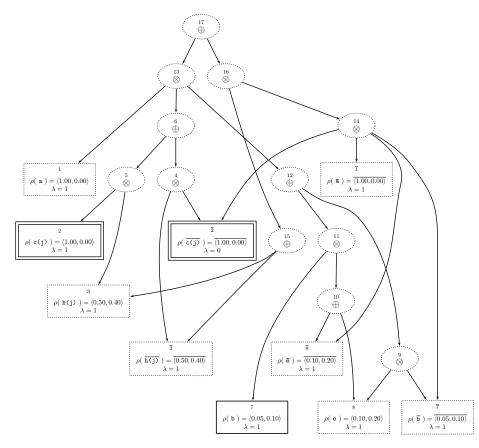


Figure 3: Variation on the circuit represented in Figure 1 with leaves labelled with imprecise probabilities represented as Subjective Logic opinions, listing only b_X and u_X : $d_X = 1 - b_X - u_X$, and $a_X = 0.5$. Solid box for query, double box for evidence.

follows:

$$\mathcal{A}_{\mathrm{SL}} = \mathbb{R}_{\geq 0}^{4}$$

$$a \oplus_{\mathrm{SL}} b = \begin{cases} a & \text{if } b = e^{\oplus_{\mathrm{SL}}} \\ b & \text{if } a = e^{\oplus_{\mathrm{SL}}} \\ a \oplus_{\mathrm{SL}} b & \text{otherwise} \end{cases}$$

$$a \otimes_{\mathrm{SL}} b = \begin{cases} a & \text{if } b = e^{\otimes_{\mathrm{SL}}} \\ b & \text{if } a = e^{\otimes_{\mathrm{SL}}} \\ a \boxtimes_{\mathrm{SL}} b & \text{otherwise} \end{cases}$$

$$e^{\oplus_{\mathrm{SL}}} = \langle 0, 1, 0, 0 \rangle \qquad (27)$$

$$e^{\otimes_{\mathrm{SL}}} = \langle 1, 0, 0, 1 \rangle$$

$$\rho_{\mathrm{SL}}(f_i) = \langle b_{f_i}, d_{f_i}, u_{f_i}, a_{f_i} \rangle$$

$$\rho_{\mathrm{SL}}(\neg f_i) = \langle d_{f_i}, b_{f_i}, u_{f_i}, 1 - a_{f_i} \rangle$$

$$a \otimes_{\mathrm{SL}} b = \begin{cases} a & \text{if } b = e^{\otimes_{\mathrm{SL}}} \\ a \boxtimes_{\mathrm{SL}} b & \text{if defined}} \\ \langle 0, 0, 1, 0.5 \rangle & \text{otherwise} \end{cases}$$

Note that $\langle \mathcal{A}_{SL}, \bigoplus_{SL}, \bigotimes_{SL}, e^{\bigoplus_{SL}} \rangle$ does not form a commutative semiring in general. If we consider only the projected probabilities—i.e. the means of the associated beta distributions—then \boxplus and \boxtimes are indeed commutative, associative, and \boxtimes distributes over \boxplus . However, the uncertainty of the resulting opinion depends on the order of operands.

4.2 Moment Matching AMC-conditioning parametrisation with strong independence assumptions

In [10] we derived another set of operators operating with moment matching: they aim at maintaining a stronger connection to beta distribution as the result of the manipulation. Indeed, while SL operators try to faithfully characterise the projected probabilities, they employ an uncertainty maximisation principle to limit the belief commitments, hence they have a looser connection to the beta distribution. Instead, in [10] we first represented beta distributions (and thus also SL opinions) not parametric in α , but rather parametric on mean and variance. Hence we then propose operators that manipulate means and variances, and then we transformed them back into beta distributions by moment matching.

In [10] we first defined a sum operator between two independent betadistributed random variables X and Y as the beta-distributed random variable Z such that $\mathbb{E}[Z] = \mathbb{E}[X + Y]$ and $\sigma_Z^2 = \sigma_{X+Y}^2$. The sum (and in the following the product as well) of two beta random variables is not necessarily a beta random variable. Consistently with [33], the resulting distribution is then approximated as a beta distribution via moment matching on mean and variance.

Given X and Y independent beta-distributed random variables represented by the subjective opinion ω_X and ω_Y , the sum of X and Y ($\omega_X \boxplus^{\beta} \omega_Y$) is defined as the beta-distributed random variable Z such that:

$$\mathbb{E}[Z] = \mathbb{E}[X+Y] = \mathbb{E}[X] + \mathbb{E}[Y]$$
(28)

and

$$\sigma_Z^2 = \sigma_{X+Y}^2 = \sigma_X^2 + \sigma_Y^2. \tag{29}$$

 $\omega_Z = \omega_X \boxplus^{\beta} \omega_Y$ can then be obtained as discussed in Section 3, taking (23) into consideration. The same applies for the following operators as well.

The product operator between two independent beta-distributed random variables X and Y is then defined as the beta-distributed random variable Z such that $\mathbb{E}[Z] = \mathbb{E}[XY]$ and $\sigma_Z^2 = \sigma_{XY}^2$. Given X and Y independent betadistributed random variables represented by the subjective opinion ω_X and ω_Y , the *product* of X and Y ($\omega_X \boxtimes^\beta \omega_Y$) is defined as the beta-distributed random variable Z such that:

$$\mathbb{E}[Z] = \mathbb{E}[XY] = \mathbb{E}[X] \mathbb{E}[Y]$$
(30)

and

 σ

$${}^{2}_{Z} = \sigma^{2}_{XY} = \sigma^{2}_{X} (\mathbb{E}[Y])^{2} + \sigma^{2}_{Y} (\mathbb{E}[X])^{2} + \sigma^{2}_{X} \sigma^{2}_{Y}.$$
(31)

Finally, the conditioning-division operator between two independent betadistributed random variables X and Y, represented by subjective opinions ω_X and ω_Y , is the beta-distributed random variable Z such that $\mathbb{E}[Z] = \mathbb{E}[\frac{X}{Y}]$ and $\sigma_Z^2 = \sigma_{\frac{X}{Y}}^2$. Given $\omega_X = \langle b_X, d_X, u_X, a_X \rangle$ and $\omega_Y = \langle b_Y, d_Y, u_Y, a_Y \rangle$ subjective opinions such that X and Y are beta-distributed random variables, $Y = \mathbf{A}(\mathcal{I}(\mathbf{E} = \mathbf{e})) = \mathbf{A}(\mathcal{I}(q \land \mathbf{E} = \mathbf{e})) \oplus \mathbf{A}(\mathcal{I}(\neg q \land \mathbf{E} = \mathbf{e}))$, with $\mathbf{A}(\mathcal{I}(q \land \mathbf{E} = \mathbf{e})) = X$. The conditioning-division of X by $Y(\omega_X \boxtimes^\beta \omega_Y)$ is defined as the beta-distributed random variable Z such that:

$$\mathbb{E}[Z] = \mathbb{E}\left[\frac{X}{Y}\right] = \mathbb{E}[X] \mathbb{E}\left[\frac{1}{Y}\right] \simeq \frac{\mathbb{E}[X]}{\mathbb{E}[Y]}$$
(32)

 and^5

$$\sigma_Z^2 \simeq (\mathbb{E}[Z])^2 (1 - \mathbb{E}[Z])^2 \left(\frac{\sigma_X^2}{(\mathbb{E}[X])^2} + \frac{\sigma_Y^2 + \sigma_X^2}{(\mathbb{E}[Y] - \mathbb{E}[X])^2} + \frac{2\sigma_X^2}{\mathbb{E}[X](\mathbb{E}[Y] - \mathbb{E}[X])} \right)$$
(33)

⁵Please note that (33) corrects a typos that is present in its version in [10].

Similarly to (27), the moment matching AMC-conditioning parametrisation S^{β} is defined as follows:

$$\mathcal{A}^{\beta} = \mathbb{R}^{4}_{\geq 0}$$

$$a \oplus^{\beta} b = a \boxplus^{\beta} b$$

$$a \otimes^{\beta} b = a \boxtimes^{\beta} b$$

$$e^{\oplus^{\beta}} = \langle 1, 0, 0, 0.5 \rangle$$

$$e^{\otimes^{\beta}} = \langle 0, 1, 0, 0.5 \rangle$$

$$\rho^{\beta}(f_{i}) = \langle b_{f_{i}}, d_{f_{i}}, u_{f_{i}}, a_{f_{i}} \rangle \in [0, 1]^{4}$$

$$\rho^{\beta}(\neg f_{i}) = \langle d_{f_{i}}, b_{f_{i}}, u_{f_{i}}, 1 - a_{f_{i}} \rangle$$

$$a \otimes^{\beta} b = a \boxtimes^{\beta} b$$

$$(34)$$

As per (27), also $\langle \mathcal{A}^{\beta}, \bigoplus^{\beta}, \otimes^{\beta}, e^{\bigoplus^{\beta}}, e^{\bigotimes^{\beta}} \rangle$ is not in general a commutative semiring. Means are correctly matched to projected probabilities, therefore for them \mathcal{S}^{β} actually operates as a semiring. However, for what concerns variance, by using (31) and (29)—thus under independence assumption—the product is not distributive over addition: $\operatorname{var}[X(Y + Z)] = \operatorname{var}[X](\mathbb{E}[Y] + \mathbb{E}[Z])^2 + (\operatorname{var}[Y] + \operatorname{var}[Z])\mathbb{E}[X]^2 + \operatorname{var}[X](\operatorname{var}[Y] + \operatorname{var}[Z]) \neq \operatorname{var}[X](\mathbb{E}[Y]^2 + \mathbb{E}[Z]^2) + (\operatorname{var}[Y] + \operatorname{var}[Z])\mathbb{E}[X]^2 + \operatorname{var}[X](\operatorname{var}[Y] + \operatorname{var}[Z]) = \operatorname{var}[(XY) + (XZ)].$

To illustrate the discrepancy, let's consider node 6 in Figure 3: the disjunction operator there is summing up probabilities that are not statistically independent, despite the independence assumption used in developing the operator. Due to the dependencies between nodes in the circuit, the error grows during propagation, and then the numerator and denominator in the conditioning operator exhibit strong correlation due to redundant operators. Therefore, (33) introduces further error leading to an overall inadequate characterisation of variance. The next section reformulates the operations to account for the existing correlations.

5 CPB: Covariance-aware Probabilistic inference with beta-distributed random variables

We now propose an entirely novel approach to the AMC-conditioning problem that considers the covariances between the various distributions we are manipulating. Indeed, our approach for computing Covariance-aware Probabilistic entailment with beta-distributed random variables CPB is designed to satisfy the total probability theorem, and in particular to enforce that for any X and Y beta-disributed random variables,

Algorithm 3 Solving the **PROB** problem on a circuit N_A labelled with identifier of beta-distributed random variables and the associative table A, and covariance matrix C_A .

1: procedure CovProBBETA (N_A, C_A) 2: $\widehat{N_A} :=$ SHADOWCIRCUIT (N_A) 3: return EVALCOVPROBBETA $(\widehat{N_A}, C_A)$ 4: end procedure

$$\operatorname{var}[Y \otimes X] \oplus \operatorname{var}[Y \otimes \overline{X}] = \operatorname{var}[Y] \tag{35}$$

Algorithm 3 provides an overview of CPB, that comprises three stages: (1) pre-processing; (2) circuit shadowing; and (3) evaluation. The overall approach is to view the second-order probability of each node in the circuit as a beta distribution. The determination of the distributions is through moment matching via the first and second moments through (18) and (20). Effectively, the collection of nodes are treated as multivariate Gaussian characterised by a mean vector and covariance matrix that it computed via the propagation process described below. When analysing the distribution for particular node (via marginalisation of the Gaussian), it is approximated via the best-fitting beta distribution through moment-matching.

5.1 Pre-processing

We assume that the circuit we are receiving has the leaves labelled with unique identifiers of beta-distributed random variables. We also allow for the specification of the covariance matrix between the beta-distributed random variables, bearing in mind that cov[X, 1 - X] = -var[X], cf. (18) and (19). We do not provide a specific algorithm for this, as it would depend on the way the circuit is computed. In our running example, we assume the ProbLog code from Listing 1 has been transformed into the aProbLog⁶ code in Listing 2.

We also expect there is a table associating the identifier with the actual value of the beta-distributed random variable. In the following, we assume that ω_1 is a reserved indicator for the Beta($\infty, 1.00$) (in Subjective Logic term $\langle 1.0, 0.0, 0.0, 0.5 \rangle$). For instance, Table 1 provides the associations for code in Listing 2, and Table 2 the covariance matrix for those beta-distributed random variables that we assume being learnt from complete observations of independent random variables, and hence the posterior beta-distributed random variables are also independent (cf. Appendix C).

 $^{^{6}\}mathrm{aProbLog}$ [36] is the algebraic version of ProbLog that allows for arbitrary labels to be used.

```
\omega_2::\texttt{burglary}.
1
2
  \omega_3::earthquake.
  \omega_4::hears_alarm(john).
3
  alarm :- burglary.
4
5
   alarm :- earthquake.
   calls(john) :- alarm, hears_alarm(john).
\mathbf{6}
   evidence(calls(john)).
7
8
   query(burglary).
```

Listing 2: Problog code for the Burglary example with unique identifier for the random variables associated to the database, originally Example 6 in [21]

Identifier	Beta parameters	Subjective Logic opinion
ω_1	$\operatorname{Beta}(\infty,1)$	$\big\langle 1.00, 0.00, 0.00, 0.50 \big\rangle$
$\overline{\omega_1}$	$Beta(1,\infty)$	$\left<0.00, 1.00, 0.00, 0.50\right>$
ω_2	Beta(2, 18)	$\left<0.05, 0.85, 0.10, 0.50\right>$
$\overline{\omega_2}$	Beta(18,2)	$\langle 0.85, 0.05, 0.10, 0.50 \rangle$
ω_3	Beta(2,8)	$\langle 0.10, 0.70, 0.20, 0.50 \rangle$
$\overline{\omega_3}$	Beta(8,2)	$\langle 0.70, 0.10, 0.20, 0.50 \rangle$
ω_4	Beta(3.5, 1.5)	$\left<0.50, 0.10, 0.40, 0.50\right>$
$\overline{\omega_4}$	Beta(1.5, 3.5)	$\left< 0.10, 0.50, 0.40, 0.50 \right>$

Table 1: Associative table for the aProbLog code in Listing 2




Table 2: Covariance matrix for the associative table (Tab. 1) under the assumption that all the beta-distributed random variables are independent each other. We use a short-hand notation for clarity: $\sigma_i^2 = \operatorname{cov}[\omega_i]$. Zeros are omitted.

5.2 Circuit shadowing

We then augment the circuit adding *shadow* nodes to superinpose a second circuit to enable the possibility to assess, in a single forward pass, both $p(query \land evidence)$ and p(evidence). This can provide a benefit time-wise at the expense of memory, but more importantly it simplifies the bookkeeping of indexes in the covariance matrix as we will see below.

Algorithm 4 focuses on the node that identifies the negation of the query we want to evaluate with this circuit, identified as $\overline{\text{QNODE}(N_A)}$:⁷ indeed, to evaluate $p(query \land evidence)$, the λ parameter for such a node must be set to 0. In lines 4–18 Algorithm 4 superimpose a new circuit by creating *shadow nodes*, e.g. \hat{c} at line 9, that will represent random variables affected by the change in the λ parameter for the $\overline{\text{QNODE}(N_A)}$). The result of Algorithm 4 on the circuit for our running example is depicted in Figure 4.

In Algorithm 4 we make use of a stack data structure with associated pop and push functions (cf. lines 3, 5, 8, 16): that is for ease of presentation as the algorithm does not require an ordered list.

5.3 Evaluating the shadowed circuit

Each of the nodes in the shadowed circuit (e.g. Figure 4) has associated a (betadistributed) random variable. In the following, and in Algorithm 5, given a node n, its associated random variable is identified as X_n . For the nodes for which exists a ρ label, its associated random variable is the beta-distributed random variable labelled via the ρ function, cf. Figure 4.

 $^{^7\}mathrm{In}$ this paper we focus on a query composed by a single literal.

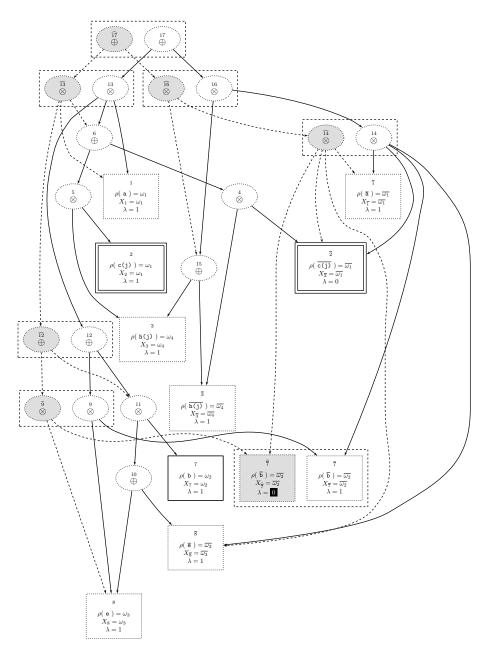


Figure 4: Shadowing of the circuit represented in Figure 1 according to Algorithm 4. Solid box for query, double box for evidence, in grey the *shadow* nodes added to the circuit. If a node has a shadow, they are grouped together with a dashed box. Dashed arrows connect shadow nodes to their children.

Algorithm 4 Shadowing the circuit N_A .

1: procedure SHADOWCIRCUIT (N_A) 2: $N_A := N_A$ links := STACK()3: for $p \in \text{PARENTS}(N_A, \overline{\text{QNODE}(N_A)})$ do 4: PUSH(*links*, $\langle \text{QNODE}(N_A), p \rangle$) 5: end for 6: while ¬empty(*links*) do 7: $\langle c, p \rangle := \operatorname{POP}(links)$ 8: $\widehat{N_A} := \widehat{N_A} \cup \{\widehat{c}\}$ 9: $\mathbf{if} \ \widehat{p} \notin \widehat{N_A} \mathbf{then} \\ \widehat{N_A} := \widehat{N_A} \cup \{\widehat{p}\}$ 10:11: $\operatorname{CHILDREN}(\widehat{N_A}, \widehat{p}) := \operatorname{CHILDREN}(\widehat{N_A}, p)$ 12:end if 13: $CHILDREN(\widehat{N_A}, \widehat{p}) := (CHILDREN(\widehat{N_A}, \widehat{p}) \setminus \{c\}) \cup \{\widehat{c}\}$ 14:for $p' \in \text{PARENTS}(N_A, p)$ do 15:16:PUSH(links, $\langle p, p' \rangle$) end for 17:end while 18:return $\widehat{N_A}$ 19:20: end procedure

Algorithm 5 begins with building a vector of means (*means*), and a matrix of covariances (*cov*) of the random variables associated to the leaves of the circuit (lines 2–16) derived from the C_A covariance matrix provided as input. The algorithm can be made more robust by handling the case where C_A is empty or a matrix of zeroes: in this case, assuming independence among the variables, it is straightforward to obtain a matrix such as Table 2.

Then, Algorithm 5 proceeds to compute the means and covariances for all the remaining nodes in the circuit (lines 17–31). Here two cases arises.

Let n be a \oplus -gate over C nodes, its children: hence (lines 22–35)

$$\mathbb{E}[X_n] = \sum_{c \in C} \mathbb{E}[X_c], \qquad (36)$$

$$\operatorname{cov}[X_n] = \sum_{c \in C} \sum_{c' \in C} \operatorname{cov}[X_c, X_{c'}], \qquad (37)$$

$$\operatorname{cov}[X_n, X_z] = \sum_{c \in C} \operatorname{cov}[X_c, X_z] \text{ for } z \in \widehat{N_A} \setminus \{n\}$$
(38)

with

$$\operatorname{cov}[X,Y] = \mathbb{E}[XY] - \mathbb{E}[X]\mathbb{E}[Y]$$
(39)

and $\operatorname{cov}[X] \equiv \operatorname{cov}[X, X] = \operatorname{var}[X].$

Let n be a \otimes -gate over C nodes, its children (lines 26–30). Due to the nature of the variable X_n , following [25, §4.3.2] we perform a Taylor approximation.

Algorithm 5 Evaluating the shadowed circuit $\widehat{N_A}$ taking into consideration the given C_A covariance matrix.

1: procedure EVALCOVPROBBETA (N_A, C_A) means := $\operatorname{ZEROS}(|\widehat{N_A}|, 1)$ 2: $cov := \operatorname{ZEROS}(|\widehat{N_A}|, |\widehat{N_A}|)$ 3: $nvisited := \{\overline{QNODE}(N_A)\}$ 4: for $n \in \text{LEAVES}(\widehat{N_A}) \setminus \overline{\text{QNODE}(N_A)}$ do 5: $nvisited := nvisited \cup \{n\}$ 6: tvar := 07: if $\lambda = 1$ then 8: $means[n] := \mathbb{E}[X_n]$ 9: $tvar := var[X_n]$ 10:else means[n] := 011: end if 12:for $n' \in \text{LEAVES}(\widehat{N_A}) \setminus \overline{\text{QNODE}(N_A)}$ do 13: $cov[n,n'] := C_A[X_n, X_{n'}]$ 14: end for 15:end for 16: $nqueue := \widehat{N_A} \setminus nvisited$ 17:while $nqueue \neq \emptyset$ do 18: $n := n \in nqueue \text{ s.t. CHILDREN}(\widehat{N_A}, n) \subseteq nvisited$ 19: $nqueue := nqueue \setminus \{n\}$ 20: $nvisited := nvisited \cup \{n\}$ 21:if n is a (shadowed) disjunction over $C := \text{CHILDREN}(\widehat{N_A}, n)$ then 22: $\begin{array}{l} means[n] := \sum_{c \in C} means[X_c] \\ cov[n,n] := \sum_{c \in C} \sum_{c' \in C} cov[c,c'] \end{array}$ 23:24: $cov[z,n] := cov[n,z] := \sum_{c \in C} cov[c,z] \ \forall z \in \widehat{N_A} \setminus \{n\}$ 25:else if n is a (shadowed) conjunction over $C := \text{CHILDREN}(\widehat{N_A}, n)$ 26:then $means[n] := \prod_{c \in C} means[X_c]$ 27: $\begin{aligned} & \operatorname{means}[X_{l}] := \operatorname{Tr}_{c \in C} \operatorname{means}[X_{c}]^{2} \\ & \operatorname{cov}[n,n] := \sum_{c \in C} \sum_{c' \in C} \frac{\operatorname{means}[X_{n}]^{2}}{\operatorname{means}[X_{c}]\operatorname{means}[X_{c'}]} \operatorname{cov}[c,c'] \\ & \operatorname{cov}[z,n] := \operatorname{cov}[n,z] := \sum_{c \in C} \frac{\operatorname{means}[X_{n}]}{\operatorname{means}[X_{c}]} \operatorname{cov}[c,z] \; \forall z \in \widehat{N_{A}} \backslash \{n\} \end{aligned}$ 28:29: end if 30: end while 31: $r := \operatorname{ROOT}(N_A)$ 32: $\mathbf{return}\left\langle \frac{\widetilde{means}[r]}{means[\widehat{r}]}, \quad \frac{1}{means[\widehat{r}]^2} \operatorname{cov}[r,r] + \frac{means[r]^2}{means[\widehat{r}]^4} \operatorname{cov}[\widehat{r},\widehat{r}] - 2 \frac{means[r]}{means[r]^3} \operatorname{cov}[r,\widehat{r}] \right\rangle$ 33: 34: end procedure

Let's assume $X_n = \Pi(\mathbf{X}_C) = \prod_{c \in C} X_c$, with $\mathbf{X}_C = (X_{c_1}, \dots, X_{c_k})^{\mathrm{T}}$ and k = |C|.

Expanding the first two terms yields:

$$X_{n} \simeq \Pi(\mathbb{E}[X_{C}]) + (X_{C} - \mathbb{E}[X_{C}])^{T} \nabla \Pi(X_{C}) \Big|_{X_{C} = \mathbb{E}[X_{C}]}$$

$$= \mathbb{E}[X_{n}] + (X_{c_{1}} - \mathbb{E}[X_{c_{1}}]) \prod_{c \in C \setminus \{c_{1}\}} \mathbb{E}[X_{c}] + \dots + (X_{c_{k}} - \mathbb{E}[X_{c_{k}}]) \prod_{c \in C \setminus \{c_{k}\}} \mathbb{E}[X_{c}]$$

$$= \mathbb{E}[X_{n}] + \sum_{c \in C} \frac{\prod_{c' \in C} \mathbb{E}[X_{c'}]}{\mathbb{E}[X_{c}]} (X_{c} - \mathbb{E}[X_{c}])$$

$$= \mathbb{E}[X_{n}] + \sum_{c \in C} \frac{\mathbb{E}[X_{n}]}{\mathbb{E}[X_{c}]} (X_{c} - \mathbb{E}[X_{c}])$$
(40)

where the first term can be seen as an approximation for $\mathbb{E}[X_n]$.

Using this approximation, then (lines 34–42 of Algorithm 5)

$$\operatorname{cov}[X_n] \simeq \sum_{c \in C} \sum_{c' \in C} \frac{\mathbb{E}[X_n]^2}{\mathbb{E}[X_c] \mathbb{E}[X_{c'}]} \operatorname{cov}[X_c, X_{c'}], \qquad (41)$$

$$\operatorname{cov}[X_n, X_z] \simeq \sum_{c \in C} \frac{\mathbb{E}[X_n]}{\mathbb{E}[X_c]} \operatorname{cov}[X_c, X_z] \text{ for } z \in \widehat{N_A} \setminus \{n\}.$$
(42)

Finally, Algorithm 5 computes a conditioning between X_r and $X_{\hat{r}}$, with r being the root of the circuit ($r := \text{ROOT}(\widehat{N_A})$ at line 46). This shows how critical is to keep track of the non-zero covariances where they exist. The Taylor series approximation of X_r and $\frac{1}{X_{\hat{r}}}$ about $\mathbb{E}[X_r]$ and $\frac{1}{\mathbb{E}[X_{\hat{r}}]}$ leads to

$$\frac{X_r}{X_{\hat{r}}} \simeq \frac{\mathbb{E}[X_r]}{\mathbb{E}[X_{\hat{r}}]} + \frac{1}{\mathbb{E}[X_{\hat{r}}]} (X_r - \mathbb{E}[X_r]) - \frac{\mathbb{E}[X_r]}{\mathbb{E}[X_{\hat{r}}]^2} (X_{\hat{r}} - \mathbb{E}[X_{\hat{r}}]), \qquad (43)$$

which implies

$$\mathbb{E}\left[\frac{X_r}{X_{\hat{r}}}\right] \simeq \frac{\mathbb{E}[X_r]}{\mathbb{E}[X_{\hat{r}}]},\tag{44}$$

$$\operatorname{cov}\left[\frac{X_r}{X_{\hat{r}}}\right] \simeq \frac{1}{\mathbb{E}[X_{\hat{r}}]^2} \operatorname{cov}[X_r] + \frac{\mathbb{E}[X_r]^2}{\mathbb{E}[X_{\hat{r}}]^4} \operatorname{cov}[X_{\hat{r}}] - 2\frac{\mathbb{E}[X_r]}{\mathbb{E}[X_{\hat{r}}]^3} \operatorname{cov}[X_r, X_{\hat{r}}] 45)$$

Tables 3 and 4 depicts respectively the non-zero values of the *means* vector and *cov* matrix for our running example. Overall, the mean and variance for p(burglary|calls(john)) are 0.3571 and 0.0528, respectively. Figure 5 depicts the resulting beta-distributed random variable (solid line) against a Monte Carlo simulation.

	X_5	X_6	$X_{\widehat{\overline{7}}}$	X_9	X_{10}	X_{11}	X_{12}	$X_{\widehat{12}}$	X_{13}	$X_{\widehat{13}}$	X_{15}	X_{17}	$X_{\widehat{17}}$
μ	0.7	0.7		0.18	1	0.1	0.28	0.1	0.196	0.07	1	0.196	0.07

Table 3: Means as computed by Algorithm 5 on our running example. In grey the shadow nodes. Values very close or equal to zero are omitted. Also, values for nodes labelled with negated variables are omitted. $\hat{\overline{7}}$, i.e. the shadow of $QNODE(N_A)$, is included for illustration purpose.

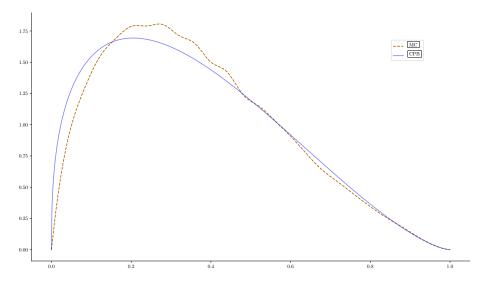


Figure 5: Resulting distribution of probabilities for our running example using Algorithm 3 (solid line), and a Monte Carlo simulation with 100,000 samples grouped in 25 bins and then interpolated with a cubic polynomial (dashed line).

	X_3	X_5	X_6	X_7	$X_{\widehat{\overline{7}}}$	X_8	X_9	X_{11}	X_{12}	$X_{\widehat{12}}$	X_{13}	$X_{\widehat{13}}$	X_{17}	$X_{\widehat{17}}$
X_3	3.5	3.5	3.5								1.0	0.4	1.0	0.4
X_5	3.5	3.5	3.5								1.0	0.4	1.0	0.4
X_6	3.5	3.5	3.5								1.0	0.4	1.0	0.4
X7				0.4			-0.1	0.4	0.3	0.4	0.2	0.3	0.2	0.3
$X_{\hat{\overline{7}}}$														
X_8						1.5	1.3		1.3		0.9		0.9	
X_9				-0.1		1.3	1.2	-0.1	1.1	-0.1	0.8	-0.1	0.8	-0.1
<i>X</i> ₁₁				0.4			-0.1	0.4	0.3	0.4	0.2	0.3	0.2	0.3
X ₁₂				0.3		1.3	1.1	0.3	1.5	0.3	1.0	0.2	1.0	0.2
$X_{\widehat{12}}$				0.4			-0.1	0.4	0.3	0.4	0.2	0.3	0.2	0.3
X_{13}	1.0	1.0	1.0	0.2		0.9	0.8	0.2	1.0	0.2	1.0	0.3	1.0	0.3
$X_{\widehat{13}}$	0.4	0.4	0.4	0.3			-0.1	0.3	0.2	0.3	0.3	0.2	0.3	0.2
X ₁₇	1.0	1.0	1.0	0.2		0.9	0.8	0.2	1.0	0.2	1.0	0.3	1.0	0.3
$X_{\widehat{17}}$	0.4	0.4	0.4	0.3			-0.1	0.3	0.2	0.3	0.3	0.2	0.3	0.2

Table 4: Covariances $(\times 10^{-2})$ as computed by Algorithm 5 on our running example. In grey the shadow nodes. In grey the shadow nodes. Values very close or equal to zero are omitted. Also, values for nodes labelled with negated variables are omitted. $\hat{\overline{7}}$, i.e. the shadow of $QNODE(N_A)$, is included for illustration purpose.

5.4 Memory performance

Algorithms 3 returns the mean and variance of the probability for the query conditioned on the evidence. Algorithm 4 adds shadow nodes to the initial circuit formed by the evidence to avoid redundant computations in the second pass. For the sake of clarity, Algorithm 5 is presented in its most simple form. As formulated, it requires a $|N_A| \times |N_A|$ array to store the covariance values between the nodes. For large circuits, this memory requirement can significantly slow down the processing (e.g., disk swaps) or simply become prohibitive. The covariances of a particular node are only required after it is computed via lines 24-25 or 34-35 in Algorithm 5. Furthermore, these covariances are no longer needed once all the parent node values have been computed. Thus, it is straightforward to dynamically allocate/de-allocate portions of the covariance array as needed. In fact, the selection of node n to compute in line 19, which is currently arbitrary, can be designed to minimise processing time in light of the resident memory requirements for the covariance array. Such an optimisation depends on the computing architecture and complicates the presentation. Thus, further details are beyond the scope of this paper.

6 Experimental results

6.1 The benefits of considering covariances

To illustrate the benefits of Algorithm 3 (Section 5), we run an experimental analysis involving several circuits with unspecified labelling function. For each circuit, first labels are derived for the case of parametrisation S_p (5) by selecting the ground truth probabilities from a uniform random distribution. Then, for each label, we derive a subjective opinion by observing N_{ins} instantiations of a random variables derived from the chosen probability, so to simulate data sparsity [33].

We then proceed analysing the inference on specific query nodes q in the presence of a set of evidence E = e using:

- CPB as articulated in Section 5;
- $|S^{\beta}|$, cf. (34);
- $S_{\rm SL}$, cf. (27);
- MC, a Monte Carlo analysis with 100 samples from the derived random variables to obtain probabilities, and then computing the probability of queries in presence of evidence using the parametrisation S_p .

We then compare the RMSE to the actual ground truth. This process of inference to determine the marginal beta distributions is repeated 1000 times by considering 100 random choices for each label of the circuit, i.e. the ground truth, and for each ground truth 10 repetitions of sampling the interpretations

```
1
    \omega_1::stress(X) :- person(X).
 2
    \omega_1::influences(X,Y) :- person(X), person(Y).
 3
    smokes(X) :- stress(X).
 4
    smokes(X) :- friend(X,Y), influences(Y,X), smokes(Y).
 5
    \omega_3::asthma(X) :- smokes(X).
 \mathbf{6}
    person(1).
    person(2).
 7
 8
    person(3).
9
    person(4).
    friend(1,2).
10
11
    friend(2,1).
    friend(2,4).
12
13
    friend(3,2).
    friend(4,2).
14
15
    evidence(smokes(2),true).
16
    evidence(influences(4,2),false).
17
    query(smokes(1)).
18
    query(smokes(3)).
19
    query(smokes(4)).
20
    query(asthma(1)).
21
    query(asthma(2)).
22
    query(asthma(3)).
23
    query(asthma(4)).
```

Listing 3: Smoker and Friends aProbLog code

used to derive the subjective opinion labels observing N_{ins} instantiations of all the variables.

We judge the quality of the beta distributions of the queries on how well its expression of uncertainty captures the spread between its projected probability and the actual ground truth probability, as also [33] did. In simulations where the ground truths are known, such as ours, confidence bounds can be formed around the projected probabilities at a significance level of γ and determine the fraction of cases when the ground truth falls within the bounds. If the uncertainty is well determined by the beta distributions, then this fraction should correspond to the strength γ of the confidence interval [33, Appendix C].

Following [10], we consider the famous Friends & Smokers problem, cf. Listing 3,⁸ with fixed queries and set of evidence. Table 5 provides the root mean square error (RMSE) between the projected probabilities and the ground truth probabilities for all the inferred query variables for $N_{ins} = 10, 50, 100$. The table also includes the predicted RMSE by taking the square root of the average—over the number of runs—variances from the inferred marginal beta distributions, cf.

⁸https://dtai.cs.kuleuven.be/problog/tutorial/basic/05_smokers.html (on 29th April 2020).

(18). Figure 6 plots the desired and actual significance levels for the confidence intervals (best closest to the diagonal), i.e. the fractions of times the ground truth falls within confidence bounds set to capture x% of the data. Figure 7 depicts the distribution of execution time for running the various algorithm over this dataset: for each circuit, all algorithms have been computed on a Intel(R) Xeon(R) Skylake Quad-core 2.30GHz and 128 GB of RAM. Finally, Figure 8 depicts the correlation of Dirichlet strengths between MC runs with variable number of samples and the golden standard (i.e. a Monte Carlo run with 10,000 samples), as well as between CPB and the golden standard, which is clearly independent of the number of samples used for MC. Given X_q^g (resp. X_q) the random variable associated to the queries q computed using the golden standard (resp. computed using either MC or CPB), the Pearson's correlation coefficient displayed in Figure 8 is given by:

$$r = \frac{\operatorname{cov}[\boldsymbol{s}_{\boldsymbol{X}_{\boldsymbol{q}}^{g}}, \boldsymbol{s}_{\boldsymbol{X}_{\boldsymbol{q}}}]}{\operatorname{cov}[\boldsymbol{s}_{\boldsymbol{X}_{\boldsymbol{q}}^{g}}]\operatorname{cov}[\boldsymbol{s}_{\boldsymbol{X}_{\boldsymbol{q}}}]}$$
(46)

This is a measure of the quality of the epistemic uncertainty associated with the evaluation of the circuit using MC with varying number of samples, and CPB: the closer the Dirichlet strengths are to those of the golden standard, the better the computed epistemic uncertainty represents the actual uncertainty,⁹ hence the closer the correlations are to 1 in Figure 8 the better.

From Table 5, CPB exhibits the lowest RMSE and the best prediction of its own RMSE. As already noticed in [10], S^{β} is a little conservative in estimating its own RMSE, while S_{SL} is overconfident. This is reflected in Figure 6, with the results of S^{β} being over the diagonal, and those of S_{SL} being below it, while CPB sits exactly on the diagonal, like also MC. However, MC with 100 samples does not exhibit the lowest RMSE according to Table 5, although the difference with the best one is much lower compared with S_{SL} .

Considering the execution time, Figure 7, we can see that there is a substantial difference between CPB and MC with 100 samples.

Finally, Figure 8 depicts the correlation of the Dirichlet strength between the golden standard, i.e. a Monte Carlo simulation with 10,000 samples, and both CPB and MC, this last one varying the number of samples used. It is straightforward to see that MC improves the accuracy of the computed epistemic uncertainty when increasing the number of samples considered, approaching the same level of CPB when considering more than 200 samples.

6.2 Comparison with other approaches for dealing with uncertain probabilities

To compare our approach against the state-of-the-art approaches for reason-

⁹The Dirichlet strengths are inversely proportional to the epistemic uncertainty.

1 $\omega_2::$ n1. $\omega_3::n2:- +n1.$ 23 $\omega_4::$ n2 :- n1. 4 $\omega_5::$ n3 :- \+n2. 5 $\omega_6::n3:-n2.$ $\omega_7::n4:- +n2.$ 6 $\omega_8::n4:-n2.$ 7 8 ω_9 ::n5 :- \+n3. 9 $\omega_{10}::n5:-n3.$ $|\omega_{11}::n6:- +n3.$ 1011 $\omega_{12}::n6:-n3.$ 12 $\omega_{13}::n7:- +n6.$ 13 $\omega_{14}::$ n7 :- n6. $\omega_{15}::$ n8 :- \+n5. 1415 $\omega_{16}::n8:-n5.$ $\omega_{17}::n9:- +n5.$ 1617 $\omega_{18}::n9:-n5.$ 18evidence(n1, e_1). 19evidence(n4, e_2). 20evidence(n7, e_3). 21evidence(n8, e_4). 22evidence(n9, e_5). 23query(n2). 24query(n3). 25query(n5). 26query(n6).

> Listing 4: An example of a Problog code that can be seen also as a Bayesian network, cf. Fig. 12a in Appendix D. e_i are randomly assigned as either $\tt True$ or <code>False</code>.

	N_{ins}		CPB	\mathcal{S}^{eta}	$\mathcal{S}_{ m SL}$	MC
Friends	10	А	0.1065	0.1065	0.1198	0.1072
& Smokers		Р	0.1024	0.1412	0.1060	0.1027
	50	А	0.0489	0.0489	0.0617	0.0490
		Р	0.0491	0.0898	0.0587	0.0489
	100	А	0.0354	0.0354	0.0521	0.0355
		Р	0.0357	0.0709	0.0487	0.0356

Table 5: RMSE for the queried variables in the Friends & Smokers program: A stands for Actual, P for Predicted. Best results—also considering hidden decimals—for the actual RMSE boxed. Monte Carlo approach has been run over 100 samples.




Figure 6: Actual versus desired significance of bounds derived from the uncertainty for Smokers & Friends with: (a) $N_{ins} = 10$; (b $N_{ins} = 50$; and (c) $N_{ins} = 100$. Best closest to the diagonal. Monte Carlo approach has been run over 100 samples.

ing with uncertain probabilities, following [10] we restrict ourselves to the case of circuits representing inferences over a Bayesian network. For instance, Listing 4 shows an aProblog code that can also be interpreted as a Bayesian network. We considered three circuits and their Bayesian network representation: Net1 (Listing 4); Net2; and Net3. Figure 12 in Appendix D depicts the Bayesian networks that can be derived from such circuits. In the following, we will refer to NetX as both the circuit and the Bayesian network without distinction. We then compared CPB against three approaches specifically designed for dealing with uncertain probabilities in Bayesian networks: Subjective Bayesian Networks; Belief Networks; and Credal Networks.

Subjective Bayesian Network SBN [28, 32, 33], was first proposed in [28], and it is an uncertain Bayesian network where the conditionals are subjective opinions instead of dogmatic probabilities. In other words, the

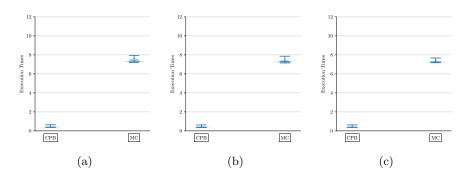


Figure 7: Distribution of execution time for running the different algorithms for Smokers & Friends with: (a) $N_{ins} = 10$; (b) $N_{ins} = 50$; and (c) $N_{ins} = 100$. Best lowest. Monte Carlo approach has been run over 100 samples.




Figure 8: Correlation of Dirichlet strengths between runs of Monte Carlo approach varying the number of samples and golden standard (i.e. a Monte Carlo run with 10,000 samples) as well as between the proposed approach and golden standard with cubic interpolation—that is independent of the number of samples used in Monte Carlo —for Smokers & Friends with: (a) $N_{ins} = 10$; (b) $N_{ins} = 50$; and (c) $N_{ins} = 100$.

SBN conditional probabilities are known within a beta distribution. uses subjective belief propagation (SBP), which was introduced for trees in [32] and extended for singly-connected networks in [33], that extends the Belief Propagation (BP) inference method of [45]. In BP, π - and λ messages are passed from parents and children, respectively, to a node, i.e., variable. The node uses these messages to formulate the inferred marginal probability of the corresponding variable. The node also uses these messages to determine the π - and λ -messages to send to its children and parents, respectively. In SBP, the π - and λ -messages are subjective opinions characterised by a projected probability and Dirichlet strength. The SBP formulation approximates output messages as beta-distributed random variables using the methods of moments and a first-order Taylor series approximation to determine the mean and variance of the output messages in light of the beta-distributed input messages. The details of the derivations are provided in [32, 33].

- **Belief Networks** [GBT] [53] introduced a computationally efficient method to reason over networks via Dempster-Shafer theory [18]. It is an approximation of a valuation-based system. Namely, a (conditional) subjective opinion $\omega_X = [b_x, b_{\bar{x}}, u_X]$ from our circuit obtained from data is converted to the following belief mass assignment: $m(x) = b_x$, $m(\bar{x}) = b_{\bar{x}}$ and $m(x \cup \bar{x}) = u_X$. Note that in the binary case, the belief function overlaps with the belief mass assignment. The method exploits the disjunctive rule of combination to compose beliefs conditioned on the Cartesian product space of the binary power sets. This enables both forward propagation and backward propagation after inverting the belief conditionals via the generalized Bayes' theorem (GBT). By operating in the Cartesian product space of the binary power sets, the computational complexity grows exponentially with respect to the number of parents.
- Credal Networks Credal [61]. A credal network over binary random variables extends a Bayesian network by replacing single probability values with closed intervals representing the possible range of probability values. The extension of Pearl's message-passing algorithm by the 2U algorithm for credal networks is described in [61]. This algorithm works by determining the maximum and minimum value (an interval) for each of the target probabilities based on the given input intervals. It turns out that these extreme values lie at the vertices of the polytope dictated by the extreme values of the input intervals. As a result, the computational complexity grows exponentially with respect to the number of parents nodes. For the sake of comparison, we assume that the random variables we label our circuts with and elicited from the given data corresponds to a credal network in the following way: if $\omega_x = [b_x, b_{\bar{x}}, u_X]$ is a subjective opinion on the probability p_x , then we have $[b_x, b_x + u_X]$ as an interval corresponding to this probability in the credal network. It should be noted that this mapping from the beta-distributed random variables to an interval is consistent with past studies of credal networks [35].

As before, Table 6 provides the root mean square error (RMSE) between the projected probabilities and the ground truth probabilities for all the inferred query variables for $N_{ins} = 10, 50, 100$, together with the RMSE predicted by taking the square root of the average variances from the inferred marginal beta distributions. Figure 9 plots the desired and actual significance levels for the confidence intervals (best closest to the diagonal). Figure 10 depicts the distribution of execution time for running the various algorithms, and Figure 11 the correlation of the Dirichlet strength between the golden standard, i.e. a Monte Carlo simulation with 10,000 samples, and both CPB and MC varying the number of samples.

Table 6 shows that CPB shares the best performance with the state-of-theart SBN and S^{β} almost constantly. This is clearly a significant achievement considering that SBN is the state-of-the-art approach when dealing only with single connected Bayesian Networks with uncertain probabilities, while we can

	N_{ins}		CPB	\mathcal{S}^{eta}	$\mathcal{S}_{ ext{SL}}$	MC	SBN	GBT	Credal
Net1	10	А	0.1511	0.1511	0.2078	0.1517	0.1511	0.1542	0.1633
		Р	0.1473	0.1864	0.1559	0.1465	0.1472	0.0873	0.2009
Net1	50	Α	0.0816	0.0816	0.1237	0.0818	0.0816	0.0848	0.0827
		Р	0.0802	0.1227	0.0825	0.0789	0.0794	0.0372	0.1069
Net1	100	А	0.0544	0.0544	0.0837	0.0550	0.0544	0.0601	0.0557
		Р	0.0572	0.0971	0.0592	0.0564	0.0566	0.0262	0.0766
Net2	10	A	0.1389	0.1389	0.1916	0.1392	0.1389	0.1418	0.1473
		Р	0.1391	0.1808	0.1457	0.1381	0.1399	0.1058	0.1856
Net2	50	А	0.0701	0.0701	0.1092	0.0702	0.0701	0.0730	0.0702
		Р	0.0722	0.1148	0.0755	0.0714	0.0720	0.0486	0.0952
Net2	100	А	0.0534	0.0534	0.0901	0.0536	0.0534	0.0553	0.0537
		Р	0.0533	0.0937	0.0601	0.0526	0.0531	0.0340	0.0696
Net3	10	A	0.1481	0.1481	0.2160	0.1488	0.1481	0.1511	0.1634
		Р	0.1453	0.1708	0.1578	0.1438	0.1454	0.0821	0.1947
Net3	50	А	0.0737	0.0737	0.1167	0.0741	0.0737	0.0760	0.0756
		Р	0.0777	0.1115	0.0780	0.0763	0.0772	0.0348	0.1003
Net3	100	А	0.0574	0.0574	0.0909	0.0578	0.0574	0.0608	0.0582
		Р	0.0564	0.0882	0.0584	0.0553	0.0560	0.0239	0.0728

Table 6: RMSE for the queried variables in the various networks: A stands for Actual, P for Predicted. Best results—also considering hidden decimals—for the Actual RMSE boxed. Monte Carlo approach has been run over 100 samples.

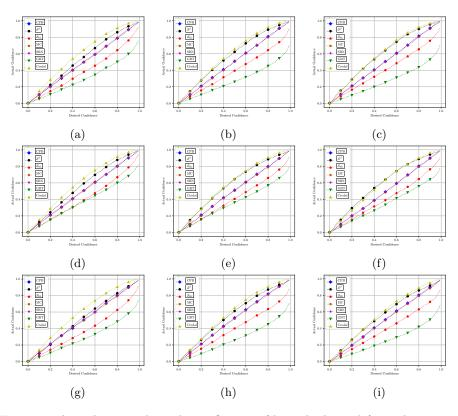


Figure 9: Actual versus desired significance of bounds derived from the uncertainty for: (a) Net1 with $N_{ins} = 10$; (b) Net1 with $N_{ins} = 50$; (c) Net1 with $N_{ins} = 100$; (d) Net2 with $N_{ins} = 10$; (e) Net2 with $N_{ins} = 50$; (f) Net2 with $N_{ins} = 100$; (g) Net3 with $N_{ins} = 10$; (h) Net3 with $N_{ins} = 50$; (i) Net3 with $N_{ins} = 100$. Best closest to the diagonal. Monte Carlo approach has been run over 100 samples.

also handle much more complex problems. Consistently with Table 5, and also with [10], S^{β} has lower RMSE than S_{SL} and it seems that S^{β} overestimates the predicted RMSE and S_{SL} underestimates it as S_{SL} predicts smaller error than is realised and vice versa for S^{β} .

From visual inspection of Figure 9, it is evident that CPB, SBN, and MC all are very close to the diagonal, thus correctly assessing their own epistemic uncertainty. S^{β} performance is heavily affected by the fact that it computes the conditional distributions at the very end of the process and it relies, in (33), on the assumption of independence. CPB, keeping track of the covariance between the various nodes in the circuits, does not suffer from this problem. This positive result has been achieved without substantial deterioration of the

performance in terms of execution time, as displayed in Figure 10, for which the same commentary of Figure 7 applies.

Finally, Figure 11 depicts the correlation of the Dirichlet strength between the golden standard, i.e. a Monte Carlo simulation with 10,000 samples, and both CPB and MC, this last one varying the number of samples used. Like for Figure 8, it is straightforward to see that MC improves the accuracy of its computed epistemic uncertainty when increasing the number of samples considered, approaching the same level of CPB when considering more than 200 samples, while CPB performs very closely to the optimal value of 1.

7 Conclusion

In this paper, we introduce (Section 5) an algorithm for reasoning over a probabilistic circuit whose leaves are labelled with beta-distributed random variables, with the additional piece of information describing which of those are actually independent (Section 5.1). This provides the input to an algorithm that *shadows* the circuit derived for computing the probability of the *pieces of evidence* by superimposing a second circuit modified for computing the probability of a given *query and the pieces of evidence*, thus having all the necessary components for computing the probability of a query conditioned on the pieces of evidence (Section 5.2). This is essential when evaluating such a shadowed circuit (Section 5.3), with the covariance matrix playing an essential role by keeping track of the dependencies between random variables while they are manipulated within the circuit. We also include discussions on memory management in Section 5.4.

In our extensive experimental analysis (Section 6) we compare against leading approaches to compute uncertain probabilities, notably: (1) Monte Carlo sampling; (2) our previous proposal [10] as representative of the family of approaches using a moment matching approach with strong independence assumptions; (3) Subjective Logic [30]; (4) Subjective Bayesian Network (SBN) [28, 32, 33]; (5) Dempster-Shafer Theory of Evidence [18, 53]; and (6) credal networks [61].

We achieve the same or better results of state-of-the-art approaches for dealing with epistemic uncertainty, including highly engineered ones for a narrow domain such as SBN, while being able to handle general probabilistic circuits and with just a modest increase in the computational effort. In fact, this work has inspired us to leverage probabilistic circuits to expand second-order inference for SBN for arbitrary directed acyclic graphs whose variables are multinomials. In work soon to be released [34], we prove the mathematical equivalence of the updated SBN inference approach to that of [55], but with significantly lower computational burden.

We focused our attention on probabilistic circuits derived from d-DNNFs: work by [15], and then also by [38] has introduced Sentential Decision Diagrams (SDDs) as a new canonical formalism respectively for propositional and for probabilistic circuits. However, as we can read in [15, p. 819] SDDs is a strict subset of d-DNNF, which is thus the least constrained type of propositional circuit we can safely rely on according to [37, Theorem 4]. However, in future work we will enable our approach to efficiently make use of SDDs.

In addition, we will also work in the direction of enabling learning with partial observations—incomplete data where the instantiations of each of the propositional variables are not always visible over all training instantiations— on top of its ability of tracking the covariance values between the various random variables for a better estimation of epistemic uncertainty.

Acknowledgement

This research was sponsored by the U.S. Army Research Laboratory and the U.K. Ministry of Defence under Agreement Number W911NF-16-3-0001. The views and conclusions contained in this document are those of the authors and should not be interpreted as representing the official policies, either expressed or implied, of the U.S. Army Research Laboratory, the U.S. Government, the U.K. Ministry of Defence or the U.K. Government. The U.S. and U.K. Governments are authorized to reproduce and distribute reprints for Government purposes notwithstanding any copyright notation hereon.

References

- Saleema Amershi, Dan Weld, Mihaela Vorvoreanu, Adam Fourney, Besmira Nushi, Penny Collisson, Jina Suh, Shamsi Iqbal, Paul N. Bennett, Kori Inkpen, Jaime Teevan, Ruth Kikin-Gil, and Eric Horvitz. Guidelines for human-AI interaction. In *Conference on Human Factors in Computing Systems - Proceedings*, pages 1–13, New York, New York, USA, may 2019. Association for Computing Machinery.
- [2] R. Anderson, N. Hare, and S. Maskell. Using a bayesian model for confidence to make decisions that consider epistemic regret. In 19th International Conference on Information Fusion, pages 264–269, 2016.
- [3] Alessandro Antonucci, Alexander Karlsson, and David Sundgren. Decision making with hierarchical credal sets. In Anne Laurent, Oliver Strauss, Bernadette Bouchon-Meunier, and Ronald R. Yager, editors, *Information* Processing and Management of Uncertainty in Knowledge-Based Systems, pages 456–465, 2014.
- [4] Fahiem Bacchus, Shannon Dalmao, and Toniann Pitassi. Solving #Sat and bayesian inference with backtracking search. *Journal of Artificial Intelli*gence Research, 34:391–442, jan 2009.
- [5] Gagan Bansal, Besmira Nushi, Ece Kamar, Walter Lasecki, Dan Weld, and Eric Horvitz. Beyond Accuracy: The Role of Mental Models in Human-AI Team Performance. In *HCOMP*. AAAI, oct 2019.

- [6] Gagan Bansal, Besmira Nushi, Ece Kamar, Daniel S Weld, Walter S Lasecki, and Eric Horvitz. Updates in Human-AI Teams: Understanding and Addressing the Performance/Compatibility Tradeoff. In AAAI, pages 2429–2437, 2019.
- [7] John S. Baras and George Theodorakopoulos. Path problems in networks. Synthesis Lectures on Communication Networks, 3:1–77, jan 2010.
- [8] Elena Bellodi and Fabrizio Riguzzi. Expectation Maximization over Binary Decision Diagrams for Probabilistic Logic Programs. Intell. Data Anal., 17(2):343–363, mar 2013.
- [9] Ivan Bratko. *Prolog programming for artificial intelligence*. Addison Wesley, 2001.
- [10] Federico Cerutti, Lance M. Kaplan, Angelika Kimmig, and Murat Sensoy. Probabilistic logic programming with beta-distributed random variables. In The Thirty-Third AAAI Conference on Artificial Intelligence, AAAI 2019, The Thirty-First Innovative Applications of Artificial Intelligence Conference, IAAI 2019, The Ninth AAAI Symposium on Educational Advances in Artificial Intelligence, EAAI 2019, Honolulu, Hawaii, USA, January 27 - February 1, 2019, pages 7769–7776. AAAI Press, 2019.
- [11] Federico Cerutti and Matthias Thimm. A general approach to reasoning with probabilities. Int. J. Approx. Reason., 111:35–50, 2019.
- [12] Mark Chavira and Adnan Darwiche. On probabilistic inference by weighted model counting. Artificial Intelligence, 172(6):772–799, 2008.
- [13] Arthur Choi and Adnan Darwiche. Dynamic minimization of Sentential Decision Diagrams. In Proceedings of the 27th AAAI Conference on Artificial Intelligence, AAAI 2013, AAAI'13, pages 187–194. AAAI Press, 2013.
- [14] Adnan Darwiche. New Advances in Compiling CNF to Decomposable Negation Normal Form. In Proceedings of the 16th European Conference on Artificial Intelligence, ECAI'04, pages 318–322, NLD, 2004. IOS Press.
- [15] Adnan Darwiche. SDD: A New Canonical Representation of Propositional Knowledge Bases. In Proceedings of the Twenty-Second International Joint Conference on Artificial Intelligence - Volume Volume Two, IJCAI'11, pages 819–826. AAAI Press, 2011.
- [16] Adnan Darwiche and Pierre Marquis. A Knowledge Compilation Map. J. Artif. Int. Res., 17(1):229–264, sep 2002.
- [17] Luc De Raedt, Angelika Kimmig, and Hannu Toivonen. ProbLog: A probabilistic Prolog and its application in link discovery. In *Proceedings of the* 20th International Joint Conference on Artificial Intelligence, pages 2462– 2467, 2007.

- [18] A. P. Dempster. A generalization of bayesian inference. Journal of the Royal Statistical Society. Series B (Methodological), 30(2):205–247, 1968.
- [19] Jason Eisner. Parameter Estimation for Probabilistic Finite-State Transducers. In Proceedings of the 40th Annual Meeting of the Association for Computational Linguistics, pages 1–8, Philadelphia, Pennsylvania, USA, jul 2002. Association for Computational Linguistics.
- [20] Jason Eisner, Eric Goldlust, and Noah A. Smith. Compiling comp ling: Practical weighted dynamic programming and the dyna language. In Proceedings of the Conference on Human Language Technology and Empirical Methods in Natural Language Processing, HLT '05, pages 281–290, 2005.
- [21] Daan Fierens, Guy den Broeck, Joris Renkens, Dimitar Shterionov, Bernd Gutmann, Ingo Thon, Gerda Janssens, and Luc De Raedt. Inference and learning in probabilistic logic programs using weighted {B}oolean formulas. *Theory and Practice of Logic Programming*, 15(03):358–401, may 2015.
- [22] Tal Friedman and Guy den Broeck. Approximate Knowledge Compilation by Online Collapsed Importance Sampling. In S Bengio, H Wallach, H Larochelle, K Grauman, N Cesa-Bianchi, and R Garnett, editors, Advances in Neural Information Processing Systems 31, pages 8024–8034. Curran Associates, Inc., 2018.
- [23] Robert Gens and Pedro Domingos. Learning the structure of sum-product networks. In Sanjoy Dasgupta and David McAllester, editors, 30th International Conference on Machine Learning, ICML 2013, volume 28 of Proceedings of Machine Learning Research, pages 1910–1917, Atlanta, Georgia, USA, 2013. PMLR.
- [24] Joshua Goodman. Semiring Parsing. Computational Linguistics, 25(4):573– 606, 1999.
- [25] Seon Mi Han Mark Nagurka Haym Benaroya, Seon Mi Han. Probability Models in Engineering and Science. CRC Press, 2005.
- [26] Stephen C. Hora. Aleatory and epistemic uncertainty in probability elicitation with an example from hazardous waste management. *Reliability Engineering & System Safety*, 54(2):217 – 223, 1996. Treatment of Aleatory and Epistemic Uncertainty.
- [27] Eyke Hüllermeier and Willem Waegeman. Aleatoric and epistemic uncertainty in machine learning: A tutorial introduction, 2019.
- [28] Magdalena Ivanovska, Audun Jøsang, Lance Kaplan, and Francesco Sambo. Subjective networks: Perspectives and challenges. In Proc. of the 4th International Workshop on Graph Structures for Knowledge Representation and Reasoning, pages 107–124, Buenos Aires, Argentina, 2015.

- [29] Priyank Jaini, Abdullah Rashwan, Han Zhao, Yue Liu, Ershad Banijamali, Zhitang Chen, and Pascal Poupart. Online algorithms for sum-product networks with continuous variables. In *Conference on Probabilistic Graphical Models*, pages 228–239, 2016.
- [30] Audun Jøsang. Subjective Logic: A Formalism for Reasoning Under Uncertainty. Springer, 2016.
- [31] Audun Jøsang, Ross Hayward, and Simon Pope. Trust network analysis with subjective logic. In Proceedings of the 29th Australasian Computer Science Conference-Volume 48, pages 85–94, 2006.
- [32] Lance Kaplan and Magdalena Ivanovska. Efficient subjective Bayesian network belief propagation for trees. In 19th International Conference on Information Fusion, pages 1300–1307, 2016.
- [33] Lance Kaplan and Magdalena Ivanovska. Efficient belief propagation in second-order bayesian networks for singly-connected graphs. *International Journal of Approximate Reasoning*, 93:132–152, 2018.
- [34] Lance Kaplan, Magdalena Ivanovska, Kumar Vijay Mishra, Federico Cerutti, and Murat Sensoy. Second-order inference in uncertain Bayesian networks. to be submitted to the International Journal of Artificial Intelligence, 2020.
- [35] Alexander Karlsson, Ronnie Johansson, and Sten F Andler. An empirical comparison of Bayesian and credal networks for dependable high-level information fusion. In *Intl. Conf. on Information Fusion (FUSION)*, pages 1–8, 2008.
- [36] Angelika Kimmig, Guy Van den Broeck, and Luc De Raedt. An algebraic prolog for reasoning about possible worlds. In *Proceedings of the Twenty-Fifth AAAI Conference on Artificial Intelligence*, pages 209–214, 2011.
- [37] Angelika Kimmig, Guy Van den Broeck, and Luc De Raedt. Algebraic model counting. J. of Applied Logic, 22(C):46–62, July 2017.
- [38] Doga Kisa, Guy den Broeck, Arthur Choi, and Adnan Darwiche. Probabilistic Sentential Decision Diagrams. In Proceedings of the Fourteenth International Conference on Principles of Knowledge Representation and Reasoning, KR'14, pages 558–567. AAAI Press, 2014.
- [39] Rafal Kocielnik, Saleema Amershi, and Paul N. Bennett. Will you accept an imperfect AI? Exploring Designs for Adjusting End-user Expectations of AI Systems. In *Conference on Human Factors in Computing Systems -Proceedings*, pages 1–14, New York, New York, USA, may 2019. Association for Computing Machinery.
- [40] Robert A. Kowalski. The early years of logic programming. Communications of the ACM, 31(1):38–43, 1988.

- [41] Pierre Simon Laplace. A Philosophical Essay on Probabilities. Springer, 1825. Translator Andrew I. Dale, Published in 1995.
- [42] Yitao Liang, Jessa Bekker, and Guy Van Den Broeck. Learning the structure of probabilistic sentential decision diagrams. Uncertainty in Artificial Intelligence - Proceedings of the 33rd Conference, UAI 2017, 2017.
- [43] Magnus Moglia, Ashok K. Sharma, and Shiroma Maheepala. Multi-criteria decision assessments using subjective logic: Methodology and the case of urban water strategies. *Journal of Hydrology*, 452-453:180–189, 2012.
- [44] Umut Oztok and Adnan Darwiche. A Top-down Compiler for Sentential Decision Diagrams. In Proceedings of the 24th International Conference on Artificial Intelligence, IJCAI'15, pages 3141–3148. AAAI Press, 2015.
- [45] Judea Pearl. Fusion, propagation, and structuring in belief networks. Artificial Intelligence, 29(3):241–288, 1986.
- [46] David Poole. Abducing through negation as failure: stable models within the independent choice logic. The Journal of Logic Programming, 44(1):5– 35, 2000.
- [47] Abdullah Rashwan, Han Zhao, and Pascal Poupart. Online and distributed bayesian moment matching for parameter learning in sum-product networks. In Artificial Intelligence and Statistics, pages 1469–1477, 2016.
- [48] Amirmohammad Rooshenas and Daniel Lowd. Learning Sum-Product Networks with Direct and Indirect Variable Interactions. In Proceedings of the 31st International Conference on International Conference on Machine Learning - Volume 32, ICML'14, pages I-710-I-718. JMLR.org, 2014.
- [49] Tian Sang, Paul Bearne, and Henry Kautz. Performing bayesian inference by weighted model counting. In Proceedings of the 20th National Conference on Artificial Intelligence - Volume 1, pages 475–481, 2005.
- [50] Taisuke Sato. A statistical learning method for logic programs with distribution semantics. In Proceedings of the 12th International Conference on Logic Programming (ICLP-95), 1995.
- [51] Taisuke Sato and Yoshitaka Kameya. Parameter learning of logic programs for symbolic-statistical modeling. *Journal of Artificial Intelligence Research*, 15(1):391–454, December 2001.
- [52] Murat Sensoy, Lance Kaplan, and Melih Kandemir. Evidential deep learning to quantify classification uncertainty. In 32nd Conference on Neural Information Processing Systems (NIPS 2018), 2018.
- [53] P. Smets. Belief functions: The disjunctive rule of combination and the generalized Bayesian theorem. International Journal of Approximate Reasoning, 9:1–35, 1993.

- [54] Martin Trapp, Robert Peharz, Hong Ge, Franz Pernkopf, and Zoubin Ghahramani. Bayesian learning of sum-product networks. In Advances in Neural Information Processing Systems, pages 6344–6355, 2019.
- [55] Tim Van Allen, Ajit Singh, Russell Greiner, and Peter Hooper. Quantifying the uncertainty of a belief net response: Bayesian error-bars for belief net inference. *Artificial Intelligence*, 172(4):483–513, 2008.
- [56] Antonio Vergari, Nicola Di Mauro, and Floriana Esposito. Simplifying, Regularizing and Strengthening Sum-Product Network Structure Learning. In Annalisa Appice, Pedro Pereira Rodrigues, Vítor Santos Costa, João Gama, Alípio Jorge, and Carlos Soares, editors, *Machine Learning and Knowledge Discovery in Databases*, pages 343–358, Cham, 2015. Springer International Publishing.
- [57] Antonio Vergari, Alejandro Molina, Robert Peharz, Zoubin Ghahramani, Kristian Kersting, and Isabel Valera. Automatic Bayesian density analysis. In *Proceedings of the AAAI Conference on Artificial Intelligence*, volume 33, pages 5207–5215, 2019.
- [58] John Von Neumann and Oskar Morgenstern. Theory of games and economic behavior (commemorative edition). Princeton university press, 2007.
- [59] Joachim von zur Gathen. Algebraic Complexity Theory. Annual Review of Computer Science, 3(1):317–348, jun 1988.
- [60] Jingyi Xu, Zilu Zhang, Tal Friedman, Yitao Liang, and Guy Van Den Broeck. A semantic loss function for deep learning with symbolic knowledge. 35th International Conference on Machine Learning, ICML 2018, 12:8752–8760, 2018.
- [61] M. Zaffalon and E. Fagiuoli. 2U: An exact interval propagation algorithm for polytrees with binary variables. *Artificial Intelligence*, 106(1):77–107, 1998.
- [62] Han Zhao, Tameem Adel, Geoff Gordon, and Brandon Amos. Collapsed variational inference for sum-product networks. In *International Confer*ence on Machine Learning, pages 1310–1318, 2016.
- [63] Han Zhao, Pascal Poupart, and Geoff Gordon. A Unified Approach for Learning the Parameters of Sum-Product Networks. In Proceedings of the 30th International Conference on Neural Information Processing Systems, NIPS'16, pages 433–441, Red Hook, NY, USA, 2016. Curran Associates Inc.

A aProbLog

In the last years, several probabilistic variants of Prolog have been developed, such as ICL [46], Dyna [20], PRISM [51] and ProbLog [17], with its aProbLog

extension [36] to handle arbitrary labels from a semiring. They all are based on definite clause logic (pure Prolog) extended with facts labelled with probability values. Their meaning is typically derived from Sato's distribution semantics [50], which assigns a probability to every literal. The probability of a Herbrand interpretation, or possible world, is the product of the probabilities of the literals occurring in this world. The success probability is the probability that a query succeeds in a randomly selected world.

For a set J of ground facts, we define the set of literals L(J) and the set of interpretations $\mathcal{I}(J)$ as follows:

$$\mathcal{L}(J) = J \cup \{\neg f \mid f \in J\}$$

$$\tag{47}$$

$$\mathcal{I}(J) = \{ S \mid S \subseteq \mathcal{L}(J) \land \forall l \in J : l \in S \leftrightarrow \neg l \notin S \}$$

$$(48)$$

An algebraic Prolog (aProbLog) program [36] consists of:

- a commutative semiring $\langle \mathcal{A}, \oplus, \otimes, e^{\oplus}, e^{\otimes} \rangle$
- a finite set of ground algebraic facts $F = \{f_1, \ldots, f_n\}$
- a finite set BK of *background knowledge clauses*
- a labeling function $\rho : L(F) \to \mathcal{A}$

Background knowledge clauses are definite clauses, but their bodies may contain negative literals for algebraic facts. Their heads may not unify with any algebraic fact.

For instance, in the following aProbLog program

alarm :- burglary. 0.05 :: burglary.

burglary is an algebraic fact with label 0.05, and alarm :- burglary represents a background knowledge clause, whose intuitive meaning is: in case of burglary, the alarm should go off.

The idea of splitting a logic program in a set of facts and a set of clauses goes back to Sato's distribution semantics [50], where it is used to define a probability distribution over interpretations of the entire program in terms of a distribution over the facts. This is possible because a truth value assignment to the facts in F uniquely determines the truth values of all other atoms defined in the background knowledge. In the simplest case, as realised in ProbLog [17, 21], this basic distribution considers facts to be independent random variables and thus multiplies their individual probabilities. aProbLog uses the same basic idea, but generalises from the semiring of probabilities to general commutative semirings. While the distribution semantics is defined for countably infinite sets of facts, the set of ground algebraic facts in aProbLog must be finite.

In aProbLog, the label of a complete interpretation $I \in \mathcal{I}(F)$ is defined as the product of the labels of its literals

$$\mathbf{A}(I) = \bigotimes_{l \in I} \rho(l) \tag{49}$$

and the label of a set of interpretations $S \subseteq \mathcal{I}(\mathbf{F})$ as the sum of the interpretation labels

$$\mathbf{A}(S) = \bigoplus_{I \in S} \bigotimes_{l \in I} \rho(l) \tag{50}$$

A query q is a finite set of algebraic literals and atoms from the Herbrand base,¹⁰ $q \subseteq L(F) \cup HB(F \cup BK)$. We denote the set of interpretations where the query is true by $\mathcal{I}(q)$,

$$\mathcal{I}(q) = \{ I \mid I \in \mathcal{I}(F) \land I \cup BK \models q \}$$
(51)

The label of query q is defined as the label of $\mathcal{I}(q)$,

$$\mathbf{A}(q) = \mathbf{A}(\mathcal{I}(q)) = \bigoplus_{I \in \mathcal{I}(q)} \bigotimes_{l \in I} \rho(l).$$
(52)

As both operators are commutative and associative, the label is independent of the order of both literals and interpretations.

ProbLog [21] is an instance of aProbLog with

$$\mathcal{A} = \mathbb{R}_{\geq 0};$$

$$a \oplus b = a + b;$$

$$a \otimes b = a \cdot b;$$

$$e^{\oplus} = 0;$$

$$e^{\otimes} = 1;$$

$$\delta(f) \in [0, 1];$$

$$\delta(\neg f) = 1 - \delta(f)$$
(53)

B Subjective Logic Operators of Sum, Multiplication, and Division

Let us recall the following operators as defined in [30]. In the following, let $\omega_X = \langle b_X, d_X, u_X, a_X \rangle$ and $\omega_Y = \langle b_Y, d_Y, u_Y, a_Y \rangle$ be two subjective logic opinions.

B.1 Sum

The opinion about $X \cup Y$ (sum, $\omega_X \boxplus_{SL} \omega_Y$) is defined as $\omega_{X \cup Y} = \langle b_{X \cup Y}, d_{X \cup Y}, u_{X \cup Y}, a_{X \cup Y} \rangle$, where:

- $b_{X\cup Y} = b_X + b_Y;$
- $d_{X \cup Y} = \frac{a_X(d_X b_Y) + a_Y(d_Y b_X)}{a_X + a_Y};$
- $u_{X\cup Y} = \frac{a_X u_X + a_Y u_Y}{a_X + a_Y}$; and
- $a_{X\cup Y} = a_X + a_Y$.

 $^{10}{\rm I.e.},$ the set of ground atoms that can be constructed from the predicate, functor and constant symbols of the program.

B.2 Product

The opinion about $X \wedge Y$ (**product**, $\omega_X \boxtimes_{\mathrm{SL}} \omega_Y$) is defined—under assumption of independence—as $\omega_{X \wedge Y} = \langle b_{X \wedge Y}, d_{X \wedge Y}, u_{X \wedge Y}, a_{X \wedge Y} \rangle$, where:

- $b_{X \wedge Y} = b_X b_Y + \frac{(1-a_X)a_Y b_X u_Y + a_X (1-a_Y) u_X b_Y}{1-a_X a_Y};$
- $d_{X \wedge Y} = d_X + d_Y d_X d_Y;$
- $u_{X \wedge Y} = u_X u_Y + \frac{(1-a_Y)b_X u_Y + (1-a_X)u_X b_Y}{1-a_X a_Y}$; and
- $a_{X \wedge Y} = a_X a_Y$.

B.3 Division

The opinion about the division of X by Y, $X \stackrel{\sim}{\wedge} Y$ (division, $\omega_X \boxtimes_{\mathrm{SL}} \omega_Y$) is defined as $\omega_{X \stackrel{\sim}{\wedge} Y} = \langle b_{X \stackrel{\sim}{\wedge} Y}, d_{X \stackrel{\sim}{\wedge} Y}, u_{X \stackrel{\sim}{\wedge} Y}, a_{X \stackrel{\sim}{\wedge} Y} \rangle$ where

- $b_{X \wedge Y} = \frac{a_Y(b_X + a_X u_X)}{(a_Y a_X)(b_Y + a_Y u_Y)} \frac{a_X(1 d_X)}{(a_Y a_X)(1 d_Y)};$
- $d_{X \wedge Y} = \frac{d_X d_Y}{1 d_Y};$
- $u_{X \wedge Y} = \frac{a_Y(1-d_X)}{(a_Y-a_X)(1-d_Y)} \frac{a_Y(b_X+a_Xu_X)}{(a_Y-a_X)(b_Y+a_Yu_Y)}$; and

•
$$a_{X \wedge Y} = \frac{a_X}{a_Y}$$

subject to:

• $a_X < a_Y; d_X \ge d_Y;$

•
$$b_X \ge \frac{a_X(1-a_Y)(1-d_X)b_Y}{(1-a_X)a_Y(1-d_Y)}$$
; and

•
$$u_X \ge \frac{(1-a_Y)(1-d_X)u_Y}{(1-a_X)(1-d_Y)}$$
.

C Independence of posterior distributions when learning from complete observations

Let us instantiate AMC using probabilities as labels (cf. (5)) and let us consider a propositional logic theory over M variables. We can thus re-write (1) as:

$$p(T) = \sum_{I \in \mathcal{M}(T)} \prod_{m=1}^{M} p(l_m)$$
(54)

Hence, the probability of a theory is function of the probabilities of interpretations $p(I \in \mathcal{M}(T))$, where

$$p(I \in \mathcal{M}(T)) = \prod_{m=1}^{M} p(l_m)$$
(55)

Let's assume that we want to learn such probabilities from a dataset $\mathcal{D} = (\boldsymbol{x}_1, \ldots, \boldsymbol{x}_N)^{\mathrm{T}}$, then by (55) the variables for which we are learning probabilities are independent, hence

$$p(l_1, \dots, l_M) = \prod_{m=1}^M p(l_m)$$
 (56)

We can thus re-write the likelihood (9) as:

$$p(\mathcal{D} \mid \boldsymbol{p}_{\boldsymbol{x}}) = \prod_{i=1}^{|\mathcal{D}|} p(\boldsymbol{x}_i \mid \boldsymbol{p}_{x_i})$$

$$= \prod_{i=1}^{|\mathcal{D}|} \prod_{m=1}^{M} p_{x_m}^{x_{i,m}} (1 - p_{x_m})^{1 - x_{i,m}}$$
(57)

Assuming a uniform prior, and letting r_m be the number of observations for $x_m = 1$ and s_m the number of observations for $x_m = 0$, we can thus compute the posterior as:

$$p(\boldsymbol{p}_{\boldsymbol{x}} \mid \boldsymbol{\mathcal{D}}, \boldsymbol{\alpha}^{0}) \quad \boldsymbol{\propto} \quad p(\boldsymbol{\mathcal{D}} \mid \boldsymbol{p}_{\boldsymbol{x}}) \cdot p(\boldsymbol{p}_{\boldsymbol{x}} \mid \boldsymbol{\alpha}^{0})$$
$$\boldsymbol{\propto} \quad \prod_{m=1}^{M} p_{x_{m}}^{r_{m} + \alpha_{x_{m}}^{0} - 1} (1 - p_{x_{m}})^{s_{m} + \alpha_{\overline{x_{m}}}^{0} - 1}$$
(58)

which, in turns, show that the independence is maintained also considering the posterior beta distributions.

D Bayesian networks derived from aProbLog programs

Figure 12 depicts the Bayesian networks that can be derived from the three circuits considered in the experiments described in Section 6.2.

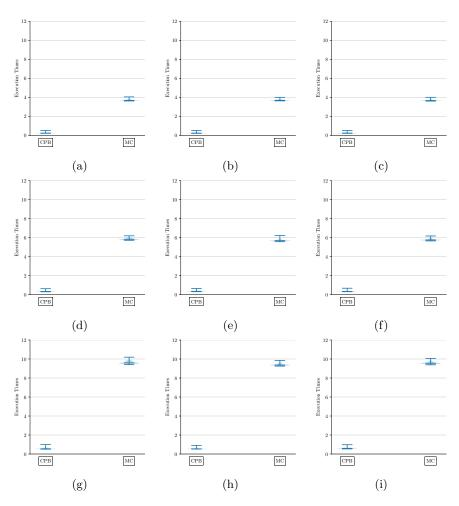


Figure 10: Distribution of computational time for running the different algorithms for: (a) Net1 with $N_{ins} = 10$; (b) Net1 with $N_{ins} = 50$; (c) Net1 with $N_{ins} = 100$; (d) Net2 with $N_{ins} = 10$; (e) Net2 with $N_{ins} = 50$; (f) Net2 with $N_{ins} = 100$; (g) Net3 with $N_{ins} = 10$; (h) Net3 with $N_{ins} = 50$; (i) Net3 with $N_{ins} = 100$. Monte Carlo approach has been run over 100 samples.

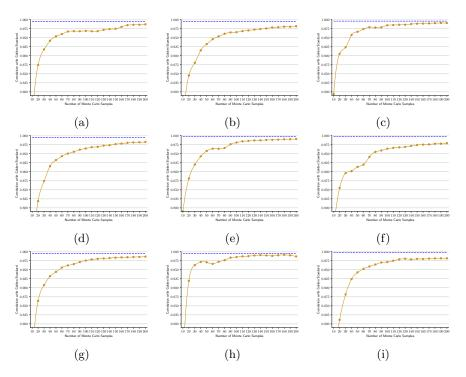


Figure 11: Correlation of Dirichlet strengths between runs of Monte Carlo approach varying the number of samples and golden standard (i.e. a Monte Carlo run with 10,000 samples) as well as between the proposed approach and golden standard with cubic interpolation—that is independent of the number of samples used in Monte Carlo—for: (a) Net1 with $N_{ins} = 10$; (b) Net1 with $N_{ins} = 50$; (c) Net1 with $N_{ins} = 100$; (d) Net2 with $N_{ins} = 10$; (e) Net2 with $N_{ins} = 50$; (f) Net2 with $N_{ins} = 100$; (g) Net3 with $N_{ins} = 10$; (h) Net3 with $N_{ins} = 50$; (i) Net3 with $N_{ins} = 100$.

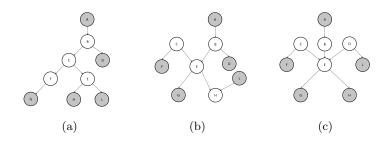


Figure 12: Network structures tested where the exterior gray variables are directly observed and the remaining are queried: (a) Net1, a tree; (b) Net2, singly connected network with one node having two parents; (c) Net3, singly connected network with one node having three parents.