Large-Scale Benchmarks for the Job Shop Scheduling Problem

Giacomo Da Col and Erich C. Teppan

January 2021

1 Introduction

The aim of this report is to present and provide access to two novel benchmarks for the Job Shop Scheduling Problem (JSSP). The JSSP is one of the most studied scheduling problem and as such, there are a large number of benchmarks available in literature (*e.g.* [10, 13, 1, 12, 2]). However, a common shortcoming of classic problem instances is the limited number of jobs and operations in comparison with real industrial scenarios.

The industrial field is one of the domains that had more impact in the development of scheduling theory [11, 4, 3], to the point that even the terminology adopted by scholars derives from its semantic field. In fact, terms often used in the scheduling domain are strictly coupled with industrial concepts, like *machines* to indicate resources and *jobs* to indicate tasks. Following this terminology, the factory layout (*i.e.* the number of machines and their functionality) is called *shop*, and when a job is composed by sub-tasks ordered in a specific sequence, they are called *operations*. Operations are linked to machines with the concept of *operation type*. In fact, every operation has a type and each machine can process operations of certain types, and not others.

Despite this strong link, scholars have begun to study the scheduling problem in a more abstract and "pure" form. This allowed researchers to concentrate on the aspects that are at the core of the problem complexity (*e.g.* [8]), but made more and more difficult to apply the academic results on real-life scenarios [7].

One of the aspects where this discrepancy is more visible is the size of the scheduling problems. In fact, one of the few benchmark targeted to industrial scenarios is the Taillard benchmark, from 1992 [13]. He published a benchmark simulating the size of real industrial data, with the largest JSSP instances reaching 100 jobs to be scheduled on 20 machines. After his work, however, little effort was put into maintaining the parallelism between real industrial problems and JSSP instances. Nowadays it is not uncommon to reach scheduling problems as big as 1000 jobs on 1000 machines for a rather short planning horizon (e.g. a week); however, in JSSP there are no benchmarks of such size. Some recent studies, like Zhai *et al.* in 2014 [16], address the problem, but are still reluctant to test instances beyond 100 jobs on 50 machines. Others, like one

proposed by IBM, mention tests done on large-scale scheduling instances that go beyond 1000 jobs, but said benchmark is not of public domain [9].

The experimentation of scenarios close to the real-world industrial applications is at the core of this report. Given the small size of the available benchmarks, we worked towards the definition of a new testing environment conforming to modern industrial standards. With this goal in mind, two novel large-scale benchmarks for JSSP were produced.

2 The Large-TA benchmark

The first benchmark can be seen as an "extension" of the Taillard benchmark, meaning that the instances are created with the same procedure of [13], but in a larger scale. In fact, there are a total of 90 instances, divided in 9 groups of 10 instances each, spanning from 10×10 to 1000×1000 , as shown in Table 1. Following Taillard's specification, every job has to be processed by every machine and just once per machine. Thus, the number of operations of an instance corresponds to the number of jobs times the number of machines (instances of this type are typically referred to as "rectangular"), peaking at one million operations to be scheduled, in the largest group. This benchmark was first introduced in a publication that compared two state-of-the-art constraint solvers on realistic industrial scheduling problems [6].


Machs	\mathbf{Jobs}	Operations	Instances
10	10	100	10
100	10	1000	10
1000	10	10000	10
10	100	1000	10
100	100	10000	10
1000	100	100000	10
10	1000	10000	10
100	1000	100000	10
1000	1000	1000000	10

Table 1: List of the instances of the Large-TA benchmark, grouped by size. The last column indicates the number of instances for that group.

3 The Known-Optima Benchmark

Contrary to the Large-TA, this benchmark does not comprehend rectangular instances, *i.e.* a job can have less operations than the number of machines, and two operations of the same job are not forcibly processed by the same machine.

The creation process is as follows: First produce an optimal solution without (idle) holes for (1) a given number of job operations to be scheduled, (2) the



(optimal) makespan = [avg(opLength) x #ops] / #machines

Figure 1: Principle of instance generation

number of machines and (3) the desired optimal makespan. This is done by randomly partitioning the machines' time continuum into the predefined number of partitions. Each partition corresponds to the processing period of one operation. Consequently, the optimal makespan, average operation length (avg(length)), number of operations (#ops) and number of machines (#machines) relate conforming to $makespan = \frac{\#ops \times avg(opLength)}{\#machines}$. Based on such a partitioning, successor relations are randomly generated. Each partition has maximally one successor and/or predecessor such that the successor's starting time is greater than the predecessors finishing time. Figure 1 shows the principle. This creates scheduling problem instances where the best makespan is known before-hand, giving the opportunity to immediately check the quality of a given solution.

We applied two different procedures for generating random successor relations based on a pre-calculated solution:

- 1. Short-jobs instances: For each operation *op* (in random order) define as successor *suc* a random operation such that
 - *suc* is not on the same machine as *op*.
 - *suc* starts later than *op* ends.
 - *suc* is not yet a successor of another operation.
 - If no such *suc* exists *op* has no successor.
- 2. Long-jobs instances: For each operation *op* (in random order) define as successor *suc* an operation such that
 - *suc* is not on the same machine as *op*.
 - *suc* starts later than *op* ends.
 - *suc* is not yet a successor of another operation and
 - the time between op ends and suc starts is minimal.
 - In case that there are multiple possible successors, a random one is chosen.

• If no such *suc* exists *op* has no successor.

The two different generating approaches result in benchmark instances that are different in nature: (1) produces many jobs consisting of a small number of operations. In contrary, (2) produces fewer jobs but with a larger number of operations per job. This way, we can simulate complex products that need a lot of steps to be completed, as well as cases when there is a vast variety of simple jobs. The total amount of generated instances is 24 (12 short, 12 long). The total number of operations goes up to 100 thousand operations to be scheduled on up to one thousand machines. All instances have a minimal makespan of 600000, which is roughly a week in seconds, i.e. a very common planning horizon in the semi-conductor domain.

The tables in Figure 2 offer some statistical data on the instances. Tables 2 and 4 show the number of jobs and the min, max and average number of operation per job. The first group of three instances in Table 2 shows that in the long jobs, the max number of operations exceeds the number of machines. This means that there are jobs that are processed twice or more by the same machine. Similarly, there are jobs that go trough just a subset of the machines, since the min #ops is smaller than the number of machines. The second group has 1000 machines, and presents much shorter jobs on average. If we compare it with the same group of the short job instances in table 4, the long jobs have three times the operations on average (3.5 vs 10), compared to the 20 times multiplication factor of the first group (4.6 vs 97.1). The min #ops of instance 1000-10000-1 reveal that there are also jobs composed by a single operation even in the long-job instances. Table 4 shows that in the short-job instances there are no cases where a job is processed by all machines, in fact, the max #opsis 19. The low avg #ops results in a high number of jobs (up to 20 thousand) with 3 to 5 operations on average.

Table 3 and 5 show the distribution of the operation length of the operations. They vary a lot in both short and long job instances, between 2 to 600 000. The optimal makespan on every instance is 600 000, which represents roughly one week in seconds, to mirror real industrial scenarios, where it is typical to plan a whole week of schedule in one go. Given the optimal makespan at 600 000, it means that in instance 1000-10000-1 long-jobs, there is at least one operation which is as wide as the whole optimal schedule. This benchmark is used is several recent works about industrial scheduling ([14, 5, 15]).

4 File representation

The instances are collected in two folders, one per benchmark. The representation of the JSSP instances is pretty similar in the two benchmarks. Figure 3 shows the first instance of the Large-TA benchmark, with the description of the elements. The first line contains the size of the instance, with the number of jobs n and machines m respectively. Then, each line contains the description of one job and its m operations. For each operation, it is specified the id of

#ma-#ops-file	#jobs	min #ops	max #ops	avg #ops
100-10000-1	103	37	134	97,1
100-10000-2	103	54	125	97,1
100-10000-3	103	28	128	97,1
1000-10000-1	1002	1	22	10,0
1000-10000-2	1002	2	22	10,0
1000-10000-3	1002	2	24	10,0
100-100000-1	109	1	1021	917,4
100-100000-2	114	1	1019	877,2
100-100000-3	109	185	1011	917,4
1000-100000-1	1002	74	133	99,8
1000-100000-2	1002	69	131	99,8
1000-100000-3	1003	68	129	99,7

#ma-#ops-file	#jobs	min #ops	max #ops	avg #ops
100-10000-1	2162	2	12	4,6
100-10000-2	2192	1	13	4,6
100-10000-3	2169	1	13	4,6
1000-10000-1	2882	1	9	3,5
1000-10000-2	2863	1	10	3,5
1000-10000-3	2897	1	9	3,5
100-100000-1	20685	2	16	4,8
100-100000-2	20870	2	19	4,8
100-100000-3	20767	2	16	4,8
1000-100000-1	21280	2	16	4,7
1000-100000-2	21349	2	15	4,7
1000-100000-3	21338	2	16	4,7

Table 2: Long-jobs benchmark: operations and job counts

#ma-#ops-file	min opLen	max opLen	avg opLen
100-10000-1	2	72196	6000
100-10000-2	1	49264	6000
100-10000-3	1	53090	6000
1000-10000-1	6	600000	60000
1000-10000-2	2	547505	60000
1000-10000-3	1	567640	60000
100-100000-1	1	6549	600
100-100000-2	1	7777	600
100-100000-3	1	6982	600
1000-100000-1	1	70829	6000
1000-100000-2	1	63685	6000
1000-100000-3	1	70263	6000

Table 4: Short-jobs benchmark: operations and job counts

#ma-#ops-file	min opLen	max opLen	avg opLen
100-10000-1	1	69723	6000
100-10000-2	1	53463	6000
100-10000-3	1	68936	6000
1000-10000-1	2	503525	60000
1000-10000-2	3	471671	60000
1000-10000-3	2	600000	60000
100-100000-1	1	9158	600
100-100000-2	1	8373	600
100-100000-3	1	6505	600
1000-100000-1	1	86811	6000
1000-100000-2	1	68044	6000
1000-100000-3	1	65721	6000

Table 3: Long-jobs benchmark: operation lengths

Table 5: Short-jobs benchmark: operation lengths

Figure 2: Collection of statistical elements about the two types of instances of the Known-Optima benchmark: long-jobs and short-jobs instances.

the machine where the operation is assigned to, as well as the duration of the processing time of the operation.

Figure 4 shows the first of the Known-Optima benchmark. The definition of the jobs and operation is similar to the Large-TA instances. The only tangible difference is that, in this benchmark, the number of operations per job is not always the same, therefore, each line ends with the values -1 -1 to indicate the end of the operations' sequence.

5 Code for JSSP on OR-Tools and CP Optimizer

In addition to the benchmarks, we provide some code snippets including the encodings of the JSSP on two Constraint Programming solvers (CP), namely CP Optimizer and OR-Tools. This code has been used to test the two solvers on the proposed benchmarks [6, 5]. In the $cp_solvers_code$ folder we provide the source code in .java files. We <u>do not</u> include the libraries of the solvers,

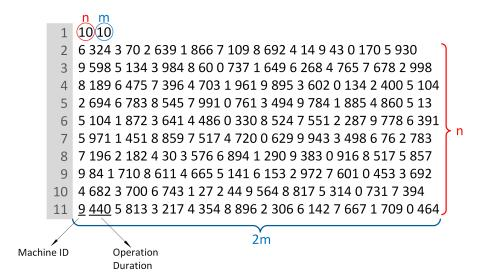


Figure 3: Explanation of the instance representation of the Large-TA benchmark. The instance shown is the file $Large-TA/tai_j10_m10_1.data$. Values in the grey field represent the line numbers.

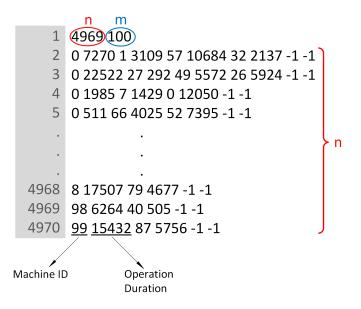


Figure 4: Explanation of the instance representation of the Known-Optima benchmark. The instance shown is the file *Known-Optima/long-js-600000-100-100000-1.data*. Values in the grey field represent the line numbers.

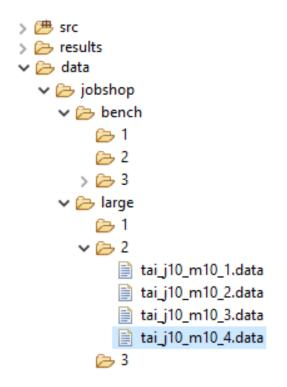


Figure 5: How the program expects the instances to be organized. In particular, "bench" refers to the Known-Optima benchmark, and "large" refers to the Large-TA benchmark. The benchmark is then divided in sub-folders, for easy split of the benchmark instances for parallel computation. There is no upper limit to the number of sub-folders, but there should be at least one. By convention, they are named after consequent numbers, but the name can actually be anything. Folder "src" contains the java source file, while "results" is the destination folder of the output of the computations.

because at least one of them is a proprietary solver that needs to be purchased¹. Figure 5 explains the directory hierarchy to use for organizing the benchmark in input. Folder "src" contains the source files. For each solver, three encodings are available: naive, semi-naive and advanced. The difference between these encodings is explained in detail in [6]. The java files are the following:

- Main.java: It's the launcher file;
- MySolutionCallback.java: It's an extension of the SolutionCallback object, to gather the information needed when a solution is available;
- SchedJobShop.java contains the code of the CP Optimizer solver for JSSP, advance encoding;
- NaiveJobShop.java contains the naive version of the CP Optimizer solver encoding for JSSP;
- SemiNaive.java contains the semi-naive version of the CP Optimizer solver encoding for JSSP;
- SchedJobShopORTools.java contains the code of the OR-Tools solver for JSSP, advance encoding;
- ORToolsNaive.java contains the naive version of the OR-Tools solver encoding for JSSP;
- ORToolsSemiNaive.java java contains the semi-naive version of the OR-Tools solver encoding for JSSP;
- SchedOpenShop.java contains a tentative encoding for the open shop problem (not tested);
- INFO.java contains metadata information;
- InstanceConverter.java: converts the instances from the MiniZinc format to the format described in section 4;

The code was tested on a Linux system with Ubuntu 18.04.3 LTS x86_64. However, both solvers offer also Windows-compatible libraries. The libraries have to be referenced at command line when invoking java, using the commands -cp and -Djava.library.path=, or using the tools provided by IDEs.

The java program takes 5 arguments:

- 1. First argument (mandatory) selects the solver with a numeric value between 0 and 3:
 - 0 ORTools Advanced encoding
 - 1 CPOptimizer Advanced encoding

 $^{^{1}}$ OR-Tools is available for free at https://developers.google.com/optimization. CP Optimizer can be obtained at https://www.ibm.com/analytics/cplex-cp-optimizer

- 2 ORTools Naive encoding
- 3 CPOptimizer Naive encoding
- 2. Second argument (Mandatory) selects the dataset:
 - 0 Large-TA benchmark
 - 1 Known-Optima benchmark
 - 2 Classic instances benchmark, used in [6, 5]
- 3. Third argument (Mandatory): Input sub-folder name
- 4. Fourth argument (Mandatory): Timeout of the solver
- 5. Fifth argument (Mandatory): n of workers (threads) available to the solver

References

- Adams, J., Balas, E., Zawack, D.: The shifting bottleneck procedure for job shop scheduling. Management Science 34(3), 391–401 (1988)
- [2] Applegate, D., Cook, W.: A computational study of the job-shop scheduling problem. ORSA Journal on Computing 3(2), 149–156 (1991), http://dx.doi.org/10.1287/ijoc.3.2.149
- [3] Baker, K.R., Trietsch, D.: Principles of sequencing and scheduling. John Wiley & Sons (2013)
- [4] Blazewicz, J., Ecker, K., Pesch, E., Schmidt, G., Weglarz, J.: Handbook on Scheduling: Models and Methods for Advanced Planning (International Handbooks on Information Systems). Springer-Verlag New York, Inc., Secaucus, NJ, USA (2007)
- [5] Da Col, G., Teppan, E.: Google vs ibm: A constraint solving challenge on the job-shop scheduling problem. arXiv preprint arXiv:1909.08247 (2019)
- [6] Da Col, G., Teppan, E.C.: Industrial size job shop scheduling tackled by present day cp solvers. In: International Conference on Principles and Practice of Constraint Programming. pp. 144–160. Springer (2019)
- [7] Fuchigami, H.Y., Rangel, S.: A survey of case studies in production scheduling: Analysis and perspectives. Journal of Computational Science 25, 425–436 (2018)
- [8] Garey, M.R., Johnson, D.S., Sethi, R.: The complexity of flowshop and jobshop scheduling. Mathematics of operations research 1(2), 117–129 (1976)
- [9] Laborie, P., Rogerie, J., Shaw, P., Vilím, P.: Ibm ilog cp optimizer for scheduling. Constraints 23(2), 210–250 (2018)

- [10] Lawrence, S.: Resource constrained project scheduling: an experimental investigation of heuristic scheduling techniques (Supplement). Graduate School of Industrial Administration, Carnegie-Mellon University (1984)
- [11] Muth, J., Thompson, G.: Industrial Scheduling. International series in management, Prentice-Hall (1963)
- [12] Storer, R.H., Wu, S.D., Vaccari, R.: New search spaces for sequencing problems with application to job shop scheduling. Management science 38(10), 1495–1509 (1992)
- [13] Taillard, E.: Benchmarks for basic scheduling problems. European Journal of Operational Research 64(2), 278 – 285 (1993)
- [14] Teppan, E.C.: Dispatching rules revisited-a large scale job shop scheduling experiment. In: 2018 IEEE Symposium Series on Computational Intelligence (SSCI). pp. 561–568. IEEE (2018)
- [15] Teppan, E.C., Da Col, G.: Genetic Algorithms for Creating Large Job Shop Dispatching Rules, pp. 121–140. Springer Singapore, Singapore (2020)
- [16] Zhai, Y., Liu, C., Chu, W., Guo, R., Liu, C.: A decomposition heuristics based on multi-bottleneck machines for large-scale job shop scheduling problems. Journal of Industrial Engineering and Management (JIEM) 7(5), 1397–1414 (2014)