# Anomalous Sound Detection with Machine Learning: A Systematic Review

Eduardo Carvalho NUNES<sup>a,1</sup>,

<sup>a</sup> ALGORITMI Centre, Department of Information Systems, University of Minho, Guimarães, Portugal

Abstract. Anomalous sound detection (ASD) is the task of identifying whether the sound emitted from an object is normal or anomalous. In some cases, early detection of this anomaly can prevent several problems. This article presents a Systematic Review (SR) about studies related to Anamolous Sound Detection using Machine Learning (ML) techniques. This SR was conducted through a selection of 31 (accepted studies) studies published in journals and conferences between 2010 and 2020. The state of the art was addressed, collecting data sets, methods for extracting features in audio, ML models, and evaluation methods used for ASD. The results showed that the ToyADMOS, MIMII, and Mivia datasets, the Mel-frequency cepstral coefficients (MFCC) method for extracting features, the Autoencoder (AE) and Convolutional Neural Network (CNN) models of ML, the AUC and F1-score evaluation methods were most cited.

Keywords. Anomalous Sound Detection, Machine Learning, Systematic Review

#### 1. Introduction

Anomaly Sound Detection (ASD) has received a lot of attention from the scientific machine learning community in recent years [1]. An anomaly in sound can indicate an error or defect, detecting the anomaly earlier can avoid a series of problems such as industrial equipment predictive maintenance and audio surveillance of roads [2,3].

Anomaly detection techniques can be categorized as supervised anomaly detection, semi-supervised anomaly detection, and unsupervised anomaly detection. Supervised anomaly detection requires the entire dataset to be labeled "normal" or "abnormal" and this technique is basically a type of binary classification task. Semi-supervised anomaly detection requires only data considered "normal" to be labeled, in this technique, the model will learn what "normal" data are like. Unsupervised anomaly detection involves unlabeled data. In this technique, the model will learn which data is "normal" and "abnormal" [4].

This paper presents a systematic review (SR) aiming to verify the state of the art in audio anomaly detection using machine learning techniques. Additionally, it was an-

<sup>&</sup>lt;sup>1</sup>Corresponding Author: Eduardo Carvalho Nunes, ALGORITMI Centre, Department of Information Systems, University of Minho, 4804-533 Guimarães, Portugal; E-mail: id9303@alunos.uminho.pt

alyzed which datasets, methods for extracting features in audio, ML models, and evaluation methods most used in the accepted primary studies. Thus, this survey can enable a general analysis of the scope of the work.

In addition to this introductory section, the paper is organized as follows. The Research Methodology section presents the concept of SR, the defined and used protocol, and the process of conducting the review. The "Results and discussion" section presents and discusses the results.

## 2. Research Methodology

Unlike traditional literature reviews, the SR is a rigorous and reliable research method that aims to select relevant research, collect and analyze data, and allow evaluation [5]. According to Kitchanhan's suggestion, this paper was developed considering the 3 phases: planning, execution and analysis of results (Figure 1) [6]. In the planning phase, a protocol is defined specifying research questions, keywords, inclusion and exclusion criteria for primary studies and other topics of interest. In the execution phase, the bibliographic research is conducted following the defined protocol, it is in this phase that the inclusion and exclusion of primary studies is done. And finally, the results analysis phase, the extraction of the data is done and the results are compared.

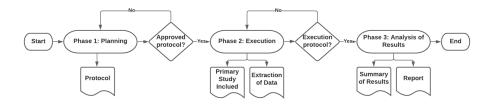


Figure 1. RS phases adapted [7].

#### 2.1. Planning

First, a detailed protocol was designed to describe the process and method to be applied in this SR (Table 1). This protocol contains: objective, main question, keywords and synonyms, study language, sources search methods, study selection criteria, source list, quality form fields and data extraction form fields.

# 2.2. Selection

The searches were carried out between November and December 2020. Only recent studies (published since 2010) were considered for assessing the state of the art. The primary studies returned from the electronic database were identified through the search string:

("anomalous sound detection" OR "detecting anomalous audio" OR "detection of anomalous sound" OR "anomaly detection") AND ("machine learning" OR "supervised anomaly detection" OR "semi-supervised anomaly detection" OR "unsupervised anomaly detection") AND ("sound" OR "audio")

	Table 1. Defined Protocol for this SR.
Objective	This Systematic Literature Review Protocol (SLRP) presents the methodological structure for the implementation of the lit- erature review stage on audio anomaly detection with machine learning techniques.
Main Question	What machine learning techniques for audio anomaly detec- tion?
Keywords and Synonyms	Anomalous Sound Detection; Anomaly Detection; Detect- ing Anomalous Audio; Detection of Anomalous Sounds; Ma- chine Learning; Self-Supervised Anomaly Detection; Semi- Supervised Anomaly Detection; Unsupervised Anomaly De- tection; Audio; Sound.
Study Language	English.
Sources Search Methods	The sources should be available via the web, preferably in scientific databases in the area (computer science, computing, electronics). In addition to traditional databases, some can be included according to the results found. Primary studies in other media can also be selected, as long as they meet the requirements of the SR. This process will be carried out by means of searches composed of keywords. Primary studies will be found from searches carried out on search portals for articles, theses, dissertations, and journals. During the information retrieval procedure, the strings found preferably in Titles, Abstracts, and Keywords of each database will be considered. After checking the relevance of the work, it will be selected for reading (full text). Primary studies will then be accepted or rejected. There will be (I) Inclusion and (E) Exclusion criteria for each primary study analyzed.
Study Selection Criteria	<ul> <li>Inclusion: Anomaly detection in audio; uses machine learning technique; primary study is written in english.</li> <li>Exclusion: Not detect anomaly in audio; not uses a machine learning technique; it is not written in english; full paper not found; not present the abstract; have a publication year outside the specified deadline (i.e., earlier than 2010).</li> </ul>
Sources	In addition to the below sources, a search was made for papers in the research community on Detection and Classification of Acoustic Scenes and Events (DCASE). ACM : http://portal.acm.org IEEE : https://ieeexplore.ieee.org/Xplore/home.jsp/ SCOPUS : http://www.scopus.com DCASE2020: http://dcase.community/
Quality Form Fields	Coherence and cohesion textual; Uses machine learning technique in an objective way; Machine learning techniques are cited;
Extraction Form Fields	Which Machine learning category? Anomaly detection category? Which dataset used? Which programming language is used? Which libraries or structure used?

The selection process for primary studies is illustrated in Figure 2. In the first step, 3150 primary studies were identified. In the second step, the titles and abstracts were read and the inclusion and exclusion criteria were applied. In this step, 109 studies were accepted, 3002 studies were rejected and 38 studies were duplicated. In the third step, the introduction and conclusion were read and the inclusion and exclusion criteria were also used. In this step, 34 studies were accepted, 72 studies were rejected and 3 duplicated studies. In the fourth step, 25 studies fully were read and 25 studies were accepted. After completing the selection of studies, it was noted that DCASE was widely cited. With that, a manual search was made and 7 more studies were accepted.

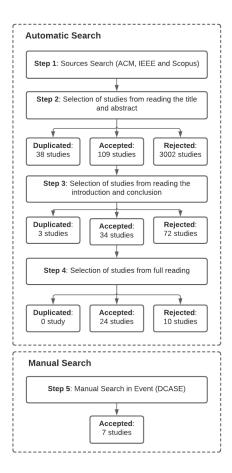


Figure 2. Selection Process of Primary Studies.

## 2.3. Analysis of Results

This phase consists of a review and extraction of information. The Table 2 shows the number of primary studies collected in each indexed database. It is important to note that Scopus covers some results from the ACM and IEEE. For each primary study, a summary was written with the main study topics.

Source	N° of Studies	Accepted - Selection Phase	Accepted - Extraction Phase
ACM	376	10 (2.65%)	2 (20%)
IEEE	1100	25 (2.27%)	3 (12%)
SCOPUS	1674	74 (4.42%)	19 (25.67%)
DCASE	49	7 (14.28%)	7 (100%)
Total	3199	116 (3.62%)	31 (26.72%)

Table 2. Number of studies obtained in the indexed databases.

In the selection phase, 116 studies were selected for the next phase. After completing the selection phase, 31 studies were selected for the extraction phase. It is important to note that the selection of studies related to DCASE, was done manually, that the studies of the selection phase were all accepted for the extraction phase. The main topics of interest: Machine Learning Technique, Anomaly Type, Dataset, Audio Feature Extraction Method, Anomaly Detection Model, and Machine Learning Model Evaluation Method. The main results of SR are described in the results section.

# 2.4. StArt Tool

The StArt tool (State of the Art through Systematic Review) was used to support the SR process [22]. This tool was created by LaPES-Software Engineering Research Lab (Federal University of São Carlos) and was developed with the purpose of to automate the phases of SR. The tool offers full support for SR and is divided into: Planning, Execution, and Summary.

#### 3. Results and Discussions

### 3.1. Journals and Proceedings

All primary studies were retrieved from scientific journals and conference proceedings. The Table 3 lists primary studies published in journals. In general, the journals affiliated to IEEE obtained more studies with 5 (50%) primary studies, two of which have the best impact factor. The Table 4 lists the primary studies published in Proceedings. As shown in the table, the DCASE 2020 contain more studies with 7 (33%) primary studies. It is important to highlight that in the event there was a competition (task 2) that is totally related to the detection of anomalies in audio. Another important observation is that the proceedings affiliated with IEEE, which had 8 primary studies (38%) accepted in this SR.

The studies were published by 133 different researchers. Table 8 (Appendix C) shows a summary of the researchers responsible for two or more studies. In this table we can see that the highlights are laboratories from Japan. Figure 4 (Appendix B) shows the total number (per country) of researchers with published studies. Highlights Japan with 38 (28%) researchers and Italy with 29 (22%) researchers.

Figure 3 shows the evolution of the research areas in relation to the number of published studies. According to this SR, the theme of this study had its first study published only in 2014. In the years 2017 and 2018, there were few published studies. However, in 2019 and 2020 many more studies began to emerge.

Table 3. Journals that provided the included primary studies.
---

Journal	Impact Factor	N° of Studies
IEEE Transactions on Intelligent Transportation Systems	6.319	1
(ISSN 1558-0016)		
IEEE Transactions on Information Forensics and Security	6.013	1
(ISSN 1556-6021)		
Engineering Applications of Artificial Intelligence	4.201	2
(ISSN: 0952-1976)		
IEEE Access (ISSN 2169-3536)	3.745	1
IEEE/ACM Transactions on Audio, Speech,	3.398	2
and Language Processing (ISSN 2329-9304)		
Electronics (ISSN 2079-9292)	2.412	1
Expert Systems (ISSN 1468-0394)	1.546	1

Table 4. Proceedings that provided the included primary studies.

Proceeding	N° of Studies
Proceedings of the Fifth Workshop on Detection and Classification of	7
Acoustic Scenes and Events(DCASE 2020)	
IEEE International Conference on Acoustics, Speech, and Signal	4
Processing (ICASSP)	
IEEE Workshop on Evolving and Adaptive Intelligent Systems (EAIS)	1
IEEE International Conference on Machine Learning and	1
Applications (ICMLA)	
IEEE Workshop on Machine Learning for Signal Processing	1
IIEEE International Conference on Advanced Trends in	1
Information Theory (ATIT)	
International Conference on Industrial Engineering and Applications (ICIEA)	1
International Conference on Soft Computing Models in Industrial and	1
Environmental Applications(SOCO)	
European Signal Processing Conference (EUSIPCO)	1
International Conference on Intelligent Networking and	1
Collaborative Systems (INCOS)	
Proceedings of the International Conference on Pattern Recognition and	1
Artificial Intelligence	
International Conference on Soft Computing and Machine Intelligence	1
(ISCMI)	

# 3.2. Primary studies accepted in the SR

Tables 5, 6, and 7 shows a synthesis of the 31 primary studies analyzed including: dataset, audio features, ML model and evaluation method for each one. A global analysis is presented in this session taking into account the most relevant topics.

About datasets, 9 studies created and used their own dataset, and 22 studies used

Study	Year	Dataset	Audio Features	ML Model	Evaluation Method
[23]	2020	Mivia Dataset [8]	STFT, MFCC, Mel-Scale	DenseNet-121, MobileNetV2, ResNet-50	RR, MDR, ER, FPR, Accuracy
[24]	2020	ToyADMOS [11],MIMII [12]	Mel-Filterbank	SPIDERnet, AE, Naive MSE, PROTOnet	AUC, ROC, TPR, FPR, F-measure
[25]	2020	Mivia Dataset [8]	Audio Power, Audio harmonic- ity, Total loud- ness in Bark scale, Autocorre- lation coefficient, ZCR, Log-attack time, Temporal centroid, Audio spectrum roll-off, Audio spectrum spread, Audio spectrum cen- troid, MFCC, Audio spectral flatness	one-class SVM, and DNN	Accuracy, F1-score, Precision
[26]	2020	Own Dataset	MFCC, and Mel filterbank energies	LSTM	Accuracy, and F1-score
[27]	2020	Own Dataset, Freesound [12]	MFCC, DWT, ZCR, SR, and GFCC	SVM, Random Forest, CNN, KNN Gradient Boosting,	Precision, Recall, F1-score, Accuracy, p-value
[28]	2020	Own Dataset	Mel-spectrogram	Conv-LSTM AE, and CAE	ROC-AUC, F1-score
[29]	2020	Own Dataset	Mel-spectrogram	CAE, and One- Class SVM	ROC-AUC, F1-score
[30]	2020	Mivia Dataset [8]	Gammatonegram images	AReN (CNN)	Accuracy, RR, MDR, ER, FPR
[31]	2019	Own Dataset	Mel-spectrogram	Deep AE	ROC-AUC curve
[32]	2019	Toy Car Running Dataset [13]	Time-series of acoustic	AE	AUC
[33]	2019		LPC, MFCC, and GFCC	Agglomerative Clustering, BIRCH	Precision, Recall, F1- score, TP, FP, FN
[34]	2019	TUT Dataset	Raw audio	WaveNet, and	ROC-AUC

Table 5. Anomaly Detection in audio presented in the included studies of the SR (Automatic Search).

Table 6. Continued. Anomaly Detection in audio presented in the included studies of the SR (Automatic Search).

Study	Year	Dataset	Audio Features	ML Model	Evaluation Method
[44]	2019	DCASE2018 Task 1 [19], DCASE2018 Task 2 [20]	FFT, and Log mel spectrogram	CNN	F1-score, AUC, mAP, AP, ER
[45]	2019	TUT Dataset [15], NAB Data Corpus [21]	Raw data	One-Class SVM, and LSTM-AE	Accuracy
[35]	2019	Own Dataset	Log mel energy	Deep AE	AUC
[36]	2019	Own Dataset, Ef- fects Library [16]	Log mel spec- trum, MFCC, General Sound, i-vector	WaveNet, AE, BLSTM-AE, AR-LSTM	F1-score
[37]	2019	DCASE 2016 Dataset [17]	MFCC	AE, VAE, and VAEGAN	AUC, TPR, and pAUC
[38]	2018	General Sound Ef- fects Library [16]	Log mel filter bank	WaveNet, AE, BLSTM-AE, AR-LSTM	F1-score
[43]	2018	A3FALL [18]	Log mel- energies, and DWT	Siamese NN, SVM, One-Class SVM	F1-score, Recall, Precision
[46]	2018	TUT Dataset [15]	MFCC	Elliptic En- velope, and Isolation Forest	F1-score, and ER
[39]	2017	Own Dataset	Mel-spectrogram	LSTM-AE	ROC
[40]	2017	Own Dataset, Ur- banSound8K [14]	Mel- spectrogram, Gammatone filterbanks	KNN	ROC, and AUC
[41]	2016	Mivia Dataset [8]	MFCC, ZCR, Energy ratios in Bark sub-bands, Audio spectrum centroid, Audio spectrum roll-off, Audio spectrum spread	SVM	RR, MDR, ER, FPR, ROC, AUC, Sensitivity
[42]	2014	Own Dataset	ZCR, FFT, DWT, MFCC,	One-Class SVM	F1-score, SD, LPC, and LPCC

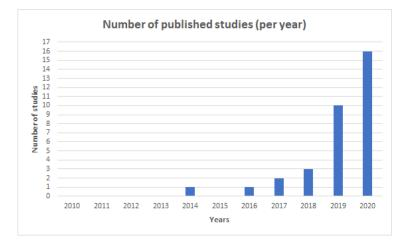


Figure 3. Number of primary studies published per year.

public and private datasets. In total, 14 datasets and the main ones were identified, where the 3 most cited datasets were: **ToyADMOS** [11], **MIMII** [12], and **Mivia** [8]. The Toy-ADMOS dataset is a machine operating sound dataset that has approximately 540 hours of normal sound and approximately 12,000 hours of anomalous sound. ToyADMOS was designed to detect audio anomalies in research involving machine operation [11]. The MIMII dataset is a data set for investigation and inspection of defective industrial machines. It contains the sounds generated from four types of industrial machines (valves, pumps, fans and slide rails) [12].Mivia dataset is an audio dataset composed of 6,000 events considered to be vigilance (glass break, shots and screams) [8].

In ML, features are the independent variables that serve as input to your ML system or model. The ML model uses features to learn and make predictions. About the audio features method, 34 methods were identified. The main methods of extracting features from the analyzed audio were: **Mel-frequency cepstral coefficients** (MFCCs), **Log-Mel Energy**, and **Mel-spectrogram**.

To answer the main question of this SR, 33 machine learning techniques were identified to detect anomalies in audio.However, two machine learning techniques stand out: the **Autoencoder** (AE) and the **Convolutional Neural Network** (CNN). In the most recent studies, the transfer learning method is being used. Trasnfer Learning is an ML method in which a model developed in one task is reused as a starting point in another task. The developed models identified in this study: **DenseNet-121**, **MobileNetV2**, and **ResNet-50**.

About the evaluation method, 23 (approximately 75%) studies used AUC-ROC and **F1-score**. AUC-ROC is a performance evaluation that involves classification problems with thresholds. AUC represents a degree of separability and ROC is a probability curve. The higher the AUC, the better the model for predicting a particular class. F1-score measures the accuracy of an ML model. It is widely used in classification, in our example, "normal" and "abnormal".

Tabl	Table 7. Anomaly Detection in audio presented in the included studies of the SR (Manual Search).						
Study	Year	Dataset	ataset Audio Features ML Model		Audio Features ML Model Evaluation Method		Evaluation Method
[47]	2020	ToyADMOS [11], MIMII [12]	Log-mel energies	ResNet	AUC		
[48]	2020	ToyADMOS [11], MIMII [12]	Gammatone Spectrogram	AE	ROC, AUC, pAUC		
[49]	2020	ToyADMOS [11], MIMII [12]	Spectrogram	AE	AUC, pAUC		
[50]	2020	ToyADMOS [11], MIMII [12]	Log-mel energies	CNN	AUC, pAUC		
[51]	2020	ToyADMOS [11], MIMII [12]	Log-mel energies	CAE	ROC, AUC, pAUC		
[52]	2020	ToyADMOS [11], MIMII [12]	Log-mel energies	ResNet, Mo- bileNetV2, GroupMADE	AUC, pAUC		
[53]	2020	ToyADMOS [11], MIMII	Log-mel energies	CNN, PCA, RLDA, PLDA	AUC		

 Table 7. Anomaly Detection in audio presented in the included studies of the SR (Manual Search).

# 4. Conclusions

[12]

This paper presents a systematic review on anomaly detection in audio using machine learning techniques. This research had as main objective to obtain the state of the art, enabling an organization of ideas and summarization of information.

In total, 31 studies were selected to study machine learning techniques for anomaly sound detection. After the analysis, 33 machine learning techniques were identified, where AE and CNN were the most cited. We also analyzed the most-used datasets for anomaly detection as their respective methods for extracting features and the evaluation method for machine learning models.

It aims that this study, the result of a secondary study, may allow some direction in the works and research related to the theme. In particular, the author's interest is related to the use of machine learning techniques for anomaly sound detection in-vehicle.

## References

- Kawaguchi, Y., & Endo, T. (2017, September). How can we detect anomalies from subsampled audio signals. In 2017 IEEE 27th International Workshop on Machine Learning for Signal Processing (MLSP) (pp. 1-6). IEEE.
- [2] Henze, D., Gorishti, K., Bruegge, B., & Simen, J. P. (2019, December). AudioForesight: A Process Model for Audio Predictive Maintenance in Industrial Environments. In 2019 18th IEEE International Conference On Machine Learning And Applications (ICMLA) (pp. 352-357). IEEE.
- [3] Foggia, P., Petkov, N., Saggese, A., Strisciuglio, N., & Vento, M. (2015). Audio surveillance of roads: A system for detecting anomalous sounds. IEEE transactions on intelligent transportation systems, 17(1), 279-288.
- [4] Alla, S., & Adari, S. K. (2019). Beginning Anomaly Detection Using Python-Based Deep Learning. Apress.
- [5] Almeida Biolchini, J. C., Mian, P. G., Natali, A. C. C., Conte, T. U., & Travassos, G. H. (2007). Scientific research ontology to support systematic review in software engineering. Advanced Engineering Informatics, 21(2), 133-151.
- [6] Brereton, P., Kitchenham, B. A., Budgen, D., Turner, M., & Khalil, M. (2007). Lessons from applying the systematic literature review process within the software engineering domain. Journal of systems and software, 80(4), 571-583.
- [7] dos Santos, A. C. C., Delamaro, M. E., & Nunes, F. L. (2013, May). The relationship between requirements engineering and virtual reality systems: A systematic literature review. In 2013 XV Symposium on Virtual and Augmented Reality (pp. 53-62). IEEE.
- [8] Foggia, P., Petkov, N., Saggese, A., Strisciuglio, N., & Vento, M. (2015). Reliable detection of audio events in highly noisy environments. Pattern Recognition Letters, 65, 22-28.
- [9] Koizumi, Y., Saito, S., Uematsu, H., Harada, N., & Imoto, K. (2019, October). ToyADMOS: A dataset of miniature-machine operating sounds for anomalous sound detection. In 2019 IEEE Workshop on Applications of Signal Processing to Audio and Acoustics (WASPAA) (pp. 313-317). IEEE.
- [10] Purohit, H., Tanabe, R., Ichige, K., Endo, T., Nikaido, Y., Suefusa, K., & Kawaguchi, Y. (2019). MIMII dataset: Sound dataset for malfunctioning industrial machine investigation and inspection. arXiv preprint arXiv:1909.09347.
- [11] Sammarco, M., & Detyniecki, M. (2018). Crashzam: Sound-based Car Crash Detection. VEHITS.
- [12] R. (2008, September 21). Pack: KITCHEN common sounds. Freesound.Org. https://freesound.org/people/Robinhood76/packs/3870/
- [13] Yuma Koizumi, Shoichiro Saito, Masataka Yamaguchi, Shin Murata and Noboru Harada, "Batch Uniformization for Minimizing Maximum Anomaly Score of DNN-based Anomaly Detection in Sounds," in Proc of Workshop on Applications of Signal Processing to Audio and Acoustics (WASPAA), 2019.
- [14] Salamon, J., Jacoby, C., & Bello, J. P. (2014, November). A dataset and taxonomy for urban sound research. In Proceedings of the 22nd ACM international conference on Multimedia (pp. 1041-1044).
- [15] Aleksandr Diment, Annamaria Mesaros, Toni Heittola, & Tuomas Virtanen. (2018). TUT Rare sound events, Evaluation dataset [Data set]. Zenodo. http://doi.org/10.5281/zenodo.1160455
- "Series 6000 general sound effects library," http://www.sound-ideas.com/sound-effects/series-6000sound-effects-library.html, [Accessed: 02- Jan- 2021]
- [17] DCASE2016 Challenge DCASE. (2016). http://dcase.community/challenge2016/index
- [18] Principi, E., Droghini, D., Squartini, S., Olivetti, P., Piazza, F. (2016). Acoustic cues from the floor: a new approach for fall classification. Expert Systems with Applications, 60, 51-61.
- [19] A. Mesaros, T. Heittola, and T. Virtanen, "A multi-device dataset for urban acoustic scene classification," in Proc. Detect. Classif. Acoust. Sce. Events 2018 Workshop, 2018, pp. 9–13
- [20] E. Fonseca et al., "General-purpose tagging of freesound audio with audioset labels: Task description, dataset, and baseline," 2018,arXiv:1807.09902
- [21] Various artificial signal datasets, https://github.com/numenta/NAB/tree/master/data
- [22] Fabbri, S., Hernandes, E., Di Thommazo, A., Belgamo, A., Zamboni, A., & Silva, C. (2012, June). Using information visualization and text mining to facilitate the conduction of systematic literature reviews. In International Conference on Enterprise Information Systems (pp. 243-256). Springer, Berlin, Heidelberg.
- [23] Papadimitriou, I., Vafeiadis, A., Lalas, A., Votis, K., & Tzovaras, D. (2020). Audio-Based Event Detection at Different SNR Settings Using Two-Dimensional Spectrogram Magnitude Representations. Electronics, 9(10), 1593.

- [24] Koizumi, Y., Yasuda, M., Murata, S., Saito, S., Uematsu, H., & Harada, N. (2020, May). SPIDERnet: Attention Network For One-Shot Anomaly Detection In Sounds. In ICASSP 2020-2020 IEEE International Conference on Acoustics, Speech and Signal Processing (ICASSP) (pp. 281-285). IEEE.
- [25] Rovetta, S., Mnasri, Z., & Masulli, F. (2020, May). Detection of hazardous road events from audio streams: An ensemble outlier detection approach. In 2020 IEEE Conference on Evolving and Adaptive Intelligent Systems (EAIS) (pp. 1-6). IEEE.
- [26] Becker, P., Roth, C., Roennau, A., & Dillmann, R. (2020, April). Acoustic Anomaly Detection in Additive Manufacturing with Long Short-Term Memory Neural Networks. In 2020 IEEE 7th International Conference on Industrial Engineering and Applications (ICIEA) (pp. 921-926). IEEE.
- [27] Vafeiadis, A., Votis, K., Giakoumis, D., Tzovaras, D., Chen, L., & Hamzaoui, R. (2020). Audio content analysis for unobtrusive event detection in smart homes. Engineering Applications of Artificial Intelligence, 89, 103226.
- [28] Bayram, B., Duman, T. B., & Ince, G. (2020). Real time detection of acoustic anomalies in industrial processes using sequential autoencoders. Expert Systems, e12564.
- [29] Duman, T. B., Bayram, B., & İnce, G. (2019, May). Acoustic Anomaly Detection Using Convolutional Autoencoders in Industrial Processes. In International Workshop on Soft Computing Models in Industrial and Environmental Applications (pp. 432-442). Springer, Cham.
- [30] Greco, A., Petkov, N., Saggese, A., & Vento, M. (2020). AReN: A Deep Learning Approach for Sound Event Recognition using a Brain inspired Representation. IEEE Transactions on Information Forensics and Security.
- [31] Henze, D., Gorishti, K., Bruegge, B., & Simen, J. P. (2019, December). AudioForesight: A Process Model for Audio Predictive Maintenance in Industrial Environments. In 2019 18th IEEE International Conference On Machine Learning And Applications (ICMLA) (pp. 352-357). IEEE.
- [32] Koizumi, Y., Saito, S., Yamaguchi, M., Murata, S., & Harada, N. (2019, October). Batch uniformization for minimizing maximum anomaly score of dnn-based anomaly detection in sounds. In 2019 IEEE Workshop on Applications of Signal Processing to Audio and Acoustics (WASPAA) (pp. 6-10). IEEE.
- [33] Janjua, Z. H., Vecchio, M., Antonini, M., & Antonelli, F. (2019). IRESE: An intelligent rare-event detection system using unsupervised learning on the IoT edge. Engineering Applications of Artificial Intelligence, 84, 41-50.
- [34] Rushe, E., & Mac Namee, B. (2019, May). Anomaly detection in raw audio using deep autoregressive networks. In ICASSP 2019-2019 IEEE International Conference on Acoustics, Speech and Signal Processing (ICASSP) (pp. 3597-3601). IEEE.
- [35] Kawaguchi, Y., Tanabe, R., Endo, T., Ichige, K., & Hamada, K. (2019, May). Anomaly detection based on an ensemble of dereverberation and anomalous sound extraction. In ICASSP 2019-2019 IEEE International Conference on Acoustics, Speech and Signal Processing (ICASSP) (pp. 865-869). IEEE.
- [36] Komatsu, T., Hayashiy, T., Kondo, R., Todaz, T., & Takeday, K. (2019, May). Scene-dependent Anomalous Acoustic-event Detection Based on Conditional Wavenet and I-vector. In ICASSP 2019-2019 IEEE International Conference on Acoustics, Speech and Signal Processing (ICASSP) (pp. 870-874). IEEE.
- [37] Koizumi, Y., Saito, S., Uematsu, H., Kawachi, Y., & Harada, N. (2018). Unsupervised detection of anomalous sound based on deep learning and the Neyman–Pearson lemma. IEEE/ACM Transactions on Audio, Speech, and Language Processing, 27(1), 212-224
- [38] Hayashi, T., Komatsu, T., Kondo, R., Toda, T., & Takeda, K. (2018, September). Anomalous sound event detection based on wavenet. In 2018 26th European Signal Processing Conference (EUSIPCO) (pp. 2494-2498). IEEE.
- [39] Kawaguchi, Y., & Endo, T. (2017, September). How can we detect anomalies from subsampled audio signals?. In 2017 IEEE 27th International Workshop on Machine Learning for Signal Processing (MLSP) (pp. 1-6). IEEE.
- [40] Marchegiani, L., & Posner, I. (2017, May). Leveraging the urban soundscape: Auditory perception for smart vehicles. In 2017 IEEE International Conference on Robotics and Automation (ICRA) (pp. 6547-6554). IEEE.
- [41] Foggia, P., Petkov, N., Saggese, A., Strisciuglio, N., & Vento, M. (2015). Audio surveillance of roads: A system for detecting anomalous sounds. IEEE transactions on intelligent transportation systems, 17(1), 279-288.
- [42] Aurino, F., Folla, M., Gargiulo, F., Moscato, V., Picariello, A., & Sansone, C. (2014, September). Oneclass SVM based approach for detecting anomalous audio events. In 2014 International Conference on Intelligent Networking and Collaborative Systems (pp. 145-151). IEEE.

- [43] Droghini, D., Vesperini, F., Principi, E., Squartini, S., & Piazza, F. (2018, August). Few-shot siamese neural networks employing audio features for human-fall detection. In Proceedings of the International Conference on Pattern Recognition and Artificial Intelligence (pp. 63-69).
- [44] Kong, Q., Xu, Y., Sobieraj, I., Wang, W., & Plumbley, M. D. (2019). Sound event detection and time–frequency segmentation from weakly labelled data. IEEE/ACM Transactions on Audio, Speech, and Language Processing, 27(4), 777-787.
- [45] Provotar, O. I., Linder, Y. M., & Veres, M. M. (2019, December). Unsupervised Anomaly Detection in Time Series Using LSTM-Based Autoencoders. In 2019 IEEE International Conference on Advanced Trends in Information Theory (ATIT) (pp. 513-517). IEEE.
- [46] Antonini, M., Vecchio, M., Antonelli, F., Ducange, P., & Perera, C. (2018). Smart audio sensors in the internet of things edge for anomaly detection. IEEE Access, 6, 67594-67610.
- [47] Primus, P., Haunschmid, V., Praher, P., & Widmer, G. (2020). Anomalous Sound Detection as a Simple Binary Classification Problem with Careful Selection of Proxy Outlier Examples. arXiv preprint arXiv:2011.02949.
- [48] Perez-Castanos, S., Naranjo-Alcazar, J., Zuccarello, P., & Cobos, M. (2020). Anomalous Sound Detection using unsupervised and semi-supervised autoencoders and gammatone audio representation. arXiv preprint arXiv:2006.15321.
- [49] Park, J., & Yoo, S. DCASE 2020 TASK2: ANOMALOUS SOUND DETECTION USING RELEVANT SPECTRAL FEATURE AND FOCUSING TECHNIQUES IN THE UNSUPERVISED LEARNING SCENARIO.
- [50] Inoue, T., Vinayavekhin, P., Morikuni, S., Wang, S., Trong, T. H., Wood, D., ... & Tachibana, R. (2020). Detection of Anomalous Sounds for Machine Condition Monitoring using Classification Confidence (Vol. 2). Tech. report in DCASE2020 Challenge Task.
- [51] Kapka, S. (2020). ID-Conditioned Auto-Encoder for Unsupervised Anomaly Detection. arXiv preprint arXiv:2007.05314.
- [52] Giri, R., Tenneti, S. V., Cheng, F., Helwani, K., Isik, U., & Krishnaswamy, A. SELF-SUPERVISED CLASSIFICATION FOR DETECTING ANOMALOUS SOUNDS.
- [53] Wilkinghoff, K. USING LOOK, LISTEN, AND LEARN EMBEDDINGS FOR DETECTING ANOMALOUS SOUNDS IN MACHINE CONDITION MONITORING.

# A. Image - Number of authors per year

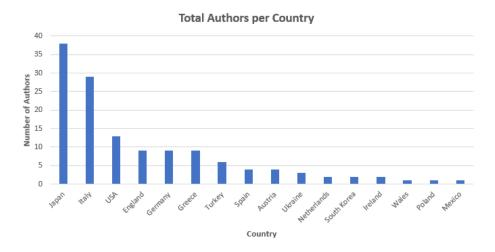


Figure 4. Number of primary of authors per year.

**B.** Table 8 - Reseachers of studies

Author	Pub	Affiliation	Country
Koizumi, Y.	4	NTT Media Intelligence Laboratories	Japan
Saito, S.	3	NTT Media Intelligence Laboratories	Japan
Uematsu, H.	3	NTT Media Intelligence Laboratories	Japan
Harada, N.	3	NTT Media Intelligence Laboratories	Japan
Vafeiadis, A.	2	Center for Research and Technology Hellas-Information	Greece
		Technologies Institute	
Votis, K.	2	Center for Research and Technology Hellas-Information	Greece
		Technologies Institute	
Tzovaras, D.	2	Center for Research and Technology Hellas-Information	Greece
		Technologies Institute	
Saggese, A.	2	Department of Information Engineering, Electrical	Italy
		Engineering and Applied Mathematics, University of Salerno	
Vento, M.	2	Department of Information Engineering, Electrical	Italy
		Engineering and Applied Mathematics, University of Salerno	
Vecchio, M.	2	OpenIoT research unit, FBK CREATE-NET	Italy
Antonini, M.	2	OpenIoT research unit, FBK CREATE-NET	Italy
Antonelli, F.	2	OpenIoT research unit, FBK CREATE-NET	Italy
Murata, S.	2	NTT Media Intelligence Laboratories	Japan
Kawaguchi, Y.	2	Research and Development Group, Hitachi	Japan
Endo, T.	2	Research and Development Group, Hitachi	Japan
Komatsu, T.	2	Data Science Research Laboratories, NEC Corporation	Japan
Hayashi, T.	2	Department of Information Science, Nagoya University	Japan
Kondo, R.	2	Data Science Research Laboratories, NEC Corporation	Japan
Toda, T.	2	Information Technology Center, Nagoya University	Japan
Takeda, K.	2	Department of Information Science, Nagoya University	Japan
Petkov, N.	2	Faculty of Science and Engineering, University of Groningen	Netherlands
Bayram, B.	2	Faculty of Computer and Informatics Engineering, Istanbul	Turkey
		Technical University	
Duman, T.B.	2	Faculty of Computer and Informatics Engineering, Istanbul	Turkey
		Technical University	
Ince, G.	2	Faculty of Computer and Informatics Engineering, Istanbul	Turkey
		Technical University	

Table 8. Researchers (author and co-author) and their publications contained in this SR.

Yamaguchi, M.

Tanabe, R.

1

1

		Table 9. Continuation of Table 4 (part 1)	
Author	Pub	Affiliation	Country
Plumbley, M. D.	1	Centre for Vision, Speech and Signal Processing University	England
		of Surrey	
Becker, P.	1	FZI Research Center for Information Technology	Germany
Roth, C.	1	FZI Research Center for Information Technology	Germany
Roennau, A.	1	FZI Research Center for Information Technology	Germany
Dillmann, R.	1	FZI Research Center for Information Technology	Germany
Henze, D.	1	Technische Universität München	Germany
Gorishti, K.	1	Technische Universität München	Germany
Bruegge, B.	1	Technische Universität München	Germany
Simen, JP.	1	Carl Zeiss AG	Germany
Stemmer, G.	1	Intel Corp, Intel Labs	Germany
Rushe, E.	1	Insight Centre for Data Analytics, University College Dublin	Ireland
Namee, B.M.	1	Insight Centre for Data Analytics, University College Dublin	Ireland
Rovetta, S.	1	DIBRIS, Universita degli studi di Genova	Italy
Mnasri, Z.	1	DIBRIS, Universita degli studi di Genova	Italy
Masulli, F.	1	DIBRIS, Universita degli studi di Genova	Italy
Greco, A.	1	Department of Information Engineering, Electrical	Italy
		Engineering and Applied Mathematics, University of Salerno	-
Janjua, Z.H.	1	OpenIoT research unit, FBK CREATE-NET	Italy
Foggia, P.	1	Department of Information Engineering, Electrical	Italy
		Engineering and Applied Mathematics, University of Salerno	-
Strisciuglio, N.	1	Department of Information Engineering, Electrical	Italy
0		Engineering and Applied Mathematics, University of Salerno	-
Aurino, F.	1	Dipartimento di Ingegneria Elettrica e delle Tecnologie	Italy
,		dell'Informazione, University of Naples Federico II	5
Folla, M.	1	Dipartimento di Ingegneria Elettrica e delle Tecnologie	Italy
,		dell'Informazione, University of Naples Federico II	5
Gargiulo, F.	1	Dipartimento di Ingegneria Elettrica e delle Tecnologie	Italy
<u> </u>		dell'Informazione, University of Naples Federico II	,
Moscato, V.	1	Dipartimento di Ingegneria Elettrica e delle Tecnologie	Italy
,		dell'Informazione, University of Naples Federico II	J
Picariello, A.	1	Dipartimento di Ingegneria Elettrica e delle Tecnologie	Italy
··· · · · · · · · · · · · · · · · · ·		dell'Informazione, University of Naples Federico II	,
Sansone, C.	1	Dipartimento di Ingegneria Elettrica e delle Tecnologie	Italy
		dell'Informazione, University of Naples Federico II	
Droghini, D.	1	Università Politecnica delle Marche	Italy
Vesperini, F.	1	Università Politecnica delle Marche	Italy
Principi, E.	1	Università Politecnica delle Marche	Italy
Squartini, S.	1	Università Politecnica delle Marche	Italy
Piazza, F.	1	Università Politecnica delle Marche	Italy
Ducange, P.	1	SMARTEST Research Centre, eCampus University	Italy
Yasuda, M.	1	NTT Media Intelligence Laboratories	Japan
			T

NTT Media Intelligence Laboratories

Research and Development Group, Hitachi

Japan

Japan

 Table 9. Continuation of Table 4 (part 1)

Table 10.	Continuation	of Table 4	(part 2)

Author	Pub	Affiliation	Country
Ichige, K.	1	Research and Development Group, Hitachi	Japan
Hamada, K.	1	Research and Development Group, Hitachi	Japan
Inoue, T.	1	IBM Research	Japan
Vinayavekhin, P.	1	IBM Research	Japan
Morikuni, S.	1	IBM Research	Japan
Tachibana, R.	1	IBM Research	Japan
Lopez-Meyer, P.	1	Intel Corp, Intel Labs	Mexico
Kapka, S.	1	Samsung R and D Institute Poland	Poland
Park, J.	1	Advanced Robot Research Laboratory, LG Electronics	South Korea
Yoo, S.	1	Advanced Robot Research Laboratory, LG Electronics	South Korea
Perez-Castanos,	1	Visualfy, Benisano	Spain
Naranjo-Alcazar, J.	1	Visualfy, Benisano	Spain
Zuccarello, P.	1	Visualfy, Benisano	Spain
Cobos, M.	1	Universitat de Valencia	Spain
Provotar, O. I.	1	Faculty of Computer Science and Cybernetics Taras	Ukraine
11000001, 0. 1.	1	Shevchenko National University of Kyiv	Okraine
Linder, Y. M.	1	Faculty of Computer Science and Cybernetics Taras	Ukraine
Linuer, 1. ivi.	1	Shevchenko National University of Kyiv	UKIalile
Varias M.M.	1		LUmaina
Veres, M. M.	1	Faculty of Computer Science and Cybernetics Taras	Ukraine
Ciri D	1	Shevchenko National University of Kyiv	
Giri, R.	1	Amazon Web Services	USA
Tenneti, S. V.	1	Amazon Web Services	USA
Cheng, F.	1	Amazon Web Services	USA
Helwani, K.	1	Amazon Web Services	USA
Isik, U.	1	Amazon Web Services	USA
Krishnaswamy, A.	1	Amazon Web Services	USA
Wang, S.	1	IBM Research	USA
Trong, T. H.	1	IBM Research	USA
Wood, D.	1	IBM Research	USA
Lopez, J. A.	1	Intel Corp, Intel Labs	USA
Lu, H.	1	Intel Corp, Intel Labs	USA
Nachman, L.	1	Intel Corp, Intel Labs	USA
Huang, J.	1	Intel Corp, Intel Labs	USA
Perera, C.	1	School of Computer Science and Informatics, Cardiff University	Wales
Primus, P.	1	Institute of Computational Perception	Austria
Haunschmid, V.	1	Institute of Computational Perception	Austria
Praher, P.	1	Software Competence Center Hagenberg GmbH	Austria
Widmer, G.	1	LIT Artificial Intelligence Lab, Johannes Kepler University	Austria
Chen, L.	1	Faculty of Computing, Engineering and Media, De Montfort University	England
Hamzaoui, R.	1	Faculty of Computing, Engineering and Media, De Montfort University	England
Marchegiani, L.	1	Oxford Robotics Institute, University of Oxford	England
		-	
Papadimitriou, I.	1	Center for Research and Technology Hellas-Information Technologies Institute	Greece
Lalas, A.	1	Center for Research and Technology Hellas-Information	Greece

Author	Pub	Affiliation	Country
Posner, I.	1	Oxford Robotics Institute, University of Oxford	England
Kong, Q.	1	Centre for Vision, Speech and Signal Processing University	England
		of Surrey	
Xu, Y.	1	Centre for Vision, Speech and Signal Processing University	England
		of Surrey	
Sobieraj, I.	1	Centre for Vision, Speech and Signal Processing University	England
		of Surrey	
Wang, W.	1	Centre for Vision, Speech and Signal Processing University	England
		of Surrey	