

Computer Vision and Image Understanding journal homepage: www.elsevier.com

The MSR-Video to Text Dataset with Clean Annotations

Haoran Chen^{a,b,c}, Jianmin Li^{a,b,c}, Simone Frintrop^e, Xiaolin Hu^{a,b,c,d,**}

^a State Key Laboratory of Intelligent Technology and Systems, Department of Computer Science and Technology, Tsinghua University, Beijing, 100084, China ^b Beijing National Research Center for Information Science and Technology, Tsinghua University, Beijing, 100084, China

^cInstitute for Artificial Intelligence, Tsinghua University, Beijing, 100084, China

^dChinese Institute for Brain Research (CIBR), Beijing, 100010, China

^eDepartment of Informatics, University of Hamburg, Hamburg, 20148, Germany

ABSTRACT

Video captioning automatically generates short descriptions of the video content, usually in form of a single sentence. Many methods have been proposed for solving this task. A large dataset called MSR Video to Text (MSR-VTT) is often used as the benchmark dataset for testing the performance of the methods. However, we found that the human annotations, i.e., the descriptions of video contents in the dataset are quite noisy, e.g., there are many duplicate captions and many captions contain grammatical problems. These problems may pose difficulties to video captioning models for learning underlying patterns. We cleaned the MSR-VTT annotations by removing these problems, then tested several typical video captioning models on the cleaned dataset. Experimental results showed that data cleaning boosted the performances of the models measured by popular quantitative metrics. We recruited subjects to evaluate the results of a model trained on the original and cleaned datasets. The human behavior experiment demonstrated that trained on the cleaned dataset, the model generated captions that were more coherent and more relevant to the contents of the video clips.

© 2024 Elsevier Ltd. All rights reserved.

1. Introduction

The goal of video captioning is to summarize the content of a video clip by a single sentence, which is an extension of image captioning (Cho et al., 2014; Rennie et al., 2017; Yu et al., 2018; Anderson et al., 2018). To accomplish it, one must use both computer vision (CV) techniques and natural language processing (NLP) techniques. A benchmark dataset, called MSR-Video to Text 1.0 (MSR-VTT v1)(Xu et al., 2016b), was released in 2016. It contains 10,000 video clips and each clip is described by 20 captions, which are supposed to be different, given by human annotators. The dataset has become popular in the field of both video captioning and retrieval. Until March 31st, 2022, that work (Xu et al., 2016b) has been cited by 793 times according to Google scholar.

However, with a quick look, one can find many duplicate annotations, spelling mistakes and syntax errors in the annotations (Figs. 1, 2). It is unknown how many mistakes there are exactly in the dataset and whether/how these mistakes would influence the performance of the video captioning models.

We quantitatively analyzed the annotations in the MSR-VTT dataset, and identified four main types of problems. First, thousands of annotations have duplicates for some of the video clips in the dataset. Second, thousands of special characters, such as "+", "-", ".", "/", ":", exist in the annotations. Third, thousands of spelling mistakes exist in the annotations. Fourth, hundreds of sentences are redundant or incomplete. We developed some techniques for cleaning the annotations to solve these problems. Our experiments demonstrated that existing models of video captioning, trained on the cleaned training set, had better performances compared to the results obtained by the models trained on the original training set. A human evaluation study also showed that a state-of-the-art model trained on the cleaned training set generated better captions than trained on the original training set in terms of semantic relevance and sentence coherence.

^{**}Corresponding author:

e-mail: xlhu@tsinghua.edu.cn (Xiaolin Hu)

The cleaned dataset will be made available on request.



- 1. A man is throwing a football at a target. × 2
- 2. A man throws an American football at an aiming board. × 3
- 3. Kids throws football at target. × 4
- 4. Man throwing football to target in slow motion. $\times 2$
- 5. People are playing sports. $\times 2$
- 6. Someone is throwing a football at a target. × 2

Figure 1. An example video clip (No. 4290, starting from 0) with duplicate annotations. $\times t$ denotes repeating *t* times

2. Related Work

2.1. Datasets

Three datasets MSVD (also called YouTube2Text), MSR-VTT and VATEX, unlimited to a specific domain, are widely used in recent studies of video captioning as benchmarks and video retrieval as well.

MSVD was published in 2013 (Guadarrama et al., 2013). It contains 1970 video clips and roughly 80,000 captions. Each video clip pairs with 40 captions.

MSR-VTT v1 was published in 2016 (Xu et al., 2016b). It contains 10,000 video clips and 200,000 captions. Each video clip pairs with 20 captions. The MSR-VTT v2 dataset was proposed in the second Video Captioning Competition¹ using the MSR-VTT v1 dataset as the training and validation sets and additional 3000 video clips as the test set. However, the annotations of the test set are not open to the public.

In 2019, a new large-scale video description dataset, named VATEX was presented, which is multilingual, linguistically complex and diverse in terms of video and annotations. It contains over 41,000 videos, reused from Kinetics-600, with 10 English text sentences for each of them (Wang et al., 2019c).

2.2. Recent Advances in Video Captioning

Kinds of models or methods or algorithms have been proposed for video captioning. With semantic concepts detected from the video, the probability distribution of each tag is integrated into the parameters of a recurrent unit in SCN (Gan et al., 2017). Video captioning is improved by sharing knowledge with two related tasks on the encoder and the decoder of a sequence-to-sequence model (Pasunuru and Bansal, 2017a). Reinforced learning is enhanced for video captioning with the mixed-loss function and the CIDEr-entailment reward in CIDEnt-RL (Pasunuru and Bansal, 2017b). Multiple modalities are fused by hierarchical attention, which helps to improve the model performance, in HATT (Wu et al., 2018). The video feature produced by Efficient Convolutional Network is fed into a video captioning model, which boosts the quality of the generated caption, in the model named ECO (Zolfaghari et al., 2018). In the GRU-EVE, the Short Fourier Transform is applied to video features and high level semantics is derived from the object detector in order to generate captions rich in semantics (Wang et al., 2019a). A memory structure is used to capture the comprehensive visual information across the whole training set for a word in the MARN (Pei et al., 2019). The encoder employs a sibling (dual-branch) architecture to encode video clips in the SibNet (Liu et al., 2018). HACA fuses both global and local temporal dynamics existing in a video clip and generates an accurate description with knowledge from different modalities (Wang et al., 2018). Different expert modules are trained to provide knowledge for describing out-of-domain video clips in the TAMoE (Wang et al., 2019d). The model called SAM-SS is trained under the self-teaching manner to reduce the gap between the training and the test phase with meaningful semantic features (Chen et al., 2020b). Different types of representations are encoded and fused by the cross-gating block and captions are generated with Part-of-Speech information in the POS RL (Wang et al., 2019b). In the VNS-GRU, "absolute equalitarianism" in the training process is alleviated by professional learning while a comprehensive selection method is used to choose the best checkpoint for the final test (Chen et al., 2020a). A new paradigm, named Open-book Video Captioning (Zhang et al., 2021), is adopted to generate natural language under the prompts of video-content-relevant sentences, unlimited to the video itself.

3. Analysis and Cleaning of the MSR-VTT dataset

Since MSR-VTT v2 uses MSR-VTT v1 for training and validation, and the annotations of the test set of MSR-VTT v2 are not open to the public, we performed analysis on MSR-VTT v1.

The MSR-VTT v1 dataset contains 10,000 video clips. Its training set has 6,513 video clips, the validation set has 497 video clips and the test set has 2,990 video clips. All clips are categorized into 20 classes with diverse contents and sceneries. A total of 0.2 million human annotations were collected to describe those video clips. The training/validation/test sets have 130,260/9,940/59,800 annotations, respectively. The vocabulary sizes of the training/validation/test set are 23,666/5,993/16,001, respectively.

3.1. Special Characters

There are 60 different characters in the dataset, including 0-9, a-z and 24 special characters in Table 1 (space is neglected). Generally speaking, those special characters are not used to train a model. We are intended to remove special characters while preserve information integrity in annotations.

We processed those special characters as follow:

¹Competition Website: http://ms-multimedia-challenge.com/ 2017/challenge



Video id: video9852, sentence id: 187440 Caption: in a restarunt all cups and some else vessels are felldown from the desk and brokens

Figure 2. Three examples in the MSR-VTT dataset. The words in blue and red denote grammatical mistakes and spelling mistakes, respectively

- 1. Some special characters were removed from the sentences, include "#", "*", "+", ".", ":", "=", ">", "[", "]", "(", ")", "\", where "[", "]", "(" and ")" were removed only when they were not in pairs.
- 2. The contents between bracket pairs "()" and "[]" were removed.
- 3. Special characters "-", "|", "'", "@", "_", "'", "/" were replaced with spaces.
- 4. Characters from another language were replaced by the most similar English characters. For example, "é" was replaced by "e" in "érror" and "B" by "b" in "Beautiful".
- 5. "&" between two different words was substituted by "and".

In total, 7,248 out of 200,000 sentences and 4,190 out of 10,000 video clips were corrected (Table 3).

Table 1. S	Special ch	aracters ii	n the	MSR-V	TT	dataset

#	\$	%	&	()
*	+	-		_	:
=	>	@	[/]
/	٢	I	é	В	,

3.2. Spelling Mistakes

Massive spelling mistakes were found in the annotations during manual check. Tokenization is a process of demarcating a string of an input sentence into a list of words. After tokenization on each of the sentences, we used a popular spelling check software Hunspell² to check spelling errors.

Before Hunspell was used to do spelling checks, 784 new words were added to its vocabulary. These words were chosen manually by four criteria:

- 1. word abbreviations that are popular, eg. F1, WWF, RPG;
- specific terms that are widely used, eg. Minecraft, Spongebob, Legos;
- 3. new words that are popular on the Internet, eg. gameplay, spiderman, talkshow;
- 4. names of persons, eg. Mariah, Fallon, Avril.

After that, spelling mistakes were found in 19,038 annotations out of 200,000 annotations. 21,826 words might have spelling mistakes suggested by Hunspell. Those candidates were corrected in the following steps:

- Substituted British English spellings with the corresponding American English spellings. For instance, colour → color, travelling → traveling, programme → program, practising → practicing, theatre → theater. There were 61 such pairs.
- Split unusual words that were created by concatenating two different words, e.g. rockclimbing → rock climbing, blowdrying → blow drying, swordfighting → sword fighting, screencaster → screen caster, rollercoaster → roller coaster. In total, 34 distinct words were found.
- Corrected words that truly contain spelling mistakes, e.g., discusing → discussing, explaning → explaining, coversation → conversation, vedio → video, diffrent → different.

In total 35,668 words were substituted, split or corrected in these three steps for 27,954 sentences in 7,829 video clips as shown in Table 3.

3.3. Duplicate Annotations

Duplicate sentences were discovered in many annotations of video clips (Fig. 1). For each video clip, duplicates were removed. The similarity between two sentences was defined as follow

$$s_{a,b} = 0.5\left(\frac{\mu(\mathbf{a}, \mathbf{b})}{\iota(\mathbf{a})} + \frac{\mu(\mathbf{a}, \mathbf{b})}{\iota(\mathbf{b})}\right),\tag{1}$$

²Available at https://hunspell.github.io

where $\iota(\mathbf{x})$ denotes the word count in the sentence $\mathbf{x} = \{x_1, x_2, ...\}$ and $\mu(\mathbf{a}, \mathbf{b})$ denotes the word count of the longest common subsequence in **a** and **b**. $\mu(\mathbf{a}, \mathbf{b})$ is defined as follows,

$$\mu(\mathbf{a}, \mathbf{b}) = \max \left(\iota(\mathbf{c}) \right)$$

s.t. $\mathbf{c} \in \mathbf{a}, \mathbf{c} \in \mathbf{b},$ (2)

where $\mathbf{c} \in \mathbf{a}$ stands for that \mathbf{c} is a subsequence of \mathbf{a} . Word w_1 and word w_2 were regarded as the same if the Levenshtein distance (Levenshtein, 1966) between them was less than or equal to \bar{e} . Two sentences were regarded as duplicated if $s_{a,b} > \bar{s}$, where \bar{s} is the similarity threshold. With proper values of \bar{e} and \bar{s} , we could find duplicated sentences that had little difference. For example, considering the second pair of sentences in Table 2, the character "m" is missing in the word "woan" and the second sentence just has one more word "young" than the first sentence. These two sentences are almost the same in terms of meaning.

After duplicate removal, 183,856 video annotations remained in the dataset with 119,625 in the training set, 9,126 in the validation set and 55,105 in the test set with the hyperparameters $\hat{e} = 0$, $\hat{s} = 0.85$, tuned in Section 4. In another word, 17,733 sentences were removed in 7,129 video clips (Table 3). Each clip has 9 annotations at least, 20 at most and 18.4 on average.

3.4. Successive Sentences without Punctuations

In the task of video captioning, we expect each annotation contains one sentence. For many annotations in the dataset, each of them consists of multiple sentences. In Fig. 3, the first annotation can be split into three complete sentences: "A women in a dress talks about data scientist.", "She tells how they are problem solvers and well educated.", "She starts asking how you can stand out among other data scientist." It causes two potential problems. First, the models trained on such annotations may output grammatically problematic sentences because these annotations are syntactically incorrect. Second, such annotations in the test set are no longer reliable ground truth so that the metrics, computed with them, are not reliable, neither.

However, many annotations in the dataset consist of multiple sentences. To solve it, one needs to manually separate the annotations into several complete sentences and merge them into a single sentence. For the sake of efficiency, the annotations, which consist of several sentences, were only divided and merged for the test set. For the training and validation sets, the sentences longer than $l_a + 2\sigma$, where l_a and σ denote the average sentence length and its standard deviation, were truncated respectively. After the process on it, 5,543 sentences were corrected in 2,758 video clips (Table 3).

Table 4 contains some random samples from original captions and cleaned ones. As shown in it, some most obvious mistakes are corrected and some redundant words are deleted.

4. Experiments

Experiments were conducted on the original and cleaned MSR-VTT datasets with several existing video captioning models, SCN (Gan et al., 2017), ECO (Zolfaghari et al., 2018),



 A women in a dress talks about data scientist she tells how they are problem solvers and well educated she starts asking how you can stand out among other data scientist.



A video game is displayed on the screen and in this game a man riding a motorcycle hits a car then we see a webpage with cars with a man speaking as a voice over.

Figure 3. Redundancy samples in the MSR-VTT dataset. Caption 1 can be divided into three sentences. And Caption 2 can be divided into two or three sentences

SAM-SS (Chen et al., 2020b) and VNS-GRU (Chen et al., 2020a). They were trained for 30, 30, 50, 80 epochs, respectively. They were evaluated on the validation set at the end of each epoch. The first two models used the early stopping strategy with cross-entropy loss as the indicator. The last two models used the Comprehensive Selection Method to select a checkpoint for testing (Chen et al., 2020a). For the sake of fair comparison, the experiment settings were the same as the original papers. The two hyper-parameters \bar{e} and \bar{s} (see section 3.3) were set to 0 and 0.85 in our experiments, unless otherwise stated.

4.1. Evaluation Metrics

BLEU, CIDEr, METEOR and ROUGE-L were adopted as objective metrics for evaluating the results of the models. BLEU is a quick and easy-to-calculate metric, originally used for evaluating the performance of machine translation models (Papineni et al., 2002). CIDEr is a metric that captures human consensus (Vedantam et al., 2015). METEOR is a metric that involves precision, recall and order correlation, based on unigram matches (Banerjee and Lavie, 2005). ROUGE-L is a

Table 2. Examples of duplicates and its similarity value

Sentences	Similarity ¹
a woman is walking down the aisle in a wedding a woman is walking down the isle in a wedding dress	0.86, 0.96, 0.96
a man is talking to a woan a young man is talking to a woman	0.80, 0.94, 0.94
a woman is singing on a music video a young woman is singing in a music video	0.83, 0.94, 0.94

⁰Note: Each pair of sentences describe the same video clip.

¹Those values are calculated by each pair of sentences with $\bar{e} = 0, 1, 2$.

Table 3. Impact of each step in terms of sentences and videos

Step	$Sentence_c^1$	$Video_c^2$
Special Characters (Section 3.1)	7,248	4,190
Spelling Mistakes (Section 3.2)	27,954	7,829
Duplicate Annotations (Section 3.3)	17,733	7,129
Successive Sentences (Section 3.4)	5,543	2,758

¹The number of sentence that are corrected in a step

²The number of video that are corrected in a step

metric that determines the quality of a summary by finding the longest common subsequence (Lin, 2004). Besides these individual metrics, an overall score is presented to combine all of these metrics (Chen et al., 2020b):

$$O_i = (\frac{B4_i}{B4_b} + \frac{C_i}{C_b} + \frac{M_i}{M_b} + \frac{R_i}{R_b})/4,$$
 (3)

where the subscript i denotes the model i and the subscript b denotes the best score of the metric b over a group of models for comparison. B4, C, M, R and O denote BLEU-4, CIDEr, METEOR, ROUGE-L and the overall score (3), respectively.

4.2. Influence of Edit Distance Threshold and Similarity Threshold on Duplicates Removal

In the step of removing duplicated annotations, there are two hyper-parameters: the edit distance threshold \bar{e} and similarity threshold \bar{s} . The sensitivity of the hyper-parameters were investigated on the output of this step. As shown in Table 5, the threshold of edit distance \bar{e} was inversely proportionate to the remained sentence count. The performance of the model VNS-GRU was the best when $\bar{e} = 0$. As shown in Table 6, the threshold of similarity was proportionate to the remained sentence count. The performance of the model VNS-GRU was the best when $\bar{s} = 0.85$. Table 2 shows that with the method described in the Section 3.3, we can find similar sentences, in terms of semantics, with one or two words different.

4.3. Comparison between the Original/Cleaned MSR-VTT Datasets

In Table 7, a model name without any superscript indicates that the model was trained on the original training set and the metrics were calculated on the original test set. We had four observations. First, the models trained on the cleaned training set achieved higher scores of metrics than the models trained on the original training set, even though the metrics were calculated on the original test set. For instance, VNS-GRU¹ (Chen et al., 2020a) improves over VNS-GRU by 1.6% on BLEU-4, by 2.1% on CIDEr, by 0.9% on METEOR and by 1.1% on ROUGE-L. Second, the models trained on the cleaned training set and tested on the cleaned test set achieved higher scores of metrics than the models trained on the original training set and tested on the original test set. For instance, VNS-GRU² (Chen et al., 2020a) improves over VNS-GRU by 1.3% on BLEU-4, by 0.7% on METEOR and by 0.9% on ROUGE-L. Third, the scores of VNS-GRU² were slightly lower than the scores of VNS-GRU¹. We attributed this to the increase of annotation diversity in the cleaned test set. Fourth, the improvement in overall score (3) is comparable to or larger than the SOTA methods in recently years. The overall score of the model trained on the cleaned dataset is higher than the one trained on the original dataset by nearly 3.0%, 1.8%, 2.4%, 4.0% for VNS-GRU, SAM-SS, ECO, and SCN, respectively. For comparison, a new method presented in (Wang et al., 2018) called Hierarchically aligned cross-modal attention (HACA) framework improves the overall score of the previous state-of-the-art model CIDEnt-RL by 1.8% (the overall score is calculated according to (3)) based on Table 1 in (Wang et al., 2018). A new method Retrieve-Copy-Generate network presented in (Zhang et al., 2021) improves the overall score of the previous state-of-the-art model ORG-TRL by 0.75% according to Table 6 in (Zhang et al., 2021).

The scores of BLEU-4, CIDEr, METEOR and ROUGE-L of popular video captioning models, proposed in recent years, are plotted in Fig. 4. One of the earliest models on the MSR-VTT dataset, VideoLAB, from ACM Multimedia MSR-VTT Challenge 2016 (Xu et al., 2016a), was used as the baseline, and all other models were compared with it. Then the relative changes of other models in percentage can be inferred on the right vertical axes in Fig. 4. By training on the cleaned training set, one of the state-of-the-art models, VNS-GRU was improved from 15.9% to 19.9% on BLEU-4, from 20.2% to 24.7% on CIDEr, from 7.9% to 10.8% on METEOR, from 4.6% to 6.1% on ROUGE-L, compared with the results obtained by the same

Sen Id	Sentence
51307	Animated hedgehog complaining about being bored and a flying bug introduces sonic and the secret rings extreme party games
cleaned	Animated hedgehog complaining about being bored and a flying bug introduces sonic and the secret rings extreme party
83933	A man s hands are holding a red/orange screwdriver and he shows u how to lock and unlock a deadbolted door with a key and a screwdriver while explaining his actions
cleaned	a man s hands are holding a red orange screwdriver and he shows u how to lock and
188904	An advertisment to subscribe to weelious
cleaned	An advertisement to subscribe to rebellious
57346	A man is touching and talking about brake cables (and ziptying them/adding a pad) the clutch and a handle for what seems to be a motorcycle
cleaned	A man is touching and talking about brake cables the clutch and a handle for what seems to
130327	In a scene from a spanish-speaking film a man breaks through a wooden door and confronts several other men inside
cleaned	In a scene from a spanish speaking film a man breaks through a wooden door and confronts several
132787 cleaned	The girl is walked their warand and she is giving flying kissshe is weae the pink topnear the green grass land The girl is walked their war and and she is giving flying kiss she is wear the pink

¹Red color denotes an error, blue color denotes modifications.

Table 5. Influence of Edit Distance Threshold \bar{e} on the remaining annotation count and the performance of the model VNS-GRU

ē	SC ¹	B4	С	М	R	0
0	184,078	47.6	52.6	30.4	64.1	0.9988
1	183,856	47.2	52.2	30.2	64.1	0.9931
2	183,545	47.2	52.4	30.5	64.2	0.9969

⁰Note: $\bar{s} = 0.9$. All metric values are presented in percentage.

¹SC represents the number of remaining sentences in the dataset.

model trained on the original training set. From the figure, it is seen that the relative improvements brought by annotation cleaning were non-negligible.

4.4. Ablation Study

To analyze the utility of each step in data cleaning, we compared the performances of the model VNS-GRU (Chen et al., 2020a) on the original and cleaned test sets in Tables 8 and 9, trained on the training set cleaned by Step I (Section 3.1), Step II (Section 3.2), Step III (Section 3.3), Step IV (Section 3.4), accumulatively.

As shown in Tables 8 and 9, Step I brought improvements in all the metrics since it reduced the number of irregular words and phrases, which contain special characters. After Step II, the four metrics remained similar to those after Step I when measured on the original test set (Table 8), but the metrics were improved when measured on the cleaned test set (Table 9). After Step III, all metrics except METEOR increased in the both cases. The METEOR value slightly decreased when measured

Table 6. Influence of Similarity Threshold \bar{s} on the remaining annotation count and the performance of the model VNS-GRU

\overline{S}	SC^1	B4	С	М	R	0
0.75	175,539	46.8	53.6	30.4	64.0	0.9850
0.80	179,169	47.6	54.2	30.4	64.3	0.9933
0.85	182,264	47.4	55.0	30.7	64.2	0.9982
0.90	183,705	47.4	53.7	30.4	64.0	0.9890
0.95	185,219	47.5	55.0	30.5	64.4	0.9978
1.00	185,330	47.6	53.4	30.2	63.9	0.9867

⁰Note: $\bar{e} = 0$.

¹SC represents the number of remaining sentences in the dataset.

on the cleaned test set (Table 9). After the last step, almost all metrics were further improved, except BLEU-4. If we focus on the performance of the model measured on the cleaned test set (Table 9), we found that the overall score was improved after each step. These results suggest that all steps are necessary for cleaning the annotations.

5. Human Evaluation

It is well-known that the metrics including BLEU-4 (Papineni et al., 2002), CIDEr (Vedantam et al., 2015), METEOR (Banerjee and Lavie, 2005), ROUGE-L (Lin, 2004) do not fully reflect the quality of the video captioning results. We then conducted a human evaluation study. We recruited 17 people (11 male and 6 female, ages between 20 and 35) with normal or corrected-to-normal vision to do this experiment. The subjects were mainly from Tsinghua University, Beijing, China.

Table 7. Results on the original/cleaned MSR-VTT dataset Model B4 C M R O										
		_								
SCN (Gan et al., 2017)	42.1	48.3	28.7	61.6	0.9152					
SCN ¹	44.3	51.5	29.7	63.0	0.9550					
SCN ²	44.4	50.4	29.7	63.0	0.9506					
ECO (Zolfaghari et al., 2018)	43.0	49.8	28.9	62.1	0.9304					
ECO ¹	44.4	51.6	29.5	63.1	0.9548					
ECO ²	44.5	50.6	29.6	63.1	0.9516					
SAM-SS (Chen et al., 2020b)	43.8	51.4	28.9	62.4	0.9431					
SAM-SS ¹	44.9	52.3	29.5	63.2	0.9610					
SAM-SS ²	45.0	51.1	29.5	63.2	0.9561					
VNS-GRU (Chen et al., 2020a)	45.3	53.0	29.9	63.4	0.9704					
VNS-GRU ¹	46.9	55.1	30.8	64.5	1.0000					
VNS-GRU ²	46.6	52.2	30.6	64.3	0.9828					

¹The model was trained on the cleaned training set and the metrics were calculated on the original test set.

²The model was trained on the cleaned training set and the metrics were calculated on the cleaned test set.

Table 8. Results on the origin test set										
I ¹	II	III	IV	B4	С	М	R	0		
×	×	×	×	45.3	53.0	29.9	63.4	0.9678		
\checkmark	×	×	×	47.1	54.4	30.4	64.0	0.9901		
		×	×	47.3	53.9	30.2	64.1	0.9876		
			×	47.4	55.0	30.7	64.2	0.9975		
\checkmark			\checkmark	46.9	55.1	30.8	64.5	0.9974		

¹The model was trained on the training set with data cleaning steps I, II, III and IV taken one by one.

Table 9. Results on the cleaned test set. The model was trained on the training set with data cleaning steps I, II, III and IV taken one by one

Ι	Π	III	IV	B4	С	М	R	0
X	×	×	×	44.5	49.8	29.7	63.0	0.9598
\checkmark	×	×	×	46.9	50.9	30.2	63.8	0.9849
\checkmark	\checkmark	×	×	46.9	51.4	30.3	63.9	0.9885
\checkmark	\checkmark	\checkmark	×	47.6	51.7	30.2	64.1	0.9936
\checkmark	\checkmark	\checkmark	\checkmark	46.6	52.2	30.6	64.3	0.9947

All subjects had at least college level English. This study was approved by the Department of Psychology Ethics Committee, Tsinghua University, Beijing, China.

The subjects watched video clips from the MSR-VTT dataset and compared the results of VNS-GRU trained on the original and cleaned annotations of the dataset (Figure 5). The subjects were instructed to compare the results based on two criteria:

- relevance, the match between the contents of the video clip and the caption;
- 2. coherence, the language fluency and grammatical correctness in the caption.

For each video clip, there were three options: (A) Caption A is better; (B) Caption B is better; and (C) Indistinguishable. The two captions were generated by VNS-GRU or VNS-GRU*, which were trained on the original and cleaned annotations of the dataset, respectively. The subjects needed to choose one and only one of three options. A total of 30 video clips were randomly sampled from the test set and presented to all subjects in an fixed order. Every subject completed the experiment within half an hour.

We noted down the number of votes for VNS-GRU, VNS-GRU* and Indistinguishable for every subject and calculated the average over all subjects (Figure 6). On average, for 11.8 video clips the subjects voted for "VNS-GRU* is better" and for 10.1 video clips the subjects voted for "VNS-GRU is better". The one-sided student t-test indicated that VNS-GRU* performed better than VNS-GRU (p = 0.02, n = 17). On average, for 8.1 videos the subjects could not distinguish the quality of the results.

These results suggested that annotation cleaning could boost the quality of the generated captions by video captioning models from subjective evaluation of human. Note that the difference in human evaluation between the original dataset and cleaned dataset is significant, but not very large. It might be due to the fact that many of the human subjects are not native English speakers and they might have relatively insufficient ability to judge the difference in quality of the generated sentences.

6. Conclusion

The MSR-VTT dataset is a widely used dataset in the areas of video captioning and video retrieval. Thousands of problems were found in its annotations, and many of them were obvious mistakes. We inspected the influence of these problems on the results of video captioning models. By four steps of data cleaning, we removed or corrected sentences to resolve these problems, and compared the results of several popular video

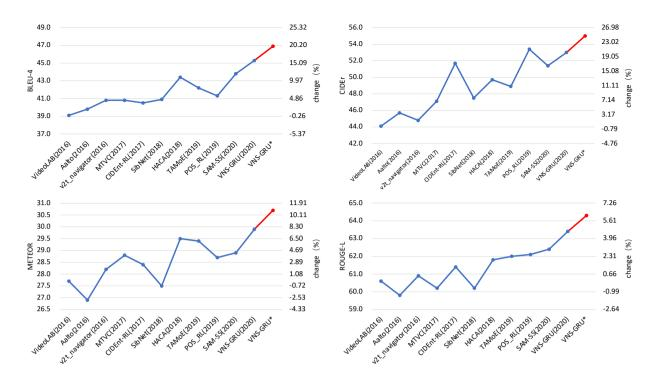


Figure 4. The performance of typical models on the MSR-VTT dataset during 2016 and 2020. The models include VideoLAB, Aalto, v2t_navigator, MTVC (Pasunuru and Bansal, 2017a), CIDEnt-RL (Pasunuru and Bansal, 2017b), SibNet (Liu et al., 2018), HACA (Wang et al., 2018), TAMOE (Wang et al., 2019d), SAM-SS (Chen et al., 2020b) and POS_RL (Wang et al., 2019b) and VNS-GRU (Chen et al., 2020a). The first three models are from ACM Multimedia MSR-VTT Challenge 2016 (Xu et al., 2016a). VideoLAB was used as the baseline (0% change).




Figure 5. An example question in the human evaluation experiment. Captions A and B were generated by VNS-GRU or VNS-GRU*

captioning models. The models trained on the cleaned dataset generated better captions than the models trained on the original dataset measured by both objective metrics and subjective evaluations. In particular, trained on the cleaned dataset, VNS-GRU achieved better results with improvement of at least 0.9% compared to the baseline. This cleaned dataset is recommended for developing new video captioning models in the future. And the proposed method can also be applied to other datasets, including NLP-only datasets, to help model training.

Acknowledgments

The authors would like to thank Han Liu and Huiran Yu for insightful discussions. This work was supported by the National Natural Science Foundation of China under Grant

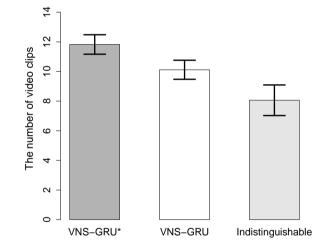


Figure 6. Human evaluation results. "VNS-GRU", "VNS-GRU" and "Indistinguishable" denote the numbers of videos which the subjects voted for "VNS-GRU" is better than VNS-GRU", "VNS-GRU is better than VNS-GRU" and "They are indistinguishable", respectively. Error bars are standard deviations. The p-value between "VNS-GRU" and "VNS-GRU" is 0.02

62061136001, Grant U19B2034 and Grant 61620106010, and by the deutsche Forschungsgemeinschaft (DFG, German Research Foundation) – TRR 169/A6.

References

Anderson, P., He, X., Buehler, C., Teney, D., Johnson, M., Gould, S., Zhang, L., 2018. Bottom-up and top-down attention for image captioning and visual question answering, in: Proceedings of the IEEE conference on computer vision and pattern recognition, CVPR, pp. 6077–6086.

- Banerjee, S., Lavie, A., 2005. METEOR: An automatic metric for MT evaluation with improved correlation with human judgments, in: Proceedings of the ACL Workshop on Intrinsic and Extrinsic Evaluation Measures for Machine Translation and/or Summarization, pp. 65–72.
- Chen, H., Li, J., Hu, X., 2020a. Delving deeper into the decoder for video captioning, in: ECAI 2020 - 24th European Conference on Artificial Intelligence, pp. 1079–1086.
- Chen, H., Lin, K., Maye, A., Li, J., Hu, X., 2020b. A semantics-assisted video captioning model trained with scheduled sampling. Frontiers in Robotics and AI 7, 129.
- Cho, K., van Merriënboer, B., Gulcehre, C., Bahdanau, D., Bougares, F., Schwenk, H., Bengio, Y., 2014. Learning phrase representations using rnn encoder–decoder for statistical machine translation, in: Proceedings of the 2014 Conference on Empirical Methods in Natural Language Processing, EMNLP, pp. 1724–1734.
- Gan, Z., Gan, C., He, X., Pu, Y., Tran, K., Gao, J., Carin, L., Deng, L., 2017. Semantic compositional networks for visual captioning, in: Proceedings of the IEEE conference on computer vision and pattern recognition, CVPR, pp. 5630–5639.
- Guadarrama, S., Krishnamoorthy, N., Malkarnenkar, G., Venugopalan, S., Mooney, R., Darrell, T., Saenko, K., 2013. Youtube2text: Recognizing and describing arbitrary activities using semantic hierarchies and zero-shot recognition, in: Proceedings of the IEEE international conference on computer vision, ICCV, pp. 2712–2719.
- Levenshtein, V.I., 1966. Binary codes capable of correcting deletions, insertions, and reversals, in: Soviet physics doklady, pp. 707–710.
- Lin, C.Y., 2004. ROUGE: A package for automatic evaluation of summaries, in: Text Summarization Branches Out, pp. 74–81.
- Liu, S., Ren, Z., Yuan, J., 2018. Sibnet: Sibling convolutional encoder for video captioning, in: Proceedings of the 26th ACM International Conference on Multimedia, p. 1425–1434.
- Papineni, K., Roukos, S., Ward, T., Zhu, W.J., 2002. BLEU: a method for automatic evaluation of machine translation, in: Proceedings of the 40th Annual Meeting of the Association for Computational Linguistics, ACL, pp. 311–318.
- Pasunuru, R., Bansal, M., 2017a. Multi-task video captioning with video and entailment generation, in: Barzilay, R., Kan, M. (Eds.), Proceedings of the 55th Annual Meeting of the Association for Computational Linguistics, ACL, pp. 1273–1283.
- Pasunuru, R., Bansal, M., 2017b. Reinforced video captioning with entailment rewards, in: Proceedings of the 2017 Conference on Empirical Methods in Natural Language Processing, EMNLP, pp. 979–985.
- Pei, W., Zhang, J., Wang, X., Ke, L., Shen, X., Tai, Y.W., 2019. Memoryattended recurrent network for video captioning, in: Proceedings of the IEEE Conference on Computer Vision and Pattern Recognition, CVPR, pp. 8347–8356.
- Rennie, S.J., Marcheret, E., Mroueh, Y., Ross, J., Goel, V., 2017. Self-critical sequence training for image captioning, in: Proceedings of the IEEE Conference on Computer Vision and Pattern Recognition, CVPR, pp. 7008–7024.
- Vedantam, R., Zitnick, C.L., Parikh, D., 2015. Cider: Consensus-based image description evaluation, in: IEEE Conference on Computer Vision and Pattern Recognition, CVPR, pp. 4566–4575.
- Wang, B., Ma, L., Zhang, W., Jiang, W., Wang, J., Liu, W., 2019a. Controllable video captioning with pos sequence guidance based on gated fusion network, in: Proceedings of the IEEE/CVF International Conference on Computer Vision, ICCV, pp. 2641–2650.
- Wang, B., Ma, L., Zhang, W., Jiang, W., Wang, J., Liu, W., 2019b. Controllable video captioning with pos sequence guidance based on gated fusion network, in: Proceedings of the IEEE/CVF International Conference on Computer Vision, ICCV, pp. 2641–2650.
- Wang, X., Wang, Y., Wang, W.Y., 2018. Watch, listen, and describe: Globally and locally aligned cross-modal attentions for video captioning, in: Proceedings of the 2018 Conference of the North American Chapter of the Association for Computational Linguistics: Human Language Technologies, pp. 795–801.
- Wang, X., Wu, J., Chen, J., Li, L., Wang, Y.F., Wang, W.Y., 2019c. Vatex: A large-scale, high-quality multilingual dataset for video-and-language research, in: 2019 IEEE/CVF International Conference on Computer Vision (ICCV), pp. 4580–4590. doi:10.1109/ICCV.2019.00468.
- Wang, X., Wu, J., Zhang, D., Su, Y., Wang, W.Y., 2019d. Learning to compose

topic-aware mixture of experts for zero-shot video captioning, in: Proceedings of the AAAI Conference on Artificial Intelligence, pp. 8965–8972.

- Wu, C., Wei, Y., Chu, X., Sun, W., Su, F., Wang, L., 2018. Hierarchical attention-based multimodal fusion for video captioning. Neurocomputing 315, 362–370.
- Xu, J., Mei, T., Yao, T., Rui, Y., 2016a. The 1st video to language challenge. URL: http://ms-multimedia-challenge.com/2016/challenge.
- Xu, J., Mei, T., Yao, T., Rui, Y., 2016b. MSR-VTT: A large video description dataset for bridging video and language, in: Proceedings of the IEEE conference on computer vision and pattern recognition, CVPR, pp. 5288–5296.
- Yu, N., Hu, X., Song, B., Yang, J., Zhang, J., 2018. Topic-oriented image captioning based on order-embedding. IEEE Transactions on Image Processing PP, 1–1.
- Zhang, Z., Qi, Z., Yuan, C., Shan, Y., Li, B., Deng, Y., Hu, W., 2021. Openbook video captioning with retrieve-copy-generate network, in: Proceedings of the IEEE/CVF Conference on Computer Vision and Pattern Recognition, pp. 9837–9846.
- Zolfaghari, M., Singh, K., Brox, T., 2018. ECO: efficient convolutional network for online video understanding, in: Proceedings of the European conference on computer vision ECCV, pp. 713–730.