arXiv:2102.06210v2 [cond-mat.mes-hall] 14 Jul 2021

N-band Hopf insulator

Bastien Lapierre, Titus Neupert, and Luka Trifunovic¹

¹Department of Physics, University of Zurich, Winterthurerstrasse 190, 8057 Zurich, Switzerland

(Dated: July 15, 2021)

We study the generalization of the three-dimensional two-band Hopf insulator to the case of many bands, where all the bands are separated from each other by band gaps. The obtained \mathbb{Z} classification of such a *N*-band Hopf insulator is related to the quantized isotropic magnetoelectric coefficient of its bulk. The boundary of a *N*-band Hopf insulator can be fully gapped, and we find that there is no unique way of dividing a finite system into bulk and boundary. Despite this non-uniqueness, we find that the magnetoelectric coefficient of the bulk and the anomalous Hall conductivity of the boundary are quantized to the same integer value. We propose an experiment where the quantized boundary effect can be measured in a non-equilibrium state.

I. INTRODUCTION

Topological materials exhibit robust boundary effects that promise many applications. For example, more energy-efficient microelectronics can be designed by making use of backscattering-free edge modes, i.e., chiral (helical) modes appearing in the quantum (spin) Hall systems, and similarly, the surface states of threedimensional \mathbb{Z}_2 topological insulators can serve as a good catalyst.¹ Another promising application is a faulttolerant quantum computing based on Majorana zeroenergy states appearing at the ends of certain topological superconductors.²

All above mentioned topological phases of matter can be realized as band insulators or superconductors. Their topological classification goes under the name of tenfoldway (or K-theoretic) classification. The mathematical rules of the tenfold-way classification state that two given band structures are topologically equivalent if and only if they can be continuously deformed into each other without closing the band gap or violating symmetry constraints. The band structures with different number of bands can be topologically equivalent too: the tenfoldway classification allows the addition of "trivial" bands both above and below the band gap.

Initially, the symmetry constraints considered included time-reversal, particle-hole and sublattice (chiral) symmetries which led to an elegant classification result containing ten entries with a periodic structure.^{3,4} Recently, crystalline symmetries have been included to extend the tenfold-way classification which now contains many thousands entries.^{5–18} The extended tenfold-way classification is listed in catalogues^{10,17} that helped discovery of many topological material candidates. A novel robust effect of some of these topological crystalline phases are so-called higher-order boundary states: chiral (helical) modes can appear not only on the boundary of a two-dimensional systems but also on the hinges of three-dimensional systems. Similarly, Majorana zero-energy states can appear as corner states of either two- or three-dimensional systems. These robust boundary effects are guaranteed by the bulk-boundary correspondence^{4,8,18} that holds for the tenfold-way topological classification.

While the quest for new topological materials is still an ongoing effort, some more recent theoretical efforts are concerned with the following question: in which way does a modification of the tenfold-way classification rules alter the established classification results? Such "beyond tenfold-way" classification schemes include delicate and fragile (i.e., unstable¹⁹) topological classifications. For delicate classification (Fig. 1b), both the number of conduction and valence bands is fixed. The most well studied representative of delicate topological insulator is twoband Hopf insulator.^{20,21} Recently, many fragile topological insulators^{21,22} were accidentally discovered while comparing the classification results of "Topological quantum chemistry"¹⁰ and that of "Symmetry-based indicators".²³ "Fragile" topological equivalence allows for the addition of trivial conduction bands while the number of valence bands is fixed. In other words, the fragile classification rules are halfway between that of tenfold-way (i.e., stable) and delicate topological classification. Yet another possibility of going beyond the tenfold-way is to introduce additional constraints on the band structure. For example, the boundary-obstructed classification 24,25 requires that the so-called Wannier gap^{26} is maintained. We note that so far, the efforts were mainly focused on obtaining such modified classifications. Despite efforts^{27,28} to formulate a bulk-boundary correspondence. it is still unclear if any (possibly subtle) quantized boundary effect can be used to uniquely identify any of the "beyond tenfold-way" phases.

In this work we focus our attention on delicate topological phases. The constraint that the number of bands needs to be fixed hinders direct application to crystalline materials. For example, the Hopf insulator has exactly one conduction and one valence band, whereas crystals have typically many bands. Although the Hopf insulator can be turned into a stable topological phase through additional symmetry constraints²⁹, here we take a different route and relax the requirements of the delicate topological classification to allow for a trivial band to be added if separated by the gaps from all the other bands, see Fig. 1d. The idea of multi-gap classification is not a new one. The stable multi-gap classification was used to classify Floquet insulators,³⁰ whereas the delicate multi-

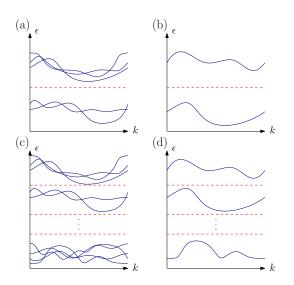


FIG. 1. The band structure of a band insulator, where the existence of a single band gap is guaranteed (a). The same as in the panel (a) for the case of two bands (b). The band insulator can have N-1 band gaps that divide the bands into N disjoint sets (c). The same as in the panel (c) for the case when each of N sets contains exactly one band (d).

gap classification, with exception of the one-dimensional systems described by real Hamiltonians,^{31–33} has been largely unexplored.

We consider three-dimensional systems with no additional symmetry constraints, and find that delicate multigap topological classification is the same as the classification of the Hopf insulator. The obtained phases are dubbed N-band Hopf insulators. Unlike the tenfold-way topological insulators, the boundary of the N-band Hopf insulator can be fully gapped and there is no unique way of defining the boundary subsystem, see Sec. IV. Remarkably, despite this non-uniqueness, we are able to formulate the bulk-boundary correspondence for the N-band Hopf insulator: a finite sample of the N-band Hopf insulator can be seen as the bulk, with the isotropic orbital magnetolectric polarizability coefficient (of all the bulk bands)³⁴ taking an integer value, wrapped in a Chern insulator sheet with the total Chern number of all the boundary bands equal to minus the same integer, see Fig. 2. Recently, Alexandradinata, Nelson, and Soluyanov²⁸ formulated the bulk-boundary correspondence for N = 2 Hopf insulator, albeit for a subset of boundary conditions that leave the boundary gapped. In this work we show that such bulk-boundary correspondence is a physical one: the quantized boundary effect can be measured in certain non-equilibrium states. Specifically, a finite sample fully filled with electrons does not exhibit any quantized effect, the quantized response is obtained only by driving the system into a nonequilibrium state where the region close to the boundary (bulk) is fully filled with electrons while the bulk (boundary) is unoccupied.

The results of topological classifications apply equally

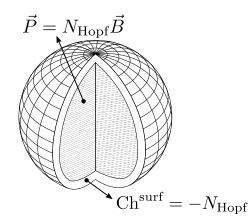


FIG. 2. A finite N-band Hopf insulator has the bulk with the total (all the bulk bands combined) isotropic magnetoelectric polarizability coefficient equal to N_{Hopf} (where e = h = 1) with the gapped boundary that has Hall conductivity equal to $-N_{\text{Hopf}}$. The division between the bulk and the boundary is achieved by representing the bulk by set of exponentially localized Wannier functions.

well to periodically and adiabatically driven crystals. In fact, there is a well known one-to-one correspondence between a two-dimensional Quantum Hall system and a one-dimensional Thouless pump.³⁵ The quantized Hall conductance translates into quantized charge pumped during one period of the adiabatic drive. Analogously, there is one-to-one correspondence between a three-dimensional N-band topological insulator and certain two-dimensional adiabatic pumps: the quantized magnetoelectric polarizability coefficient of the threedimensional bulk translates into the quantized orbital magnetization of the two-dimensional bulk of the pump, while the surface Chern number translates into the edge Thouless pump. We explicitly construct one such twodimensional N-band Hopf pump which happens to also represents an anomalous Floquet insulator (AFI).³⁶ Unlike Floquet insulators, where the condition of the gap in the quasienergy spectrum is difficult to verify experimentally, the requirements of N-band Hopf insulators are experimentally accessible.

The remaining of the article is organized as follows. In Sec. II we review the definition and the classification of Hopf insulators. Sec. III considers N-band Hopf insulators and derives their classification and topological invariant. The bulk-boundary correspondence for N-band Hopf insulators is formulated in Sec. IV. In Sec. V, we consider a two-dimensional N-band Hopf pump and discuss its orbital magnetization. Examples of both threedimensional Hopf insulator and two-dimensional N-band Hopf pump with N = 2 and N = 3 can be found in Sec. VI. We conclude in Sec. VII.

II. HOPF INSULATOR

Consider a three-dimensional, gapped 2-band Bloch Hamiltonian $h_{\vec{k}}$. Assuming that the two bands are "flat-tened" such that the Bloch eigenvalues become ± 1 , we write

$$h_{\vec{k}} = U_{\vec{k}} \sigma_3 U_{\vec{k}}^{\dagger}, \tag{1}$$

where σ_3 is Pauli matrix and $U_{\vec{k}} \in SU(2)$. At each \vec{k} -point in the Brillouin zone (BZ), $h_{\vec{k}}$ can be seen as an element of the quotient group SU(2)/U(1), where $U(1) \in$ SU(2) describes gauge transformation that changes the relative phase between the two Bloch eigenvectors. The group SU(2)/U(1) is isomorphic to 2-sphere S^2 , hence $h_{\vec{k}}$ is seen as a map from BZ (3-torus $T^3)$ to $S^2~h_{\vec{k}}$: $T^3 \to S^2$. This map is defined by the representation of the Bloch state $|u_{\vec{k}1}\rangle$ on the Bloch sphere. It follows that the classification of three-dimensional 2-band Bloch Hamiltonians is given by homotopy classification of the maps $h_{\vec{k}}: T^3 \to S^2$. The complete classification of such maps was first obtained by Pointryagyn³⁷. There are three weak topological invariants³⁸ classifying the maps from $T^2 \to S^2$ with $T^2 \subset T^3$ —these invariants are Chern numbers in (k_x, k_y) -, (k_y, k_z) - and (k_x, k_z) -manifolds. If any of the weak invariants is non-zero, the homotopy classification of $h_{\vec{k}}$ does not have a group structure. In this article we assume that the weak invariants vanish, in which case the \mathbb{Z} classification is obtained, given by the Hopf invariant $N_{\text{Hopf}} = 2P_3^1$, with P_3^1 Abelian the third Chern-Simons form (Abelian axion coupling)

$$P_3^n = \int_{\mathrm{BZ}} \frac{d^3k}{8\pi^2} \vec{A}_n \cdot \vec{\nabla} \times \vec{A}_n, \qquad (2)$$

with $\vec{A}_n = i \langle u_{\vec{k}n} | \vec{\nabla}_{\vec{k}} | u_{\vec{k}n} \rangle$.

We now proceed with an alternative derivation of the above results. Vanishing of the weak invariants implies the homotopy classification of maps $T^3 \to S^2$ is given by the homotopy group $\pi_3(S^2)$ that classifies maps $S^3 \to S^2$. Instead of calculating $\pi_3(SU(2)/U(1)) = \pi_3(S^2)$, we calculate the relative homotopy group $\pi_3(SU(2),U(1))$ which is isomorphic to $\pi_3(SU(2)/U(1))$. The relative homotopy group $\pi_3(SU(2),U(1))$ which is isomorphic to $\pi_3(SU(2)/U(1))$. The relative homotopy group $\pi_3(SU(2),U(1))$ classifies the maps from the 3-disc D^3 to the group SU(2) with the constraint that the disc's boundary is mapped to the subgroup U(1), $\partial D^3 \to U(1)$. The topological invariants for the group $\pi_3(SU(2),U(1))$ can be obtained from the knowledge of homotopy groups for SU(2) and U(1) with help of the following exact sequence^{5,7,39}

$$\pi_3(U(1)) \xrightarrow{i_3} \pi_3(SU(2)) \xrightarrow{i} \pi_3(SU(2), U(1))$$
(3)
$$\xrightarrow{\partial} \pi_2(U(1)) \xrightarrow{i_2} \pi_2(SU(2)).$$

The exactness of the above sequence means that the image of each homomorphism is equal to the kernel of the subsequent homomorphism. The homomorphisms i_3 and i_2 are induced by the inclusion $U(1) \to SU(2)$, the homomorphism *i* identifies the maps from $S^3 \to SU(2)$ as maps $D^3 \to SU(2)$ where the boundary ∂D^3 is mapped to the identity element of the group SU(2). Lastly, the boundary homomorphism ∂ restricts the map $D^3 \to SU(2)$ to its boundary map $\partial D^3 = S^2 \to U(1)$ which is classified by the group $\pi_2(U(1))$. In this particular case the groups $\pi_3(U(1))$ and $\pi_2(U(1))$ are trivial, hence the exactness of the sequence (3) implies

$$\pi_3(SU(2), U(1)) = \pi_3(SU(2)) = \mathbb{Z}.$$
(4)

The topological invariant for the homotopy group $\pi_3(SU(2))$ is the third winding number $W_3[U_{\vec{k}}], U_{\vec{k}} \in SU(2)$

$$W_{3}[U_{\vec{k}}] = \int_{\mathrm{BZ}} \frac{d^{3}k}{8\pi^{2}} \mathrm{Tr} \left(U_{\vec{k}}^{\dagger} \partial_{k_{x}} U_{\vec{k}} [U_{\vec{k}}^{\dagger} \partial_{k_{y}} U_{\vec{k}}, U_{\vec{k}}^{\dagger} \partial_{k_{z}} U_{\vec{k}}]_{-} \right),$$

$$\tag{5}$$

where $[A, B]_{-}$ denotes the commutator. Finally, the isomorphism between the groups $\pi_3(SU(2), U(1))$ and $\pi_3(SU(2)/U(1))$ implies that there is a relation between the winding number (5) and the Hopf invariant (2). Indeed, the following relation holds

$$N_{\text{Hopf}} = W_3[U_{\vec{k}}] = P_3^1 + P_3^2 = 2P_3^1 = N_{\text{Hopf}}, \quad (6)$$

where $|u_{\vec{k}1}\rangle$ and $|u_{\vec{k}2}\rangle$ are two Bloch eigenvectors that define $P_3^{1,2}$ via Eq. (2), and $U_{\vec{k}}: T^3 \to SU(2)$ is defined in Eq. (1). The relation (6) was proved in Ref. 40, we review its derivation in Appendix B.

III. N-BAND HOPF INSULATORS

The gap of a band insulator divides the Hilbert space into two mutually orthogonal subspaces, with the projector $\mathcal{P}_{\vec{k}} (\mathcal{Q}_{\vec{k}} \equiv 1 - \mathcal{P}_{\vec{k}})$ defined by occupied (empty) Bloch eigenvectors; see Fig. 1a. The topological classification of band insulators is obtained by classifying the subspace $\mathcal{P}_{\vec{k}}$, or equivalently $\mathcal{Q}_{\vec{k}}$. Within the K-theory classification, the ranks of these two projectors, $\mathcal{P}_{\vec{k}}$ and $\mathcal{Q}_{\vec{k}}$, can be varied by an addition of topological classification²² allows the ranks of $\mathcal{Q}_{\vec{k}}$ to be varied while the rank of the projector $\mathcal{P}_{\vec{k}}$ is fixed. If the ranks of both $\mathcal{P}_{\vec{k}}$ and $\mathcal{Q}_{\vec{k}}$ are required to take some fixed values, as is the case for the N = 2 band Hopf insulator in Fig. 1b, one then talks about delicate topological classification.

In this work we modify the classification rules by requiring not one but N-1 band gaps are to be maintained, see Fig. 1. Such a band structure defines N projectors $\mathcal{P}_{\vec{k}n}$, $n = 1, \ldots, N$, which are projectors onto the subspaces spanned by the Bloch eigenvectors with the eigenvalues laying between two neighbouring band gaps.

As in the case of a single band-gap classification, for the (N-1) band-gap classification one can apply various classification rules. The K-theoretic version of the classification, see Fig. 1c, allows the rank of all projectors $\mathcal{P}_{\vec{k}n}$ to be varied by the addition of trivial bands such classification is directly related to a single band-gap classification, see Ref. 30. On the other hand,⁴¹ if the rank of all the projectors $\mathcal{P}_{\vec{k}n}$ is fixed, we refer to this classification as delicate multi-gap classification. In contrast to K-theoretic classification, the delicate multi-gap classification is not always related to delicate single-gap classification^{32,42}.

Below we show that the delicate (N-1)-gap classification of the three-dimensional Bloch Hamiltonians (with vanishing Chern numbers) is \mathbb{Z} for $N \geq 2$ if rank $\mathcal{P}_{\vec{k}n} = 1$ for $n = 1, \ldots, N$. Since the non-trivial topological insulators for N = 2 are called Hopf insulators,²⁰ we call the non-trivial insulators for N > 2 N-band Hopf insulators.

The complete classification of N-band Hopf insulators goes along the lines of N = 2 classification of Sec. II. Given N-band Bloch Hamiltonian $h_{\vec{k}}$ is flattened such that its eigenvalues are distinct integers [1, N], the diagonalized Hamiltonian is written as

$$h_{\vec{k}} = U_{\vec{k}} \operatorname{diag}(1, \dots, N) U_{\vec{k}}^{\dagger}, \tag{7}$$

where $U_{\vec{k}} \in SU(N)$ is continuous on the BZ. At each \vec{k} -point in the BZ, $h_{\vec{k}}$ is seen as an element of the group $SU(N)/U(1)^{N-1}$, where the subgroup $U(1)^{N-1} \in SU(N)$ is generated by U(1) gauge transformations of individual bands. Under the assumption of vanishing weak topological invariants, that are defined for each $\mathcal{P}_{\vec{k}n}$, the BZ can be regarded as 3-sphere S^3 . In other words, the strong classification of N-band Hopf insulators is given by the homotopy group $\pi_3(SU(N)/U(1)^{N-1})$. We proceed with help of the following isomorphism⁴³

$$\pi_3(SU(N)/U(1)^{N-1}) = \pi_3(SU(N), U(1)^{N-1}),$$
 (8)

where $\pi_3(X, A)$ for $A \subseteq X$ denotes the relative homotopy group introduced in the previous Section. The exact sequence, analogous to the one in Eq. (3), reads

$$\pi_3(U(1)^{N-1}) \xrightarrow{i_3} \pi_3(SU(N)) \xrightarrow{i} \pi_3(SU(N), U(1)^{N-1})$$
$$\xrightarrow{\partial} \pi_2(U(1)^{N-1}) \xrightarrow{i_2} \pi_2(SU(N)), \tag{9}$$

implying that $\pi_3(SU(N), U(1)^{N-1}) = \pi_3(SU(N))$ because the homotopy groups $\pi_3(U(1)^{N-1})$ and $\pi_2(U(1)^{N-1})$ are trivial. The topological invariant, a member of the group $\pi_3(SU(N)) = \mathbb{Z}$, is the third winding number, which provides the complete classification of N-band Hopf insulators. As we show in the Appendix C, the classification approach used above can be also applied to the case of real one-dimensional N-band systems which were shown to have non-Abelian classification^{32,42}. The advantage of our classification approach is that it gives the complete set of topological invariants that were previously not known.

The above considerations give the topological invariant of the N-band Hopf insulator

$$N_{\text{Hopf}} = W_3[U_{\vec{k}}],\tag{10}$$

i.e., N_{Hopf} is the third winding number of the unitary $N \times N$ matrix $U_{\vec{k}} \in SU(N)$ in Eq. (7). Although $U_{\vec{k}}$ explicitly depends on the choice of U(1) gauge for each Bloch eigenvector, such gauge transformations cannot change the third winding number of $U_{\vec{k}}$. (This follows directly from the exact sequence (9), since $\operatorname{img} i_3$ is trivial.) The following relation holds

$$N_{\text{Hopf}} = P_3 \quad \in \mathbb{Z},\tag{11}$$

where P_3 is non-Abelian third Chern-Simons form

$$P_{3} = \int_{\mathrm{BZ}} \frac{d^{3}k}{8\pi^{2}} \mathrm{tr}\left(\vec{A}_{\vec{k}} \cdot \vec{\nabla} \times \vec{A}_{\vec{k}} + \frac{2i}{3}\vec{A}_{\vec{k}} \cdot \vec{A}_{\vec{k}} \times \vec{A}_{\vec{k}}\right),\tag{12}$$

with $(\vec{A}_{\vec{k}})_{nm} = i \langle u_{\vec{k}n} | \nabla_{\vec{k}} | u_{\vec{k}m} \rangle$. To prove the relation (11), we note that under a gauge transformation $U_{\vec{k}}$, the non-Abelian third Chern-Simons form transforms in the following way⁴⁴

$$P_3 \mapsto \tilde{P}_3 + W_3[U_{\vec{k}}]. \tag{13}$$

In the basis of orbitals of the unit cell $\{|1\rangle, ..., |N\rangle\}$, the non-Abelian third Chern-Simons form vanishes, $\tilde{P}_3 = 0$. If we apply a gauge transformation $U_{\vec{k}}$, the new basis corresponds to the Bloch eigenvectors $\{|u_{\vec{k}1}\rangle, ..., |u_{\vec{k}N}\rangle\}$. In this new basis, by the gauge transformation law (13), we have that the non-Abelian third Chern-Simons form satisfies $P_3 = W_3[U_{\vec{k}}]$, proving the relation (11) using Eq. (10).

The above topological invariant differs from the tenfold-way topological invariants, which vanish when summed over all the bands. Furthermore, for tenfold-way classification, the non-Abelian third Chern-Simons form (12) has an integer ambiguity which is removed by requiring N band gaps to stay open, or equivalently, requiring $|u_{\vec{k}n}\rangle$ to be continuous over the BZ for all n.

The obtained topological invariant (11) has a physical meaning of the isotropic magnetoelectric polarizability coefficient α of all the bulk bands combined.^{45,46} The magnetoelectric polarizability coefficient is a tensor quantity, which has two contributions:⁴⁶ a topological (isotropic) contribution is given by non-Abelian Chern-Simons form (12) which is equal to N_{Hopf} by virtue of Eq. (11), and a non-topological contribution which vanishes in the absence of unoccupied bands. Unlike the tenfold-way topological invariants which can be assigned to each band (or group of bands) separately, the above topological invariant can only be assigned to the whole band structure. Indeed, we can express the isotropic magnetoelectric polarizability coefficient α as

$$N_{\rm Hopf} = \alpha = \sum_{n=1}^{N} \alpha_n, \qquad (14)$$

where α_n is the isotropic component of the magnetoelectric polarizability tensor for the *n*th band. There are two contributions⁴⁶ to the magnetoelectric polarizability coefficient $\alpha_n = \alpha_n^{\text{top}} + \alpha_n^{\text{nontop}}$, where the topological piece α_n^{top} is expressed via the Abelian third Chern-Simons form (2) that involves only Bloch eigenvector of the *n*th band

$$\alpha_n^{\text{top}} = P_3^n, \tag{15}$$

while for the non-topological piece α_n^{nontop} , the knowledge of the whole band structure is required.⁴⁶ We note that, generally, a non-quantized value of $\sum_{n=1}^{N} \alpha_n^{\text{top}}$ $(\sum_{n=1}^{N} \alpha_n^{\text{nontop}})$ cannot change upon a deformation of the Hamiltonian that maintains all N-1 gaps.

IV. BULK-BOUNDARY CORRESPONDENCE

To formulate bulk-boundary correspondence for Nband Hopf insulator, we consider slab geometry with arbitrary termination along y-direction described by the $NN_y \times NN_y$ slab Hamiltonian $h_{k_xk_z}$. We assume that all weak topological invariants (Chern numbers) vanish, hence, there exist continuous bulk Bloch eigenfunctions $|\psi_{\vec{k}n}\rangle$, $n = 1, \ldots, N$, of the Hamiltonian $h_{k_xk_z}$. In other words, each bulk band can be separately "Wannierized": the many-body wavefunction of the fully occupied *n*th band can be obtained by occupying exponentially localized single-electron bulk Wannier functions (WFs) $|w_{\vec{R}n}\rangle$. The bulk WFs are obtained from continuous Bloch eigenfunctions

$$|w_{\vec{R}n}\rangle = \frac{1}{\sqrt{N_x N_y N_z}} \sum_{\vec{k}} e^{i\vec{k}\cdot\vec{R}} |\psi_{\vec{k}n}\rangle.$$
(16)

For a slab terminated in y-direction, we use hybrid bulk WFs

$$|w_{k_x R_y k_z n}\rangle = \frac{1}{\sqrt{N_x N_z}} \sum_{R_x, R_z} e^{-i(k_x R_x + k_z R_z)} |w_{\vec{R}n}\rangle.$$
(17)

The goal is to divide the slab into the three subsystems: the two surfaces and the bulk, the latter being defined by the choice of the bulk WFs, see Fig. 3. Using the above WFs we perform a Wannier cut⁴⁷ on all the bands⁴⁸ to obtain the projector $\mathcal{P}_{k_xk_z}^L$ onto the two surfaces by removing the hybrid bulk WFs from the middle of the slab

$$\mathcal{P}_{k_{x}k_{z}}^{L}(\vec{x}',\vec{x}) = \delta_{\vec{x}'\vec{x}} - \sum_{\substack{R_{y}=-L\\R_{y}=-L}}^{\substack{n=N\\R_{y}=-L}} w_{k_{x}R_{y}k_{z}n}(\vec{x}')^{*}w_{k_{x}R_{y}k_{z}n}(\vec{x}),$$
(18)

which, for large enough integers N_y , L with $N_y \gg (N_y - 2L)$ and $2L < N_y$, defines the projector onto the upper surface

$$\mathcal{P}_{k_x k_z}^{\text{surf}}(\vec{x}', \vec{x}) \equiv \mathcal{P}_{k_x k_z}^L(\vec{x}', \vec{x}) \theta(y) \theta(y'), \tag{19}$$

where $\vec{x} = (x, y, z)$ indexes the orbitals of the slab supercell, $\theta(y)$ is the Heaviside theta function, and we assume that the y = 0 plane passes through the middle of the slab. The integer L should be chosen as large as possible while requiring that in the region where the bulk WFs $|w_{k_x L k_z n}\rangle$ have support, the Hamiltonian $h_{k_x k_z}$ is bulklike. For the slab's width much larger than the WFs' size, the operator $\mathcal{P}_{k_x k_z}^{\text{surf}}$ is a projector. In fact, thanks to exponential localization of the bulk WFs, $(\mathcal{P}_{k_x k_z}^{\text{surf}})^2 - \mathcal{P}_{k_x k_z}^{\text{surf}}$ converges exponentially to 0 as the slab's width is increased. Hence, the first Chern number of $\mathcal{P}_{k_x k_z}^{\text{surf}}$, denoted by Ch^{surf}, reads

$$\mathrm{Ch}^{\mathrm{surf}} = i \int_{\mathrm{BZ}} \frac{dk_x dk_z}{2\pi} \mathrm{Tr} \left(\mathcal{P}_{k_x k_z}^{\mathrm{surf}} [\partial_{k_x} \mathcal{P}_{k_x k_z}^{\mathrm{surf}}, \partial_{k_z} \mathcal{P}_{k_x k_z}^{\mathrm{surf}}]_{-} \right).$$
(20)

The bulk-boundary correspondence states

$$Ch^{surf} = -N_{Hopf}.$$
 (21)

The above correspondence can be proved by noticing that Ch^{surf} cannot be changed by surface decorations since their first Chern number summed over all the bands vanishes. In the previous section we proved that N_{Hopf} is the unique bulk topological invariant of the N-band Hopf insulator, it follows that Ch^{surf} can be expressed in terms of N_{Hopf} . Hence, to prove the relation (21) it is sufficient to show that it holds for the generators of the N-band Hopf insulator, see Sec. VI. We note that compared to tenfold-way classification, where the topological classification group structure is given by the direct sum of two Hamiltonians, the group structure of the classification of the N-band Hopf insulator is obtained by concatenation of the BZs of the two band structures. Hence, whereas for tenfold-way topological phases there is a single generator for the classification group \mathbb{Z} , for the N-band Hopf insulator there is one generator for each N. Alternatively, the relation (21) follows from Eq. (11) and "Surface theorem for axion coupling" of Ref. 49. The correspondence (21), for N = 2, is a generalization of recently discussed bulkboundary correspondence for the Hopf insulator.^{28,50}

The above procedure divides a finite sample of the Nband Hopf insulator into bulk and surface subsystems. It is important to note that such division is not unique. Choosing different bulk WFs or different assignment of the bulk WFs to their home unit cell yields different bulk and surface subsystems.⁵¹ Despite this non-uniqueness, a finite sample of the N-band Hopf insulator can be seen to consist of the bulk, with isotropic magnetoelectric polarizability coefficient⁴⁶ being quantized to $\alpha = N_{\text{Hopf}}$, "wrapped" into a sheet of a Chern insulator with the total Chern number being equal to $-N_{\text{Hopf}}$, see Fig. 2. (To define the Chern number one considers torus geometry of the boundary.) Clearly, such a "wrapping paper" cannot exist as a standalone object since the total Chern number (of all the bands) of a two-dimensional system needs to vanish.

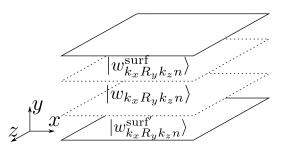


FIG. 3. The Hilbert space, spanned by the orbitals of the slab's supercell, is divided at each (k_x, k_z) -point into the three mutually orthogonal subspaces corresponding to the bulk and the two surfaces. The bulk hybrid WFs $|w_{k_x R_y k_z n}\rangle$ are continuous in the (k_x, k_z) -space. On the other hand, for a non-trivial N-band Hopf insulator, there is an obstruction in finding continuous surface WFs $|w_{k_x R_y k_z n}\rangle$.

Recently,⁵² the concept of multicellularity for band insulators was discussed. A band insulator is said to be multicellular if it can be Wannierized and if it is not possible to deform the band structure such that all the bulk WFs are localized within a single unit cell. The examples of multicellular band structures include the N = 2 Hopf insulator and certain insulators constrained by crystalline symmetries. The bulk-boundary correspondence (21) implies that the N-band Hopf insulator is a multicellular phase: if all the bulk WFs are to be localized within a single unit cell, the resulting projector onto the upper surface (19) would be (k_x, k_z) -independent and the surface Chern number (20) would vanish.

If a finite N-band Hopf insulator, fully filled with electrons, is placed into an external magnetic field, the bulk gets polarized due to the isotropic magnetoelectric effect, $\vec{P} = \alpha \vec{B} = N_{\text{Hopf}} \vec{B}$. This polarization does not result in an excess charge density at the boundary, because the excess charge is compensated by the surface Chern insulator, which is a direct consequence of the Streda formula⁵³ when applied to the surface subsystem. Hence, we see that the two quantized effects, one in the bulk and the other on the boundary, mutually cancel. It is easy to understand this cancellation by noticing that the manybody wavefunction of a fully occupied slab is independent of the Hamiltonian. Therefore, the fully occupied slab exhibits no magnetoelectric effect, implying that the bulk and the boundary magnetoelectric effects mutually cancel. In order to measure a quantized effect, one needs to drive the system into a non-equilibrium state where either the boundary or the bulk subsystem are fully filled with electrons, but not both.

V. ORBITAL MAGNETIZATION

Every three-dimensional Bloch Hamiltonian $h_{\vec{k}}$ of a band insulator defines a periodic adiabatic pump of a two-dimensional band structure, and vice versa. The substitution $k_z \rightarrow 2\pi t/T$ gives the Hamiltonian of the

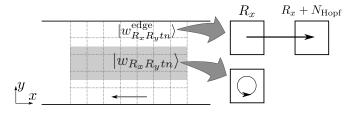


FIG. 4. The adiabatic process of a ribbon corresponding to N-band Hopf pump. The ribbon's supercell is divided into the three regions, where the middle (gray) region is spanned by the bulk WFs. Whereas the bulk WFs perform periodic motion, some WFs of the edge subsystems get shifted to the left or right.

two-dimensional adiabatic pump $h_{k_xk_yt}$ corresponding to the three-dimensional Hamiltonian $h_{\vec{k}}$. As we discuss below, this viewpoint sheds light on the link between the *N*-band Hopf insulators, introduced in this work, and the recently studied anomalous Floquet insulator;³⁶ see Appendix A for comparison between *N*-band Hopf pumps and Floquet insulators.

We start by applying the bulk-boundary correspondence (21) to the N-band Hopf pump $h_{k_xk_yt}$. Consider a ribbon $h_{k_xt}^{\text{ribb}}$ consisting of N_y unit cells in ydirection. Similar to Eq. (19), we divide the ribbonsupercell Hilbert space into the two edge and the bulk subspaces

$$\mathbb{1}_{NN_y \times NN_y} = \mathcal{P}_{k_x t}^{\text{edge}} + \mathcal{P}_{k_x t}^{\text{bulk}} + \mathcal{P}_{k_x t}^{\text{edge'}}, \qquad (22)$$

where the right-hand side is the sum of three mutually orthogonal projectors. Importantly, the $\mathcal{P}_{k_xt}^{\text{bulk}}$ projects onto the space spanned by the bulk hybrid WFs $|w_{k_xR_ytn}\rangle$ with $R_y \in [-L, L]$, and the spaces onto which $\mathcal{P}_{k_xt}^{\text{edge}}$ and $\mathcal{P}_{k_xt}^{\text{edge'}}$ project do not contain the orbitals from the middle of the ribbon. This way, at each (k_x, t) -point the ribbon is divided into the bulk and the two edge subsystems, see Fig. 4. The WFs in the bulk subsystem can be chosen to be periodic,

$$|w_{k_x R_y T n}\rangle = |w_{k_x R_y 0 n}\rangle,\tag{23}$$

i.e., the bulk WFs return to their initial state after one period. On the other hand, from the bulk-boundary correspondence (21), it follows that the upper edge $\mathcal{P}_{kxt}^{\mathrm{edge}}$ has non-zero Chern number equal to N_{Hopf} . As a consequence, the edge WF $|w_{kxR_y0m}^{\mathrm{edge}}\rangle$ is shifted to $|w_{kxR_y+N_{\mathrm{Hopf}};Tm}^{\mathrm{edge}}\rangle$ for some $m \in [1, N]$.⁵⁴ The edge subsystem acts as a Thouless pump even after considering all the bands—such a situation cannot occur for a standalone one-dimensional system.

Let us consider a fully occupied ribbon. From the relation (11) and the results of Ref. 55, we have that the bulk subsystem has (geometric) orbital magnetization equal to $eN_{\rm Hopf}/T$. To see this, we consider all contributions to orbital magnetization^{55,56}

$$\mathfrak{m} = \mathfrak{m}_{\text{pers}} + \mathfrak{m}^{\text{top}} + \mathfrak{m}^{\text{non-top}}, \qquad (24)$$

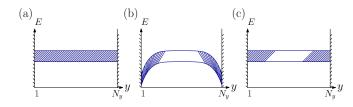


FIG. 5. (a) Energy bands of a ribbon, finite in *y*-direction, as a function of *y*-coordinate, where all the states are fully filled with electrons. (b) After applying a gate voltage an equilibrium state is reached where the electrons from the middle of the ribbon are empty (i.e., they move to the drain gate). (c) After switching-off the gate voltage, a non-equilibrium state is obtained with the states close to the edges filled.

where the last two terms are the topological and nontopological contribution to the geometric orbital magnetization, and the first term represents the contribution from persistent currents that may exist in the absence of adiabatic drive. Using the relation $\mathfrak{m}^{\text{top}}T = P_3$, we conclude that the topological contribution to orbital magnetization is quantized and equal to N_{Hopf}/T , see Eq. (11). On the other hand, $\mathfrak{m}^{\text{non-top}} = 0$ when all the bands are occupied. Finally, the contribution from persistent currents has to vanish for a fully filled system: such contribution is given by the change of the total energy $E_{\rm tot}$ of the system induced by external magnetic field B perpendicular to the system, $\mathfrak{m}_{\text{pers}} = -\frac{\partial E_{\text{tot}}}{\partial B}$. It follows that $\mathfrak{m}_{\text{pers}}$ vanishes because $E_{\text{tot}} = \text{Tr}(H_B) = \text{Tr}(H_{B=0})$, since the external magnetic field only enters in non-diagonal components (in the position basis) of the Hamiltonian. Therefore, we conclude that the orbital magnetization is quantized and given by the Hopf invariant. The orbital magnetization gives rise to an edge current that exactly cancels the current pumped by the edge subsystem. Hence, the bulk and the boundary anomalies mutually cancel similar to the three-dimensional case discussed at the end of the previous Section.

In order to observe the quantized orbital magnetization, we need to prepare the ribbon at time t = 0 such that only the regions close to the edges are fully filled with electrons. To achieve such an initial state, we start from the fully filled band structure illustrated Fig. 5(a), and apply a gate voltage, such that in equilibrium, the states in the middle of the ribbon are emptied, as illustrated in Fig. 5(b). After the gate voltage is switched-off. the desired initial non-equilibrium state is obtained, as shown on Fig. 5(c). Such an initial state will generally diffuse under the time evolution and eventually electrons leak into the bulk, in which case, as discussed above, no quantization of the orbital magnetization is expected.⁵⁷ Hence, the quantized (geometric) orbital magnetization can be measured in the transient state where the filled regions are separated by an empty bulk. The flat band limit, see Sec. VI, is a special case where the diffusion coefficient is fine-tuned to zero.

The above conclusions parallel the discussion of the socalled anomalous Floquet insulator (AFI).³⁶ This is not a coincidence, since in Sec. VI, we show that the N-band Hopf pump can, at the same timem be an AFI, although not every AFI is a N-band Hopf insulator nor vice-versa. For comparison, in Appendix A, we review the stable multi-gap classification of two-dimensional Floquet insulators. One important difference between Floquet insulator and N-band Hopf pump is that the latter is not stable against translation-symmetry-breaking perturbations. Indeed, as we discuss in Appendix D 2, doubling of the unit cell violates the condition of having a single band between the two neighbouring band gaps.

VI. EXAMPLES

Below, we first consider the three-dimensional Moore-Ran-Wen model²⁰ (N = 2 band Hopf insulator), that we use to illustrate the bulk-boundary correspondence of Sec. IV, which generalizes the approach of Ref. 28. Furthermore, two two-dimensional examples corresponding to periodic adiabatic processes are considered, which clarify the relation between the N-band Hopf insulator and the AFI.

A. Moore-Ran-Wen model of Hopf insulator

Here we present an example of a 2-band threedimensional Hopf insulator, the Moore-Ran-Wen model. The Bloch Hamiltonian is defined as²⁰

$$h_{k_x k_y k_z} = \vec{v} \cdot \vec{\sigma},\tag{25}$$

with $v_i = \vec{z}^{\dagger} \sigma_i \vec{z}$, where $\vec{z} = (z_1, z_2)^T$, with $z_1 = \sin(k_x) + i \sin(k_y)$ and $z_2 = \sin(k_z) + i [\cos(k_x) + \cos(k_y) + \cos(k_z) - \frac{3}{2}]$. The above model (25) has $N_{\text{Hopf}} = 1$. In the following we apply the procedure described in Sec. IV to obtain the surface Chern number (20) for a three-dimensional lattice with $N_x \times N_y \times N_z$ unit cells. The two normalized eigenvectors of the Bloch Hamiltonian (25) are

$$|u_{\vec{k}1}\rangle = |\vec{z}|^{-1}(z_1, z_2)^T, |u_{\vec{k}2}\rangle = |\vec{z}|^{-1}(z_2^*, -z_1^*)^T,$$
(26)

which are continuous functions of \vec{k} . We extend these two Bloch eigenvectors to the whole lattice by defining $\psi_{\vec{k}n}(\vec{x}) = e^{-i\vec{k}\cdot\vec{x}}u_{\vec{k}n}(\vec{x}).$

 $\psi_{\vec{k}n}(\vec{x}) = e^{-i\vec{k}\cdot\vec{x}}u_{\vec{k}n}(\vec{x}).$ The WFs $|w_{(0,0,0)n}\rangle$, n = 1, 2, with the home unit cell at $\vec{R} = (0, 0, 0)$ are given by Eq. (16) and shown in Fig. 6a. For arbitrary $\vec{R} = (x, y, z)^T$, the WFs are obtained from the components $w_{(0,0,0)n}(\vec{x})$ of $|w_{(0,0,0)n}\rangle$

$$w_{\vec{R}n}(\vec{x}) = w_{(0,0,0)n}(\vec{x} - \vec{R}).$$
(27)

We use the above choice of the bulk WFs to define the bulk subsystem. To this end, we perform the Fourier transform in x- and y-directions to obtain the hybrid bulk WFs $|w_{k_x R_y k_z n}\rangle$. Considering only the components

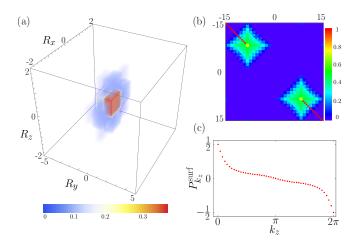


FIG. 6. (a) The charge density $|w_{(0,0,0)1}(\vec{x})|^2$ of the Wannier function $|w_{(0,0,0)1}\rangle$ localized at the center of the lattice, for $N_y = 11$, $N_x = N_z = 5$. (b) The absolute value of the matrix elements of the projector in Eq. (18), $|\mathcal{P}_{k_x k_z}^L(\vec{x}, \vec{x}')|$, for $N_y = 31$ with cutoff L = 8. (c) The surface polarization along x-direction $P_{k_z}^{\text{surf}}$ for k_z between 0 and 2π for $N_y = 31$ with cutoff L = 8.

 $w_{k_x R_y k_z n}(\vec{x})$ of the hybrid bulk WFs with \vec{x} in a supercell, we obtain the $2N_y \times 2N_y$ projector $|w_{k_x R_y k_z n}\rangle \langle w_{k_x R_y k_z n}|$. From Eq. (18) we compute the projector $\mathcal{P}_{k_x k_z}^L$ onto the two surfaces. As shown in Fig. 6b, after removing the hybrid bulk WFs assigned to the units cells at $R_y \in [-8, 8]$, the two surfaces do not overlap and $\mathcal{P}_{k_x k_z}^{\text{surf}}$ is obtained from the upper-left block of the matrix $\mathcal{P}_{k_x k_z}^L$. The surface Chern number can be obtained from the k_z dependent surface polarization of all the bands

$$P_{k_z}^{\text{surf}} = -\frac{i}{2\pi} \ln \det' \prod_{k_x} \mathcal{P}_{k_x k_z}^{\text{surf}}, \qquad (28)$$

where det'(X) denotes the product of the non-zero eigenvalues of the matrix X. The surface Chern number $\operatorname{Ch}^{\operatorname{surf}}$ implies that the surface polarization $P_{k_z}^{\operatorname{surf}}$ is not continuous as functions of k_z but jumps by $\operatorname{Ch}^{\operatorname{surf}}$. The winding of $P_{k_z}^{\operatorname{surf}}$ is shown in Fig. 6c, where the surface polarization winds once, implying that $\operatorname{Ch}^{\operatorname{surf}} = -1$.

B. Two-dimensional Hopf pumps

Here we present examples of N = 2 and N = 3 Hopf pumps. The adiabatic evolution $h_{k_xk_yt}$ is piecewise defined, where each time-segment describes an adiabatic transfer of an electron between two selected orbitals of the two-dimensional square lattice.

The models considered in this subsection are most easily specified pictorially. In Fig. 7 we consider adiabatic process in a system with 2-sites per unit cell. At t = 0, the orbitals $|\vec{R}1\rangle$ (black dots) have negative energy whereas the orbitals $|\vec{R}2\rangle$ (empty dots) have positive en-

(a)							(b)						
	٠	ο	•	0	•	0		•	0	•	0	•	0
	٠	0	•	20	•	0		•	0 -	•	0	• •	0
	٠	0	٠	0	٠	0		•	0	•	0	٠	0

FIG. 7. Two different adiabatic processes. The full and empty dots denote $|\vec{R}1\rangle$ and $|\vec{R}2\rangle$ orbitals. If the orbital $|\vec{R}1\rangle$ is occupied, the electron is adiabatically transferred (red arrow) to the orbital $|\vec{R}2\rangle$, see Eq. (29). At the end of such process the orbital $|\vec{R}1\rangle$ is empty while the orbital $|\vec{R}2\rangle$ is occupied. The very same adiabatic process (a) transfers the electron from the orbital $|\vec{R}2\rangle$ to the orbital $|\vec{R}1\rangle$ as indicated by blue arrow. The second adiabatic process corresponds to an incompete transfer between the two orbitals (b). In that case the final occupied states is superposition orbitals $|\vec{R}1\rangle$ and $|\vec{R}2\rangle$.

ergy (see Fig. 7). We consider the following "buildingblock" adiabatic process

$$h_t = B e^{-i\sigma_2 \pi t/T} \sigma_3 e^{i\sigma_2 \pi t/T}, \qquad (29)$$

where the Pauli matrices act in the space spanned by the two orbitals. For the initial state $|\vec{R}1\rangle$, the adiabatic process is depicted in Fig. 7a by the red arrow. The evolution of the excited state $|\vec{R}2\rangle$ is shown in Fig. 7a with the blue arrow. Lastly, one can stop the above adiabatic process at times t < T, in which case the charge transfer between the sites $|\vec{R}1\rangle$ and $|\vec{R}2\rangle$ is incomplete. The final state is then a superposition of $|\vec{R}1\rangle$ and $|\vec{R}2\rangle$, as shown in Fig 7b. The pictorial representation of the adiabatic process consists of oriented line segments. The start (end) point of a line segment corresponds to the initial (final) state. Below we consider the adiabatic processes where the end points of the line segments lie either on the lattice sites or on the line segment connecting the two neighbouring lattice sites. In the latter case, the initial (final) state is the superposition of the two orbitals located at these two neighbouring sites. In the following, the number of arrows enumerates the time-segments, for example, " \rightarrow " describes the first segment, " \rightarrow " the second etc. The two examples that follow consider translationally invariant systems, hence the adiabatic process (29) is extended in a translationally-symmetric manner to the whole twodimensional lattice.

1. N = 2 band Hopf pump

Here, we consider a periodically driven system with two states per unit cell, labeled by $\{|\vec{R}1\rangle, |\vec{R}2\rangle\}$, where the vector \vec{R} belongs to the square two-dimensional lattice. The driving protocol is of period T and is made of 4 steps of equal duration $\frac{T}{4}$, see Fig. 8. At each of those steps, the Hamiltonian reads

$$h_{k_xk_yt} = \mathcal{U}_{k_xk_yt}^{\dagger} e^{-2\pi i\sigma_2 t/T} B\sigma_3 e^{2\pi i\sigma_2 t/T} \mathcal{U}_{k_xk_yt}, \quad (30)$$

(a)							(b))					
	•	٩	~•	0	•	0		•	0	•	ο	٠	0
	٠	0	•	<u>></u>	٠	0		•	0	•	- 0	٠	0
	٠	0	•	0	٠	0		•	0	•	0-	2	0

FIG. 8. Two level periodic drive made of 4 steps of equal duration. Panel (a) shows adiabatic evolution for the initial states $|1\rangle$. The same as the panel (a) for the initial state $|2\rangle$ (b).

with

$$\mathcal{U}_{k_x k_y t} = \begin{cases} \sigma_0 & t \in [0, \frac{T}{4}), \\ \operatorname{diag}(1, e^{-ik_y}) & t \in [\frac{T}{4}, \frac{T}{2}), \\ \operatorname{diag}(e^{ik_x}, 1) & t \in [\frac{T}{2}, \frac{3T}{4}), \\ \operatorname{diag}(1, e^{-i(k_x - k_y)}) & t \in [\frac{3T}{4}, T), \end{cases} \tag{31}$$

where the Pauli matrices σ_i act on the space spanned by the two orbitals in the unit cell. This two-band Hamiltonian can equivalently be written as the Hamiltonian of a spin in a time- and momentum-dependent magnetic field, $h_{k_xk_yt} = \vec{B}_{k_xk_yt} \cdot \vec{\sigma}$. Therefore, the unitary transformation in Eq. (1) is given by

$$U_{k_x k_y t} = e^{-2\pi i \vec{n}_{k_x k_y t} \cdot \vec{\sigma} t/T},\tag{32}$$

where $\hat{n}_{k_xk_yt}$ is the unit vector along the $\vec{B}_{k_xk_yt} \times \hat{e}_z$ vector. The straightforward calculation gives

$$N_{\text{Hopf}} = W_3[e^{-2\pi i \vec{n}_{k_x k_y t} \cdot \vec{\sigma} t/T}] = 1.$$
 (33)

In other words, the adiabatic process (30) is non-trivial N = 2 Hopf pump. Using the Bloch eigenvectors

$$\left|u_{k_{x}k_{y}tn}\right\rangle = U_{k_{x}k_{y}t}\left|n\right\rangle,\tag{34}$$

with n = 1, 2, we find that the Berry connection $A_{\vec{k}t}^n = A_t^n$ depends only on time and the Chern-Simons 3-form is given by the area enclosed by the electron

$$P_3^n = \frac{1}{2} \int_0^T dt \vec{A}_t^n \times \partial_t \vec{A}_t^n = \frac{1}{2}.$$
 (35)

Therefore the two Chern-Simons 3-forms sum up to 1, confirming the validity of the relation (6).

We now show that the time-dependent Hamiltonian (30) is at the same time an AFI, see Appendix A. The time-evolution unitary $U_{k_xk_yt}^{\rm F}$ during each of the four segments is readily obtained as

$$U_{k_{x}k_{y}t}^{\mathrm{F}} = e^{-2\pi i \hat{n}_{k_{x}k_{y}t} \cdot \vec{\sigma}(t-t_{0})/T} e^{-i(BT\sigma_{3}-2\pi \hat{n}_{k_{x}k_{y}t} \cdot \vec{\sigma})(t-t_{0})/T}$$
(36)

In the adiabatic limit, $BT \gg 1$, the solution simplifies to $U_{k_x k_y t}^{\rm F} = e^{-2\pi i \hat{n}_{k_x k_y t} \cdot \vec{\sigma}(t-t_0)/T} e^{-iB\sigma_3(t-t_0)}$. As expected,⁵⁸ the unitary $U_{k_x k_y t}^{\rm F}$ differs from the one in

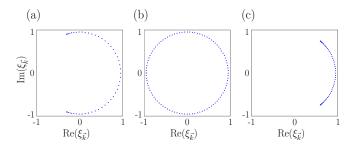


FIG. 9. The spectrum $\xi_{\vec{k}}$ of the 1-cycle unitary operator $U_{k_xk_yT}^{\rm F}$ defined in Eq. (36) for different values of BT. (a) BT = 3. (b) BT = 5, around which the quasienergy gap closes. (c) BT = 9, after reopening of the quasienergy gap.

Eq. (32) only by a dynamical phase. Since in the adiabatic limit, $U_{k_xk_yT}^{\rm F} = e^{-iBT\sigma_3}$, we conclude that the model (30) corresponds to Floquet insulator, which remains to hold as long as $BT \gtrsim 5$, see Fig. 9. Choosing BT to be integer multiple of 2π , the relation $U_{k_xk_yT}^{\rm F} = \sigma_0$ holds, and we find that

$$W_3[U_{k_x k_y t}^{\rm F}] = N_{\rm Hopf} = 1,$$
 (37)

i.e., the time-dependent Hamiltonian (30) describes anomalous Floquet insulator when $BT \gtrsim 5$. See Appendix D 1 for details on the computation of $W_3[U_{k_xk_yt}^{\rm F}]$.

Lastly, we want to verify the bulk-boundary correspondence (21), by computing explicitly the edge Chern number (20). We impose open boundary conditions in the y-direction, and for concreteness take 4 layers in this direction, which defines the ribbon supercell of 8 orbitals $|n\rangle$, $n = 1, \ldots, 8$; see Fig. 10. We note that we can consider such a narrow ribbon because in this model the WFs are highly localized. The WFs $|w_{R_xR_ytn}\rangle$ take the following form in the bulk

$$|w_{R_{x}R_{y}t1}\rangle = \begin{cases} \cos(t_{0})|\vec{R}1\rangle - \sin(t_{0})|\vec{R}2\rangle, \\ -\cos(t_{\frac{1}{4}})|\vec{R}2\rangle - \sin(t_{\frac{1}{4}})|\vec{R} + \vec{a}_{y}1\rangle, \\ -\cos(t_{\frac{1}{2}})|\vec{R} + \vec{a}_{y}1\rangle + \sin(t_{\frac{1}{2}})|\vec{R} + \vec{a}_{y} - \vec{a}_{x}2\rangle \\ \cos(t_{\frac{3}{4}})|\vec{R}\vec{a}_{y} - \vec{a}_{x}2\rangle + \sin(t_{\frac{3}{4}})|\vec{R}1\rangle, \end{cases}$$
(38)

$$|w_{R_{x}R_{y}t2}\rangle = \begin{cases} \cos(t_{0})|\vec{R}2\rangle + \sin(t_{0})|\vec{R}1\rangle,\\ \cos(t_{\frac{1}{4}})|\vec{R}1\rangle - \sin(t_{\frac{1}{4}})|\vec{R} - \vec{a}_{y}2\rangle,\\ -\cos(t_{\frac{1}{2}})|\vec{R} - \vec{a}_{y}2\rangle - \sin(t_{\frac{1}{2}})|\vec{R} - \vec{a}_{y} + \vec{a}_{x}1\rangle,\\ -\cos(t_{\frac{3}{4}})|\vec{R} - \vec{a}_{y} + \vec{a}_{x}1\rangle + \sin(t_{\frac{3}{4}})|\vec{R}2\rangle, \end{cases}$$
(39)

where we used the notation $t_n = \frac{2\pi}{T}(t - nT)$ and the four expressions for the bulk WFs correspond to the four timesegments as in Eq. (31). The Fourier transform along the *x*-direction gives the hybrid bulk WFs $|w_{k_x R_y tn}\rangle$, that are used to compute the edge projector $\mathcal{P}_{k_x t}^{\text{edge}}$ given in Eq. (19). We perform a Wannier cut by removing four bulk WFs from the middle of the ribbon, followed by projecting onto the upper half of the ribbon supercell. The

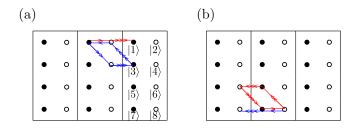


FIG. 10. (a) Adiabatic time evolution of the upper edge subsystem $\mathcal{P}_{k_x t}^{\mathrm{edge}}$. (b) The same as panel (a) for the lower edge subsystem $\mathcal{P}_{k_x t}^{\mathrm{edge}'}$ (b). The orbital of the ribbon supercell are labeled by $|n\rangle$, $n = 1, \ldots, 8$ as shown in panel (a).

only nonzero contributions to the edge Chern number come from the time-segments $t \in [\frac{T}{2}, T)$. For $t \in [\frac{T}{2}, \frac{3T}{4})$, $\mathcal{P}_{k,t}^{\text{edge}} = \text{diag}(A, A)$, with

$$A = \begin{pmatrix} \sin(t_{\frac{1}{2}})^2 & e^{-ik_x}\cos(t_{\frac{1}{2}})\sin(t_{\frac{1}{2}}) \\ e^{ik_x}\cos(t_{\frac{1}{2}})\sin(t_{\frac{1}{2}}) & \cos(t_{\frac{1}{2}})^2 \end{pmatrix}, \quad (40)$$

where the basis $\{|1\rangle, |2\rangle, |3\rangle, |4\rangle\}$ has been used to write $\mathcal{P}_{k_x t}^{\text{edge}}$. In this case, we obtain that $\operatorname{Tr}\left(\mathcal{P}_{k_x t}^{\text{edge}}[\partial_{k_x}\mathcal{P}_{k_x t}^{\text{edge}}, \partial_t \mathcal{P}_{k_x t}^{\text{edge}}]_{-}\right) = \frac{4\pi i}{T} \sin\left(\frac{4\pi t}{T}\right)$. Similarly, for $t \in [\frac{3T}{4}, T)$,

$$\mathcal{P}_{k_x t}^{\text{edge}} = \begin{pmatrix} 1 & 0 & 0 & 0 \\ 0 & \sin(t_{\frac{3}{4}})^2 & -e^{ik_x}\cos(t_{\frac{3}{4}})\sin(\frac{3}{4}) & 0 \\ 0 & -e^{-ik_x}\cos(t_{\frac{3}{4}})\sin(t_{\frac{3}{4}}) & \cos(t_{\frac{3}{4}})^2 & 0 \\ 0 & 0 & 0 & 0 \end{pmatrix},$$

$$(41)$$

we obtain that $\operatorname{Tr}\left(\mathcal{P}_{k_{x}t}^{\mathrm{edge}}[\partial_{k_{x}}\mathcal{P}_{k_{x}t}^{\mathrm{edge}},\partial_{t}\mathcal{P}_{k_{x}t}^{\mathrm{edge}}]_{-}\right) = \frac{2\pi i}{T}\sin\left(\frac{4\pi t}{T}\right)$. Therefore $\operatorname{Ch}^{\mathrm{edge}} = -1$, confirming the bulk-boundary correspondence (21).

2. N = 3 band Hopf pump

In this example, we consider a N = 3 band model that is obtained from the N = 2 band model, introduced in the previous subsection, after adding an additional orbital in the unit cell. Furthermore, we introduce a parameter δ in the model, such that $\delta = 0$ corresponds to the previously discussed N = 2 Hopf insulator with the additional orbital not being involved in the adiabatic process. This way, for $\delta = 0$ we have $P_3^1 = P_3^2 = \frac{1}{2}$, while $P_3^3 = 0$. For $\delta \neq 0$ the model is chosen to have the property $P_3^1 \neq P_3^2$ (and $P_3^3 = 0$), as we discuss below. We consider a driven model with three sites per unit

We consider a driven model with three sites per unit cell, labeled by $\{|\vec{R}1\rangle, |\vec{R}2\rangle, |\vec{R}3\rangle\}$. The driving protocol has the period T and is made of 6 time segments of equal duration $\frac{T}{6}$, which are illustrated in Fig. 11.

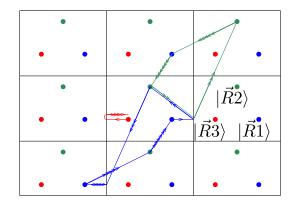


FIG. 11. Three level periodic drive made of 6 steps of equal duration. At the first and fourth stages, we consider an incomplete rotation between the orbitals $|\vec{R}1\rangle$ and $|(\vec{R} + \vec{a}_x)3\rangle$, such that the area enclosed by the trajectory of the third orbital is zero. This is controlled by the parameter $\delta \in [0, 1)$.

The eigenvalues of the Hamiltonian $h_{k_x k_y t}$ are chosen to be time-independent and take the values 1, 2, 3

$$h_{k_x k_y t} = \sum_{n=1}^{3} n \left| u_{k_x k_y t n} \right\rangle \left\langle u_{k_x k_y t n} \right|, \qquad (42)$$

where the Bloch eigenvectors $|u_{k_xk_ytn}\rangle$ can be read off from Fig. 11 and are explicitly given in Appendix D 3. At each of the six time segments, the adiabatic process involves only two orbitals. For example, during the first segment, see Fig. 11, the orbitals involved are $|\vec{R}1\rangle$ and $|(\vec{R} + \vec{a}_x)3\rangle$, where the final state is a δ -dependent superposition of these two states. Explicit calculation gives

$$\begin{cases}
P_3^1 = \frac{1}{2} \left(1 - \sin^2 \left(\frac{\pi}{2} \delta \right) \right) \leq \frac{1}{2}, \\
P_3^2 = \frac{1}{2} \left(1 + \sin^2 \left(\frac{\pi}{2} \delta \right) \right) \geq \frac{1}{2}, \\
P_3^3 = 0.
\end{cases}$$
(43)

The contributions P_3^1 and P_3^2 are not anymore quantized and equal if $\delta \neq 0$. However the sum turns out to be quantized and equal to 1, just like in the previous example. The winding number can be computed along the same lines as in the previous section, and is given by $N_{\text{Hopf}} = W \left[U_{\vec{k}t} \right] = 1$. Since $N_{\text{Hopf}} = \sum_{n=1}^{N} P_3^n$ holds, we conclude that the non-topological orbital magnetization⁵⁵ $\sum_{n=1}^{N} m_n^{\text{nontop}}$ vanishes for this example.

VII. CONCLUSIONS

In this work we explore "beyond tenfold-way" topological phases that belong to the category of delicate multigap phases. These phases can be band insulators with (N-1) band gaps, where the number of bands between two successive band gaps is fixed. We obtain a \mathbb{Z} classification for three-dimensional band insulators without any symmetry constraints. Unlike the tenfold-way topological insulators, the N-band Hopf insulator does not host topologically protected gapless modes. Since both the bulk and the boundary are fully gapped, and there is no unique way to separate a finite system into bulk and boundary subsystems.^{47,59} Despite this non-uniqueness, we formulate the bulk-boundary correspondence stating that a finite sample of the N-band Hopf insulator consists of the bulk, with the total magnetoelectric polarizability of all the bulk bands quantized to an integer value, wrapped in a sheet of a Chern insulator with the total Chern number of all the boundary bands equal to minus the same integer value (see Fig. 2). The obtained classification and bulk-boundary correspondence is the same as that of the Hopf insulator (the case N = 2). Hence, we dub these new phases the N-band Hopf insulators.

An ultimate "usefulness test" for the beyond-tenfoldway classifications is whether the obtained topological phases are accompanied by a quantized boundary effect. While in the tenfold-way classification the chemical potential μ plays a crucial role, since only the bands with the energy below μ are classified, and the quantized boundary effect can be observed in equilibrium, the quantized boundary effect in the multi-gap topological phases can only be observed out of equilibrium. This is because the multi-gap classifications schemes, both the stable and the delicate ones, classify the whole band structure and the chemical potential plays no role. Hence, one would naturally attempt to fill all the bands with electrons in order to observe a quantized effect. We find that if the whole finite sample is fully filled with electrons, the quantized bulk and boundary effects mutually cancel. Therefore, the quantized boundary effect of the N-band Hopf insulator can be observed in a non-equilibrium state where only the states close to the boundary are fully filled with electrons.

Our work discusses not only the three-dimensional Nband Hopf insulators but also the two-dimensional Nband Hopf pumps. The Hopf pump can be seen as a bulk with the quantized (geometric) orbital magnetization 55 , with a Thouless pump (of all the bands combined) at the edges. Furthermore, we discuss a particular example of the Hopf pump that illustrates its similarities with the anomalous Floquet insulator.³⁶ On the other hand, the difference between the N-band Hopf pump. introduced in this work, and the anomalous Floquet insulator is that the latter requires the gap in the quasienergy spectrum which is difficult to guarantee experimentally, whereas having a multi-gap band structure is more physical requirement. Furthermore, the stable multi-gap classification (i.e., Floquet insulators) always results in Abelian groups, while it has been shown³² that the delicate multigap classification of one-dimensional band insulators with certain magnetic point-group symmetry is non-Abelian. Thus, extending the program outlined in this work to systems of different dimensions and with additional symmetry constraints is highly desirable.

Acknowledgement

The authors thank Aris Alexandradinata, Tomáš Bzdušek, Alexandra Nelson, David Vanderbilt, and Haruki Watanabe for fruitful discussions. BL acknowledges funding from the European Research Council (ERC) under the European Union's Horizon 2020 research and innovation program (ERC-StG-Neupert-757867-PARATOP). LT acknowledges financial support from the FNS/SNF Ambizione Grant No. PZ00P2.179962.

Appendix A: Stable multi-gap classification of two-dimensional Floquet insulators

Periodically driven band structure $h_{k_xk_yt}^{\rm F}$ is example of Floquet system. The Floquet system is called insulator, if the spectrum (quasienergy spectrum $e^{i\varepsilon_{k_xk_y}T}$) of the unitary Floquet operator $U_{k_xk_yT}^{\rm F} = \mathcal{T}e^{-i\int_0^T h_{k_xk_yt}^{\rm F}dt}$ has at least one gap on the unit circle in the complex plane. Below we review classification of two-dimensional Floquet insulators.

Topological classification of Floquet insulators, classifies the unitary evolution operator $U_{k_x k_y t}^{\rm F}$ under the constraint that one or multiple gaps in the quasienergy spectrum are maintained. In other words, two Floquet insulators are said to be topologically equivalent if their unitary evolution operator can be brought to the same form without closing the gap (gaps) in the quasienergy spectrum. Mathematically, such constraint divides the total Hilbert space into mutually orthogonal subspaces with corresponding projectors $\mathcal{P}^{\mathrm{F}}_{k_x k_y n}$ spanned by the eigenvectors of the Floquet operator $U_{k_x k_y T}^{\rm F}$ with quasienergies between the two neighbouring gaps. One typically considers K-theoretic (i.e. stable) classification where the ranks of the projectors $\mathcal{P}_{k_x k_y n}^{\mathrm{F}}$ can be varied by addition of trivial quasibands. For N gaps in quasienergy spectrum, two-dimensional Floquet insulators have \mathbb{Z}^N classification.³⁰ The subgroup $\mathbb{Z}^{\hat{N}-1}_{\text{Chern}} \subset \mathbb{Z}$ is generated by N-1 Chern numbers corresponding to subspaces $\mathcal{P}^{\text{F}}_{k_x k_y n}$, for say $n = 1, \ldots, N-1$. The remaining \mathbb{Z} topological invariant is given by the third winding number $W_3[U_{k_xk_yt}^{\mathrm{F},\varepsilon}]$ of the unitary $U_{k_x k_y t}^{\mathrm{F},\varepsilon}$ which is obtained from the unitary evolution $U_{k_{\pi}k_{\pi}t}^{\mathrm{F}}$ by continuously deforming the Floquet operator $U_{k_{x}k_{y}T}^{\mathbf{F}}$ to identity matrix while maintaining the gap around some quasienergy ε (ε belongs to one of the N gaps in quasienergy spectrum).

The Floquet insulators with topological invariants from the subgroup $\mathbb{Z}_{\text{Chern}}^{N-1}$ can all be realized as static systems. The remaining generator which is diagnozed by the third winding number exists only for time-dependent band structures and is called anomalous Floquet insulator.^{36,60}

Anomalous Floquet insulator was found to obey bulkboundary correspondence.⁶⁰ Consider anomalous Floquet insulator that satisfies $U_{k_xk_yT} = \mathbb{1}_{N \times N}$. We apply open boundary conditions in *y*-direction and consider slab geometry with N_y layers, with time-dependent band structure $h_{k_xt}^{\mathrm{F}}$ and $NN_y \times NN_y$ unitary evolution operator $U_{k_xt}^{\mathrm{F},\mathrm{slab}}$. The bulk-boundary correspondence states

$$N_{\rm AFI} \equiv W_3[U_{k_x k_y t}^{\rm F}]$$
(A1)
=
$$\int_0^{2\pi} \frac{dk_x}{2\pi} {\rm Tr}[U_{k_x t}^{\rm F, {\rm slab}\dagger} \partial_{k_x} U_{k_x t}^{\rm F, {\rm slab}} \theta(y) \theta(y')].$$

In other words, anomalous Floquet insulator with $N_{\rm AFI} \neq 0$ induces quantized charge pumping of $N_{\rm AFI}$ electrons along the boundary in steady state.^{60,61}

Appendix B: Derivation of the relation (6)

In this appendix we derive relation (6), following closely the derivation presented in Ref. 40. We denote the set of orbitals in the unit cell by $\{|1\rangle, |2\rangle\}$, and the unitary matrix transforming this basis to the Bloch eigenvectors $\{|u_{\vec{k}1}\rangle, |u_{\vec{k},2}\rangle\}$ by $U_{\vec{k}}$, i.e., $|u_{\vec{k}a}\rangle = U_{\vec{k}}|a\rangle$, with a = 1, 2. The winding number (5) of the unitary matrix $U_{\vec{k}}$ can be written in the following form

$$W_{3}[U_{\vec{k}}] = \int_{\mathrm{BZ}} \frac{d^{3}k}{24\pi^{2}} \epsilon^{ijk} \sum_{a,b,c,d} U_{ab}^{\dagger} \partial_{i} U_{bc} \partial_{j} U_{cd}^{\dagger} \partial_{k} U_{da}, \tag{B1}$$

where indices *i* and *j* run over k_x, k_y, k_z , whereas *a*, *b*, *c*, *d* run over the two band indices, and the summation over repeated indices is assumed.. The matrix elements of the unitary $U_{\vec{k}}$ are defined as $U_{ab}(\vec{k}) = \langle a | U_{\vec{k}} | b \rangle$.

$$W_{3}[U_{\vec{k}}] = \int_{\text{BZ}} \frac{d^{3}k}{24\pi^{2}} \epsilon^{ijk} \sum_{a,b,c,d} \langle u_{\vec{k}a} | b \rangle \partial_{i} \langle b | u_{\vec{k}c} \rangle \partial_{j} \langle u_{\vec{k}c} | d \rangle \partial_{k} \langle d | u_{\vec{k}a} \rangle.$$
(B2)

We note that the derivatives act only on the Bloch eigenstates, which leads to

$$W_{3}[U_{\vec{k}}] = \int_{\mathrm{BZ}} \frac{d^{3}k}{24\pi^{2}} \epsilon^{ijk} \sum_{a,c} \langle u_{\vec{k}a} | \partial_{i} u_{\vec{k}c} \rangle \langle \partial_{j} u_{\vec{k}c} | \partial_{k} u_{\vec{k}a} \rangle.$$
(B3)

Taking the summation over the two bands, we obtain four terms

$$W_3[U_{\vec{k}}] = \int_{\text{BZ}} \frac{d^3k}{24\pi^2} \epsilon^{ijk} [W_1 + W_2 + W_3 + W_4], \quad (\text{B4})$$

where

$$\begin{cases} W_{1} = u_{\vec{k}1}^{\dagger} \partial_{i} u_{\vec{k}1} \partial_{j} u_{\vec{k}1}^{\dagger} \partial_{k} u_{\vec{k}1}, \\ W_{2} = u_{\vec{k}1}^{\dagger} \partial_{i} u_{\vec{k}2} \partial_{j} u_{\vec{k}2}^{\dagger} \partial_{k} u_{\vec{k}1}, \\ W_{3} = u_{\vec{k}2}^{\dagger} \partial_{i} u_{\vec{k}1} \partial_{j} u_{\vec{k}1}^{\dagger} \partial_{k} u_{\vec{k}2}, \\ W_{4} = u_{\vec{k}2}^{\dagger} \partial_{i} u_{\vec{k}2} \partial_{j} u_{\vec{k}2}^{\dagger} \partial_{k} u_{\vec{k}2}. \end{cases}$$
(B5)

By following the procedure outlined in Ref. 40, the first and fourth terms give an equal contribution, $W_1 = W_4$, while the second and third term give also an equal contribution, $W_2 = W_3 = 2W_1$. Therefore we conclude that

$$W_3[U_{\vec{k}}] = 2 \int_{\mathrm{BZ}} \frac{d^3k}{8\pi^2} \epsilon^{ijk} u^{\dagger}_{\vec{k}1} \partial_i u_{\vec{k}1} \partial_j u^{\dagger}_{\vec{k}1} \partial_k u_{\vec{k}1} \qquad (\mathrm{B6})$$

using the definition of the Berry connection, $(\vec{A_n})_j = i \langle u_{\vec{k}n} | \partial_j u_{\vec{k}n} \rangle$, we note that $\epsilon^{ijk} (\vec{A_n})_i \partial_j (\vec{A_n})_k = \vec{A_n} \cdot \vec{\nabla} \times \vec{A_n}$. We finally recover the expression for Abelian third Chern-Simons form, hence we conclude that $W_3[U_{\vec{k}}] = P_3^1 + P_3^2 = 2P_3^1$ holds.

Appendix C: Delicate multi-gap classification of one-dimensional real band structures

We consider the delicate multi-gap topological classification of one-dimensional real Hamiltonians using the method of Sec. III of the main text. The resulting classification group is non-Abelian as first discussed by Wu, Soluyanov, and Bzdušek.³² Here we show that the classification method used in the main text also gives the expressions for strong topological invariants that were previously not known.

As we show below, the delicate multi-gap classification of real one-dimensional band structures depends explicitly on the number of bands N (i.e. gaps). Hence, unlike the case of N-band Hopf insulators discussed in the main text, the group structure is given by concatenation of two Bloch Hamiltonians $h_k^{(1)}$ and $h_k^{(2)}$ with the same number of bands

$$h_k^{(2)} \circ h_k^{(1)} = \begin{cases} h_{2k}^{(1)} & \text{for } k \in [0,\pi), \\ h_{2k-2\pi}^{(2)} & \text{for } k \in [\pi, 2\pi). \end{cases}$$
(C1)

In order for the concatenated Hamiltonian to be continuous, we require that $h_0^{(1)} = h_0^{(2)}$, which can be always achieved by deformation given that there are no weak topological invariants.

The flattened Bloch Hamiltonian is diagonalized

$$h_k = O_k \operatorname{diag}(1, \dots, N) O_k^T, \qquad (C2)$$

where $O_k \in SO(N)$ is assumed continuous for $k \in [0, 2\pi)$. Note that the periodicity of the Bloch Hamiltonian $h_0 = h_{2\pi}$, does not require $O_0 = O_{2\pi}$, but rather weaker requirement $O_0^T O_{2\pi} \in O(1)^{N-1} \subset SO(N)$. In other words, the real Bloch eigenvectors $|u_{kn}\rangle$ do not need to be continuous at $k = 2\pi$ but $|u_{0n}\rangle = \pm |u_{2\pi n}\rangle$. We now define auxiliary orthogonal matrix o(k)

$$o_k = O_0^T O_k. (C3)$$

The strong classification of the real Hamiltonians (C2) is obtained by classifying orthogonal matrices o_k , since the orthogonal matrix O(0) contains only weak invariants. We have that $o_0 = \mathbb{1}_{N \times N}$ and $o_{2\pi} \in O(1)^{N-1}$,

i.e., o_k is classified by the relative homotopy group $\pi_1(SO(N), O(1)^{N-1})$. The group $\pi_1(SO(N), O(1)^{N-1})$ can be found using the following exact sequence

$$\pi_1(O(1)^{N-1}) \xrightarrow{i_1} \pi_1(SO(N)) \xrightarrow{i} \pi_1(SO(N), O(1)^{N-1})$$
$$\xrightarrow{\partial} \pi_0(O(1)^{N-1}) \xrightarrow{i_0} \pi_0(SO(N)), \quad (C4)$$

The groups $\pi_1(O(1)^{N-1})$ and $\pi_0(SO(N))$ are trivial. We first consider case N > 2 (for the N = 2 case see Sec. C3), where $\pi_1(SO(N)) = \mathbb{Z}_2$ and $\pi_0(O(1)^{N-1}) = \mathbb{Z}_2^{N-1}$ holds,

$$0 \xrightarrow{i_1} \mathbb{Z}_2 \xrightarrow{i} \pi_1(SO(N), O(1)^{N-1}) \xrightarrow{\partial} \mathbb{Z}_2^{N-1} \xrightarrow{i_0} 0.$$
(C5)

The above extension problem does not have an unique solution, i.e., there is more than one group that satisfies the above exact sequence if the homomorphisms i and ∂ are not specified. We show in Sec. C2 that $\pi_1(SO(N), O(1)^{N-1})$ is non-Abelian group.

To each element of the group $\pi_1(SO(N), O(1)^{N-1})$, that is represented by some path o_k defined by relations (C3) and (C2), we can assign topological invariants from the Abelian groups $\pi_1(SO(N)) = \mathbb{Z}_2$ and $\pi_0(O(1)^{N-1}) = \mathbb{Z}_2^{N-1}$. The \mathbb{Z}_2 topological invariants ν_i for $i = 1, \ldots, N-1$ are defined as follows

$$\nu_i = \operatorname{sign}[(o_{2\pi})_{ii}]. \tag{C6}$$

To assign a \mathbb{Z}_2 topological invariant \mathfrak{p} to an arbitrary path in $\pi_1(SO(N), O(1)^{N-1})$, we need a convention that assigns a loop to the given path, because $\pi_1(SO(N))$ is defined for loops only. Using the vector notation $\boldsymbol{\nu}$, where $(\boldsymbol{\nu})_m = \nu_m$ for $i = 1, \ldots, N-1$, we define reference paths $o_{\text{ref},k}^{e_m}$ for $m = 1, \ldots, N-1$

$$o_{\operatorname{ref},k}^{\boldsymbol{e}_m} = e^{i\hat{L}_{mN}k/2},\tag{C7}$$

where $(\hat{L}_{ij})_{mn} = -i(\delta_{im}\delta_{nj} - \delta_{jm}\delta_{in})$ are generators of SO(N). $o_{\text{ref},2\pi}^{e_m}$ is the π rotation in the plane spanned by Bloch eigenvectors $|u_{0m}\rangle$ and $|u_{0N}\rangle$. For an arbitrary value of the topological invariants from the righthand side of the exact sequence (C4), $\boldsymbol{\nu} = \boldsymbol{e}_m + \boldsymbol{e}_{m'} + \dots$, we define

$$o_{\mathrm{ref},k}^{\boldsymbol{\nu}} = o_{\mathrm{ref},k}^{\boldsymbol{e}_m} \circ o_{\mathrm{ref},k}^{\boldsymbol{e}_{m'}} \circ \dots, \qquad (C8)$$

where the concatenation is ordered from the smallest to the largest index $m > m' > \ldots$. Hence, a loop of orthogonal matrices o_k^L can be uniquely assigned to each o_k , that has the topological invariants $\boldsymbol{\nu}$,

$$o_k^L = o_k \circ (o_{\operatorname{ref},k}^{\boldsymbol{\nu}})^{-1}, \qquad (C9)$$

where the notation $(o_k)^{-1} = o_{2\pi-k}$ has been used. To each o_k^L an element $\mathfrak{p} \in \{-1, 1\}$ from $\pi_1(SO(N))$ can be assigned, as we review in Sec. C1. Therefore, each element of $\pi_1(SO(N), O(1)^{N-1})$ can be specified by topological invariants \mathfrak{p} and $\boldsymbol{\nu}$. In Sec. C2 using the concatenation of the matrices o_k we show that the groups structure of $\pi_1(SO(N), O(1)^{N-1})$ is non-Abelian.

1. The topological invariant of $\pi_1(SO(N))$

To each loop $o_k^L \in SO(N)$, $o_0^L = o_{2\pi}^L = 1$, we need to assign (continuously) an element $\bar{o}_k \in Spin(N)$. After such assignment, the \mathbb{Z}_2 topological invariant \mathfrak{p} is given by

$$\bar{o}_{2\pi}^L = \mathfrak{p1}. \tag{C10}$$

To obtain \bar{o}_k^L , we need N Dirac matrices γ_m for $m = 1, \ldots, N$ (the dimension of the representation is unimportant). The Dirac matrices satisfy the following algebra

$$\gamma_m^2 = 1,$$

$$\gamma_m \gamma_n = -\gamma_n \gamma_m, \text{ for } m \neq n.$$
(C11)

Consider a grid with M points in the Brillioun zone, where each segment of the grid has length δk , $M = 2\pi/\delta k$. The rotation loop o_k^L can be approximated by series of rotations around the piecewise fixed axes, i.e.,

$$o_{m\delta k}^{L} = o_{\delta k}^{L,(m)} o_{\delta k}^{L,(m-1)} \dots o_{\delta k}^{L,(1)},$$
 (C12)

for m = 1, ..., M, where each orthogonal matrix $o_{\delta k}^{L,(n)}$ represents rotation around the fixed axis

$$o_{\delta k}^{L,(n)} = e^{i \sum \hat{L}_{ab} \theta_{ab}}.$$
 (C13)

The axes (labeled by the indices a and b) and the angles θ_{ab} are found by diagonalizing $o_{\delta k}^{L,(n)}$. The matrix $\bar{o}_{2\pi}^{L}$ is found by replacing each $o_{\delta k}^{L,(n)}$ in the product (C12) by $\bar{o}_{\delta k}^{L,(n)}$

$$\bar{o}_{\delta k}^{L,(n)} = e^{i\sum[\gamma_a,\gamma_b]\theta_{ab}/4}.$$
(C14)

For practical purposes, one can more easily compute \mathfrak{p} as follows.⁷ The eigenvalues of o_k^L come in pairs $e^{\pm i\theta_{kn}}$ (otherwise they are real). By plotting the phases $\pm \theta_{kn}$ between $[-\pi, \pi]$, we can find \mathfrak{p} by counting the number of crossings (on real axis) modulo two.

2. The group structure of $\pi_1(SO(N), O(1)^{N-1})$

For each o_k defined by relations (C3) and (C2), we can compute N topological invariants $\boldsymbol{\nu}$ and $\boldsymbol{\mathfrak{p}}$, as discussed above. We use the convention that $\nu_m \in \{0,1\}$ whereas $\boldsymbol{\mathfrak{p}} \in \{-1,1\}$. We map an element of $\pi_1(SO(N), O(1)^{N-1})$ to the following string of Dirac matrices

$$\mathfrak{p}(i\gamma_1)^{\nu_1}(i\gamma_2)^{\nu_2}\dots(i\gamma_{N-1})^{\nu_{N-1}}.$$
 (C15)

Below we prove that above map is an isomorphism. To this end, we need to show that the concatenation satisfies the algebra (C11). Consider first $o_{\text{ref},k}^{\boldsymbol{e}_m}$ which is mapped to $i\gamma_m$ (by the construction (C7) it has $\mathfrak{p} = 1$ and $\boldsymbol{\nu} = \boldsymbol{e}_m$). The element $o_{\text{ref},k}^{\boldsymbol{e}_m} \circ o_{\text{ref},k}^{\boldsymbol{e}_m}$ is a loop (i.e. it is equal to the identity matrix for $k = 2\pi$), thus $\boldsymbol{\nu} = 0$. Additionally, we have $\mathfrak{p} = -1$ since $o_{\operatorname{ref},k}^{e_m} \circ o_{\operatorname{ref},k}^{e_m}$ represents rotation by 2π angle in the plane spanned by the Bloch eigenvectors $|u_{0m}\rangle$ and $|u_{0N}\rangle$, see Eq. (C7). We conclude that $o_{\operatorname{ref},k}^{e_m} \circ o_{\operatorname{ref},k}^{e_m}$ should be mapped to -1 which is in agreement with $(i\gamma_m)^2 = -1$. Next consider an element $o_{\operatorname{ref},k}^{e_m} \circ o_{\operatorname{ref},k}^{e_n}$ with m > n, which has topological invariants $\boldsymbol{\nu} = e_n + e_m$ and $\mathfrak{p} = 1$ and is mapped to $(i\gamma_n)(i\gamma_m)$. On the other hand, an element $o_{\operatorname{ref},k}^{e_n} \circ o_{\operatorname{ref},k}^{e_m}$ has the same topological invariants $\boldsymbol{\nu} = e_n + e_m$, and rule (C9) assigns the following loop to it

$$o_k^L = o_{\operatorname{ref},k}^{\boldsymbol{e}_n} \circ o_{\operatorname{ref},k}^{\boldsymbol{e}_m} \circ (o_{\operatorname{ref},k}^{\boldsymbol{e}_n})^{-1} \circ (o_{\operatorname{ref},k}^{\boldsymbol{e}_m})^{-1}.$$
 (C16)

The mapping (C14) sends $o_{2\pi}^L$ to

$$\bar{o}_k^L = e^{i\sigma_1\pi} e^{i\sigma_2\pi} e^{-i\sigma_1\pi} e^{-i\sigma_2\pi} = -\sigma_0, \qquad (C17)$$

which implies $\mathfrak{p} = -1$, see Eq. (C10). Thus, $o_{\operatorname{ref},k}^{e_n} \circ o_{\operatorname{ref},k}^{e_m}$ is mapped to $-(i\gamma_n)(i\gamma_m) = (i\gamma_m)(i\gamma_n)$, which proves that the considered map is an isomorphism between $\pi_1(SO(N), O(1)^{N-1})$ and the algebra (C11).

3. The two-band case N = 2

This case is special because $\pi_1(SO(2)) = \mathbb{Z}$, thus the exact sequence (C4) reads

$$0 \to \mathbb{Z} \to \pi_1(SO(2), O(1)) \to \mathbb{Z}_2 \to 0.$$
 (C18)

In the same way as previously, we can assign two topological invariants to $o_k \in SO(2)$ that we denote by $\mathfrak{N} \in \mathbb{Z}$ and ν . To define \mathfrak{N} we use $o_{\operatorname{ref},k}$ (in N = 2 case there is only one reference rotation) to define the corresponding loop o_k^L , to which we can associate the winding number. It is easy to check that in this case, $o_{\operatorname{ref},k}$ with the topological invariants $\mathfrak{N} = 0$ and $\nu = 1$ generates the whole group $\pi_1(SO(2), O(1))$: the concatenation of $o_{\operatorname{ref},k}$ *n*-times with itself gives an element with the topological invariants $\mathfrak{N} = \lfloor n/2 \rfloor$ and $\nu = n \mod 2$. Thus $\pi_1(SO(2), O(1)) = \mathbb{Z}$ where the topological invariant is equal to $\theta_{2\pi}/\pi$, with $\theta_k \in \mathbb{R}$ being the angle of rotation⁶² associated to $o_k \in SO(2)$.

Appendix D: Two-dimensional N-band Hopf pump

Below we give details of the calculations for N = 2 and N = 3 Hopf pump.

1. The N = 2 Hopf pump

We compute the winding number for the 2-band model in the adiabatic limit $BT \gg 1$. In this limit, the evolution operator takes the form $U_{k_{r}k_{v}t}^{\mathrm{F}} =$ $e^{-2\pi i \hat{n}_{k_x k_y t} \cdot \vec{\sigma}(t-t_0)/T} e^{-iB\sigma_3(t-t_0)}.$ This operator takes the form

$$U_{k_{x}k_{y}t}^{\mathrm{F}} = \begin{cases} e^{-2\pi i \sigma_{2}t/T} e^{-iB\sigma_{3}t} \\ -ie^{-2\pi i (\sin(k_{y})\sigma_{1} + \cos(k_{y})\sigma_{2})t_{\frac{1}{4}}} \\ \times e^{-iBT\sigma_{3}t_{\frac{1}{4}}} \sigma_{2}e^{-i\frac{BT}{4}\sigma_{3}} \\ -e^{-2\pi i (\sin(k_{x})\sigma_{1} + \cos(k_{x})\sigma_{2})t_{\frac{1}{2}}} \\ \times e^{-iBT\sigma_{3}t_{\frac{1}{2}}} e^{ik_{y}\sigma_{3}} \\ e^{-2\pi i (\sin(\delta k)\sigma_{1} + \cos(\delta k)\sigma_{2})t_{\frac{3}{4}}} \\ \times e^{-iBT\sigma_{3}t_{\frac{3}{4}}} \sigma_{2}e^{-i(\delta k + \frac{BT}{4})\sigma_{3}} \end{cases}$$
(D1)

where we introduced the notation $\delta k = k_x - k_y$. We notice that only during the third segment of the drive the unitary $U_{k_x k_y t}^{\rm F}$ will give a non trivial contribution to the winding number, as it does not depend independently on k_x and k_y for the other segments of the drive. One then finds

$$(U_{k_xk_yt}^{\mathrm{F}})^{\dagger}\partial_{k_y}U_{k_xk_yt}^{\mathrm{F}} = i\sigma_3 \tag{D2}$$

$$(U_{k_xk_yt}^{\rm F})^{\dagger} \partial_{k_x} U_{k_xk_yt}^{\rm F} = -i\sin^2\left(\frac{2\pi t}{T}\right)\sigma_3 -\frac{i}{2}\sin\left(\frac{4\pi t}{T}\right)\left[\cos(a)\sigma_1 + \sin(a)\sigma_2\right] \quad (D3)$$

$$(U_{k_xk_yt}^{\mathrm{F}})^{\dagger}\partial_t U_{k_xk_yt}^{\mathrm{F}} = -i\frac{BT}{T}\sigma_3 - \frac{2\pi}{T}[\cos(a)\sigma_1 - \sin(a)\sigma_2]$$
(D4)

where we introduced the notation $a = k_x - 2k_y + (-1 + \frac{2t}{T})BT$. We conclude that the trace gives $\frac{4\pi}{T}\sin\left(\frac{4\pi t}{T}\right)$, and therefore we obtain $W_3[U_{k_xk_yt}^{\rm F}] = 1$, for any value of BT as long as the adiabatic limit holds.

2. Doubling of the unit cell

We now consider a redefinition of the unit cell for the adiabatic N = 2 Hopf pump of Sec.VI B1. We double the unit cell in the x-direction, hence, there are 4 orbitals per unit cell, as shown on Fig. 12. The model has 2 bands, both doubly degenerate. Thus the classification discussed in this article cannot apply in this example, as all the bands are not separated by a gap.

We first consider the gauge $|u_{k_xk_ytn}\rangle$, $n = 1, \ldots, 4$, that is obtained by Fourier transform of the following four WFs (38)-(39): $|w_{R_xR_yt1}\rangle$, $|w_{R_xR_yt2}\rangle$, $|w_{(R_x+1)R_yt1}\rangle$, and $|w_{(R_x+1)R_yt2}\rangle$, see Fig. 12. The direct calculation of the third winding number defined by such gauge choice gives $W_3[U_{k_xk_yt}] = 1$.

Next, we introduce a change of basis between the two lower degenerate bands:

$$\begin{cases} |\tilde{u}_{k_xk_yt1}\rangle = \alpha_{k_xk_yt}|u_{k_xk_yt1}\rangle + \beta_{k_xk_yt}|u_{k_xk_yt3}\rangle \\ |\tilde{u}_{k_xk_yt3}\rangle = \gamma_{k_xk_yt}|u_{k_xk_yt1}\rangle + \delta_{k_xk_yt}|u_{k_xk_yt3}\rangle, \end{cases}$$
(D5)

which defines a unitary 2×2 matrix

$$V_{k_xk_yt} = \begin{pmatrix} \alpha_{k_xk_yt} & \beta_{k_xk_yt} \\ \gamma_{k_xk_yt} & \delta_{k_xk_yt} \end{pmatrix}.$$
 (D6)

The above gauge defines a new unitary matrix $\tilde{U}_{k_xk_yt}$. We make a choice for $V_{k_xk_yt}$ such that $W_3[V_{k_xk_yt}] = 1$, this can be obtained by taking $V_{k_xk_yt}$ to be the unitary of the 2 sites unit cell example studied previously. Using this definition for the gauge transformation, we obtain $\tilde{U}_{k_xk_yt}$

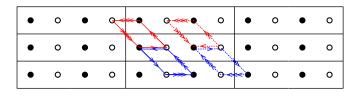


FIG. 12. Redefinition of the unit cell. We consider a unit cell consisting of 4 orbitals.

$$\widetilde{U}_{k_x k_y t} = \begin{pmatrix} \cos(t_0)^2 & \sin(t_0) & -\sin(t_0)\cos(t_0) & 0\\ -\sin(t_0)\cos(t_0) & \cos(t_0) & \sin(t_0)^2 & 0\\ \cos(t_0)\sin(t_0) & 0 & \cos(t_0)^2 & \sin(t_0)\\ -\sin(t_0)^2 & 0 & -\sin(t_0)\cos(t_0) & \cos(t_0) \end{pmatrix},$$
(D7)

$$\widetilde{U}_{k_xk_yt} = \begin{pmatrix} \sin(t_{\frac{1}{4}})^2 e^{2ik_y} & \cos(t_{\frac{1}{4}}) & \sin(t_{\frac{1}{4}})\cos(t_{\frac{1}{4}})e^{ik_y} & 0\\ \cos(t_{\frac{1}{4}})\sin(t_{\frac{1}{4}})e^{ik_y} & -\sin(t_{\frac{1}{4}})e^{-ik_y} & \cos(t_{\frac{1}{4}})^2 & 0\\ -\sin(t_{\frac{1}{4}})\cos(t_{\frac{1}{4}})e^{ik_y} & 0 & \sin(t_{\frac{1}{4}})^2 & \cos(t_{\frac{1}{4}})\\ -\cos(t_{\frac{1}{4}})e^{ik_y} & 0 & \cos(t_{\frac{1}{4}})\sin(t_{\frac{1}{4}})e^{-ik_y} - \sin(t_{\frac{1}{4}})e^{-ik_y} \end{pmatrix},$$
(D8)

S

$$\widetilde{U}_{k_xk_yt} = \begin{pmatrix} \cos(t_{\frac{1}{2}})^2 e^{2ik_y} & 0 & -\cos(t_{\frac{1}{2}})\sin(t_{\frac{1}{2}})e^{i(2k_y-k_x)} & -\sin(t_{\frac{1}{2}})e^{-i(k_y-k_x)} \\ -\sin(t_{\frac{1}{2}})^2 e^{ik_x} & -\cos(t_{\frac{1}{2}})e^{-ik_y} & -\sin(t_{\frac{1}{2}})\cos(t_{\frac{1}{2}}) & 0 \\ \cos(t_{\frac{1}{2}})\sin(t_{\frac{1}{2}})e^{ik_x} & -\sin(t_{\frac{1}{2}})e^{-ik_y} & \cos(t_{\frac{1}{2}})^2 & 0 \\ -\sin(t_{\frac{1}{2}})\cos(t_{\frac{1}{2}})e^{i(2k_y-k_x)} & 0 & \sin(t_{\frac{1}{2}})^2 e^{2i(k_y-k_x)} & -\cos(t_{\frac{1}{2}})e^{-ik_y} \end{pmatrix}, \quad (D9)$$

$$\widetilde{U}_{k_x k_y t} = \begin{pmatrix} \sin(t_{\frac{3}{4}})^2 & 0\\ -\cos(t_{\frac{3}{4}})^2 e^{ik_x} & \sin(t_{\frac{3}{4}})\\ -\sin(t_{\frac{3}{4}})\cos(t_{\frac{3}{4}}) e^{i(k_x - k_y)} & -\cos(t_{\frac{3}{4}}) e^{-ik_y}\\ \cos(t_{\frac{3}{4}})\sin(t_{\frac{3}{4}}) e^{i(k_y - k_x)} & 0 \end{pmatrix}$$

$$\frac{\sin(t_{\frac{3}{4}})\cos(t_{\frac{3}{4}})e^{i(k_y-k_x)} - \cos(t_{\frac{3}{4}})e^{-i(k_y-k_x)}}{\cos(t_{\frac{3}{4}})\sin(t_{\frac{3}{4}})e^{ik_y} 0}_{\sin(t_{\frac{3}{4}})^2 0}_{\cos(t_{\frac{3}{4}})^2e^{2i(k_y-k_x)} \sin(t_{\frac{3}{4}})} \right), \quad (D10)$$

for the 4 different segments of the drive, where we introduced the notation $t_n = \frac{2\pi}{T}(t-nT)$. We obtain that only the third and the fourth segments of the drive contribute to the third winding number, both giving an opposite $\frac{1}{2}$ contribution. Therefore $W_3[\tilde{U}_{k_xk_yt}] = 0$, demonstrating that the third winding number is not gauge independent in presence of the band degeneracies.

Furthermore, imposing open boundary conditions in the y-direction, the edge Chern number can be computed using the Wannier cut procedure described in the main text. We consider for concreteness 8 layers in the y-direction, which defines the ribbon supercell of 32 orbitals. We compute the bulk hybrid WFs $|\tilde{w}_{k_x R_y tn}\rangle$ from the Bloch eigenvectors $|\tilde{u}_{k_x k_y tn}\rangle$. Using these bulk hybrid WFs, we obtain the upper edge projector $\mathcal{P}_{k_x t}^{edge}$ by removing the 16 WFs from the bulk. Explicit computation leads to $Ch^{edge} = 0$, since the contribution of the third and fourth time-segments cancel each other.

Lastly, we can define (N = 4)-band Hopf pump using the Bloch eigenstates $|\tilde{u}_{k_x k_y tn}\rangle$

$$h_{k_x k_y t} = \sum_{n=1}^{4} n \left| \tilde{u}_{k_x k_y t n} \right\rangle \left\langle \tilde{u}_{k_x k_y t n} \right|, \qquad (D11)$$

such that the 4 bands are now non-denegerate. The abelian part of the third Chern-Simons form can be computed explicitly,

$$\sum_{n=1}^{4} P_3^n = -\frac{1}{6}.$$
 (D12)

This Hamiltonian (D11) has $N_{\text{Hopf}} = 0$, since the third winding number of $\tilde{U}_{k_x k_y t}$ vanishes. For this example

 $N_{\rm Hopf}\neq \sum_{n=1}^4 P_3^n$ holds, thus, the non-topological orbital magnetization $\sum_{n=1}^4 m_n^{\rm nontop}=1/6$ does not vanish.

3. The N = 3 Hopf pump

For $t \in \left[0, \frac{T}{6}\right]$, the states evolve as

$$\begin{cases} |u_{k_x k_y t1}\rangle = \cos\left(t_0\delta\right)|1\rangle - \sin\left(t_0\delta\right)e^{ik_x}|3\rangle, \\ |u_{k_x k_y t2}\rangle = |2\rangle, \\ |u_{k_x k_y t3}\rangle = \cos\left(t_0\delta\right)|3\rangle + \sin\left(t_0\delta\right)e^{-ik_x}|1\rangle, \end{cases}$$
(D13)

where we introduced the notation $t_n = \frac{3\pi}{T}(t-nT)$ and the parameter $\delta \in]0, 1[$ which creates the asymmetry between the trajectories of $|0\rangle$ and $|1\rangle$. For $t \in \left(\frac{T}{6}, \frac{T}{3}\right]$, the states evolve as

$$\begin{cases} |u_{k_{x}k_{y}t1}\rangle = \cos(t_{\frac{1}{6}}) |u_{k_{x}k_{y}\frac{T}{6}1}\rangle - \sin(t_{\frac{1}{6}})|2\rangle, \\ |u_{k_{x}k_{y}t2}\rangle = \sin(t_{\frac{1}{6}}) |u_{k_{x}k_{y}\frac{T}{6}1}\rangle + \cos(t_{\frac{1}{6}})|2\rangle, \\ |u_{k_{x}k_{y}t3}\rangle = |u_{k_{x}k_{y}\frac{T}{6}3}\rangle. \end{cases}$$
(D14)

For $t \in \left(\frac{T}{3}, \frac{T}{2}\right]$, the states evolve as

$$\begin{cases} |u_{k_{x}k_{y}t1}\rangle = -\cos(t_{\frac{1}{3}})|2\rangle - \sin(t_{\frac{1}{3}})e^{-iK} |u_{k_{x}k_{y}\frac{T}{6}1}\rangle, \\ |u_{k_{x}k_{y}t2}\rangle = \cos(t_{\frac{1}{3}}) |u_{k_{x}k_{y}\frac{T}{6}1}\rangle - \sin(t_{\frac{1}{3}})e^{iK}|2\rangle, \\ |u_{k_{x}k_{y}t3}\rangle = |u_{k_{x}k_{y}\frac{T}{6}1}\rangle, \end{cases}$$
(D15)

where the notation $K = k_x + k_y$ has been introduced. For $t \in \left(\frac{T}{2}, \frac{2T}{3}\right]$, the states evolve as

$$\begin{cases} |u_{k_xk_yt1}\rangle = -\cos\left(\delta(\frac{\pi}{2} - t_{\frac{1}{2}})\right)e^{-iK}|1\rangle \\ +\sin\left(\delta(\frac{\pi}{2} - t_{\frac{1}{2}})\right)e^{-ik_y}|3\rangle, \\ |u_{k_xk_yt2}\rangle = |2\left(\frac{T}{2}\right)\rangle, \\ |u_{k_xk_yt3}\rangle = \sin\left(\delta(\frac{\pi}{2} - t_{\frac{1}{2}})\right)e^{-ik_x}|1\rangle \\ +\cos\left(\delta(\frac{\pi}{2} - t_{\frac{1}{2}})\right)|3\rangle. \end{cases}$$
(D16)

For $t \in \left(\frac{2T}{3}, \frac{5T}{6}\right]$, the states evolve as

$$\begin{cases} |u_{k_{x}k_{y}t1}\rangle = -\cos(t_{\frac{4}{6}})e^{-iK}|1\rangle + \sin(t_{\frac{4}{6}})e^{-ik_{y}}|2\rangle, \\ |u_{k_{x}k_{y}t2}\rangle = -\cos(t_{\frac{4}{6}})e^{iK}|2\rangle - \sin(t_{\frac{4}{6}})e^{ik_{y}}|1\rangle, \\ |u_{k_{x}k_{y}t3}\rangle = |3\rangle. \end{cases}$$
(D17)

For $t \in \left(\frac{5T}{6}, T\right)$, the states evolve as

$$\begin{cases} |u_{k_{x}k_{y}t1}\rangle = \cos(t_{\frac{5}{6}})e^{-ik_{y}}|2\rangle + \sin(t_{\frac{5}{6}})|1\rangle, \\ |u_{k_{x}k_{y}t2}\rangle = -\cos(t_{\frac{5}{6}})e^{ik_{y}}|1\rangle + \sin(t_{\frac{5}{6}})|2\rangle, \\ |u_{k_{x}k_{y}t3}\rangle = |3\rangle. \end{cases}$$
(D18)

- ¹ Hua Chen, Wenguang Zhu, Di Xiao, and Zhenyu Zhang, "Co oxidation facilitated by robust surface states on aucovered topological insulators," Phys. Rev. Lett. **107**, 056804 (2011).
- ² A. Yu. Kitaev, "Unpaired majorana fermions in quantum wires," Phys. Usp. 44, 131 (2001).
- ³ Alexei Kitaev, "Periodic table for topological insulators and superconductors," AIP Conference Proceedings **1134**, 22–30 (2009).
- ⁴ Andreas P. Schnyder, Shinsei Ryu, Akira Furusaki, and Andreas W. W. Ludwig, "Classification of topological insulators and superconductors," AIP Conference Proceedings **1134**, 10–21 (2009).
- ⁵ Ari M. Turner, Yi Zhang, Roger S. K. Mong, and Ashvin Vishwanath, "Quantized response and topology of magnetic insulators with inversion symmetry," Phys. Rev. B 85, 165120 (2012).
- ⁶ Liang Fu, "Topological crystalline insulators," Phys. Rev. Lett. **106**, 106802 (2011).
- ⁷ Luka Trifunovic and Piet W. Brouwer, "Bott periodicity for the topological classification of gapped states of matter with reflection symmetry," Phys. Rev. B **96**, 195109 (2017).
- ⁸ Luka Trifunovic and Piet W. Brouwer, "Higher-order bulk-boundary correspondence for topological crystalline phases," Phys. Rev. X 9, 011012 (2019).

- ⁹ Eslam Khalaf, Hoi Chun Po, Ashvin Vishwanath, and Haruki Watanabe, "Symmetry indicators and anomalous surface states of topological crystalline insulators," Phys. Rev. X 8, 031070 (2018).
- ¹⁰ Barry Bradlyn, L. Elcoro, Jennifer Cano, M. G. Vergniory, Zhijun Wang, C. Felser, M. I. Aroyo, and B. Andrei Bernevig, "Topological quantum chemistry," Nature 547, 298 (2017).
- ¹¹ Sheng-Jie Huang, Hao Song, Yi-Ping Huang, and Michael Hermele, "Building crystalline topological phases from lower-dimensional states," Phys. Rev. B 96, 205106 (2017).
- ¹² Ken Shiozaki and Masatoshi Sato, "Topology of crystalline insulators and superconductors," Phys. Rev. B **90**, 165114 (2014).
- ¹³ Max Geier, Piet W. Brouwer, and Luka Trifunovic, "Symmetry-based indicators for topological Bogoliubov-de Gennes Hamiltonians," arXiv:1910.11271 (2019).
- ¹⁴ Seishiro Ono, Hoi Chun Po, and Ken Shiozaki, "Z₂enriched symmetry indicators for topological superconductors in the 1651 magnetic space groups," arXiv eprints, arXiv:2008.05499 (2020), arXiv:2008.05499 [condmat.supr-con].
- ¹⁵ Eslam Khalaf, "Higher-order topological insulators and superconductors protected by inversion symmetry," Phys. Rev. B **97**, 205136 (2018).
- ¹⁶ Frank Schindler, Ashley M. Cook, Maia G. Vergniory, Zhi-

jun Wang, Stuart S. P. Parkin, B. Andrei Bernevig, and Titus Neupert, "Higher-order topological insulators," Science Advances 4 (2018), 10.1126/sciadv.aat0346.

- ¹⁷ Tiantian Zhang, Yi Jiang, Zhida Song, He Huang, Yuqing He, Zhong Fang, Hongming Weng, and Chen Fang, "Catalogue of topological electronic materials," Nature **566**, 475 (2019).
- ¹⁸ Luka Trifunovic and Piet W. Brouwer, "Higher-order topological band structures," physica status solidi (b) **258**, 2000090 (2021).
- ¹⁹ In early studies^{21,63} both delicate and fragile phases were called unstable topological phases, in order to distinguish them from the stable (tenfold-way) topological phases. In this work we borrow the terminology of Ref. 52 and call phases *delicate* if they are unstable but not fragile.
- ²⁰ Joel E. Moore, Ying Ran, and Xiao-Gang Wen, "Topological surface states in three-dimensional magnetic insulators," Phys. Rev. Lett. **101**, 186805 (2008).
- ²¹ Ricardo Kennedy, Homotopy Theory of Topological Insulators, Ph.D. thesis, Universität zu Köln (2014).
- ²² Hoi Chun Po, Haruki Watanabe, and Ashvin Vishwanath, "Fragile topology and wannier obstructions," Phys. Rev. Lett. **121**, 126402 (2018).
- ²³ Hoi Chun Po, Ashvin Vishwanath, and Haruki Watanabe, "Symmetry-based indicators of band topology in the 230 space groups," Nature Comm. 8, 50 (2017).
- ²⁴ Wladimir A. Benalcazar, B. Andrei Bernevig, and Taylor L. Hughes, "Quantized electric multipole insulators," Science **357**, 61 (2017).
- ²⁵ Eslam Khalaf, Wladimir A. Benalcazar, Taylor L. Hughes, and Raquel Queiroz, "Boundary-obstructed topological phases," Phys. Rev. Research **3**, 013239 (2021).
- ²⁶ The Wannier gap, unlike the band gap, is not physical observable; It is unclear how to define it for interacting systems.
- ²⁷ Zhi-Da Song, Luis Elcoro, and B. Andrei Bernevig, "Twisted bulk-boundary correspondence of fragile topology," Science **367**, 794–797 (2020).
- ²⁸ A. Alexandradinata, Aleksandra Nelson, and Alexey A. Soluyanov, "Teleportation of berry curvature on the surface of a hopf insulator," Phys. Rev. B **103**, 045107 (2021).
- ²⁹ Chunxiao Liu, Farzan Vafa, and Cenke Xu, "Symmetryprotected topological hopf insulator and its generalizations," Phys. Rev. B **95**, 161116 (2017).
- ³⁰ Rahul Roy and Fenner Harper, "Periodic table for floquet topological insulators," Phys. Rev. B 96, 155118 (2017).
- ³¹ Junyeong Ahn, Dongwook Kim, Youngkuk Kim, and Bohm-Jung Yang, "Band topology and linking structure of nodal line semimetals with Z₂ monopole charges," Phys. Rev. Lett. **121**, 106403 (2018).
- ³² QuanSheng Wu, Alexey A. Soluyanov, and Tomáš Bzdušek, "Non-abelian band topology in noninteracting metals," Science **365**, 1273–1277 (2019).
- ³³ Apoorv Tiwari and Tomá š Bzdušek, "Non-abelian topology of nodal-line rings in *PT*-symmetric systems," Phys. Rev. B **101**, 195130 (2020).
- ³⁴ The magnetoelectric polarizability tensor is isotropic if the contributions from all the bands are considered, see Ref 46.
- ³⁵ D. J. Thouless, "Quantization of particle transport," Phys. Rev. B **27**, 6083–6087 (1983).
- ³⁶ Mark S. Rudner, Netanel H. Lindner, Erez Berg, and Michael Levin, "Anomalous edge states and the bulk-edge correspondence for periodically driven two-dimensional systems," Phys. Rev. X 3, 031005 (2013).

- ³⁷ L. Pontryagin, "A classification of mappings of the threedimensional complex into the two-dimensional sphere," Rec. Math. 9, 331 (1941).
- ³⁸ For the tenfold-way classification, the distinction between strong and weak topological invariants is related to the effects of disorder; The value of a strong topological invariant cannot change due to inclusion of translation-symmetrybreaking perturbations. On the other hand, delicate topological phases depend crucially on the presence of translational symmetry. Hence, in this work we use a more general definition, where the strong topological invariants are those invariants that can be defined on a *d*-dimensional sphere instead of BZ.
- ³⁹ A. Hatcher, Vector Bundles and K-Theory (2003).
- ⁴⁰ F. Nur Ünal, André Eckardt, and Robert-Jan Slager, "Hopf characterization of two-dimensional floquet topological insulators," Phys. Rev. Research 1, 022003 (2019).
- ⁴¹ There are more possibilities herein, ⁶⁴ one can define fragile classifications by allowing only certain ranks $\mathcal{P}_{\vec{k}}^n$ to be varied, although the physical relevance of such classification schemes is unclear.
- ⁴² Adrien Bouhon, QuanSheng Wu, Robert-Jan Slager, Hongming Weng, Oleg V. Yazyev, and Tomáš Bzdušek, "Non-abelian reciprocal braiding of weyl points and its manifestation in zrte," Nature Physics **16**, 1137–1143 (2020).
- ⁴³ The group $\pi_i(X, A)$ is not isomorphic to $\pi_i(X/A)$ in general. For example, when $X = D^2$ and $A = S^1$, the group $\pi_i(D^2, S^2)$ is trivial for i > 2 as seen by exact sequence similar to Eq. (3), whereas the $\pi_i(D^2/S^1 = S^2)$ is non-trivial for infinitely many values of *i*. The isomorphism (8) follows directly from the long exact sequence for the fibration $U(1)^N \to U(N) \to U(N)/U(1)^N$.
- ⁴⁴ Shinsei Ryu, Andreas P Schnyder, Akira Furusaki, and Andreas W W Ludwig, "Topological insulators and superconductors: tenfold way and dimensional hierarchy," New Journal of Physics **12**, 065010 (2010).
- ⁴⁵ Xiao-Liang Qi and Shou-Cheng Zhang, "Spin-charge separation in the quantum spin hall state," Phys. Rev. Lett. 101, 086802 (2008).
- ⁴⁶ Andrew M. Essin, Ari M. Turner, Joel E. Moore, and David Vanderbilt, "Orbital magnetoelectric coupling in band insulators," Phys. Rev. B 81, 205104 (2010).
- ⁴⁷ Luka Trifunovic, "Bulk-and-edge to corner correspondence," Phys. Rev. Research 2, 043012 (2020).
- ⁴⁸ Since the Wannier cut is performed on all the bands, unlike in Ref. 47, no condition on the crystal's termination needs to be imposed, i.e., a metallic termination is allowed.
- ⁴⁹ Thomas Olsen, Maryam Taherinejad, David Vanderbilt, and Ivo Souza, "Surface theorem for the chern-simons axion coupling," Phys. Rev. B **95**, 075137 (2017).
- ⁵⁰ Penghao Zhu, Taylor L. Hughes, and A. Alexandradinata, "Quantized surface magnetism and higher-order topology: Application to the hopf insulator," Phys. Rev. B **103**, 014417 (2021).
- ⁵¹ A direct consequence of this non-uniqueness is inability to uniquely define edge polarization and quadrupole moment of two-dimensional insulators^{47,59}.
- ⁵² Aleksandra Nelson, Titus Neupert, Tomáš Bzdušek, and A. Alexandradinata, "Multicellularity of delicate topological insulators," arXiv e-prints, arXiv:2009.01863 (2020), arXiv:2009.01863 [cond-mat.mes-hall].
- 53 P Streda, "Theory of quantised hall conductivity in two

dimensions," Journal of Physics C: Solid State Physics 15, L717–L721 (1982).

- ⁵⁴ The more precise statement is that the total shift from all the edge bands is N_{Hopf} , i.e., the shift does not need to be carried by a single band.
- ⁵⁵ Luka Trifunović, Seishiro Ono, and Haruki Watanabe, "Geometric orbital magnetization in adiabatic processes," Phys. Rev. B **100**, 054408 (2019).
- ⁵⁶ T. Thonhauser, Davide Ceresoli, David Vanderbilt, and R. Resta, "Orbital magnetization in periodic insulators," Phys. Rev. Lett. **95**, 137205 (2005).
- ⁵⁷ Such "leakage" occurs also for time-independent band insulators""⁵⁹.
- ⁵⁸ Michael Victor Berry, "Quantal phase factors accompanying adiabatic changes," Proceedings of the Royal Society of London. A. Mathematical and Physical Sciences **392**, 45–57 (1984).
- ⁵⁹ Shang Ren, Ivo Souza, and David Vanderbilt,

"Quadrupole moments, edge polarizations, and corner charges in the wannier representation," Phys. Rev. B **103**, 035147 (2021).

- ⁶⁰ Paraj Titum, Erez Berg, Mark S. Rudner, Gil Refael, and Netanel H. Lindner, "Anomalous floquet-anderson insulator as a nonadiabatic quantized charge pump," Phys. Rev. X 6, 021013 (2016).
- ⁶¹ Arijit Kundu, Mark Rudner, Erez Berg, and Netanel H. Lindner, "Quantized large-bias current in the anomalous floquet-anderson insulator," Phys. Rev. B **101**, 041403 (2020).
- ⁶² The group \mathbb{R} of real numbers is universal cover of the group $\pi_1(SO(2)) = S^1$.
- ⁶³ R. Kennedy and M. R. Zirnbauer, "Bott periodicity for z₂ symmetric ground states of gapped free-fermion systems," Commun. Math. Phys. **342**, 909 (2016).
- ⁶⁴ Adrien Bouhon, Tomas Bzdušek, and Robert-Jan Slager, "Geometric approach to fragile topology beyond symmetry indicators," Phys. Rev. B **102**, 115135 (2020).