# TWO-STAGE AUGMENTATION AND ADAPTIVE CTC FUSION FOR IMPROVED ROBUSTNESS OF MULTI-STREAM END-TO-END ASR

Ruizhi Li<sup>1</sup>, Gregory Sell<sup>1,2</sup>, Hynek Hermansky<sup>1,2</sup>

<sup>1</sup>Center for Language and Speech Processing, The Johns Hopkins University, USA <sup>2</sup>Human Language Technology Center of Excellence, The Johns Hopkins University, USA

# ABSTRACT

Performance degradation of an Automatic Speech Recognition (ASR) system is commonly observed when the test acoustic condition is different from training. Hence, it is essential to make ASR systems robust against various environmental distortions, such as background noises and reverberations. In a multi-stream paradigm, improving robustness takes account of handling a variety of unseen single-stream conditions and inter-stream dynamics. Previously, a practical two-stage training strategy was proposed within multi-stream end-to-end ASR, where Stage-2 formulates the multi-stream model with features from Stage-1 Universal Feature Extractor (UFE). In this paper, as an extension, we introduce a two-stage augmentation scheme focusing on mismatch scenarios: Stage-1 Augmentation aims to address single-stream input varieties with data augmentation techniques; Stage-2 Time Masking applies temporal masks on UFE features of randomly selected streams to simulate diverse stream combinations. During inference, we also present adaptive Connectionist Temporal Classification (CTC) fusion with the help of hierarchical attention mechanisms. Experiments have been conducted on two datasets, DIRHA and AMI, as a multi-stream scenario. Compared with the previous training strategy, substantial improvements are reported with relative word error rate reductions of 29.7 - 59.3% across several unseen stream combinations.

*Index Terms*— Multi-Stream, Robustness, Two-Stage Augmentation, Adaptive CTC Fusion

# 1. INTRODUCTION

The multi-stream paradigm of speech processing has been an active research area, in which parallel information sources are simultaneously considered for knowledge fusion. A robust fusion strategy is crucial to reliably address a variety of scenarios with different dynamics across streams. As one inspiration, the idea of parallel processing in human auditory systems has successfully motivated developments of various multi-stream frameworks in hybrid ASR [1, 2, 3, 4]. For instance, multi-band acoustic modeling [3, 4] was proposed to improve noise robustness for a speech recognizer. Performance measures were introduced to select the most informative source in spatial acoustic scenes for hearing aids [5] or determine the quality of the model outputs [6]. Multi-modal approaches combined visual [7] or symbolic [8] inputs together with speech signals to improve speech recognition. This work concentrates on the setting of multiple far-field microphone arrays, e.g., meeting rooms or domestic scenarios. The common methods of combing multiple arrays in conventional ASR are posterior combination [9, 10], ROVER [11], distributed beamformer [12], and selection based on Signal-to-Noise/Interference Ratio (SNR/SIR) [13].

The multi-stream end-to-end framework was present in previous studies [14, 15], in which the MEM-Array model was introduced for multi-array applications. It is a single neural network that takes multiple inputs and directly outputs word/letter sequences. This framework was proposed based on a joint CTC/Attention E2E scheme [16, 17, 18], where each stream is characterized by a separate encoder and CTC network. A Hierarchical Attention Network (HAN) [15, 19] acts as a fusion component to dynamically guide the system towards streams carrying more discriminative information. A practical two-stage training strategy was introduced later in [20]. In Stage-1, an Universal Feature Extractor (UFE) is optimized without requiring parallel data; Stage-2 formulates a multi-stream model directly on the UFE features with focus on solely training the HAN component.

The previous two-stage training strategy [20] offers a promising direction to further improve the robustness of multi-stream systems. It involves augmentation of training data, with an emphasis on single-stream variations in Stage-1 and inter-stream dynamics in Stage-2. Moreover, in [20], pre-defined equal CTC contributions during inference can potentially confuse the decoding procedure, especially when acoustic conditions among streams are dramatically different.

In this paper, we present a two-stage augmentation scheme and adaptive CTC fusion targeting the aforementioned situations. The proposed techniques have the following highlights:

- Stage-1 Augmentation aims to train a well-generalized encoder so that the resulting UFE features could be robust against different unseen stream conditions. Both online augmentation (SpecAugment [21]) and offline augmentation approaches are explored. Stage-2 Time Masking applies temporal masks on the UFE features. It provides a simple online augmentation technique to create inter-stream dynamics.
- Adaptive CTC fusion applies the stream fusion vector to the CTC networks in the decoding step. CTC contributions then change dynamically depending on the HAN component, instead of the previous approach of pre-fixed weights.

# 2. MULTI-STREAM END-TO-END FRAMEWORK

In this section, we review the MEM-Array model, one representative framework of the multi-stream approach with focus on far-field microphone arrays. An efficient two-stage training strategy is also discussed.

#### 2.1. MEM-Array Model

An end-to-end ASR model addressing general multi-stream scenarios was proposed in [14] within the joint CTC/Attention architecture. As one realization of the multi-stream approach, the MEM-Array model can take as input parallel streams from several distant microphone arrays. We denote a  $T^{(i)}$ -length sequence of D-dimensional speech vectors as  $X^{(i)} = \{\mathbf{x}_t^{(i)} \in \mathbb{R}^D | t = 1, 2, ..., T^{(i)}\}$ , where superscript  $i \in \{1, ..., N\}$  is the index for *i*-th stream. The MEM-Array model directly maps N information sources,  $X = \{X^{(1)}, X^{(2)}, ..., X^{(N)}\}$ , into an L-length label sequence,  $C = \{c_l \in \mathcal{U} | l = 1, 2, ..., L\}$ . Here  $\mathcal{U}$  is a set of distinct labels.

In the MEM-Array model, multiple microphone arrays are activated by separate encoders with identical architectures to capture diverse information. The Encoder<sup>(i)</sup> operates on the acoustic sequence  $X^{(i)}$  to extract a set of higher-level feature representations  $H^{(i)} = \{\mathbf{h}_1^{(i)}, ..., \mathbf{h}_{\lfloor T^{(i)}/s \rfloor}^{(i)}\}$ , where s is the subsampling factor defined by the encoder architecture.

Two levels of attention mechanisms are designated to combine the different views. A frame-level attention mechanism is assigned to each encoder to obtain the stream-specific speech-label alignment. A location-based attention network [22] is applied to compute the letter-wise context vector  $\mathbf{r}_{l}^{(i)}$  for stream *i*:

$$\mathbf{r}_{l}^{(i)} = \sum_{t=1}^{\lfloor T^{(i)}/s \rfloor} a_{lt}^{(i)} \mathbf{h}_{t}^{(i)}, \qquad (1)$$

where  $a_{lt}^{(i)}$  is the attention weight, a soft-alignment of  $\mathbf{h}_{t}^{(i)}$  for output  $c_{l}$ . A hierarchical stream-level attention mechanism then handles different dynamics across the streams. The fusion context vector  $\mathbf{r}_{l}$  is computed in a content-based attention network [22]:

$$\mathbf{r}_l = \sum_{i=1}^N \beta_l^{(i)} \mathbf{r}_l^{(i)},\tag{2}$$

$$\beta_l^{(i)} = \text{HierarchicalAttention}(\mathbf{q}_{l-1}, \mathbf{r}_l^{(i)}), i \in \{1, ..., N\}.$$
(3)

The Softmax output  $\beta_l^{(i)}$  represents a stream-level attention weight for stream *i* of letter prediction  $c_l$ .

Moreover, a separate CTC network is designated for each encoder. Per-encoder CTC modules have pre-defined equal contributions for joint training and decoding. In the beam search, the CTC prefix score [18, 23]  $\alpha_{\text{ctc}}(h)$  of hypothesized sequence *h* is as follows:

$$\alpha_{\rm ctc}(h) = \frac{1}{N} \sum_{i=1}^{N} \alpha_{\rm ctc}{}^{(i)}(h), \tag{4}$$

where equal weight is assigned to each CTC network.

## 2.2. Two-Stage Training Strategy

With an increasing number of streams (encoders) involved, jointly training a massive network requires substantial memory and vast amounts of parallel data. A two-stage training strategy was present in [20] to tackle the aforementioned issues, depicted in Fig. 1. This strategy resulted in performance improvements while efficiently scaling the training procedure.

Firstly, Stage-1 focuses on training a single-stream ASR model using various data with no presumption of parallel streams. The well-optimized encoder, which is referred to as Universal Feature Extractor (UFE), is used to further process acoustic frames from individual streams to generate UFE features,  $\{H^{(1)}, H^{(2)}, ..., H^{(N)}\}$ . In addition, byproducts in Stage-1, such as decoder, CTC and frame-level attention, are used for initialization in Stage-2. Secondly, Stage-2 formulates a multi-stream architecture directly operating on the UFE features as inputs with no highly-parameterized parallel encoders involved. We define the streams used for Stage-2 training as target streams. With pre-trained components frozen during optimization, the model concentrates solely on the stream-level attention.

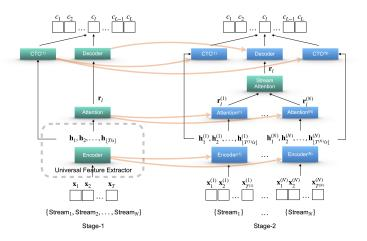


Fig. 1. Two-Stage Training Strategy [20]. Color "green" indicates the components are trainable; Color "blue" means parameters of the components are frozen.

## 3. PROPOSED APPROACHES FOR ROBUSTNESS

As an extension of the two-stage training strategy, in this section, we present a two-stage argumentation scheme and an adaptive CTC fusion to improve robustness of the MEM-Array model.

## 3.1. Two-Stage Augmentation

Following the framework of the two-stage training strategy described in Fig. 1, the proposed two-stage augmentation scheme defines individual steps to simulate single-stream variations and inter-stream dynamics, respectively.

### 3.1.1. Stage-1 Augmentation

The goal of Stage-1 training is to obtain a set of UFE features with more discriminative power for Stage-2 prediction. With limited amount of data for target streams in Stage-2, data augmentation in Stage-1 is a strategy to create more data with a diverse set of conditions and also to involve audio from non-target arrays. In this work, we explore two approaches to improve training with data augmentation in the multi-array scenario:

- SpecAugment [21] is an online augmentation technique that degrades input on the fly in the training mini-matches. It views the spectrogram as a visual representation, and modifies the spectrogram by warping it in the time direction and applying masks in frequency and time.
- The second approach is offline augmentation that generates extra data before training. In the multi-stream framework, we conduct experiments with either simulated audio or real recordings from non-target streams. In DIRHA [24], several reverberated versions of clean speech are generated using premeasured room impulse responses; In AMI [25], recordings from close-talk microphones in addition to microphone arrays are used for Stage-1 training.

# 3.1.2. Stage-2 Time Masking

Stage-2 augmentation aims to improve a multi-stream model's robustness against variations in inter-stream dynamics. For instance, the model needs to learn how to reliably handle the situation if one of the arrays suddenly fails in a meeting setting. Since the UFE features are the direct inputs for Stage-2, we consider augmentation on UFE features instead of log-Mel filter bank features.

In this work, we introduce Stage-2 Time Masking, a simple but effective method to create differences across the streams. Inspired by temporal masking in SpecAugment, Stage-2 Time Masking masks the UFE features in time for individual streams. For each utterance during training, a pre-defined number of time masks are placed on the UFE features. The mask will replace the value of the original UFE features with the filled mask value within the masking region. The applied location and duration of a mask are both randomly chosen from a uniform distribution. Note that Stage-2 Time Masking is applied only during training. The time mask is utterance-specific, in that it replaces the features with the mean value of the UFE features for that utterance.

The Stage-2 Time Masking is intended to mimic the situation of a partial loss of a speech segment for one of the streams. Compared with augmentation at the acoustic level, Stage-2 Time Masking is computationally easy to apply with no additional data.

# 3.2. Adaptive CTC Fusion

In the previous study [20], the CTC component of each stream was pre-trained in Stage-1 and kept frozen in Stage-2 for training. During inference in a multi-stream setting, equal decoding weights across all streams were assigned to the CTC components in Eq. 4. These pre-defined CTC weights could be problematic if one array is in an acoustic condition that is significantly worse than the others.

In this work, we propose adaptive CTC fusion during decoding to mitigate the problem above using the knowledge from hierarchical attention mechanism. For every prediction, the hierarchical attention network produces an attention vector  $[\beta_l^{(1)}, \beta_l^{(2)}, ..., \beta_l^{(N)}]$  across all streams, which steers the system to more informative streams. Since a label-synchronous beam search is employed during inference, each CTC component produces a prefix score,  $\alpha_{\text{ctc}^{(i)}}(h)$ , for a hypothesized sequence *h*. Instead of taking average of stream-specific prefix scores for overall CTC contribution of hypothesis *h*, we calculate the weighted average contributions from individual CTCs. The stream attention vector can be combined with CTC prefix scores  $\alpha_{\text{ctc}}(h)$  for a hypothesized sequence *h*:

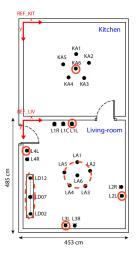
$$\alpha_{\rm ctc}(h) = \sum_{i=1}^{N} \beta_l^{(i)} * \alpha_{\rm ctc^{(i)}}(h), \tag{5}$$

where adaptive stream weight  $\beta_l^{(*)}$  is applied to each CTC network and *l* is the index of the latest prediction of hypothesis *h*.

# 4. DATA

Two datasets, DIRHA English WSJ [24] and AMI meeting corpus [25], were used for experiments and analysis.

The DIRHA English WSJ corpus focuses on the challenge of speech interactions via distributed microphones in a domestic environment. There are in total 32 microphones placed in an apartment with a living room and a kitchen. In our experiments, we chose two microphone arrays, Beam Linear Array (BLA) and Beam Circular Array (BCA), and five single microphones (depicted in Fig.



**Fig. 2.** DIRHA English WSJ Microphone Configuration. Streams selected are in red circles. Beam Circular Array contains 6 microphones (LA1-LA6), Beam Linear Array includes 11 microphones (LD02-LD12).

2) for use in either training or evaluation. Training data was created by contaminating the original Wall Street Journal clean speech (WSJ0 and WSJ1, 81 hours in total) with room impulse responses for corresponding streams. The development set for cross validation was simulated with typical domestic background noise and reverberation. For evaluation, read WSJ utterances were newly recorded simultaneously by all 32 channels in a real setting. In addition, we created a synthetic test stream, *NoMic*, to replicate the scenario of signal cut-off, where inputs are all zeros after mean and variance normalization.

The AMI meeting corpus was created in three instrumented rooms with meeting conversations. Each meeting room was configured with two microphone arrays and close-talk microphones for individual speakers, resulting in 100 hours of far-field signal-synchronized recordings. With segments of overlapping speakers removed, the training, development and evaluation set contain 81 hours, 9 hours and 9 hours of meeting recordings, respectively. Table 1 summarizes the stream descriptions used in subsequent experiments. For stream *IHM*, the close-talk microphone with the most energy among all attendees was selected at each time frame. In contrast, stream *IHM0* always took speech from speaker-0, regardless of if speaker-0 was speaking. Similar to the DIRHA setup, *NoMic* was created to mimic constant microphone dropout.

For each array in both datasets, multi-channel input was synthesized into a single-channel audio using the Delay-and-Sum beamforming technique with the BeamformIt Toolkit [26].

#### 5. EXPERIMENT SETUP

All the experiments were conducted using the Pytorch backend on ESPnet [27]. Table 2 describes the relevant setup information for the various experiments. Two model configurations were explored: *Config-1* included two BLSTM layers in the encoder and one LSTM layer in the decoder. A more complex model with *Config-2* had an additional two BLSTM layers and an extra LSTM layer as well. We used 50 distinct labels including 26 English letters and other special tokens, i.e., punctuation and sos/eos. A look-ahead word-level RNN-LM [28] was incorporated during inference. It was trained separately

 Table 1. AMI Meeting Corpus Stream Configuration.

Stream	Description
MDM SMDM	first microphone array second microphone array
IHM	individual headset microphones
IHM0	individual headset microphones (fixed speaker-0 for each meeting)
NoMic	constant stream dropout (all-zero inputs)

using Stochastic Gradient Descent (SGD) for 20 epochs.

Table 2. Experimental Configuration.

Feature	80-dim log-mel filter bank + 3-dim pitch		
Model			
Encoder type	VGGBLSTM [17, 29] (subsampling factor: 4)		
Encoder layers	Config-1: 6(CNN)+2(BLSTM)		
	Config-2: 6(CNN)+4(BLSTM)		
Encoder units	320 cells (BLSTM layers)		
Encoder projection	320 cells (BLSTM layers)		
Frame-level Attention	320-cell Content-based		
Stream Attention	320-cell Location-based		
Decoder type	LSTM		
Decoder layers	1 (Config-1) or 2 (Config-2)		
Decoder units	320 cells		
Train and Decode			
Optimizer	AdaDelta		
Batch size	30 (Stage-1); 15 (Stage-2)		
Training Epoch	30 epochs (patience:3 epochs)		
CTC weight $\lambda$	0.2 (train); 0.3 (decode)		
Label Smoothing	Type: Unigram [30], Weight: 0.05		
Beam size	30		
RNN-LM			
Туре	Look-ahead Word-level RNNLM [28]		
Size	1-Layer LSTM with 1,000 cells		
Vocabulary	65,000		
Train data	AMI:AMI; DIRHA:WSJ0-1+extra WSJ text		
LM weight $\gamma$	AMI:0.5; DIRHA:1.0		
SpecAugment [21]			
Time mask	#masks: 2; T: 40		
Frequency mask	#masks: 2; F: 30		

## 6. RESULTS AND DISCUSSIONS

# 6.1. Stage-1 Augmentation

To investigate the effectiveness of Stage-1 augmentation, we evaluated online and offline augmentation techniques on DIRHA and AMI datasets. Table 3 illustrates Stage-1 single-stream results using the proposed augmentation schemes. With the each model configuration, substantial Word Error Rate (WER) reductions were reported with SpecAugment, i.e., D1 v.s. D3 and D2 v.s. D4. Moreover, the more complex network Config-2 did not necessarily improve over the smaller model Config-1 until augmentation was utilized in training (i.e., D1 outperformed D2, but D4 outperformed all earlier models). We created additional reverberated copies of clean WSJ data using room impulse responses measured for four single microphones, i.e., L1L, L2L, L3L and L4L. D11 achieved better WERs across six streams compared to D5-D10. More importantly, D11, trained with all six streams, outperformed *D4* on the *BCA* and *BLA* evaluations, showing the value of the additional out-of-set data. From here, *D11* was selected as the Stage-1 model for the remaining DIRHA experiments.

**Table 3**. Stage-1 Augmentation: DIRHA English WSJ. Model size (2, 1) and (4, 2) represent *Config-1* and *Config-2* in Table 2. (% WER)

	Train		Model			Test l	Data		
ID	Data	SpecAug	Size	BCA	BLA	L1L	L2L	L3L	L4L
D1	BCA+BLA	No	(2,1)	33.9	30.7	-	-	-	-
D2	BCA+BLA	No	(4,2)	34	32	-	-	-	-
D3	BCA+BLA	Yes	(2,1)	27.1	24.4	-	-	-	-
D4	BCA+BLA	Yes	(4,2)	24.9	22.6	-	-	-	-
D5	BCA	Yes	(4,2)	27.1	_	-	-	-	-
D6	BLA	Yes	(4,2)	-	27.7	-	-	-	-
D7	L1L	Yes	(4,2)	-	-	28.3	-	-	-
D8	L2L	Yes	(4,2)	-	-	_	35.4	-	-
D9	L3L	Yes	(4,2)	-	-	_	-	33	-
D10	L4L	Yes	(4,2)	_	_	-	_	-	30.4
D11	All Streams	Yes	(4,2)	19.8	17.2	22.6	24.1	22.6	22.6

Table 4 summarizes Stage-1 augmentation results of AMI in a similar way to Table 3. It was clear looking at *A1-A4* that online augmentation (SpecAugment) consistently decreased error rates. Including additional close-talk stream *IHM*, *A8* showed lower WERs comparing to *A4*. From here, *A8* was utilized for AMI Stage-2 training.

Table 4. Stage-1 Augmentation: AMI. (% WER)

ID	Train Data	SpecAug	Model Size	MDM	Test Data SMDM	IHM
A1	MDM+SMDM	No	(2,1)	56.9	61.7	_
A2	MDM+SMDM	No	(4,2)	53.1	58.3	_
A3	MDM+SMDM	Yes	(2,1)	50.3	54.9	_
A4	MDM+SMDM	Yes	(4,2)	46.1	50.5	-
A5	MDM	Yes	(4,2)	50.5	-	-
A6	SMDM	Yes	(4,2)	-	55.5	_
A7	IHM	Yes	(4,2)	-	-	30.4
A8	All Streams	Yes	(4,2)	42.8	48.1	27.6

#### 6.2. Adaptive CTC Fusion

#### 6.2.1. Issues with Pre-defined CTC weights

In previous study [20], each CTC network in the multi-stream setting contributed equally during inference. These pre-defined CTC weights could cause performance degradation if one of streams is corrupted. We designed simple experiments in DIRHA to illustrate this issue. After Stage-1, we formulated a two-stream model using target streams, *BLA* and *NoMic* for training and testing. Since *BLA* was known to be the only informative source, stage-1 performance of 17.2% for *BLA* was viewed as the best possible result. In Table 5, the *Oracle* Stage-2 decoding setup with CTC weights [1.0; 0.0] achieved WER of 17.3%, essentially equivalent to the single-stream performance. However, WER increased to 20.5% when equal weights were applied. The proposed adaptive CTC fusion made the model more robust with the help of stream attention, reaching Stage-1 performance of 17.2% without any pre-existing knowledge of the relative value of the streams.

Table 5. Issues with Pre-defined CTC Weights. (% WER)

Model	Test
Stage-1: BLA only D11 in Table 3	17.2
Stage-2: BLA-NoMic Pre-defined CTC Weights [1.0; 0.0] Pre-defined CTC Weights [0.5; 0.5] Adaptive CTC Fusion	17.3 20.5 <b>17.2</b>

#### 6.2.2. Adaptive CTC Fusion: Matched Condition

To show the influence of adaptive CTC fusion in matched conditions, we conducted experiments with different two-stream acoustic conditions. In each experiment, training and evaluation data were drawn from the same arrays. Results are displayed in Table 6. In order to pick diverse conditions in DIRHA, three two-stream configurations were chosen, BLA-L2L, BLA-BCA and L3L-L4L. According to the Stage-1 performance, BLA was most informative single stream. BCA/L2L were the most similar/different streams to BLA in terms of WER. L3L and L4L resulted the same WER of 22.6%. For AMI, all three conbinations of the three streams were selected. WER improvements were observed across all six cases in the two datasets. From the analysis of the case BLA-L2L, we observed increasing percentage of improved utterances  $(77.0\% \rightarrow 78.5\%)$ . Note that the case of improved utterances describes the situation where WER from a multi-stream model is the same as or lower than the best single stream WERs.

Table 6. Adaptive CTC Fusion in Matched Conditions. (% WER)

Decoding Strategy	Train/Test Data				
DIRHA	BLA-L2L	BLA-BCA	L3L-L4L		
Pre-defined CTC [0.5; 0.5] Adaptive CTC Fusion	17.2 <b>16.9</b>	16.5 <b>16.1</b>	20.4 <b>20.1</b>		
AMI	MDM-SMDM	MDM-IHM	SMDM-IHM		
Pre-defined CTC [0.5; 0.5] Adaptive CTC Fusion	42 <b>41.6</b>	29.3 28.2	29.8 <b>28.3</b>		

#### 6.2.3. Adaptive CTC Fusion: Mismatched Condition

For the following experiments, we designated *BLA-L2L* and *MDM-SMDM* as the training stream configurations for DIRHA and AMI, respectively. In DIRHA, three mismatched test conditions were chosen: *BLA-NoMic* and *BLA-KA6* were the unseen scenarios where one stream (*BLA*) is known to greatly outperform the other. Note that *KA6* (Stage-1 WER: 61%) was a microphone in the kitchen while speakers read in the living room; *L3L-L4L* were the microphones with the same Stage-1 performances. We specified two mismtached conditions for AMI: *MDM-NoMic* and *MDM-IHM0*. Recall *IHM0* (Stage-1 WER: 73.7%) is the close-talk microphone attached to speaker-0. In DIRHA, results in Table 7 reported moderate improvement except *BLA-NoMic*, which sees a modest decline. Stream *NoMic* is an extreme case and may be too aggressive as a unseen test stream. For AMI, relative WER reductions of 6.5% and 4.8% were shown for the mismatched conditions.

Table 7. Adaptive CTC Fusion in Mismatch Conditions. (% WER)

Decoding Strategy	Test Data			
DIRHA (BLA-L2L)	BLA-NoMic	BLA-KA6	L3L-L4L	
Pre-defined CTC [0.5; 0.5] Adaptive CTC Fusion	<b>26.9</b> 27.1	21 20.7	20.3 20	
AMI (MDM-SMDM)	MDM-NoMic	MDM-IHM0	-	
Pre-defined CTC [0.5; 0.5] Adaptive CTC Fusion	46.1 <b>43.1</b>	44 <b>41.9</b>	_	

## 6.3. Stage-2 Time Masking

To demonstrate another potential weakness of the previous MEM-Array system, we designed experiments in DIRHA to demonstrate potential performance degradation because of a mismatched test condition, as depicted in Table 8. *BLA-L2L* and *BLA-NoMic* were used to train and test two Stage-2 models. While the matched conditions on the diagonal of Table 8 exhibited reasonable results, the model trained with *BLA-L2L* is unable to handle the unseen condition *BLA-NoMic*, degrading by nearly 10% absolute WER decrease comparing to Stage-1 *BLA* performance, 17.2%.

 Table 8. Evaluation in Matched and Mismatched Conditions. (%

 WER)

	Test Data		
Model	BLA-L2L	BLA-NoMic	
Stage-2 BLA-L2L	16.9	27.1	
Stage-2 BLA-NoMic	17.6	17.2	

Stage-2 Time Masking was proposed to target the scenario mentioned above with results in Table 9. Two multi-stream models were trained using *BLA-L2L* (DIRHA) and *MDM-SMDM* (AMI), respectively. During training, a time mask was created with the length uniformly sampled from [0, 10] (in frames). Note that 10 frames accounted for 0.4 second due to subsampling. The mask was applied in a randomly selected position on the UFE features.

We experimented with different numbers of time masks. For DIRHA experiments, a model trained with 3 time masks per stream gave the optimal results. In particular, substantial absolute WER improvement of 9.3% were seen when evaluating *BLA-NoMic*, presumably because it is essentially the situation that stage-2 augmentation is simulating. WER on *BLA-KA6* also decreased while keeping other conditions unchanged or slightly improved. In AMI experiments, Stage-2 augmentation kept all test conditions under similar performances. It is likely that the AMI model could already handle these unseen conditions properly. For instance, without Stage-2 time masking, *MDM-NoMic* achived a WER of 43.1% which is close to the Stage-1 *MDM* performance of 42.8%. The number of masks is set to be 3 for DIRHA and 1 for AMI based on matched condition performances.

For comparison, input dropout on the UFE features was implemented. Stage-2 Time Masking constantly obtained lower WERs in all conditions, which supported the idea of creating stream dynamics instead of unit dropout over the inputs.

Table 9. Stage-2 Time Masking. (% WER)

Model		Test Da	ta	
DIRHA	BLA-L2L	BLA-NoMic	BLA-KA6	L3L-L4L
Stage2 BLA-L2L	16.9	27.1	20.7	20
- Input Dropout 0.2	17.7	38.1	22.1	20.6
- Input Dropout 0.5	19.2	21	23.6	22.6
- Time Masking (#mask=1)	17	18	19.3	20.1
- Time Masking (#mask=2)	16.9	18.2	19.4	20
- Time Masking (#mask=3)	16.6	17.8	19.2	20
AMI	MDM-SMDM	MDM-NoMic	MDM-IHM0	-
Stage2 MDM-SMDM	41.6	43.1	41.9	-
- Input Dropout 0.2	42.3	44.5	42.6	-
- Input Dropout 0.5	45.2	49.5	46.3	-
- Time Masking (#mask=1)	41.6	43.1	41.6	-
- Time Masking (#mask=2)	41.6	43	41.9	-
- Time Masking (#mask=3)	41.7	43	41.8	-

#### 6.4. Discussion on Amount of Parallel Data

Generally, parallel data are more expensive to collect. In this section, we examined how much parallel data could be sufficient for Stage-2 model training with a reasonable performance. We used *BLA-L2L* in DIRHA for this demonstration. As described in Table 10, 1 hour data per stream could maintain fair WERs with only an average of 5.3% performance degradation, indicating a relatively low burden for data resources.

Table 10. Discussion on Amount of Parallel Data. (% WER)

Training Data	Test Data				
(Hours)	BLA-L2L	BLA-NoMic	BLA-KA6	L3L-L4L	
0.1	17.1	24	21.3	20.4	
1	17	20.4	20	20.1	
10	16.7	18.1	18.9	20.2	
81 (All)	16.6	17.8	19.2	20.1	

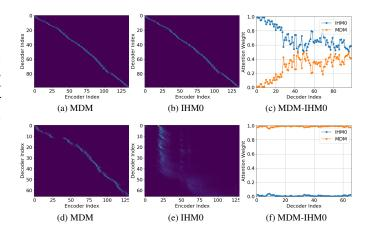
# 6.5. Overall

Table 11 summarizes the contributions of each proposed step, in this case using BLA-L2L and MDM-SMDM as the training stream configurations for DIRHA and AMI, respectively, while test data includes matched and mismatched conditions. Stage-1 augmentation together with a more complex model consistently reduced the WERs. Adaptive CTC fusion and Stage-2 time masking provided notable improvements in various scenarios. Overall, compared to the previous training strategy [20], we observed average relative WER reductions of 45.2% (DIRHA) and 30.7% (AMI). In particular, substantial relative WER improvement of 29.7-59.3% was reported across several mismatched stream conditions. For fair comparison, we also evaluated the model where the HAN component was replaced by fixed stream fusion weights [0.5; 0.5] for fusion of context vectors. In these cases, the components, including CTC, frame-level attention and decoder, were optimized during Stage-2. Our proposed model greatly outperformed the model with no stream attention.

To visualize the effect of the stream attention, Fig. 3 shows attention plots of two examples from evaluation set *MDM-IHM0* in AMI. In the first example, (a)-(c), speaker-0 was speaking, and as a result both *MDM* and *IHM0* were informative sources, and the stream attention in (c) gave weights to both inputs, though shifted slightly towards *IHM0* since this close-talk stream had better speech

Table 11. Overall Results. (% WER)

Model		Test D	ata	
DIRHA (BLA-L2L)	BLA-L2L	BLA-NoMic	BLA-KA6	L3L-L4L
Two-Stage Training	27.4	43.8	37.9	29.7
+ Large Model	28	57.4	37.8	29.7
+ Stage-1 Augment.	17.2	26.9	21	20.3
+ Adaptive CTC Fusion	16.9	27.1	20.7	20
+ Stage-2 Time Masking	16.6(39.4%)	17.8(59.3%)	19.2(49.3%)	20(32.7%)
No Stream Attention	36.2	66.5	49.4	37.2
AMI (MDM-SMDM)	MDM-SMDM	MDM-NoMic	MDM-IHM0	-
Two-Stage Training	55.5	69	59.2	_
+ Large Model	52	62	55.1	-
+ Stage-1 Augment.	42	46.1	44	_
+ Adaptive CTC Fusion	41.6	43.1	41.9	_
+ Stage-2 Time Masking	41.6(25.0%)	43.1(37.5%)	41.6(29.7%)	-
No Stream Attention	56	69.7	65.8	-



**Fig. 3.** Sentence Analysis of Attention Mechanism during Inference. Example 1 (speaker-0 speaking) includes (a),(b),(c); Example 2 (speaker-0 not speaking) includes (d),(e),(f). (a) and (d) are framewise attention alignments of MDM; (b) and (e) are frame-wise attention alignments of *IHM0*; (c) and (f) are stream attention weights of *MDM-IHM0*.

quality. In the second example, (d)-(f), speaker-0 was not speaking and so another speaker's audio was recorded by MDM while IHM0 could barely capture any speech. In this case, the stream fusion mechanism correctly attended to MDM with nearly 100% confidence.

# 7. CONCLUSION

In this work, we presented a two-stage augmentation scheme and adaptive CTC fusion for the purpose of improving robustness of the multi-stream end-to-end model against diverse testing conditions. Inherited from the two-stage training strategy, the two-stage augmentation consistently improved performance across matched and mismatched conditions; adaptive CTC fusion enhances the robustness by applying stream attention weights dynamically. For future research, stream-specific knowledge could be used for a more customized stage-2 training, and more sophisticated attention mechanisms could be explored for stream fusion.

## 8. REFERENCES

- Hynek Hermansky, "Multistream recognition of speech: Dealing with unknown unknowns," *Proc. of the IEEE*, vol. 101, no. 5, pp. 1076–1088, 2013.
- [2] Hynek Hermansky, "Coding and decoding of messages in human speech communication: Implications for machine recognition of speech," *Speech Communication*, 2018.
- [3] Sri Harish Reddy Mallidi, A Practical and Efficient Multistream Framework for Noise Robust Speech Recognition, Ph.D. thesis, Johns Hopkins University, 2018.
- [4] Sri Harish Mallidi and Hynek Hermansky, "Novel neural network based fusion for multistream asr," in *Proc. of ICASSP*. IEEE, 2016, pp. 5680–5684.
- [5] Bernd T Meyer, Sri Harish Mallidi, Angel Mario Castro Martinez, Guillermo Payá-Vayá, Hendrik Kayser, and Hynek Hermansky, "Performance monitoring for automatic speech recognition in noisy multi-channel environments," in *Proc. of SLT*. IEEE, 2016, pp. 50–56.
- [6] Ruizhi Li, Gregory Sell, and Hynek Hermansky, "Performance monitoring for end-to-end speech recognition," in *Proc. of IN-TERSPEECH*, 2019.
- [7] Shruti Palaskar, Ramon Sanabria, and Florian Metze, "Endto-end multimodal speech recognition," in *Proc. of ICASSP*. IEEE, 2018, pp. 5774–5778.
- [8] Adithya Renduchintala, Shuoyang Ding, Matthew Wiesner, and Shinji Watanabe, "Multi-modal data augmentation for endto-end asr," *Proc. Interspeech 2018*, pp. 2394–2398, 2018.
- [9] Xiaofei Wang, Ruizhi Li, and Hynek Hermansky, "Stream attention for distributed multi-microphone speech recognition," in *Proc. of INTERSPEECH*, 2018, pp. 3033–3037.
- [10] Feifei Xiong, Jisi Zhang, Bernd T Meyer, Heidi Christensen, and Jon Barker, "Channel selection using neural network posterior probability for speech recognition with distributed microphone arrays in everyday environments," in *CHiME-5*, 2018.
- [11] Jonathan G Fiscus, "A post-processing system to yield reduced word error rates: Recognizer output voting error reduction (rover)," in *Proc. of ASRU*. IEEE, 1997, pp. 347–354.
- [12] Takuya Yoshioka, Dimitrios Dimitriadis, Andreas Stolcke, William Hinthorn, Zhuo Chen, Michael Zeng, and Xuedong Huang, "Meeting transcription using asynchronous distant microphones," in *Proc. Interspeech 2019*, 2019, pp. 2968–2972.
- [13] Jun Du, Yan-Hui Tu, Lei Sun, Feng Ma, Hai-Kun Wang, Jia Pan, Cong Liu, Jing-Dong Chen, and Chin-Hui Lee, "The ustciflytek systems for chime-5 challenge," in *CHiME-5*, 2018.
- [14] Ruizhi Li, Xiaofei Wang, Sri Harish Mallidi, Shinji Watanabe, Takaaki Hori, and Hynek Hermansky, "Multi-stream end-toend speech recognition," *IEEE/ACM Transactions on Audio*, *Speech, and Language Processing*, vol. 28, pp. 646–655, 2019.
- [15] Xiaofei Wang, Ruizhi Li, Sri Harish Mallidi, Takaaki Hori, Shinji Watanabe, and Hynek Hermansky, "Stream attentionbased multi-array end-to-end speech recognition," in *Proc. of ICASSP*. IEEE, 2019, pp. 7105–7109.
- [16] Suyoun Kim, Takaaki Hori, and Shinji Watanabe, "Joint CTCattention based end-to-end speech recognition using multi-task learning," in *Proc. of ICASSP*, 2017, pp. 4835–4839.

- [17] Takaaki Hori, Shinji Watanabe, Yu Zhang, and William Chan, "Advances in joint CTC-attention based end-to-end speech recognition with a deep CNN encoder and RNN-LM," in *Proc.* of INTERSPEECH, 2017.
- [18] Shinji Watanabe, Takaaki Hori, Suyoun Kim, John R Hershey, and Tomoki Hayashi, "Hybrid ctc/attention architecture for end-to-end speech recognition," *IEEE Journal of Selected Topics in Signal Processing*, vol. 11, no. 8, pp. 1240–1253, 2017.
- [19] Ruizhi Li, Xiaofei Wang, Sri Harish Mallidi, Takaaki Hori, Shinji Watanabe, and Hynek Hermansky, "Multi-encoder multi-resolution framework for end-to-end speech recognition," arXiv preprint arXiv:1811.04897, 2018.
- [20] Ruizhi Li, Gregory Sell, Xiaofei Wang, Shinji Watanabe, and Hynek Hermansky, "A practical two-stage training strategy for multi-stream end-to-end speech recognition," in *ICASSP 2020-2020 IEEE International Conference on Acoustics, Speech and Signal Processing (ICASSP)*. IEEE, 2020, pp. 7014–7018.
- [21] Daniel S. Park, William Chan, Yu Zhang, Chung-Cheng Chiu, Barret Zoph, Ekin D. Cubuk, and Quoc V. Le, "Specaugment: A simple data augmentation method for automatic speech recognition," *Proc. of INTERSPEECH*, 2019.
- [22] Jan K Chorowski, Dzmitry Bahdanau, Dmitriy Serdyuk, Kyunghyun Cho, and Yoshua Bengio, "Attention-based models for speech recognition," in *Proc. of NIPS*, pp. 577–585. Curran Associates, Inc., 2015.
- [23] A Graves, "Supervised sequence labelling with recurrent neural networks [ph. d. dissertation]," *Technical University of Munich, Germany*, 2008.
- [24] Mirco Ravanelli, Piergiorgio Svaizer, and Maurizio Omologo, "Realistic multi-microphone data simulation for distant speech recognition," in *Proc. of INTERSPEECH*, 2016.
- [25] Jean Carletta, Simone Ashby, Sebastien Bourban, Mike Flynn, Mael Guillemot, Thomas Hain, Jaroslav Kadlec, Vasilis Karaiskos, Wessel Kraaij, Melissa Kronenthal, et al., "The ami meeting corpus: A pre-announcement," in *Proc. of MLMI*. Springer, 2005, pp. 28–39.
- [26] Xavier Anguera, Chuck Wooters, and Javier Hernando, "Acoustic beamforming for speaker diarization of meetings," *IEEE Transactions on Audio, Speech, and Language Processing*, vol. 15, no. 7, pp. 2011–2022, 2007.
- [27] Shinji Watanabe, Takaaki Hori, Shigeki Karita, Tomoki Hayashi, Jiro Nishitoba, Yuya Unno, Nelson Enrique Yalta Soplin, Jahn Heymann, Matthew Wiesner, Nanxin Chen, et al., "Espnet: End-to-end speech processing toolkit," in *Proc. of INTERSPEECH*, 2018, pp. 2207–2211.
- [28] Takaaki Hori, Jaejin Cho, and Shinji Watanabe, "End-to-end speech recognition with word-based rnn language models," in 2018 IEEE Spoken Language Technology Workshop (SLT). IEEE, 2018, pp. 389–396.
- [29] Jaejin Cho, Murali Karthick Baskar, Ruizhi Li, Matthew Wiesner, Sri Harish Mallidi, Nelson Yalta, Martin Karafiat, Shinji Watanabe, and Takaaki Hori, "Multilingual sequence-tosequence speech recognition: architecture, transfer learning, and language modeling," in *Proc. of SLT*, 2018.
- [30] Gabriel Pereyra, George Tucker, Jan Chorowski, Łukasz Kaiser, and Geoffrey Hinton, "Regularizing neural networks by penalizing confident output distributions," 2017.