Robust Functional Principal Component Analysis for Non-Gaussian Longitudinal Data

Rou Zhong^a, Shishi Liu^a, Jingxiao Zhang ^{*a}, and Haocheng Li^b

^aCenter for Applied Statistics, School of Statistics, Renmin University of China

^bDepartment of Mathematics and Statistics, University of Calgary

Abstract

Functional principal component analysis is essential in functional data analysis, but the inferences will become unconvincing when some non-Gaussian characteristics occur, such as heavy tail and skewness. The focus of this paper is to develop a robust functional principal component analysis methodology in dealing with non-Gaussian longitudinal data, for which sparsity and irregularity along with non-negligible measurement errors must be considered. We introduce a Kendall's τ function whose particular properties make it a nice proxy for the covariance function in the eigenequation when handling non-Gaussian cases. Moreover, the estimation procedure is presented and the asymptotic theory is also established. We further demonstrate the superiority and robustness of our method through simulation studies and apply the method to the longitudinal CD4 cell count data in an AIDS study.

Keywords: Functional principal component analysis, non-Gaussian, longitudinal study, Kendall's τ function, local polynomial smoother.

1 Introduction

Functional data analysis has become increasingly important due to its ubiquity in various areas. Many works have been devoted to the development of statistical methods for functional data. We recommend Wang et al. [2016] for a simple overview of some related studies. Moreover, the monograph by Ramsay and Silverman [2005] gave a comprehensive illustration for the major tools in functional data analysis.

^{*}zhjxiaoruc@163.com

With the rapid advancement of functional methodology, longitudinal study under functional framework gradually attracts attention. Longitudinal data are typically measured sparsely and irregularly over time with non-ignorable measurement errors. The dominant methods in longitudinal study are mainly through parametric models, such as random-effects models or generalized estimating equations, for which model assumptions are indispensable. Nevertheless, by regarding longitudinal data as some discrete observations that irregularly sampled from an underlying random process with random fluctuation, nonparametric functional approaches can be exerted. Therefore, less assumptions are needed and greater flexibility can be achieved. For this reason, a great deal of papers explored longitudinal and functional data simultaneously along this line of thought. In term of functional principal component analysis, Yao et al. [2005] first proposed a technique for longitudinal and functional data through conditional expectation. Subsequently, Hall et al. [2008] further considered the latent Gaussian processes, while Jiang and Wang [2010] accommodated covariate information in the process of functional principal component analysis. Hall et al. [2006] and Li and Hsing [2010] conducted some theoretical exploration. More complicated cases were taken into consideration in Chiou et al. [2014], Chiou and Müller [2016], Happ and Greven [2018], in which the subjects are multivariate longitudinal and functional data. As for the functional regression models, to list a few, Jiang and Wang [2011] developed the functional single index models for longitudinal data. Jiang et al. [2014] extended the functional sliced inverse regression to accommodate longitudinal covariates. Both Cao et al. [2015] and Li et al. [2020] considered the asynchronous data setting issue, that the observation times for the response and covariates are mismatched. Besides functional principal component analysis and regression, some other affairs have also been discussed. Ji and Müller [2017] constructed optimal designs for longitudinal and functional data by taking into account both trajectory recovery and response prediction. Zhou et al. [2018] proposed new estimators for mean and covariance functions using full quasi-likelihood with an adjustment of local kernel smoothing method.

Among the aforementioned methodology in functional data analysis, functional principal component analysis is a crucial technique due to the intrinsic infinite dimensional feature of functional data. Unfortunately, as pointed out by Kraus and Panaretos [2012] and Zhong et al. [2020], the inferences through functional methodology, especially functional principal component analysis, may be implausible when the data deviate from Gaussian assumption. Therefore, some robust estimators for principal components have been explored in the existing literatures. Locantore et al. [1999] introduced the spherical principal component analysis, the intuition of which is projecting the data onto the unit sphere. Following this idea, Gervini [2008] further developed the spherical principal components based on a newly defined functional median. In addition, theoretical properties and robustness of their estimators were also involved

in. More asymptotic results were given in Boente et al. [2019]. Bali et al. [2011] proposed several robust function principal component estimators through a projection-pursuit approach. Boente and Salibian-Barrera [2015] suggested the S-estimators for functional principal components using robust scale estimates. Although the Gaussian assumption is not essential any more for the above results, some distributional constraints are still imposed, such as symmetric or elliptical. On the other hand, they merely considered densely observed functional data and the measurement error was scarcely involved. To the best of our knowledge, only Hall et al. [2008] discussed non-Gaussian principal component estimates for longitudinal data. They proposed a latent Gaussian model, for which a known link function is required. Consequently, some implicit constraints on distribution are also imposed.

The goal of this paper is to provide robust estimators for functional principal components, which can be distribution-free and accommodate to longitudinal data. For this purpose, we propose a Kendall functional principal component analysis approach. To be specific, a novel Kendall's τ function is defined, which is inspired by the Kendall's τ correlation coefficient in Kendall [1938] and the spatial sign covariance function in Gervini [2008] and Boente et al. [2019]. The Kendall's τ function is further shown to have the same eigenspace as the population covariance function, with no need of assumption of symmetric distribution which is crucial for Gervini [2008] and Boente et al. [2019]. For the computation, local linear estimate for Kendall's τ function is introduced, then the estimations of the functional principal components are followed afterward. As the rank information is utilized, robustness can be achieved. It coincides with our simulation results which indicate that our method performs well even under heavy-tailed or skewed distribution for both dense and sparse designs. Moreover, we also explore the asymptotic consistency properties of our estimators in detail.

The contributions of this paper are summarized as follow. First, we proposed the Kendall's τ function whose principal components are identical to those of covariance function. Compared with covariance function, Kendall's τ function is less likely to be affected by the violation of Gaussian assumption, so that even heavy-tailed and skewed cases can be handled. Second, we introduced an estimating procedure for Kendall's τ function that suits for longitudinal data. Thereby the principal component estimators are subsequently obtained from the estimated Kendall's τ function. Third, we confirmed the asymptotic consistency for the estimated Kendall's τ function and principal components through careful theoretical analysis.

2 Methodology

2.1 Kendall Functional Principal Component Analysis

Let X(t) be a random process in $L^2(\mathcal{T})$ with mean function $\mu(t) = E\{X(t)\}$ and covariance function $\Sigma(s,t) = \operatorname{cov}\{X(s), X(t)\}$, where \mathcal{T} is a bounded and closed interval. The Mercer's Theorem provides spectral decomposition of functional version for $\Sigma(s,t)$, that is $\Sigma(s,t) =$ $\sum_{k=1}^{\infty} \lambda_k \phi_k(s) \phi_k(t)$, where $\lambda_1 > \lambda_2 > \cdots$ are the eigenvalues and ϕ_k 's are the corresponding eigenfunctions which form an orthogonal basis on $L^2(\mathcal{T})$. Further, X(t) admits the expansion $X(t) = \mu(t) + \sum_{k=1}^{\infty} \xi_k \phi_k(t)$, where the uncorrelated random coefficients $\xi_k, k = 1, 2, \ldots$ are functional principal component scores with mean zero and variance λ_k . The expansion refers to as the well-known Karhunen-Loève Theorem and indicates that the data-driven basis $\{\phi_k\}$ is optimal in the sense of mean squared error. In addition, the eigenfunctions, especially the first few, possess the capacity of characterizing various variation modes of the random function X [Hall et al., 2006]. Due to the merits above, estimation of the eigenfunctions becomes the primary task in functional principal component analysis and is of great interest.

The standard functional principal component analysis approach is based on solving the following eigenequations

$$\int_{\mathcal{T}} \Sigma(s,t)\phi_k(t)dt = \lambda_k \phi_k(s), k = 1, 2, \dots$$

Thus, an efficient estimation of the covariance function $\Sigma(s, t)$ turns to be the key issue in some articles related to functional principal component analysis [Lin and Wang, 2020, Wang et al., 2020]. However, covariance structure is unlikely to be accurately inferred in non-Gaussian circumstances [Kraus and Panaretos, 2012]. In order to improve estimating effectiveness for non-Gaussian cases, we conduct our analysis in a different way and propose a more flexible approach.

To start with, Gervini [2008] introduced a weighted covariance function (called spatial sign covariance function) which can be regarded as the covariance function of the centered curve after projecting onto the unit sphere. They demonstrated that the weighted covariance function shares the same eigenfunctions with the population covariance function. Nevertheless, this assertion was established under the assumption of symmetric distribution. Motivated by their work, we define the Kendall's τ function as

$$K(s,t) = E\Big[\frac{\{X(s) - \widetilde{X}(s)\}\{X(t) - \widetilde{X}(t)\}}{\|X - \widetilde{X}\|^2}\Big],$$

where \tilde{X} is an independent copy of X and $||X - \tilde{X}||^2 = \int \{X(u) - \tilde{X}(u)\}^2 du$. Theorem 1 in Section 3.1 shows that the Kendall's τ function K(s,t) also has the same eigenspace as

 $\Sigma(s,t)$, but without any distributional constraints. Properties of K(s,t) are carefully discussed in Section 3.1.

The Kendall's τ function involves the comparison of two subjects, X and \tilde{X} , while Gervini [2008] considered contrasting X with its functional median. In fact, this is the pivotal reason for the superiority of Kendall's τ function, of which the construction borrows the idea of Kendall's τ correlation coefficient. More intuition can be obtained from our proof of Theorem 1 in the Supplementary Material. Moreover, while Gervini [2008] assumed a finite *p*-component model, our results are even suitable for the infinite series expansions.

Consequently, Kendall functional principal component analysis considers the following eigenequations,

$$\int_{\mathcal{T}} K(s,t)\phi_k(t)dt = \lambda_k^*\phi_k(s), k = 1, 2, \dots,$$

where ϕ_k 's are the targeted eigenfunctions and λ_k^* is the *k*th eigenvalue of K(s,t) which may not be equivalent to λ_k . Therefore, the estimation of K(s,t) plays a crucial role in implementing our methods and the estimation procedure is thoroughly investigated in Section 2.2.

2.2 Estimation

To fit in with the characteristics of the longitudinal data, an extended model with additional measurement error is introduced. Denote X_i 's as the independent realizations of X. Let $t_{ij} \in \mathcal{T}, i = 1, \ldots, N, j = 1, \ldots, m_i$ be the *j*th observation time for the *i*th subject, where N is the sample size and m_i is the observation size for the *i*th subject. We assume that

$$Y_{ij} = X_i(t_{ij}) + \epsilon_{ij},\tag{1}$$

where Y_{ij} is the observation of the *i*th subject at t_{ij} with independent measurement error ϵ_{ij} . The errors are independent of X_i 's and identically distributed with $E(\epsilon_{ij}) = 0$ and $var(\epsilon_{ij}) = \sigma^2$. Model (1) is commonly used in the study for both longitudinal and functional data, and based on the Karhunen-Loève expansion, we have

$$Y_{ij} = \mu(t_{ij}) + \sum_{k=1}^{\infty} \xi_{ik} \phi_k(t_{ij}) + \epsilon_{ij}, \qquad (2)$$

where ξ_{ik} is the kth functional principal component score for the *i*th subject.

Starting from (1), we apply local linear smoother approach to handle the estimation of K(s,t). It is known that local linear smoother tends to pool all data across subjects together to achieve satisfactory estimates, thus is widely used in estimating the mean function and covariance function when Model (1) is under consideration [Yao et al., 2005, Li and Hsing,

2010]. However, the application of local linear smoother in estimating K(s,t) is nontrivial as it involves X and \tilde{X} simultaneously. In truth, Model (1) implies that each sample measured discretely and the observation time points are distinct from each other. The irregularity and the possible sparseness challenge the estimating procedure.

Let $k(\cdot)$ be a kernel function on [-1, 1] and $k_{h'}(t) = k(t/h')/h'$, where h' is the bandwidth. Define the "raw" Kendall's τ covariances as

$$K_i(t_{ik}, t_{il}) = \frac{1}{N-1} \sum_{j \neq i} \Big[\frac{\{Y_{ik} - \hat{X}_j(t_{ik})\}\{Y_{il} - \hat{X}_j(t_{il})\}}{\sum_{q=1}^{m_i} \{Y_{iq} - \hat{X}_j(t_{iq})\}^2/m_i} \Big],$$
(3)

where

$$\widehat{X}_{j}(t_{ik}) = \frac{\sum_{q} k_{h'}(t_{ik} - t_{jq}) Y_{jq}}{\sum_{q} k_{h'}(t_{ik} - t_{jq})}.$$

Then taking $K_i(t_{ik}, t_{il})$ as the input data for the local linear smoothing. More specifically, we endeavor to minimize

$$\sum_{i=1}^{N} \sum_{1 \le k \ne l \le m_i} \kappa_h (t_{ik} - s) \kappa_h (t_{il} - t) \{ K_i(t_{ik}, t_{il}) - \beta_0 - \beta_{11}(s - t_{ik}) - \beta_{12}(t - t_{il}) \}^2$$
(4)

with respect to β_0 , β_{11} and β_{12} , where $\kappa_h(t) = \kappa(t/h)/h$, $\kappa(\cdot)$ is a kernel function and h is the bandwidth. We further define $K_0(s,t) = |\mathcal{T}|K(s,t)$, where $|\mathcal{T}|$ represents the length of the interval \mathcal{T} , then $\hat{\beta}_0$ is the estimate of $K_0(s,t)$, so we also denote it as $\hat{K}_0(s,t)$. We only consider the pairs (t_{ik}, t_{il}) for $k \neq l$ in (4) to avoid the influence of the measurement error on the diagonal.

Remark 1. For the construction of the "raw" Kendall's τ covariances $K_i(t_{ik}, t_{il})$ in (3), the estimation of $X_j(t_{ik}), j \neq i$ is drawn to settle the irregularity issue. To estimate $X_j(t_{ik})$, we introduce a weighted average of $\{Y_{j1}, \ldots, Y_{jm_j}\}$ based on the local kernel weighting techniques, the underlying idea of which is offering more weight to the observations close in time while assigning less weight to the distant observations. The kernel function $k(\cdot)$ with support [-1, 1] is employed to the estimation. In practical, for the extremely sparse data, there may be no observation falls within the window width, then the estimation of $X_j(t_{ik})$ is infeasible for some j. In this case, we directly neglect the comparison of the certain jth sample with the ith sample in the computation of $K_i(t_{ik}, t_{il})$. Therefore, the bandwidth h' is observation size related, which can neither be very large to bring inaccuracy, nor very small to eliminate too much comparisons.

Remark 2. By minimizing (4), we obtain the estimate of $K_0(s,t)$ rather than the Kendall's τ function K(s,t). However, $K_0(s,t)$ and K(s,t) possess the same eigenfunctions since they differ

only by a constant multiple. Hence, it is plausible to estimate the eigenfunctions via $\widehat{K}_0(s,t)$ subsequently, more computational details for eigenfunctions are stated later. In addition, we adopt the generalized cross-validation method for the selection of the bandwidth h in (4).

From the discussion in Remark 2, we know that ϕ_k 's are exactly the eigenfunctions of $K_0(s,t)$. We further denote the *k*th eigenvalue of $K_0(s,t)$ as $\rho_k, k = 1, 2, \ldots$ Then given $\widehat{K}_0(s,t)$, the estimated eigenfunctions $\widehat{\phi}_k$'s are obtained from the eigenequations

$$\int_{\mathcal{T}} \widehat{K}_0(s,t)\widehat{\phi}_k(t)dt = \widehat{\rho}_k\widehat{\phi}_k(s), k = 1, 2, \dots,$$
(5)

where $\hat{\rho}_k$ is the estimate of ρ_k , $\hat{\phi}_k$ satisfies $\int_{\mathcal{T}} \hat{\phi}_k(t)^2 dt = 1$ and $\int_{\mathcal{T}} \hat{\phi}_k(t) \hat{\phi}_j(t) dt = 0$ for any $j \neq k$. Refer to Ramsay and Silverman [2005], the approximate solutions of eigenequations (5) can be acquired by discretizing $\hat{K}_0(s, t)$.

3 Theory

3.1 Properties of Kendall's τ function

In this section, we discuss properties of the Kendall's τ function K(s,t) in population view. Recall the Karhunen-Loève expansion

$$X(t) = \mu(t) + \sum_{k=1}^{\infty} \xi_k \phi_k(t),$$
(6)

which is mentioned in Section 2.1. We do not impose any distributional assumptions for $\xi_k, k = 1, 2, \ldots$ here. Therefore, the following attractive properties hold even for those distributions with peculiar characteristics, such as heavy-tailed and skewed.

Theorem 1. Denote the kth eigenfunction of Kendall's τ function K(s,t) as ϕ_k^* . Under (6), we have $\phi_k^* = \phi_k, k = 1, 2, \ldots$ Additionally, the eigenvalues $\{\lambda_k^*\}_{k=1}^{\infty}$ of K(s,t) have the same order as $\{\lambda_k\}_{k=1}^{\infty}$, which means $\lambda_1^* > \lambda_2^* > \cdots$, if $\lambda_1 > \lambda_2 > \cdots$.

Theorem 1 illustrates the potential of K(s,t) in functional principal component analysis, for eigenfunctions of K(s,t) are the same as those of covariance function. Further, K(s,t) is less affected by distribution of the data than covariance function and spatial sign covariance function in Gervini [2008]. Besides, more insights of the exact relationship between λ_k^* and λ_k can be gained from the proof of Theorem 1 in the Supplementary Material.

3.2 Consistency

We present the asymptotic properties of $\widehat{K}_0(s,t)$ and the estimated eigenfunctions $\widehat{\phi}_k$'s in this section. Proofs are provided in the Supplementary Material. We first list the assumptions below.

Assumption 1. The kernel functions $k(\cdot)$ and $\kappa(\cdot)$ are symmetric, bounded and compactly supported on [-1, 1]. Moreover, $\int v^2 \kappa(v) dv = \nu_2$, where ν_2 is a nonzero scalar.

Assumption 2. The observation number m_i 's are the independent realizations of the random variable m, and are independent of $\{(t_{ij}, Y_{ij}) : j = 1, ..., m_i\}$. Assume all m_i 's have the same order, that is $m_i \sim O_p(M), i = 1, ..., N$ and $M = O(N^{\alpha}), \alpha > 0$.

Assumption 3. $K_0(s,t)$ is twice continuously differentiable on \mathcal{T}^2 and its second-order partial derivatives are all bounded.

Assumption 4. Let g(t) be the density function of the observation times t_{ij} . Assume that g(t) is bounded away from zero with continuous and bounded second derivative.

Assumption 5. X(t) is smooth over \mathcal{T} with bounded first derivative.

Assumption 6. For the *i*th subject, let $\{t_1, \ldots, t_{m_i}\}$ be the equally spaced time points on \mathcal{T} . Assume that $t_{iq} - t_q = O_p(\Delta t), q = 1, \ldots, m_i, i = 1, \ldots, N$ and $\lim_{N \to \infty} \Delta t = 0$.

Assumption 7. The bandwidths satisfy $\lim_{N\to\infty} h' = 0$, $\lim_{N\to\infty} Mh' < \infty$, $\lim_{N\to\infty} h = 0$, $\lim_{N\to\infty} NM^2h^2/\log N = \infty$ and $\lim_{N\to\infty} NM^2h^6/\log N < \infty$.

Here Assumption 1 is a general assumption for kernel functions. Assumption 2 requires the observation numbers to be independent of the observation times and the observations [Yao et al., 2005]. Further, it also requests the magnitude of the observation size to be some order of the sample size so that the degree of sparseness can be described [Li and Hsing, 2010, Cai and Yuan, 2011, Zhang and Wang, 2016]. Assumptions 3-5 are conventional assumptions in functional data analysis. Similar to Hall et al. [2008], we also demand the observation times are approximately uniformly laid over the interval \mathcal{T} in Assumption 6. The bandwidth conditions are stated in Assumption 7.

Theorem 2. Under Assumptions 1-7, we have

$$\sup_{s,t\in\mathcal{T}} \left| \widehat{K}_0(s,t) - K_0(s,t) \right| = O_p \Big(\tau_1 + \tau_2 \Big),\tag{7}$$

where $\tau_1 = \left(NM^2h^2/\log N\right)^{-1/2} + h^2$ and $\tau_2 = M^{-1} + h'$.

Theorem 3. Under Assumptions 1-7, we have

$$\sup_{t\in\mathcal{T}} \left| \widehat{\phi}_k(t) - \phi_k(t) \right| = O_p \Big(\tau_1 + \tau_2 \Big), \tag{8}$$

where $\tau_1 = (NM^2h^2/\log N)^{-1/2} + h^2$ and $\tau_2 = M^{-1} + h'$.

Remark 3. From (7) and (8), $\hat{K}_0(s,t)$ and $\hat{\phi}_k$'s share the same convergence rate which can be separated into two parts, τ_1 and τ_2 . The first term τ_1 is a usual convergence rate for local linear smoother [Li and Hsing, 2010, Li, 2011], while the second term τ_2 originates from the estimation mentioned in Remark 1, and the estimation error is inevitable for the irregularity and sparsity of the observation times. It has been recognized that various magnitudes of the observation size M may lead to distinct asymptotic results [Cai and Yuan, 2011, Zhang and Wang, 2016]. Such feature occurs in our results with no exception. For dense data where α is relatively large, the convergence rates are dominated by τ_1 . In contrast, for a extremely small α , which results in sparse data, the convergence rate will be somewhat slow. Further, we conduct the numerical experiments for both dense and sparse cases in Section 4 and we delightedly find that our method outperforms the other method in both circumstances.

4 Simulation

To illustrate the performances of our method, we execute abundant simulation studies considering various eigenfunction settings and distinct distributions for both dense and sparse design. To be specific, the data are generated from (2) with $\mu(t) = t + \sin(t)$, $\epsilon_{ij} \sim N(0, 0.1)$. We further set the eigenvalues as $\lambda_1 = 9$, $\lambda_2 = 1.5$ and $\lambda_k = 0, k \ge 3$. For the eigenfunctions, we consider the following four cases:

- Case 1: $\phi_1(t) = \cos(\pi t/10)/\sqrt{5}$ and $\phi_2(t) = \sin(\pi t/10)/\sqrt{5}, t \in [0, 10].$
- Case 2: $\phi_1(t) = \cos(\pi t/10)/\sqrt{5}$ and $\phi_2(t) = \cos(\pi t/5)/\sqrt{5}, t \in [0, 10].$
- Case 3: $\phi_1(t) = \cos(\pi t/5)/\sqrt{5}$ and $\phi_2(t) = \sin(\pi t/5)/\sqrt{5}, t \in [0, 10].$
- Case 4: $\phi_1(t) = \cos(\pi t/5)/\sqrt{5}$ and $\phi_2(t) = \sin(2\pi t/5)/\sqrt{5}, t \in [0, 10].$

It can be realized that from Case 1 to Case 4, more volatility is provided to the eigenfunctions because the periods become shorter, leading to more tough estimation.

To demonstrate the robustness of our method to data deviating from Gaussian distribution, four distinct distributions are taken into account, by setting the component scores ξ_{ik} 's to follow Gaussian, mix-Gaussian [Yao et al., 2005], EC2 [Han and Liu, 2018], skew-t [Azzalini and Capitanio, 2014] distributions respectively with zero mean and corresponding variance. To give more detail, EC2 distribution is an elliptical distribution with heavy-tailed feature while skew-t distribution is an asymmetric distribution with skewed feature.

The irregularity and sparsity are set up similar to Yao et al. [2005]. Let $\{c_0, \ldots, c_{50}\}$ be the equally spaced grid over [0, 10] with $c_0 = 0$ and $c_{50} = 10$. Further, let $s_i = c_i + e_i, i = 0, \ldots, 50$ with $e_i \sim N(0, 0.1)$ and if $s_i < 0$ or $s_i > 10$, we set it as 0 and 10 respectively. So far the irregularity is imposed. For the observation number, we randomly choose it from $\{8, \ldots, 12\}$ for the relatively dense design and $\{2, \ldots, 5\}$ for the sparse design. Then the observation locations are randomly chosen from $\{s_1, \ldots, s_{49}\}$ in term of the observation numbers. Here we disregard the case in which some subjects with only one observation, for those subjects bring no contribution to the estimation. Moreover, we conduct 100 simulation runs with the sample size N = 100 in each run.

To compare our method with the popular method (PACE) in Yao et al. [2005], we consider the following criteria:

$$IMSE_{i} = \|\phi_{i} - \widehat{\phi}_{i}\|^{2} = \int_{\mathcal{T}} \{\phi_{i}(t) - \widehat{\phi}_{i}(t)\}^{2} dt, i = 1, 2$$
$$Angle_{i} = \arccos\left\{\left|\int_{\mathcal{T}} \phi_{i}(t)\widehat{\phi}_{i}(t)dt\right|\right\}, i = 1, 2,$$

where IMSE_i is the integrated mean squared error of $\hat{\phi}_i$ and Angle_i , which ranges from 0 to 90, is the angle between the direction of the true ϕ_i and the estimated $\hat{\phi}_i$. They all measure the discrepancies of the eigenfunction estimates.

The simulation results under dense design are summarized in Table 1. It is evident that across all the four eigenfunctions settings, the proposed method outperforms method of Yao et al. [2005] with greatly smaller IMSE_i and Angle_i, even under Gaussian distribution. That means more precise estimation can be achieved through Kendall functional principal component analysis. Further, we observe that the IMSE_i and Angle_i of Kendall functional principal component analysis under Gaussian distribution exhibit a slight increase when turning to EC2 distribution and skew-t distribution, while method by Yao et al. [2005] endures an obvious increasing trend, which demonstrates the robustness of our approach. The above findings provide numerical evidence for illustrating the superiority of our method in functional principal component analysis and its robustness to non-Gaussian data. Moreover, a peculiar decrease of the estimation error is emerged when switching from Gaussian distribution to mix-Gaussian distribution, which can also be found in the simulation results of Yao et al. [2005]. It is interesting that mix-Gaussian data can reach more accurate results than Gaussian data.

Table 2 shows the simulation results under sparse design for various distributions across the four eigenfunctions settings. For the sparse design, the $IMSE_i$ and $Angle_i$ of both methods

		Gaussian n		mix-C	mix-Gaussian		EC2		Skew-t	
		PACE	KFPCA	PACE	KFPCA	PACE	KFPCA	PACE	KFPCA	
Case 1	IMSE_1	0.013	0.006	0.011	0.006	0.018	0.007	0.030	0.008	
	IMSE_2	0.062	0.018	0.045	0.017	0.0780	0.018	0.119	0.019	
	Angle_1	6.198	4.091	5.653	4.111	7.034	4.396	8.425	4.493	
	Angle_2	11.716	7.294	11.188	7.257	13.671	7.241	16.065	7.662	
Case 2	IMSE_1	0.015	0.008	0.013	0.007	0.025	0.007	0.024	0.009	
	IMSE_2	0.082	0.027	0.076	0.023	0.132	0.030	0.132	0.027	
	Angle_1	6.460	4.844	6.182	4.482	8.112	4.569	8.161	4.978	
	Angle_2	15.455	8.963	14.460	8.341	18.590	9.377	18.521	9.144	
Case 3	IMSE_1	0.017	0.009	0.014	0.007	0.026	0.011	0.034	0.008	
	IMSE_2	0.109	0.025	0.079	0.025	0.172	0.031	0.206	0.026	
	Angle_1	7.236	5.081	6.551	4.608	8.779	5.414	9.947	4.848	
	Angle_2	16.888	8.801	15.320	8.676	20.549	9.576	22.498	8.825	
Case 4	IMSE_1	0.019	0.008	0.015	0.006	0.028	0.008	0.031	0.007	
	IMSE_2	0.184	0.046	0.198	0.041	0.430	0.052	0.426	0.053	
	Angle_1	7.488	4.874	6.695	4.297	8.778	5.019	9.221	4.633	
	Angle_2	22.757	11.789	23.207	10.986	33.464	12.508	34.392	12.606	

Table 1: Results of simulation studies under dense design settings

PACE, principal component analysis through conditional expectation [Yao et al., 2005]. KFPCA, the proposed Kendall functional principal component analysis.

		Gaussian		mix-Gaussian		EC2		Skew-t	
		PACE	KFPCA	PACE	KFPCA	PACE	KFPCA	PACE	KFPCA
Case 1	IMSE_1	0.030	0.020	0.027	0.019	0.057	0.024	0.051	0.026
	IMSE_2	0.247	0.010	0.251	0.102	0.296	0.113	0.300	0.129
	Angle_1	9.054	7.373	8.511	7.234	11.852	8.096	11.232	8.442
	Angle_2	25.436	16.649	25.097	16.952	27.735	17.470	27.185	19.138
Case 2	IMSE_1	0.036	0.023	0.025	0.029	0.047	0.032	0.051	0.036
	IMSE_2	0.313	0.212	0.260	0.237	0.468	0.292	0.432	0.274
	Angle_1	9.678	7.965	8.107	9.039	11.062	9.438	11.512	9.937
	Angle_2	28.997	23.397	27.253	25.445	36.680	28.040	35.713	26.912
Case 3	IMSE_1	0.055	0.043	0.047	0.039	0.097	0.058	0.111	0.060
	IMSE_2	0.512	0.184	0.429	0.190	0.553	0.220	0.530	0.229
	Angle_1	12.619	11.301	11.757	10.717	16.311	12.966	17.034	13.021
	Angle_2	38.519	22.623	34.593	23.099	39.885	25.037	39.776	25.821
Case 4	IMSE_1	0.062	0.039	0.038	0.032	0.090	0.045	0.098	0.046
	IMSE_2	0.892	0.664	0.890	0.678	1.039	0.763	1.004	0.681
	Angle_1	13.181	10.614	10.590	9.696	15.658	11.432	16.375	11.385
	Angle_2	54.662	46.060	54.715	45.870	59.781	49.546	58.799	46.877

Table 2: Results of simulation studies under sparse design settings

PACE, principal component analysis through conditional expectation [Yao et al., 2005].

KFPCA, the proposed Kendall functional principal component analysis.

show a significant growth compared with those in the dense design, as a result of less information contained in the former. As for the comparison of these two methods, we can get similar conclusions from Table 2 as the dense design. To be specific, our method leads to slightly better estimates for the first eigenfunction, while substantial improvements are gained for the estimation of the second eigenfunction. In contrast with the first eigenfunction, some deterioration in estimating the second eigenfunction is shown for both methods. We conjecture that the reason lies in the extreme sparseness, which makes the estimation for the higher-order eigenfunctions much tough. Furthermore, the robustness of Kendall functional principal component analysis can be revealed in the same way as the dense design.

5 Real Data Analysis

In this section, we apply the proposed method on the longitudinal CD4 cell count data from a human immunodeficiency virus (HIV) study for patients with AIDS [Wohl et al., 2005]. The data set can be obtained from Cao et al. [2015]. As we know, CD4 cells play an important role in our immune system. However, CD4 cells will be attacked and destroyed when infected HIV. Therefore, the number or percentage of CD4 cells reflect the disease progression for the HIV infected person, and then become a usual health status marker. There were 190 subjects enrolled in this AIDS study from June 1997 to January 2002. Nevertheless, because of the occurrences of missing visits and the randomness of HIV infections, the data evidently show some sparse and irregular features. Figure 1(a) is the design plot for the entire data. Although the data are not required to be dense, the pooled data from all subjects should roughly fill the domain of $\mathcal{T} \times \mathcal{T}$. It is obvious that the assembled pairs $(t_{ij}, t_{ik}), i = 1, \dots, N, j \neq k$ are extremely sparse in the first 400 days, making both the proposed method and method by Yao et al. [2005] unstable. Therefore, the measurements of the first 400 days are neglected in the following analysis and the design plot after adjustment is given in Figure 1(b). Moreover, the frequencies of different observation numbers are listed in Table 3. As we only consider the data after the first 400 days, one subject is automatically eliminated for he/she did not have any record afterwards.

Observation Number	Frequency	Observation Number	Frequency
1	44	8	8
2	39	9	5
3	29	10	3
4	25	11	2
5	12	12	2
6	9	13	2
7	8	15	1

Table 3: The frequency of different observation numbers for the CD4 count data.

Refer to Cao et al. [2015], we first log-transformed the CD4 count data. The kernel density estimate of the log-transformed CD4 count data is shown in Figure 2. The visible heavy-tailed and skewed features indicate a severely deviation from Gaussian distribution. That means the classical method may not be appropriate for the analysis. Before implementing our method, we estimate the mean function for the log-transformed CD4 count data using local linear smoother.

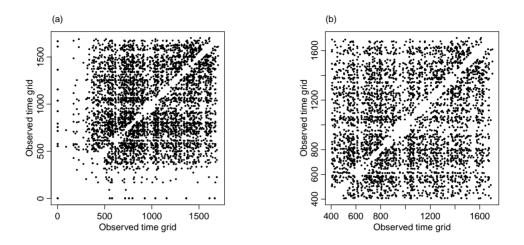


Figure 1: (a) Design plot for the entire CD4 count data. (b) Design plot for the CD4 count data after the first 400 days. Design plot is the plot for the assembled pairs (t_{ij}, t_{ik}) , where $i = 1, \ldots, N, j \neq k$.

The estimated mean function is displayed in Figure 3(a), which exhibits a roughly increasing trend of the CD4 cell count. Figures 3(b)(c) give the estimation of the first two eigenfunctions through Kendall functional principal component analysis. We find that the first eigenfunction approximately reveals the increasing trend of the mean function at the early stage, while the second eigenfunction highlights the contrast between the early stage and the late stage.

To compare our method with Yao et al. [2005] in a quantitative way, we consider the prediction of the log-transformed CD4 count trajectories. For Kendall functional principal component analysis, the estimated component scores are obtained using the weighted least squares method [Chiou et al., 2014]. Then through truncating the infinite series in the Karhunen-Loève expansion at L, the trajectory predictions can be achieved by plugging in the estimated mean function, eigenfunctions and component scores. For comparison, we randomly divide the data set into training set and test set, with 80% data in the former and the remaining 20% in the latter. Denote $\hat{X}_i(t_{ij})$ as the prediction for the *i*th subject at the *j*th time point by taking L = 2. We define the mean square error between $\hat{X}_i(t_{ij})$ and the observed Y_{ij} as

$$\frac{1}{N}\sum_{i=1}^{N}\frac{1}{m_i}\sum_{j=1}^{m_i} \{Y_{ij} - \hat{X}_i(t_{ij})\}^2,\$$

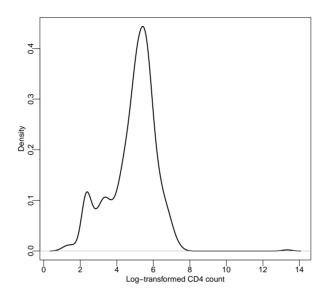


Figure 2: The kernel density estimate of the log-transformed CD4 count data.

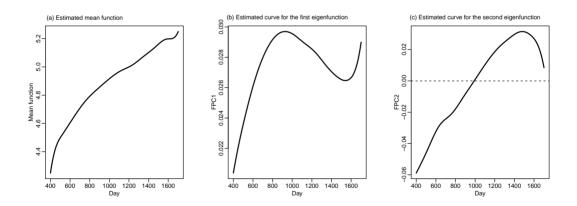


Figure 3: (a) The estimated mean function for the log-transformed CD4 count data using local linear smoother. (b) The estimation of the first eigenfunction for the log-transformed CD4 count data using the proposed method. (c) The estimation of the second eigenfunction for the log-transformed CD4 count data using the proposed method.

where m_i is the observation number for the *i*th subject and N is the size of the considered sample. Here for the identifiability of the weighted least squares method, we only consider the sample with more than two observations when computing the mean square error. Table 4 shows the average mean square error of these two methods in both training set and test set for 100 runs. We reset the training set and test set in each run. It is obvious that our method gains much smaller average mean square error than Yao et al. [2005] in both training set and test set, which proves the superiority of Kendall functional principal component analysis in dealing with non-Gaussian data in practical.

Table 4: Average mean square error in both training set and test set for 100 runs, with the standard errors in parentheses

	PACE	KFPCA
Training set	0.2370(0.0515)	0.1187(0.0132)
Test set	0.3361(0.1104)	0.1273(0.0404)

6 Conclusion and Discussion

Here are some possible extensions to the current work. First, we notice that multivariate functional data and multidimensional functional data are of great interest recent years [Happ and Greven, 2018, Wang et al., 2020, Virta et al., 2020]. We only consider univariate functional data in this paper and haven't involved those more complex situations yet. We suppose the generalization of our method to the multivariate/multidimensional functional data is direct and easy to be realized. Second, as pointed out in Remark 1, we may neglect some comparisons in computing the "raw" Kendall's τ covariances. These neglects happen frequently when facing extremely sparse data or imbalanced data for which the observations of distinct subjects are either too sparse or intensely dense. Therefore, some enhancements can be imposed on the estimation procedure for those intractable data. Third, only the eigenfunctions of the Kendall's τ function are taken into account and more exploration of its eigenvalues may be helpful in some directions. To give an example, the selection of the number of principal components is a long-standing problem in functional principal component analysis. The most convenient way is to use the eigenvalues of the covariance function. Here investigating whether the eigenvalues of Kendall's τ function can be employed and give a more robust choice is of significance.

A Supplementary Material

A.1 Proof of Theorem 1

Proof of Theorem 1. Let K be the operator with the kernel K(s,t) and \otimes be the tensor product on the functional space H, then

$$K = E \Big\{ \frac{(X - \widetilde{X}) \otimes (X - \widetilde{X})}{\|X - \widetilde{X}\|^2} \Big\}.$$

As

$$X(t) = \mu(t) + \sum_{k=1} Z_k \lambda_k^{1/2} \phi_k(t),$$

$$\widetilde{X}(t) = \mu(t) + \sum_{k=1} \widetilde{Z}_k \lambda_k^{1/2} \phi_k(t),$$

we have $X(t) - \tilde{X}(t) = \sum_{k=1} (Z_k - \tilde{Z}_k) \lambda_k^{1/2} \phi_k(t)$, where Z_k and $\tilde{Z}_k, k = 1, 2, \ldots$ are independent with zero mean and unit variance. Further, we can get

$$\{ (X - \widetilde{X}) \otimes (X - \widetilde{X}) \} \phi_k$$

$$= \{ \sum_j (Z_j - \widetilde{Z}_j) \lambda_j^{1/2} \phi_j \} \otimes \{ \sum_l (Z_l - \widetilde{Z}_l) \lambda_l^{1/2} \phi_l \} \phi_k$$

$$= \sum_j \sum_l (Z_j - \widetilde{Z}_j) (Z_l - \widetilde{Z}_l) \lambda_j^{1/2} \lambda_l^{1/2} (\phi_j \otimes \phi_l) \phi_k$$

$$= \sum_j \sum_l (Z_j - \widetilde{Z}_j) (Z_l - \widetilde{Z}_l) \lambda_j^{1/2} \lambda_l^{1/2} \int \phi_j(s) \phi_l(t) \phi_k(t) dt$$

$$= \lambda_k^{1/2} (Z_k - \widetilde{Z}_k) \{ \sum_j (Z_j - \widetilde{Z}_j) \lambda_j^{1/2} \phi_j \},$$

$$(9)$$

the last equality is due to the orthogonality of the eigenfunctions. On the other hand, since Z_k and \tilde{Z}_k are identically distributed, $Z_k - \tilde{Z}_k$ and $\tilde{Z}_k - Z_k$ have the same distribution. Then for $k \neq j$,

$$E\Big\{\frac{(Z_k - \widetilde{Z}_k)(Z_j - \widetilde{Z}_j)}{\sum_i \lambda_i (Z_i - \widetilde{Z}_i)^2}\Big\} = E\Big\{\frac{(\widetilde{Z}_k - Z_k)(Z_j - \widetilde{Z}_j)}{\sum_i \lambda_i (Z_i - \widetilde{Z}_i)^2}\Big\} = -E\Big\{\frac{(Z_k - \widetilde{Z}_k)(Z_j - \widetilde{Z}_j)}{\sum_i \lambda_i (Z_i - \widetilde{Z}_i)^2}\Big\}.$$

Thus

$$E\left\{\frac{(Z_k - \widetilde{Z}_k)(Z_j - \widetilde{Z}_j)}{\|X - \widetilde{X}\|^2}\right\} = E\left\{\frac{(Z_k - \widetilde{Z}_k)(Z_j - \widetilde{Z}_j)}{\sum_i \lambda_i (Z_i - \widetilde{Z}_i)^2}\right\} = 0.$$
 (10)

Hence, by the results of (9) and (10),

$$\begin{split} K\phi_k &= E\Big\{\frac{(X-\widetilde{X})\otimes(X-\widetilde{X})}{\|X-\widetilde{X}\|^2}\Big\}\phi_k\\ &= \lambda_k^{1/2} E\Big[\frac{(Z_k-\widetilde{Z}_k)\Big\{\sum_{j=1}(Z_j-\widetilde{Z}_j)\lambda_j^{1/2}\phi_j\Big\}}{\|X-\widetilde{X}\|^2}\Big]\\ &= \lambda_k E\Big\{\frac{(Z_k-\widetilde{Z}_k)^2}{\|X-\widetilde{X}\|^2}\Big\}\phi_k. \end{split}$$

Then ϕ_k is the eigenfunction of K corresponding to λ_k^* , where $\lambda_k^* = \lambda_k E\{(Z_k - \widetilde{Z}_k)^2 / ||X - \widetilde{X}||^2\}$, so λ_k^* has the same sign as λ_k . Further, for any i > j,

$$\begin{split} \frac{\lambda_{i}^{*}}{\lambda_{j}^{*}} &= E \Big\{ \frac{\lambda_{i}(Z_{i} - \widetilde{Z}_{i})^{2}}{\lambda_{i}(Z_{i} - \widetilde{Z}_{i})^{2} + \lambda_{j}(Z_{j} - \widetilde{Z}_{j})^{2} + C} \Big\} \Big/ E \Big\{ \frac{\lambda_{j}(Z_{i} - \widetilde{Z}_{j})^{2}}{\lambda_{i}(Z_{i} - \widetilde{Z}_{i})^{2} + \lambda_{j}(Z_{j} - \widetilde{Z}_{j})^{2} + C} \Big\} \\ &< E \Big\{ \frac{\lambda_{i}(Z_{i} - \widetilde{Z}_{i})^{2}}{\lambda_{i}(Z_{i} - \widetilde{Z}_{i})^{2} + \lambda_{i}(Z_{j} - \widetilde{Z}_{j})^{2} + C} \Big\} \Big/ E \Big\{ \frac{\lambda_{j}(Z_{j} - \widetilde{Z}_{j})^{2}}{\lambda_{j}(Z_{i} - \widetilde{Z}_{i})^{2} + \lambda_{j}(Z_{j} - \widetilde{Z}_{j})^{2} + C} \Big\} \\ &= E \Big\{ \frac{(Z_{i} - \widetilde{Z}_{i})^{2}}{(Z_{i} - \widetilde{Z}_{i})^{2} + (Z_{j} - \widetilde{Z}_{j})^{2} + C/\lambda_{i}} \Big\} \Big/ E \Big\{ \frac{(Z_{i} - \widetilde{Z}_{i})^{2}}{(Z_{i} - \widetilde{Z}_{i})^{2} + (Z_{j} - \widetilde{Z}_{j})^{2} + C/\lambda_{j}} \Big\} \\ &= E \Big\{ \frac{(Z_{i} - \widetilde{Z}_{i})^{2}}{(Z_{i} - \widetilde{Z}_{i})^{2} + (Z_{j} - \widetilde{Z}_{j})^{2} + C/\lambda_{i}} \Big\} \Big/ E \Big\{ \frac{(Z_{i} - \widetilde{Z}_{i})^{2}}{(Z_{i} - \widetilde{Z}_{i})^{2} + (Z_{j} - \widetilde{Z}_{j})^{2} + C/\lambda_{j}} \Big\} \\ &= E \Big\{ \frac{(Z_{i} - \widetilde{Z}_{i})^{2}}{(Z_{i} - \widetilde{Z}_{i})^{2} + (Z_{j} - \widetilde{Z}_{j})^{2} + C/\lambda_{i}} \Big\} \Big/ E \Big\{ \frac{(Z_{i} - \widetilde{Z}_{i})^{2}}{(Z_{i} - \widetilde{Z}_{i})^{2} + (Z_{j} - \widetilde{Z}_{j})^{2} + C/\lambda_{j}} \Big\} \\ &= E \Big\{ \frac{(Z_{i} - \widetilde{Z}_{i})^{2}}{(Z_{i} - \widetilde{Z}_{i})^{2} + (Z_{j} - \widetilde{Z}_{j})^{2} + C/\lambda_{i}} \Big\} \Big/ E \Big\{ \frac{(Z_{i} - \widetilde{Z}_{i})^{2}}{(Z_{i} - \widetilde{Z}_{i})^{2} + C/\lambda_{j}} \Big\} \\ &= E \Big\{ \frac{(Z_{i} - \widetilde{Z}_{i})^{2}}{(Z_{i} - \widetilde{Z}_{i})^{2} + (Z_{j} - \widetilde{Z}_{j})^{2} + C/\lambda_{i}} \Big\} \Big/ E \Big\{ \frac{(Z_{i} - \widetilde{Z}_{i})^{2}}{(Z_{i} - \widetilde{Z}_{i})^{2} + (Z_{j} - \widetilde{Z}_{j})^{2} + C/\lambda_{j}} \Big\} \\ &= E \Big\{ \frac{(Z_{i} - \widetilde{Z}_{i})^{2}}{(Z_{i} - \widetilde{Z}_{i})^{2} + (Z_{j} - \widetilde{Z}_{j})^{2} + C/\lambda_{i}} \Big\} \Big/ E \Big\{ \frac{(Z_{i} - \widetilde{Z}_{i})^{2}}{(Z_{i} - \widetilde{Z}_{i})^{2} + C/\lambda_{j}} \Big\} \\ &= E \Big\{ \frac{(Z_{i} - \widetilde{Z}_{i})^{2}}{(Z_{i} - \widetilde{Z}_{i})^{2} + (Z_{j} - \widetilde{Z}_{j})^{2} + C/\lambda_{i}} \Big\} \Big\} \Big/ E \Big\{ \frac{(Z_{i} - \widetilde{Z}_{i})^{2}}{(Z_{i} - \widetilde{Z}_{i})^{2} + C/\lambda_{i}} \Big\} \Big\} \Big\}$$

where $C = \sum_{k \neq i,j}^{p} \lambda_k (Z_k - \tilde{Z}_k)^2$ and the last equality is achieved by the exchangeability of $Z_i - \tilde{Z}_i$ and $Z_j - \tilde{Z}_j$ as they have the same distribution. The proof is completed.

A.2 Proofs of Theorem 2 and Theorem 3

Lemma 1. Let f be a function on interval \mathcal{T} and $t_1, \ldots, t_{\mathcal{M}}$ are equally spaced on \mathcal{T} . Assume that the absolute value of the first derivative of f is bounded. Then

$$\left|\frac{|\mathcal{T}|}{\mathcal{M}}\sum_{q=1}^{\mathcal{M}}f(t_q) - \int_{\mathcal{T}}f(t)dt\right| = O\big(\mathcal{M}^{-1}\big).$$

Proof of Lemma 1. Denote the right Riemann sum of f as A_{right} and $\{\mathcal{T}_k\}_{k=1}^{\mathcal{M}-1}$ as the partition of \mathcal{T} . Then $|\mathcal{T}_k| = |\mathcal{T}|/(\mathcal{M}-1)$ and $A_{right} = |\mathcal{T}| \sum_{q=2}^{\mathcal{M}} f(t_q)/(\mathcal{M}-1)$. By Taylor's expansion,

we have

$$\int_{\mathcal{T}_{k}} f(t)dt = \int_{\mathcal{T}_{k}} \left\{ f(t_{k+1}) + O(|\mathcal{T}_{k}|) \right\} dt$$

= $f(t_{k+1})|\mathcal{T}_{k}| + O(|\mathcal{T}_{k}|^{2})$
= $\frac{|\mathcal{T}|}{\mathcal{M} - 1} f(t_{k+1}) + O(\mathcal{M}^{-2}).$

Therefore,

$$\int_{\mathcal{T}} f(t)dt = \sum_{k=1}^{\mathcal{M}-1} \int_{\mathcal{T}_k} f(t)dt = \frac{|\mathcal{T}|}{\mathcal{M}-1} \sum_{q=2}^{\mathcal{M}} f(t_q) + O(\mathcal{M}^{-1}) = A_{right} + O(\mathcal{M}^{-1}).$$

Further,

$$\left|A_{right} - \int_{\mathcal{T}} f(t)dt\right| = O\left(\mathcal{M}^{-1}\right).$$

As

$$\frac{|\mathcal{T}|}{\mathcal{M}}\sum_{q=1}^{\mathcal{M}} f(t_q) = \frac{\mathcal{M}-1}{\mathcal{M}}A_{right} + \frac{|\mathcal{T}|}{\mathcal{M}}f(t_1),$$

then

$$\begin{aligned} \left| \frac{|\mathcal{T}|}{\mathcal{M}} \sum_{q=1}^{\mathcal{M}} f(t_q) - \int_{\mathcal{T}} f(t) dt \right| &= \left| \frac{\mathcal{M} - 1}{\mathcal{M}} A_{right} + \frac{|\mathcal{T}|}{\mathcal{M}} f(t_1) - \int_{\mathcal{T}} f(t) dt \right| \\ &\leq \frac{\mathcal{M} - 1}{\mathcal{M}} \Big| A_{right} - \int_{\mathcal{T}} f(t) dt \Big| + \frac{1}{\mathcal{M}} \Big| |\mathcal{T}| f(t_1) - \int_{\mathcal{T}} f(t) dt \Big| \\ &= O(\mathcal{M}^{-1}). \end{aligned}$$

The proof is completed.

Proof of Theorem 2. Define

$$K_{i}^{I}(t_{ik}, t_{il}) = \frac{1}{N-1} |\mathcal{T}| \sum_{j \neq i} \left[\frac{\{X_{i}(t_{ik}) - X_{j}(t_{ik})\}\{X_{i}(t_{il}) - X_{j}(t_{il})\}\}}{\int_{\mathcal{T}} \{X_{i}(u) - X_{j}(u)\}^{2} du} \right].$$

(1) The relationship between $K_i(t_{ik}, t_{il})$ and $K_i^I(t_{ik}, t_{il})$

We first explore the relationship between $K_i(t_{ik}, t_{il})$ and $K_i^I(t_{ik}, t_{il})$. For this purpose, we further define

$$\begin{split} K_i^X(t_{ik}, t_{il}) &= \frac{1}{N-1} \sum_{j \neq i} \Big[\frac{\left\{ X_i(t_{ik}) - X_j(t_{ik}) \right\} \left\{ X_i(t_{il}) - X_j(t_{il}) \right\}}{\sum_{q=1}^{m_i} \left\{ X_i(t_{iq}) - X_j(t_{iq}) \right\}^2 / m_i} \Big], \\ \widetilde{K}_i^X(t_{ik}, t_{il}) &= \frac{1}{N-1} \sum_{j \neq i} \Big[\frac{\left\{ X_i(t_{ik}) - X_j(t_{ik}) \right\} \left\{ X_i(t_{il}) - X_j(t_{il}) \right\}}{\sum_{q=1}^{m_i} \left\{ X_i(t_q) - X_j(t_q) \right\}^2 / m_i} \Big]. \end{split}$$

(i) $K_i(t_{ik}, t_{il})$ and $K_i^X(t_{ik}, t_{il})$

Define functions $f_i(\mathbf{x}) = \frac{x_1 x_2}{\sum_{k=1}^{m_i} x_k^2/m_i}, i = 1, \dots, N$, where $\mathbf{x} = (x_1, \dots, x_{m_i})^\top \in \mathbb{R}^{m_i}$. Then

$$\frac{\left\{Y_{ik} - \hat{X}_{j}(t_{ik})\right\}\left\{Y_{il} - \hat{X}_{j}(t_{il})\right\}}{\sum_{q=1}^{m_{i}}\{Y_{iq} - \hat{X}_{j}(t_{iq})\}^{2}/m_{i}} = f_{i}(Y_{ik} - \hat{X}_{j}(t_{ik}), Y_{il} - \hat{X}_{j}(t_{il}), \hat{A}_{ij}),$$

$$\frac{\left\{X_{i}(t_{ik}) - X_{j}(t_{ik})\right\}\left\{X_{i}(t_{il}) - X_{j}(t_{il})\right\}}{\sum_{q=1}^{m_{i}}\{X_{i}(t_{iq}) - X_{j}(t_{iq})\}^{2}/m_{i}} = f_{i}(X_{i}(t_{ik}) - X_{j}(t_{ik}), X_{i}(t_{il}) - X_{j}(t_{il}), A_{ij}),$$

where $\widehat{A}_{ij} = \left(Y_{i1} - \widehat{X}_j(t_{i1}), \dots, Y_{im_i} - \widehat{X}_j(t_{im_i})\right)^\top \in \mathbb{R}^{m_i - 2}$ and $A_{ij} = \left(X_i(t_{i1}) - X_j(t_{i1}), \dots, X_i(t_{im_i}) - X_j(t_{im_i})\right)^\top \in \mathbb{R}^{m_i - 2}$. We Taylor-expand $f_i(Y_{ik} - \widehat{X}_j(t_{ik}), Y_{il} - \widehat{X}_j(t_{il}), \widehat{A}_{ij})$ about $f_i(X_i(t_{ik}) - X_j(t_{il}), X_i(t_{il}) - X_j(t_{il}), A_{ij})$, obtaining

$$f_{i}(Y_{ik} - \hat{X}_{j}(t_{ik}), Y_{il} - \hat{X}_{j}(t_{il}), \hat{A}_{ij})$$

$$= f_{i}(X_{i}(t_{ik}) - X_{j}(t_{ik}), X_{i}(t_{il}) - X_{j}(t_{il}), A_{ij}) + \nabla f_{i}(\mathbf{x}_{ij})^{\top} \begin{pmatrix} \epsilon_{ik} - \hat{X}_{j}(t_{ik}) + X_{j}(t_{ik}) \\ \epsilon_{il} - \hat{X}_{j}(t_{il}) + X_{j}(t_{il}) \\ \vdots \\ \epsilon_{im_{i}} - \hat{X}_{j}(t_{im_{i}}) + X_{j}(t_{im_{i}}) \end{pmatrix},$$

where $\mathbf{x}_{ij} \in \mathbb{R}^{m_i}$ lies between $(Y_{ik} - \widehat{X}_j(t_{ik}), Y_{il} - \widehat{X}_j(t_{il}), \widehat{A}_{ij})^\top$ and $(X_i(t_{ik}) - X_j(t_{ik}), X_i(t_{il}) - X_j(t_{il}), A_{ij})^\top$. Thereby

$$K_{i}(t_{ik}, t_{il}) = K_{i}^{X}(t_{ik}, t_{il}) + \frac{1}{N-1} \sum_{j \neq i} \nabla f_{i}(\mathbf{x}_{ij})^{\top} \begin{pmatrix} \epsilon_{ik} - \hat{X}_{j}(t_{ik}) + X_{j}(t_{ik}) \\ \epsilon_{il} - \hat{X}_{j}(t_{il}) + X_{j}(t_{il}) \\ \vdots \\ \epsilon_{im_{i}} - \hat{X}_{j}(t_{im_{i}}) + X_{j}(t_{im_{i}}) \end{pmatrix}.$$
 (11)

We then think about $\epsilon_{ik} - \widehat{X}_j(t_{ik}) + X_j(t_{ik})$. We have

$$\epsilon_{ik} - \hat{X}_{j}(t_{ik}) + X_{j}(t_{ik})$$

$$=\epsilon_{ik} - \sum_{q}^{m_{j}} \frac{k_{h'}(t_{ik} - t_{jq})}{\sum_{p}^{m_{j}} k_{h'}(t_{ik} - t_{jp})} \{Y_{jq} - X_{j}(t_{ik})\}$$

$$=\epsilon_{ik} - \sum_{q}^{m_{j}} \frac{k_{h'}(t_{ik} - t_{jq})}{\sum_{p}^{m_{j}} k_{h'}(t_{ik} - t_{jp})} \{X_{j}(t_{jq}) - X_{j}(t_{ik}) + \epsilon_{jq}\}$$

$$= \sum_{q}^{m_{j}} \frac{k_{h'}(t_{ik} - t_{jq})}{\sum_{p}^{m_{j}} k_{h'}(t_{ik} - t_{jp})} \{X_{j}(t_{ik}) - X_{j}(t_{jq}) + \epsilon_{ik} - \epsilon_{jq}\}$$

$$= \sum_{q}^{m_{j}} w_{ijkq} \{X_{j}(t_{ik}) - X_{j}(t_{jq})\} + \sum_{q}^{m_{j}} w_{ijkq}(\epsilon_{ik} - \epsilon_{jq}), \qquad (12)$$

where $w_{ijkq} = k_{h'}(t_{ik} - t_{jq}) / \sum_{p}^{m_j} k_{h'}(t_{ik} - t_{jp})$. Further,

$$\left|\sum_{q}^{m_{j}} w_{ijkq} \{X_{j}(t_{ik}) - X_{j}(t_{jq})\}\right| \leq \sum_{q}^{m_{j}} w_{ijkq} |X_{j}(t_{ik}) - X_{j}(t_{jq})|$$
$$\leq C \sum_{q}^{m_{j}} w_{ijkq} |t_{ik} - t_{jq}| \leq Ch', \tag{13}$$

the second and third inequalities are obtained from Assumption 5 and Assumption 1 respectively. As ∇f_i is bounded, combining (11), (12) and (13), we have

$$K_{i}(t_{ik}, t_{il}) = K_{i}^{X}(t_{ik}, t_{il}) + O(h^{'}) + \frac{1}{N-1} \sum_{j \neq i} \nabla f_{i}(\mathbf{x}_{ij})^{\top} \begin{pmatrix} \sum_{q}^{m_{j}} w_{ijkq}(\epsilon_{ik} - \epsilon_{jq}) \\ \sum_{q}^{m_{j}} w_{ijlq}(\epsilon_{il} - \epsilon_{jq}) \\ \vdots \\ \sum_{q}^{m_{j}} w_{ijm_{i}q}(\epsilon_{im_{i}} - \epsilon_{jq}) \end{pmatrix} \\ \triangleq K_{i}^{X}(t_{ik}, t_{il}) + O(h^{'}) + E_{ikl},$$

$$(14)$$

where $E(E_{ikl}) = 0$. (ii) $K_i^X(t_{ik}, t_{il})$ and $\widetilde{K}_i^X(t_{ik}, t_{il})$ Define functions $h_i(x_1, x_2, \mathbf{y}) = \frac{x_1 x_2}{\sum_{k=1}^{m_i} y_k^2/m_i}, i = 1, \dots, N$, where $\mathbf{y} = (y_1, \dots, y_{m_i})^\top \in \mathbb{R}^{m_i}$. Then by Taylor expansion, we can get

$$K_i^X(t_{ik}, t_{il}) = \widetilde{K}_i^X(t_{ik}, t_{il}) + \frac{1}{N-1} \sum_{j \neq i} \nabla h_i(\mathbf{z}_{ij})^\top \begin{pmatrix} 0 \\ 0 \\ \Delta_{ij1} \\ \vdots \\ \Delta_{ijm_i} \end{pmatrix},$$

where \mathbf{z}_{ij} lies between the corresponding values and

$$\begin{aligned} \Delta_{ijq} &= \left\{ X_i(t_{iq}) - X_j(t_{iq}) \right\} - \left\{ X_i(t_q) - X_j(t_q) \right\} \\ &= \left\{ X_i(t_{iq}) - X_i(t_q) \right\} - \left\{ X_j(t_{iq}) - X_j(t_q) \right\} \\ &= O_p(t_{iq} - t_q) = O_p(\Delta t) = o_p(1), \end{aligned}$$

the third equality is derived from Assumption 5, while the last two equalities are obtained from Assumption 6. Since ∇h_i is bounded, we have

$$K_{i}^{X}(t_{ik}, t_{il}) = \widetilde{K}_{i}^{X}(t_{ik}, t_{il}) + o_{p}(1).$$
(15)

(iii) $\widetilde{K}_i^X(t_{ik}, t_{il})$ and $K_i^I(t_{ik}, t_{il})$

According to Lemma 1,

$$\widetilde{K}_{i}^{X}(t_{ik}, t_{il}) = \frac{1}{N-1} |\mathcal{T}| \sum_{j \neq i} \left[\frac{\{X_{i}(t_{ik}) - X_{j}(t_{ik})\}\{X_{i}(t_{il}) - X_{j}(t_{il})\}\}}{(|\mathcal{T}|/m_{i})\sum_{q=1}^{m_{i}}\{X_{i}(t_{q}) - X_{j}(t_{q})\}^{2}} \right]
= \frac{1}{N-1} |\mathcal{T}| \sum_{j \neq i} \left[\frac{\{X_{i}(t_{ik}) - X_{j}(t_{ik})\}\{X_{i}(t_{il}) - X_{j}(t_{il})\}\}}{\int\{X_{i}(u) - X_{j}(u)\}^{2} du + O_{p}(m_{i}^{-1})} \right]
= \frac{1}{N-1} |\mathcal{T}| \sum_{j \neq i} \left[\frac{\{X_{i}(t_{ik}) - X_{j}(t_{ik})\}\{X_{i}(t_{il}) - X_{j}(t_{il})\}\}}{\int\{X_{i}(u) - X_{j}(u)\}^{2} du} + O_{p}(m_{i}^{-1}) \right]
= \frac{1}{N-1} |\mathcal{T}| \sum_{j \neq i} \left[\frac{\{X_{i}(t_{ik}) - X_{j}(t_{ik})\}\{X_{i}(t_{il}) - X_{j}(t_{il})\}}{\int\{X_{i}(u) - X_{j}(u)\}^{2} du} \right] + O_{p}(m_{i}^{-1})
= \frac{1}{N-1} |\mathcal{T}| \sum_{j \neq i} \left[\frac{\{X_{i}(t_{ik}) - X_{j}(t_{ik})\}\{X_{i}(t_{il}) - X_{j}(t_{il})\}}{\int\{X_{i}(u) - X_{j}(u)\}^{2} du} \right] + O_{p}(M^{-1})
= K_{i}^{I}(t_{ik}, t_{il}) + O_{p}(M^{-1}).$$
(16)

Combining (14), (15) and (16), we get

$$K_{i}(t_{ik}, t_{il}) = K_{i}^{I}(t_{ik}, t_{il}) + E_{ikl} + O_{p}\left(M^{-1} + h'\right)$$
(17)

(2) Consistency

Based on straightforward calculation, we can get

$$\widehat{K}_0(s,t) = (\mathcal{A}_1 K_{00} - \mathcal{A}_2 K_{10} - \mathcal{A}_3 K_{01}) \mathcal{B}^{-1},$$

where

$$\mathcal{A}_{1} = S_{20}S_{02} - S_{11}^{2}, \mathcal{A}_{2} = S_{10}S_{02} - S_{01}S_{11}, \mathcal{A}_{3} = S_{01}S_{20} - S_{10}S_{11},$$

$$\mathcal{B} = \mathcal{A}_{1}S_{00} - \mathcal{A}_{2}S_{10} - \mathcal{A}_{3}S_{01},$$

$$S_{pq} = \frac{1}{n}\sum_{i=1}^{N}\sum_{1 \le k \ne l \le m_{i}} \left(\frac{t_{ik} - s}{h}\right)^{p} \left(\frac{t_{il} - t}{h}\right)^{q} \kappa_{h}(t_{ik} - s)\kappa_{h}(t_{il} - t),$$

$$K_{pq} = \frac{1}{n}\sum_{i=1}^{N}\sum_{1 \le k \ne l \le m_{i}} K_{i}(t_{ik}, t_{il}) \left(\frac{t_{ik} - s}{h}\right)^{p} \left(\frac{t_{il} - t}{h}\right)^{q} \kappa_{h}(t_{ik} - s)\kappa_{h}(t_{il} - t),$$

$$n = \sum_{i=1}^{N} m_{i}(m_{i} - 1).$$

Then

$$(\widehat{K}_0 - K_0)(s, t) = (\mathcal{A}_1 K_{00}^* - \mathcal{A}_2 K_{10}^* - \mathcal{A}_3 K_{01}^*) \mathcal{B}^{-1},$$
(18)

where

$$K_{pq}^* = K_{pq} - K_0(s,t)S_{pq} - hK_0^{(1,0)}(s,t)S_{p+1,q} - hK_0^{(0,1)}(s,t)S_{p,q+1}.$$

Specifically,

$$K_{00}^{*} = \frac{1}{n} \sum_{i=1}^{N} \sum_{1 \le k \ne l \le m_{i}} \left\{ K_{i}(t_{ik}, t_{il}) - K_{0}(s, t) - K_{0}^{(1,0)}(s, t)(t_{ik} - s) - K_{0}^{(0,1)}(s, t)(t_{il} - t) \right\} \times \kappa_{h}(t_{ik} - s) \kappa_{h}(t_{il} - t).$$

By (17) and Taylor's expansion,

$$\begin{split} &K_{i}(t_{ik}, t_{il}) - K_{0}(s, t) - K_{0}^{(1,0)}(s, t)(t_{ik} - s) - K_{0}^{(0,1)}(s, t)(t_{il} - t) \\ = &K_{i}^{I}(t_{ik}, t_{il}) + E_{ikl} + O_{p} \Big(M^{-1} + h' \Big) - K_{0}(s, t) - K_{0}^{(1,0)}(s, t)(t_{ik} - s) - K_{0}^{(0,1)}(s, t)(t_{il} - t) \\ = &K_{i}^{I}(t_{ik}, t_{il}) + E_{ikl} - K_{0}(t_{ik}, t_{il}) + \Big\{ K_{0}(t_{ik}, t_{il}) - K_{0}(s, t) \\ &- K_{0}^{(1,0)}(s, t)(t_{ik} - s) - K_{0}^{(0,1)}(s, t)(t_{il} - t) \Big\} + O_{p} \Big(M^{-1} + h' \Big) \\ = &\epsilon_{ikl}^{*} + O_{p}(h^{2} + M^{-1} + h'), \end{split}$$

where $\epsilon_{ikl}^* = K_i^I(t_{ik}, t_{il}) - K_0(t_{ik}, t_{il}) + E_{ikl}$ and it is easy to observe that $E(\epsilon_{ikl}^*) = 0$. Then we have

$$K_{00}^{*} = \frac{1}{n} \sum_{i=1}^{N} \sum_{1 \le k \ne l \le m_{i}} \epsilon_{ikl}^{*} \kappa_{h} (t_{ik} - s) \kappa_{h} (t_{il} - t) + O_{p} (h^{2} + M^{-1} + h^{'}).$$

Since $E(\epsilon_{ikl}^*) = 0$, by classical uniform convergence rates of kernel smoother [Li, 2011, Hansen, 2008, Masry, 1996],

$$K_{00}^{*} = O_p \left(\{ \log n / (nh^2) \}^{1/2} + h^2 + M^{-1} + h' \right).$$
⁽¹⁹⁾

In the same way, we can get

$$K_{10}^* = O_p \left(\{ \log n / (nh^2) \}^{1/2} + h^2 + M^{-1} + h' \right), \tag{20}$$

$$K_{01}^* = O_p \left\{ \{ \log n / (nh^2) \}^{1/2} + h^2 + M^{-1} + h' \right\}.$$
(21)

Furthermore, we have

$$S_{00} = g(s)g(t) + O_p(\{\log n/(nh^2)\}^{1/2} + h^2),$$

$$S_{10} = O_p(\{\log n/(nh^2)\}^{1/2} + h), \quad S_{01} = O_p(\{\log n/(nh^2)\}^{1/2} + h),$$

$$S_{20} = g(s)g(t)\nu_2 + O_p(\{\log n/(nh^2)\}^{1/2} + h^2),$$

$$S_{02} = g(s)g(t)\nu_2 + O_p(\{\log n/(nh^2)\}^{1/2} + h^2),$$

$$S_{11} = O_p(\{\log n/(nh^2)\}^{1/2} + h^2).$$

Thus

$$\begin{split} \mathcal{A}_1 &= g(s)^2 g(t)^2 \nu_2^2 + O_p \big(\{ \log n/(nh^2) \}^{1/2} + h^2 \big), \\ \mathcal{A}_2 &= O_p \big(\{ \log n/(nh^2) \}^{1/2} + h \big), \quad \mathcal{A}_3 = O_p \big(\{ \log n/(nh^2) \}^{1/2} + h \big), \\ \mathcal{B} &= g(s)^3 g(t)^3 \nu_2^2 + O_p \big(\{ \log n/(nh^2) \}^{1/2} + h \big). \end{split}$$

Then

$$\mathcal{A}_1 \mathcal{B}^{-1} = g(s)^{-1} g(t)^{-1} + O_p \left(\{ \log n / (nh^2) \}^{1/2} + h \right)$$
(22)

$$\mathcal{A}_2 \mathcal{B}^{-1} = O_p \big(\{ \log n / (nh^2) \}^{1/2} + h \big)$$
(23)

$$\mathcal{A}_3 \mathcal{B}^{-1} = O_p \big(\{ \log n / (nh^2) \}^{1/2} + h \big) \tag{24}$$

Combining (18) - (24), we have

$$\left|\widehat{K}_{0}(s,t) - K_{0}(s,t)\right| = O_{p}\left(\left\{\log n/(nh^{2})\right\}^{1/2} + h^{2} + M^{-1} + h'\right), \forall s, t \in \mathcal{T}.$$

According to Assumption 2, $n = \sum_{i=1}^{N} m_i(m_i - 1) = O(NM^2)$, then

$$\left|\widehat{K}_0(s,t) - K_0(s,t)\right| = O_p(\tau_1 + \tau_2), \forall s, t \in \mathcal{T},$$

 \square

where $\tau_1 = (NM^2h^2/\log N)^{-1/2} + h^2$ and $\tau_2 = M^{-1} + h'$. Then (7) follows.

For the proof of Theorem 3, as an analogy of Theorem 2 in [Yao et al., 2005], we can get the convergence rate of the estimated eigenfunctions directly making use of (7). More details can be found in Yao et al. [2005].

References

- Jane-Ling Wang, Jeng-Min Chiou, and Hans-Georg Müller. Functional data analysis. Annual Review of Statistics and Its Application, 3(1):257–295, 2016.
- James O. Ramsay and Bernard W. Silverman. Functional Data Analysis (2nd ed.). Springer Series in Statistics, New York: Springer, 2005.
- Fang Yao, Hans-Georg Müller, and Jane-Ling Wang. Functional data analysis for sparse longitudinal data. Journal of the American Statistical Association, 100(470):577–590, 2005.
- Peter Hall, Hans-Georg Müller, and Fang Yao. Modelling sparse generalized longitudinal observations with latent gaussian processes. Journal of The Royal Statistical Society Series B-statistical Methodology, 70(4):703–723, 2008.
- Ci-Ren Jiang and Jane-Ling Wang. Covariate adjusted functional principal components analysis for longitudinal data. Annals of Statistics, 38(2):1194–1226, 2010.
- Peter Hall, Hans-Georg Müller, and Jane-Ling Wang. Properties of principal component methods for functional and longitudinal data analysis. *Annals of Statistics*, 34(3):1493–1517, 2006.
- Yehua Li and Tailen Hsing. Uniform convergence rates for nonparametric regression and principal component analysis in functional/longitudinal data. *Annals of Statistics*, 38(6):3321–3351, 2010.
- Jeng-Min Chiou, Ya-Fang Yang, and Yu-Ting Chen. Multivariate functional principal component analysis: A normalization approach. *Statistica Sinica*, 2014.
- Jeng-Min Chiou and Hans-Georg Müller. A pairwise interaction model for multivariate functional and longitudinal data. *Biometrika*, 103(2):377–396, 2016.

- Clara Happ and Sonja Greven. Multivariate functional principal component analysis for data observed on different (dimensional) domains. *Journal of the American Statistical Association*, 113(522):649–659, 2018.
- Ci-Ren Jiang and Jane-Ling Wang. Functional single index models for longitudinal data. Annals of Statistics, 39(1):362–388, 2011.
- Ci-Ren Jiang, Wei Yu, and Jane-Ling Wang. Inverse regression for longitudinal data. Annals of Statistics, 42(2):563–591, 2014.
- Hongyuan Cao, Donglin Zeng, and Jason P. Fine. Regression analysis of sparse asynchronous longitudinal data. Journal of The Royal Statistical Society Series B-statistical Methodology, 77(4):755–776, 2015.
- Ting Li, Tengfei Li, Zhongyi Zhu, and Hongtu Zhu. Regression analysis of asynchronous longitudinal functional and scalar data. *Journal of the American Statistical Association*, pages 1–42, 2020.
- Hao Ji and Hans-Georg Müller. Optimal designs for longitudinal and functional data. Journal of The Royal Statistical Society Series B-statistical Methodology, 79(3):859–876, 2017.
- Ling Zhou, Huazhen Lin, and Hua Liang. Efficient estimation of the nonparametric mean and covariance functions for longitudinal and sparse functional data. *Journal of the American Statistical Association*, 113(524):1550–1564, 2018.
- David Kraus and Victor M. Panaretos. Dispersion operators and resistant second-order functional data analysis. *Biometrika*, 99(4):813–832, 2012.
- Qingzhi Zhong, Huazhen Lin, and Yi Li. Cluster non-gaussian functional data. *Biometrics*, 2020.
- N. Locantore, J. S. Marron, D. G. Simpson, N. Tripoli, J. T. Zhang, K. L. Cohen, Graciela Boente, Ricardo Fraiman, Babette Brumback, Christophe Croux, Jianqing Fan, Alois Kneip, John I. Marden, Daniel Peña, Javier Prieto, Jim O. Ramsay, Mariano J. Valderrama, and Ana M. Aguilera. Robust principal component analysis for functional data. *Test*, 8(1):1–73, 1999.
- Daniel Gervini. Robust functional estimation using the median and spherical principal components. *Biometrika*, 95(3):587–600, 2008.
- Graciela Boente, Daniela Rodriguez, and Mariela Sued. The spatial sign covariance operator: Asymptotic results and applications. *Journal of Multivariate Analysis*, 170:115–128, 2019.

- Juan Lucas Bali, Graciela Lina Boente Boente, David E. Tyler, and Jane Ling Wang. Robust functional principal components: A projection-pursuit approach. *Annals of Statistics*, 39(6): 2852–2882, 2011.
- Graciela Boente and Matías Salibian-Barrera. S-estimators for functional principal component analysis. *Journal of the American Statistical Association*, 110(511):1100–1111, 2015.
- M. G. Kendall. A new measure of rank correlation. *Biometrika*, 30:81–93, 1938.
- Zhenhua Lin and Jane-Ling Wang. Mean and covariance estimation for functional snippets. Journal of the American Statistical Association, pages 1–13, 2020.
- Jiayi Wang, Raymond K. W. Wong, and Xiaoke Zhang. Low-rank covariance function estimation for multidimensional functional data. *Journal of the American Statistical Association*, pages 1–14, 2020.
- T. Tony Cai and Ming Yuan. Optimal estimation of the mean function based on discretely sampled functional data: Phase transition. *Annals of Statistics*, 39(5):2330–2355, 2011.
- Xiaoke Zhang and Jane-Ling Wang. From sparse to dense functional data and beyond. Annals of Statistics, 44(5):2281–2321, 2016.
- Yehua Li. Efficient semiparametric regression for longitudinal data with nonparametric covariance estimation. *Biometrika*, 98(2):355–370, 2011.
- Fang Han and Han Liu. Eca: High dimensional elliptical component analysis in non-gaussian distributions. Journal of the American Statistical Association, 113(521):252–268, 2018.
- Adelchi Azzalini and Antonella Capitanio. *The Skew-Normal and Related Families (1st ed.)*. Institute of Mathematical Statistics Monographs, Cambridge University Press, 2014.
- David A Wohl, Donglin Zeng, Paul Stewart, Nicolas Glomb, Timothy Alcorn, Suzanne Jones, Jean Handy, Susan Fiscus, Adriana Weinberg, Deepthiman Gowda, and Charles van der Horst. Cytomegalovirus viremia, mortality, and end-organ disease among patients with aids receiving potent antiretroviral therapies. Journal of Acquired Immune Deficiency Syndromes, 38(5):538–544, 2005.
- Joni Virta, Bing Li, Klaus Nordhausen, and Hannu Oja. Independent component analysis for multivariate functional data. *Journal of Multivariate Analysis*, 176:104568, 2020.
- Bruce E. Hansen. Uniform convergence rates for kernel estimation with dependent data. *Econo*metric Theory, 24(3):726–748, 2008.

Elias Masry. Multivariate local polynomial regression for time series: uniform strong consistency and rates. *Journal of Time Series Analysis*, 17(6):571–599, 1996.