An Analytics Framework for Heuristic Inference Attacks against Industrial Control Systems

Taejun Choi The University of Queensland Brisbane, Australia taejun.choi@uq.edu.au

Naipeng Dong The University of Queensland Brisbane, Australia n.dong@uq.edu.au Guangdong Bai The University of Queensland Brisbane, Australia g.bai@uq.edu.au

Wenlu Zhang The University of Queensland Brisbane, Australia wenlu.zhang1@uq.net.au Ryan K L Ko The University of Queensland Brisbane, Australia ryan.ko@uq.edu.au

Shunyao Wang The University of Queensland Brisbane, Australia shunyao.wang@uq.net.au

Abstract—Industrial control systems (ICS) of critical infrastructure are increasingly connected to the Internet for remote site management at scale. However, cyber attacks against ICS – especially at the communication channels between humanmachine interface (HMIs) and programmable logic controllers (PLCs) – are increasing at a rate which outstrips the rate of mitigation.

In this paper, we introduce a vendor-agnostic analytics framework which allows security researchers to analyse attacks against ICS systems, even if the researchers have zero control automation domain knowledge or are faced with a myriad of heterogenous ICS systems. Unlike existing works that require expertise in domain knowledge and specialised tool usage, our analytics framework does not require prior knowledge about ICS communication protocols, PLCs, and expertise of any network penetration testing tool. Using 'digital twin' scenarios comprising industry-representative HMIs, PLCs and firewalls in our test lab, our framework's steps were demonstrated to successfully implement a stealthy deception attack based on false data injection attacks (FDIA). Furthermore, our framework also demonstrated the relative ease of attack dataset collection, and the ability to leverage well-known penetration testing tools.

We also introduce the concept of 'heuristic inference attacks', a new family of attack types on ICS which is agnostic to PLC and HMI brands/models commonly deployed in ICS. Our experiments were also validated on a separate ICS dataset collected from a cyber-physical scenario of water utilities. Finally, we utilized time complexity theory to estimate the difficulty for the attacker to conduct the proposed packet analyses, and recommended countermeasures based on our findings.

Index Terms—Industrial control system (ICS) security, critical infrastructure, security analytics framework, Man-in-the-Middle attacks, PLC security, cybersecurity, cyber resilience, Operational Technology (OT)

I. INTRODUCTION

Modern power grids, water treatment/distribution systems, and automated manufacturing systems are some of the main critical infrastructure sectors adopting industrial control systems (ICS) for automation and remote plant management capabilities. In the recent decade, ICS are increasingly connected to the Internet to achieve scale and management efficiency, as compared to traditional ICS management which do not leverage Internet connectivity. As a result, several ICS equipment which were previously not designed for the threat landscape of the Internet are now increasingly exposed to risks of cyber attacks.

These risks affect business continuity requirements and may have safety implications. Since they were not designed or deployed with Internet connectivity in the first place, legacy and deployed ICS are mostly not ready for this increasing trend in ICS security threats. Worse, to secure the ICS equipment (e.g. programmable logic controllers (PLCs)), one would usually require additional expertise about the targets and specialized/bespoke systems set up before one can analyse or test them. Such a resource-consuming process has largely hindered effective security research, especially for security researchers who lack prior knowledge about the ICS system under analysis.

To allow security testing to catch up with the rate of threats to ICS, having effective frameworks for stakeholders (e.g. asset/equipment owners) and security researchers to analyse and test for security vulnerabilities without the need for specific automation or configuration domain knowledge of heterogenous equipment would be desirable.

An emerging research area in ICS security is threat detection. In the case of detection approaches, there have been recurring obstacles (re)producing or obtaining attack data. For example, research conducted by Hadziosmanović et al. [1] and Lan et al. [2] are examples of researchers producing attack data to evaluate their suggested approaches. Nevertheless, reproducing data based on their attack techniques may lead to additional research activities and obstacles for newcomers in this area. In other cases where attack datasets are shared among multiple institutions or researchers, the lack of knowledge on the specific system architecture and attack scenarios in which the datasets were produced significantly limit research activities and research translation potential.

To mitigate the above gaps and provide a solution for acquiring attack datasets, we propose an analytics framework. While the framework is extensible, in this paper, we will focus on the false data injection attack (FDIA) [3], [4] on ICS network packets to illustrate its capabilities. The proposed framework could be easily applied and reproduced using well-known publicly-available network security assessment tools, without any prior knowledge on the specific PLC models and ICS under analysis.

We coin our testing attack type as a 'heuristic inference attack' - since attackers will be able to infer PLC signals commands through a range of heuristic-driven analysis approaches over our framework. To carry out the heuristic inference attack, the network request and response packets from the Human-Machine Interfaces (HMI) and PLCs are sorted by their periodical sending order, and then classified according to their packet lengths. The reason we have chosen packet length as a criterion for classification is out of our observation that similar-length data packets are used for the communication between HMI and PLCs. In addition, we discovered that some particular query packets from HMI have been sent periodically and the response packets from PLCs against a particular query packet have predictably similar lengths. Our proposed framework was based on these discovered traits and features of PLC and HMI communication.

The main contributions of this research are:

- We propose an analytics framework to provide solutions to ease attack dataset collection. Our proposed method is a stealthy deception attack based on FDIA and it could be conducted using well-known penetration testing tools.
- We introduce 'heuristic inference attacks', a new family of attack types on ICS which is agnostic to PLC and HMI brands/models commonly deployed in ICS.
- We estimate the difficulty for the attacker to conduct the proposed packet analysis. The time complexity theory is used to support this difficulty assessment.
- Some recommendations of countermeasures are proposed based on the findings of our research.

In Section II, background materials are presented and we provide the design of our framework in Section III. We discuss case studies including an explanation of the used simulation system in Section IV. Result analyses and countermeasures are discussed in Section V and Section VI shows related work. We then conclude and propose future work in Section VII.

II. BACKGROUND

From a network perspective, ICS are usually distributed into four levels: Corporate Network (Level 3), Supervisory Control LAN (Level 2), Control Network (Level 1), and I/O Network (Level 0). All levels cooperate together to control industrial processes [5]. Figure 1 shows a prevalent ICS architectures stemming from the ANSI/ISA-99 reference model [5]. Level 3 of the model is part of the traditional 'Information Technology (IT)' which reports process data from lower levels to the corporate network and shares corporate data with the entire system, while Level 2 to 0 are classified as the 'Operational Technology (OT)' which monitors and controls the actual industrial components. In particular, Level 1 consists of PLCs which are programmed to control production processes and

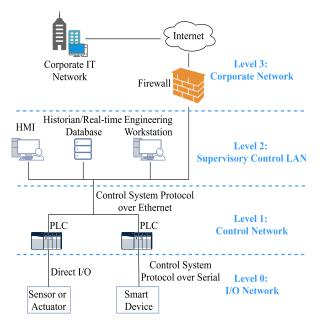


Fig. 1. ICS Reference Model from ANSI/ISA-99 [5]

send obtained data from the I/O network (Level 0) to the managing components at the supervisory control LAN (Level 2) as described in [6]. The HMI, Historian database, and Engineering Workstation at Level 2 are components of the control center for monitoring and managing the OT levels.

Among the four network levels, the network communication between Level 2 and 1 is the focus of our analysis and the exploitation target/scope of this research, since the communication channel between Level 2 and 1 is a necessary pathway of network attack for adversaries. For Level 3, since the approach of attacking the OT network from the IT network has been developed by Klick et al. [7], it is out of scope of this research. In the case of attacking Level 0, attackers are unable to access the devices in the I/O Network or Control System without physical access to them. More importantly, the gained data from I/O devices, such as sensors or actuators, are delivered to PLCs, and then passed to the control center. Therefore, a malicious accessor of the OT network is able to gather the level 0 data from the reported packets. Thus, attacking Level 0 has been implicitly included. Contrary to previous studies which focused on communications within the same network level, our approach is more reflective of real-world risks as we focus on the communication channel between HMI in Level 2 and PLCs in Level 1.

Unlike existing works that require expertise in domain knowledge and tool usage, our framework does not require prior knowledge about ICS communication protocols, PLCs, and expertise of any network penetration testing tool. For example, the analysis proposed by Bernieri et al. [8] requires knowledge about the ICS systems' architecture under analysis and their relevant communication protocols. Similarly, inhouse tools have been used for [9]. Notably, some tools utilized for [10] are not available any more. All of these increase the complexity in producing attack data on ICS network for security research. From a security assessment perspective, choosing the right tools for a particular attack scenario is the first hurdle, and the lack of experience using the chosen tools is the second obstacle. To reduce these obstacles, our framework extensively uses off-the-shelf tools that are publicly available and well documented. In addition, our proposed framework is comprehensive enough to enable analysts without much expertise to conduct them. It further addresses the following two main challenges in communication protocol analyses:

- Figuring out meaningful network packets or protocols. This is challenging because the captured packets from the OT network are mixed for different usage.
- Choosing the right data field of the chosen protocol packets to analyse, as the potential researchers might not have prior knowledge or expertise of ICS.

A detailed approach to handle these two challenges are introduced in Section IV. We estimate that our framework will be straightforward for average-skilled researchers to use (see Section V).

III. DESIGN OF ANALYTICS FRAMEWORK

In this section, we introduce our proposed analytics framework, and start by discussing the threat model. A threat modelling of ICS was conducted to decide the research areas related to the appropriate tools used for conducting the experiment. Following that, we discuss how we applied our heuristic inference method – which has been well developed in web security domain [11] – into ICS protocols to address the aforementioned research gaps.

A. Threat Model

Our threat model is summarised from our study of realworld security incidents. Therefore, in this section, we first present the real-world threats against ICS, before presenting our threat model.

1) Real Threats: One of the most prominent ICS breaches by a disgruntled ex-contractor who was able to retain insider access to ICS systems occurred in 2000 at the Maroochy Water Services at Queensland's Sunshine Coast in Australia. According to [12], the communication channel using radio links were lost, and pumps and alert alarms were not working properly. In 2010, Stuxnet, a malicious worm targeting Iranian nuclear enrichment plants was found to propagate through USB devices or internal networks. As Langner mentioned in [13], Stuxnet targeted particular Siemens PLC models to hijack their control. In 2015, remote administration tools (RATs) and levelled operating system or ICS client software were used to manipulate victims' systems. A 2016 alert [14] reported that remotely accessed adversaries used these tools to cause huge blackout incidents across Ukraine. FireEye reported in 2017 that the TRITON malware caused the failed state of Safety Instrumented System (SIS) controllers. As stated by [15], attackers started to attack the system from the IT level using traditional ways then moved into the OT level.

2) *Summarized Attack Model:* Based on the above real-world attack incidents, we classify three attack models.

a) Intrusion into OT network: To get into the OT network, adversaries have used a variety of tactics, such as malicious insiders, social engineering, and well-known attack methods in the IT network, as described in [12], [13], [15]. In addition, there were studies describing how researchers could take over Level 3 to get into the Level 2 network as described in [7]. Therefore, since we can assume that the researchers or attackers are able to access the OT network in this research because of the existence of related researches and attack cases, attack scenarios for Level 3 are out of scope for this paper.

b) Man-in-the-Middle (MitM) Attacks: MitM attacks are commonly found in communication channels [16]. As [13] describes that the attacker intercept interactions between PLCs and I/O modules, we assume that researchers are able to capture network packets between the HMI server and PLCs by MitM attacks. To commit this attack, attackers may deceive a victim HMI server and PLCs using an attack machine. They send some messages from the attack machine to victim PLCs to make them sending packets for HMI to the attack machine. The same deception technique could be used on a victim HMI.

c) Monitoring HMI: Like the real-world scenarios above, we consider that attackers will be able to monitor HMI using existing remote administration tools or ICS client software. Controlling an HMI server enables an in-depth analysis of the victim ICS by an attacker. As [17] mentioned, these tools are widely used for monitoring the HMI in industrial networks. The Ukraine blackout incident was an example of such attack.

B. Analytics Framework

After describing our attack models, we now propose analytics steps for conducting FDIA based on the modeled threats. These steps are device-agnostic and applicable to various types of PLCs manufactured by different vendors. We have conducted the FDIA similar to the one presented in [9], but with more sophisticated steps for achieving attack flexibility.

1) Simple Analytics Framework: Figure 2(a) illustrates the steps of our proposed analytics framework – from 'Get into OT network' to 'FDIA'. We briefly describe each step below. Details such as the specific tools used in each step can be found in Section IV.

- **Framework Step 1** : '*Getting into OT network*' is the first step of the analytics framework. We omit the detailed method of how to conduct this step, and refer the reader to the related research discussed in Section II for how to infiltrate into the internal network of ICS.
- **Framework Step 2** : '*ARP poisoning*' is a relatively straightforward way to execute the MitM attack as described in [18]. Here, researchers are able to commit the MitM attack between an HMI server and PLCs as a preliminary stage for sniffing network packets.
- **Framework Step 3** : Gathering data by the '*Packet sniffing*' step is the essential step for analysing the targeted ICS. By using any publicly available network protocol anal-

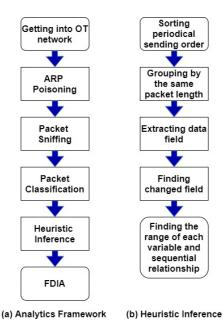


Fig. 2. Analytics Framework and Heuristic Inference Steps

yser, network packets between the HMI and PLCs could be recorded into the researchers' data storage.

- **Framework Step 4** : The '*Packet classification*' step determines the bundles of data packets for conducting detailed investigations/analyses at the next step. The source IP address and protocol types are the classification criteria considered first.
- **Framework Step 5** : The '*Heuristic inference*' step aids researchers to derive the targeted data field of network packets for modifying the field. Section III-B2 details our approach.
- **Framework Step 6** : Through the '*FDIA*' step, researchers can produce fake network data attacking targeted HMI servers or PLCs. Manipulating the data field chosen to inject false data is in this step. Methods to modify the data field have been presented by existing studies including [3], [8], [9], and [18].

2) Heuristic Inference Steps: In this section, we detail our heuristic inference approach. The commitment of heuristic inference to figure out the data fields for manipulation is one of the essential steps of FDIA, even though this step is usually not easy for researchers who have no prior knowledge about ICS and its protocols. We divided the inference approach into the following steps.

Inference Step 1 : 'Sorting periodical sending order'. As [2] and [3] have pointed out, an HMI server sequentially and periodically sends request packets with a particular length for each purpose to a PLC. When replying to these requests, PLCs would send packets with a specific length to the server according to the request type. For instance, if the sequence of request packet length is '100, 120, 80, 80, 50, 100, 120, 80, 80, 50, 100, ...', then the PLC replies to the server with packet lengths in order of '70, 90, 110,

110, 60, 70, 90, 110, 110, 60, 70, ...'. The captured data packets could be sorted using this consistent feature of ICS internal communication.

- **Inference Step 2** : 'Grouping by the same packet length'. Next, we take the network packet length as a characteristic for grouping network packets between PLC and HMI, similar to [2]. Our stragetery is based on the observation of same-length network packets periodically sent inside the OT network, as the example in the previous step shows.
- **Inference Step 3** : '*Extracting data field*'. As mentioned by Farooq et al. [19], the Modbus/TCP protocol could be used for communication between the corporate and control network, the HMI and the PLC use the TCP protocol to encapsulate ICS protocol data (e.g., Modbus, Common Industrial Protocol (CIP)). Therefore, the data field, after filtering out the meaningless header field from network packets, is required.
- **Inference Step 4** : *'Finding changed field'*. We observed that the major part of the data field of network packets have the same packet length. We hypothesized that this fact is related to the periodic transmission of same-length request/response network packets between HMI and PLCs. Also, it is assumed that the variable field might be related request/response fields querying or reporting the status of the I/O modules controlled by the PLC. Based on this hypothesis, we conclude that the request/report value from HMI or PLC can be stealthily manipulated by figuring out of the variable field.
- **Inference Step 5** : *'Finding the range of each variable and sequential relationship'*. After figuring out the variable data fields, conducting an investigation to find the range of each variable and sequential order of changes on them is required. Since ICS is generally composed of multiple devices, the system has a sequence order at the activation of devices and the status change. If an adversary attacks an ICS system by violating the order and the range for a data field, it will be identified by a monitoring agent of the system. Therefore, this step is added to our framework to achieve unnoticeable/undetectable FDIA.

IV. EXPERIMENTS AND CASE STUDIES

Our proposed analytics framework was tested at the UQ Industry 4.0 Energy TestLab, our lab with a comprehensive range of 'digital twin' systems mimicking real-world scenarios. In this research, we focus on a scenario of a wind-farm powering automation (represented by a barrel conveyor belt) in a manufacturing plant (see Figures 3 and 4). The digital twin scenario is configured by automation engineers and physically hosted in our lab. In this section, we first introduce our 'digital twin' system, and then describe our experiment applying our framework to the digital twin.

A. Digital Twin

The test digital twin system comprises of an HMI, two PLCs, two network switches, and a firewall – representative

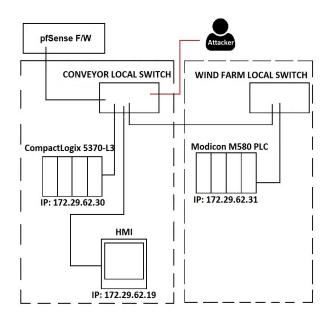


Fig. 3. Simulation System Structure

components in most ICS scenarios. For the engineering workstation, a Dell OptiPlex 7070 desktop with InTouch software from Schneider Electric installed has been used for the implementation of a HMI digital twin. Figure 4 shows screen captures of the HMI. An Allen-Bradley CompactLogix 5370-L3 simulates a conveyor belt and a Schneider Electric Modicon M580 is used as a wind farm digital twin providing electricity to the conveyor belt. To simulate the firewall, pfSense, an open-source firewall, was ported onto a commercial system board.




Fig. 4. Human Machine Interface

In order to achieve FDIA on our digital twin system,



Fig. 5. PLCs: CompactLogix 5370-L3 and Modicon M580

multiple well-known security analysis tools were used:

- Kali Linux 2020.2: Kali Linux was chosen as our attacker machine environment because various popular penetration testing tools are integrated into it.
- Ettercap 0.8.3: Ettercap is a well-known MitM attack tool and it has been used in multiple papers discussed in Section VI. Etterfilter, a filter compiler for Ettercap content, is used to manipulate the network packet contents in real-time.
- Wireshark 3.2.4: A widely-used tool for capturing and analyzing network packets.
- Kdiff3 0.9.98: Kdiff3 is an open-source software that can be used to compare extracted packet contents.

B. Verification: Application of the Analytics Framework

We discuss the application of each step of our framework onto the digital twin systems:

- *Getting into OT network:* Since this step is out of our scope, we directly connected our attack machine to a local network switch.
- *ARP poisoning:* After launching Ettercap in attack machine, we scanned the OT network and targeted HMI and PLCs for the ARP-Poisoning attack. Then, a MitM attack was started against the experimental system.
- *Packet sniffing:* We captured all network packets coming into the attack machine's network card using Wireshark.
- *Packet classification:* The captured packets were sorted according to the packets' protocols: CIP for CompactLogix 5370-L3 and Modbus for Modicon M580. In the case of other protocol packets, we ignored them as they did not contain meaningful information for our scenario.
- Sorting periodical sending order: We found that the HMI and PLCs send sequences of request and response packets that have the same packet length individually by CIP and Modbus after inspecting captured network packets for the same protocol packets. After that, we sorted the sequences by protocols.
- *Grouping by the same packet length:* We grouped the packet lengths of request and response packets individually by

CIP and Modbus. After that, packets with the same length in the same protocol were grouped.

- *Extracting data field:* After opening the captured packets with Wireshark, we copied the 'Modbus→Data' field and 'CIP Class Generic→Command Specific Data→Data' field for each protocol into empty files. The created files maintained by the groups were sorted by the packet length at the previous stage.
- *Finding changed field:* By comparing the new files created from the 'Extraction of data field' step using Kdiff3, we found the changing data field. The compared files were chosen from the same group.
- Finding the range of each variable and sequential relationship: By comparing each changeable field with the same field of other packets within the same group, a range of changeable bytes or field can be figured out. In the case of time sequence for changeable fields, we figured out it by comparing the timestamps of the packets from other groups.
- False data injection attack: After setting up Etterfilter (one of the functions within Ettercap) with targeted IP and port information of HMI or PLCs for intercepting required packets, we were able to manipulate the targeted changeable data field. To overcome the functional limitation of Etterfilter, which can only replace an exact value with a substitute, we developed a Python program that can be called by the Etterfilter. The program keeps changing the targeted data field with prepared fake payloads within the changeable range figured out from previous step. With the combination of Etterfilter and the Python program, the FDIA appears the same as the real data changes from the perspective of the victim PLCs.

C. Findings

Through the process up to the step 'Finding changed field' on the captured network data between the HMI and the PLCs, we identified changeable data fields described in Table I. The numbers in red in the table indicate the changeable fields, while the rest of the numbers are fixed all the time.

TABLE I Changeable Data Field

Origin	Correlated payload bits
Rockwell	0002000005001d0600880b0000080000
Rockwell	000200 <mark>00</mark> 05001d0600880b0000080000
Rockwell	0002000005001d0600880b0000080000
Schneider	010044000000f77f41440e06
Schneider	010044000000f77f4144 <mark>0e06</mark>
HMI	01010004004e03206b25000e00010001ff
HMI	01010004004e03206b25000e00010001fe

V. RESULT ANALYSIS AND COUNTERMEASURES

Table II shows the matching data fields for each HMI server item. Using the same way in which an adversary could monitor an exploited HMI server, we figured out these data fields by monitoring HMI screen with data in Table I. As highlighted in Section III-A2c, the high rate of RAT usage in the field for ICS implies high probability of a successful attack using our methods.

A. Attack Result

Based on the findings described in Table I, we proceeded with the two remaining steps in the framework. As a result, we successfully manipulated the values in the highlighted fields using Etterfilter. Table II shows the original and rigged value of each component.

TABLE II Attack Result - Original and Rigged Values For Each Component

HMI components	Original value	Modified Value
System switch	00020000	01020000
Conveyor belt speed	0500000	0500 <mark>1d</mark> 00
Panel turbine speed	0600000	0600ffff
Place a new barrel	020000003	0200010003
Brake light	010044f77f41440e06	000044f77f41440e06
Contractor light	010044f77f41440e06	010144f77f41440e06
Wind speed	010044f77f41440e06	0100 <mark>50</mark> f77f41440e06
Turbine speed	010044f77f4144 <mark>b80b</mark>	010044f77f4144 <mark>0000</mark>

The sequence changing of the data fields depicts two cases (see Figure 4):

Case 1: System switch is turned 'ON'.

'Wind speed/Turbine speed/Panel turbine speed' \rightarrow 'Brake light' \rightarrow 'Contractor light' \rightarrow 'Place a new barrel'

Case 2: System switch is turned 'OFF'.

'Wind speed/Turbine speed/Panel turbine speed'→'Brake light'→'Contractor light'

The 'system switch' is for turning 'on/off' our ICS HMI system. As shown in Figure 4, the electricity for our conveyor belt simulator (i.e. top half of Figure 4) is generated from our wind-farm simulator (i.e. bottom half of Figure 4), the turning 'On' of the 'system switch' means that the wind turbine is switched on and ready to generate electricity in the wind-farm simulator. On the contrary, 'system switch' 'Off' means stopping the wind (and hence the electricity generation) for the wind-farm.

The data field change ranges are as follows:

- System switch: '0x00' '0x01'.
- Panel turbine speed: '0x0000' '0xb80b'.
- Turbine speed: '0xff39' '0x3b45'.
- Brake light: '0x00' '0x01'.
- Contractor light: '0x00' '0x01'.

From our framework, we managed to figure out the lower/upper bound numbers of the range and scale for each

component from gathered network packets – simulating successful heuristic inference. The lower bound number for each data field is the smallest value of the data field we have monitored from response packets for the HMI, the upper bound number is the biggest value, and scale stands for the incremental step. Once an attacker knows these bounds, the attacker can stealthily launch a range of deception attacks to the HMI and the PLCs. For example, an attacker could alter the appearance of the HMI displayed value of the turbine speed even though the actual PLC linked to the wind turbine is not turning. Another example is when the attacker can trick the conveyor belt into moving faster than normal, thereby disrupting the manufacturing process and causing the barrel to spill over from the conveyor belt.

B. Time Complexity of Packet Analysis

To prove the reproducibility of the proposed heuristic inference attack procedure, we analysed the task complexity of the proposed framework. High complexity tends to require longer time and expertise for performing analyses – making the procedure difficult to reproduce. On the other hand, lower complexity procedures are easier to reproduce.

We refer to [20] for the calculation for task complexity. [20] used 'size' as a complexity dimension of the proposed framework because the packet analysis task components are sorting and grouping network packets, and finding data fields from the same packets. Due to the same reason, the sole complexity contributory factor in [20] is 'Input Quantity'. In the same manner, the task complexity of the heuristic inference process can be presented using the time complexity of the algorithm composed of the inference steps.

Algorithm 1: Procedure of Packet Analysis proposed				
Input: Captured network packets between targeted				
HMI and PLCs				
Output: Identification of changeable data fields,				
low/upper bound numbers and scale for each field,				
and sequential relationship				
Classification of IP Addresses assigned to each PLC;				
while for each IP Address do				
Inference Step 1: Sorting periodical sending order;				
Inference Step 2: Grouping by the same packet				
length;				
Inference Step 3: Extracting data field;				
while for each group of same packet length do				
Inference Step 4: Finding changed field;				
while for each particular changeable data field				
having a difference do				
Inference Step 5: Finding the range of each				
variable and sequential relationship;				
end				
end				
end				

can see that packet analysis is a recursive process and thus its time complexity depends on the three looping parameters: (1) the number of PLCs (i.e., the number of IP Addresses), (2) the number of different packet length, and (3) the number of changeable data fields. These parameters are determined by the specific implementation of each ICS. In practice, the overall time consumption is not high, since each action takes short time due to existing tool support. In particular, the repetition number of 'Grouping by the same packet length' and 'Comparison of extracted data field' depend on the number of I/O modules per each PLC and the variation range of I/O modules, hence the number for reiteration in practice is typically low. Therefore, our proposed framework will be feasible.

C. Validation: Dataset from different environmentt

To validate our analysis framework and prove the feasibility of our approach, we applied our approach to analyse an entirely different dataset from a water cyber-physical system setup from the Singapore University of Technology and Design (SUTD). After analysing the SUTD captured network packets, we found that the SUTD system contains sixteen PLCs and one HMI, which is larger than ours in its scale.. Each PLC has fixed lengths of HMI request and PLC response messages that have been used for heuristic inference. After completing all packet content analyses, we observed that their PLCs have similar changing behaviors with ours. By applying the same packet analysis techniques on the data fields, we identified some data fields which may relate to system settings and value modifications. However, without checking the HMI, the purposes of the data fields cannot be validated. Hence it requires a long time to accumulate and analyse data in order to increase the accuracy of the predicted results. Parts of the analysed results are listed below in Table III. Our experiment on this dataset demonstrates that key components of our approach (e.g., packet classification and inference) are scalable when applied in complex ICSs.

TABLE III HEURISTIC INFERENCE RESULT ON SUTD DATA

Packet length	Data	payload	Predicted purpose
183	870508	XXXXXXXX	System parameters change
520	100830	10084030	Function On & Off
130	3350524f54	or 334354524c	System status toggle
_	Packet length 183 520 520 130 130	Correlated pa 870508437 0100xxxxc5b2 0100xxxxc5b2 454433505 454433435	74ece7 26d3b007c 26d3b007c 524f54

D. Countermeasures

The procedure of our packet analysis can be represented as Algorithm 1 using pseudocode. From the algorithm, we The customary countermeasure for our suggested attack scenario is to implement secure communication channels and continuous monitoring of the OT network. Cryptography can be used to ensure confidentiality of communication between HMI and PLCs, so that adversaries will not be able to analyse internal packets (as compared to plaintext in most current ICS setups). By monitoring OT network, the system administrators will be able to block network connection requests except for trusted devices in the internal network and reduce the risk surface. Hence, the devices connected to the internal network should be under surveillance for anomalous/deviant messages.

Another countermeasure to obstruct attackers is to Increase the time complexity by obfuscating program source code. As shown in 'Algorithm 1', introducing an addendum on the loop conditions is an effective way to complicate the analysis. Adding some fake PLCs using soft PLC in the OT network is the another effective way to increase the outer most loop. If a communication channel is divided into ports, there will be an additional loop under each IP address.

To raise the complexity for the packet analysis task further, we could also introduce a pseudorandom number generator into the ICS implementation. If an engineer inserts an additional meaningless field using a pseudorandom number generator, or further bytes which are coded to a changeable data field with the random number, the time complexity of packet analysis will definitely increase (according to Algorithm 1).

VI. RELATED WORK

A number of works focused on protecting ICS by detecting attack attempts on the infrastructure but did not provide sufficient information for reproducibility. For example, the authors of [1], [21], [22] demonstrated test results of their suggested protection methods, but failed to discuss any information on (re)producing the used attack data. Lan et al. [2] introduced their tools used for MitM attacks, and [23] briefly described an attack scenario using tools such as Ettercap, Pypacker, and Wireshark.

Amin et al. [24] focused on generating deceptive data and tested the data using a developed SIC software to a local canal in Southern France.

Direct PLC attack scenarios have also been considered but most of them required sizeable time and domain expertise before attacks could be launched successfully — a key difference with our proposed approach which requires no prior domain knowledge in automation. For example, Wallace and Atkison demonstrated a scanning attack, an attack extracting tags, and a CPU toggling attack for a model of Siemens S7 line inside a testbed OT network [25]. The work [7] demonstrated a tactic of how adversaries were able to access the PLCs positioned in OT network. After finding a PLC which is connected to the Internet, a SOCKS proxy was injected to reach internal PLCs and committed a download attack to the Siemens PLC with pre-prepared PLC code.

Demonstrating download attacks on PLCs, Yoo and Ahmed performed experiments controlling logic injection attacks by analysing packets on Schneider Electric and Allen-Bradley PLCs [26]. Kalle et al. [6] succeeded in downloading new firmware, which could be modified by researchers using a self-implemented decompiler on a Schneider Electric's PLC via direct access to the device.

As a type of Denial-of-Service (DoS) attack, [27] showed an attack by inverting values from read/write registers using Python code implemented by researchers. Another group of researchers suggested a markup language dedicated to ICS attacks [9]. With their proposed language, Kleinmann et al. conducted MitM attack including zero paddings and shifting register addresses for network data packets between HMI and PLCs.

Yrlmaz et al. [10] conducted a DoS attack on Siemens and Schneider Electric PLCs. They also conducted a MitM attack which achieved gathering network packet data using a combination of tools such as Ettercap and Wireshark. Kang et al. also used Ettercap and Wireshark for data injection attacks in [18].

The CompactLogix 5370 used for our simulation system had also been exploited by Pavesi et al. in [28]. These researchers developed a tool for a SYN injection attack for the TCP protocol and they conducted the attack in the OT network of their lab environment.

Miciolino et al. [3] used Ettercap and Etter-Filter to conduct a FDIA exploit on a water system testbed using Schneider Electric's Modicon M340. Using their expertise, researchers were able to modify command and send false responses. The researchers also conducted ping flood and Modbus flooding attack with FDIA in [8]. They evaluated a Fault Diagnosis module and Intrusion Detection System in the same testbed environment.

VII. CONCLUDING REMARKS AND FUTURE WORK

We proposed an analytics framework using a heuristic inference approach to produce False Data Injection Attack (FDIA) data in an ICS network. The proposed framework targets the communication channel between the supervisory control network and the control network typically found in many ICS scenarios. Our approach leverages a well-known network penetration tool and network analysis tool to commit a man-in-the-middle (MitM) attack and ICS network packet analysis.

The major advantage of our framework is that no prior expertise for ICS and automation engineering is required to follow the suggested steps in our framework. We demonstrated an attack scenario on a system simulating a wind-farm powering a barrel conveyor belt in a manufacturing plant. The experiment showed that our framework was able to make stealthy deception attacks achieved by a non-ICS expert. The application of our framework onto a second dataset validated our approach and showed the versatility of our analytics framework.

For future work, we will continue to conduct further research on the countermeasures proposed earlier in this paper. Based on the data produced by our framework, future research on preventative measures would be feasible and aligns well to the ultimate goal of our framework. As an extension of our approach, we will conduct further experiments of our framework on an ICS with a fake PLC or add meaningless data fields to experiment control data integrity and resiliency.

VIII. ACKNOWLEDGEMENTS

We thank the anonymous reviewers for their valuable feedback. We also acknowledge Bob Stokes, Alex Ladur, and Jean-Paul Mondon-Ballantyne from Combined Technologies (CTEK) Ltd for providing their domain expertise during the setup of the ICS systems and scenarios at the UQ Energy TestLab (Website: https://energy-testlab.lab.uq.edu.au). CTEK also coordinated our disclosures of vulnerabilities discovered by our framework. The data used in Section V-C was provided by the "iTrust, Centre for Research in Cyber Security" at the Singapore University of Technology and Design. We also thank the UQ Cyber Security strategic funding for the procurement of the ICS systems.

REFERENCES

- D. Hadžiosmanović, R. Sommer, E. Zambon, and P. H. Hartel, "Through the eye of the PLC: Semantic security monitoring for industrial processes," in *Proceedings of the 30th Annual Computer Security Applications Conference*, 2014, pp. 126–135.
- [2] H. Lan, X. Zhu, J. Sun, and S. Li, "Traffic data classification to detect man-in-the-middle attacks in industrial control system," in *Proceedings* of the 6th International Conference on Dependable Systems and Their Applications, 2020, pp. 430–434.
- [3] E. E. Miciolino, G. Bernieri, F. Pascucci, and R. Setola, "Communications network analysis in a SCADA system testbed under cyber-attacks," in *Proceedings of the 23rd Telecommunications Forum Telfor*, 2015, pp. 341–344.
- [4] R. L and P. Satyanarayana, "Vulnerability analysis and enhancement of security of communication protocol in industrial control systems," *Helix*, vol. 9, no. 04, pp. 5122–5127, 2019.
- [5] H. Gao, Y. Peng, K. Jia, Z. Dai, and T. Wang, "The design of ICS testbed based on emulation, physical, and simulation (EPS-ICS testbed)," in *Proceedings of the 9th International Conference on Intelligent Information Hiding and Multimedia Signal Processing*, 2013, pp. 420–423.
- [6] S. Kalle, N. Ameen, H. Yoo, and I. Ahmed, "CLIK on PLCs! attacking control logic with decompilation and virtual PLC," in *Proceedings of* the Binary Analysis Research Workshop - BAR@NDSS, 2019.
- [7] J. Klick, S. Lau, D. Marzin, J.-O. Malchow, and V. Roth, "Internet-facing PLCs-a new back orifice," *Blackhat USA*, pp. 22–26, 2015.
- [8] G. Bernieri, E. E. Miciolino, F. Pascucci, and R. Setola, "Monitoring system reaction in cyber-physical testbed under cyber-attacks," *Comput*ers & Electrical Engineering, vol. 59, pp. 86–98, 2017.
- [9] A. Kleinmann, O. Amichay, A. Wool, D. Tenenbaum, O. Bar, and L. Lev, "Stealthy deception attacks against SCADA systems," in *Proceedings of the International workshops on Computer Security - Cyber-ICPS/SECPRE@ESORICS*, ser. LNCS, vol. 10683, 2017, pp. 93–109.
- [10] E. N. Yrlmaz, H. H. Sayan, F. Üstünsoy, S. Gönen, and G. Karacayilmaz, "Cyber security analysis of DoS and MitM attacks against PLCs used in smart grids," in *Proceedings of the 7th International Istanbul Smart Grids and Cities Congress and Fair*, 2019, pp. 36–40.
- [11] A. Ciampa, C. A. Visaggio, and M. Di Penta, "A heuristic-based approach for detecting SQL-injection vulnerabilities in web applications," in *Proceedings of the ICSE Workshop on Software Engineering for Secure Systems - SESS@ICSE*, 2010, pp. 43–49.
- [12] J. Slay and M. Miller, "Lessons learned from the maroochy water breach," in *Proceedings of the Critical Infrastructure Protection*, 2008, pp. 73–82.
- [13] R. Langner, "Stuxnet: Dissecting a cyberwarfare weapon," *IEEE Security & Privacy*, vol. 9, no. 3, pp. 49–51, 2011.
- [14] I.-C. Alert, "Cyber-attack against ukrainian critical infrastructure," Cybersecurity Infrastruct. Secur. Agency, Washington, DC, USA, Tech. Rep. ICS Alert (IR-ALERT-H-16-056-01), Tech. Rep., 2016.
- [15] A. Di Pinto, Y. Dragoni, and A. Carcano, "TRITON: The first ICS cyber attack on safety instrument systems," Black Hat USA, 2018.

- [16] S. Stricot-Tarboton, S. Chaisiri, and R. K. Ko, "Taxonomy of man-inthe-middle attacks on https," in 2016 IEEE Trustcom/BigDataSE/ISPA. IEEE, 2016, pp. 527–534.
- [17] K. Kruglov and E. Goncharov, "Threats posed by using RATs in ICS," Kaspersky Lab, Tech. Rep., 2018.
- [18] B. Kang, P. Maynard, K. McLaughlin, S. Sezer, F. Andrén, C. Seitl, F. Kupzog, and T. Strasser, "Investigating cyber-physical attacks against IEC 61850 photovoltaic inverter installations," in *Proceedings of the IEEE 20th Conference on Emerging Technologies & Factory Automation*, 2015, pp. 1–8.
- [19] A. Al Farooq, J. Marquard, K. George, and T. Moyer, "Detecting safety and security faults in PLC systems with data provenance," in 2019 IEEE International Symposium on Technologies for Homeland Security, 2019, pp. 1–6.
- [20] P. Liu and Z. Li, "Task complexity: A review and conceptualization framework," *International Journal of Industrial Ergonomics*, vol. 42, no. 6, pp. 553 – 568, 2012.
- [21] W. Gao and T. H. Morris, "On cyber attacks and signature based intrusion detection for modbus based industrial control systems," *Journal* of Digital Forensics, Security and Law, vol. 9, no. 1, p. 3, 2014.
- [22] Z. He, A. Raghavan, G. Hu, S. Chai, and R. Lee, "Power-grid controller anomaly detection with enhanced temporal deep learning," in *Proceed*ings of the 18th IEEE International Conference On Trust, Security And Privacy In Computing And Communications/13th IEEE International Conference On Big Data Science And Engineering, 2019, pp. 160–167.
- [23] W. Li, L. Xie, and Z. Wang, "Two-loop covert attacks against constant value control of industrial control systems," *IEEE Transactions on Industrial Informatics*, vol. 15, no. 2, pp. 663–676, 2018.
- [24] S. Amin, X. Litrico, S. S. Sastry, and A. M. Bayen, "Stealthy deception attacks on water SCADA systems," in *Proceedings of the 13th ACM International Conference on Hybrid Systems: Computation and Control*, 2010, pp. 161–170.
- [25] N. Wallace and T. Atkison, "Observing industrial control system attacks launched via metasploit framework," in *Proceedings of the 51st ACM Southeast Conference*, 2013, pp. 1–4.
- [26] H. Yoo and I. Ahmed, "Control logic injection attacks on industrial control systems," in *Proceedings of the IFIP International Conference* on ICT Systems Security and Privacy Protection, 2019, pp. 33–48.
- [27] Y. Wang, J. Liu, C. Yang, L. Zhou, S. Li, and Z. Xu, "Access control attacks on PLC vulnerabilities," *Journal of Computer and Communications*, vol. 6, no. 11, pp. 311–325, 2018.
- [28] J. Pavesi, T. Villegas, A. Perepechko, E. Aguirre, and L. Galeazzi, "Validation of ICS vulnerability related to TCP/IP protocol implementation in allen-bradley compact logix plc controller," in *Proceedings of the International Congress of Telematics and Computing*, 2019, pp. 355– 364.