Soft pions and transport near the chiral critical point

Eduardo Grossi,^{1,*} Alexander Soloviev,^{1,†} Derek Teaney,^{1,‡} and Fanglida Yan^{1,§}

¹Center for Nuclear Theory, Department of Physics and Astronomy,

Stony Brook University, Stony Brook, New York 11794, USA

(Dated: January 27, 2021)

Abstract

Background: During the expansion of a heavy ion collision, the system passes close to the O(4)critical point of QCD, and thus the fluctuations of the order parameter $(\sigma, \vec{\pi})$ are expected to be enhanced. **Purpose:** Our goal is to compute how these enhanced fluctuations modify the transport coefficients of QCD near the pseudo-critical point. We also make a phenomenological estimate for how chiral fluctuations could effect the momentum spectrum of soft pions. Method: We first formulate the appropriate stochastic hydrodynamic equations close to the O(4) critical point. Then, working in mean field, we determine the correlation functions of the stress tensor and the currents which result from this stochastic real time theory, and use these correlation functions to determine the scaling behavior of the transport coefficients. The hydrodynamic theory also describes the propagation of pion waves, fixing the scaling behavior of the dispersion curve of soft pions. Results: We present scaling functions for the shear viscosity and the charge conductivities near the pseudo-critical point, and estimate the absolute magnitude of the critical fluctuations to these parameters and the bulk viscosity. Using the calculated pion dispersion curve, we estimate the expected critical enhancement of soft pion yields, and this estimate provides a plausible explanation for the excess seen in experiment relative to ordinary hydrodynamic computations. Conclusions: Our results motivate further phenomenological and numerical work on the implications of chiral symmetry on real time properties of thermal QCD near the pseudo-critical point.

^{*} eduardo.grossi@stonybrook.edu

[†] alexander.soloviev@stonybrook.edu

[‡] derek.teaney@stonybrook.edu

[§] yan.fanglida@stonybrook.edu

I. INTRODUCTION

Measurements on heavy ion collisions at the Relativistic Heavy Ion Collider (RHIC) and Large Hadron Collider (LHC) are remarkably well described by viscous hydrodynamics, which predicts the measured flow harmonics and their correlations in exquisite detail [1, 2]. These hydrodynamic simulations are based on a theory of ordinary hydrodynamics, which ignores chiral symmetry breaking at low temperature and the associated chiral phase transition. This is reasonable at finite quark mass, where chiral symmetry is always explicitly broken. Nevertheless, if the quark mass is small enough, one would expect that the pattern of chiral symmetry breaking would provide a useful organizing principle for hydrodynamics, increasing its predictive power.

As a starting point for this reorganization, let us describe the appropriate hydrodynamic theory in the limit of two exactly massless quark flavors. In this limit the symmetry group of the microscopic theory is $U(1)\times SU_L(2)\times SU_R(2)$. At high temperatures where the symmetry of the Lagrangian is reflected in the symmetry of the thermal state, the hydrodynamic variables are simply the conserved charges Q, i.e. the energy and momentum, the iso-vector and iso-axial-vector charges, and the baryon number. At low temperatures the symmetry of the thermal state is spontaneously broken to $U(1) \times SU_V(2)$, and the three massless Goldstone modes associated with broken symmetry (the pions) must be added to the original list of of hydrodynamic variables, $\{Q, \pi\}$ [3]. The theory in this case is akin to a non-abelian superfluid. The hydrodynamic theories at high and low temperatures are separated by the chiral critical point, which is somewhat analogous to the critical point separating the normal and superfluid phases of helium [4, 5]. At the critical point the hydrodynamic variables consist of the conserved charges Q and a four component order parameter field $\Sigma \sim \langle \bar{q}_R q_L \rangle$. For $T \gg T_c$, Σ can be consistently integrated out, leaving an ordinary fluid state with only the conserved charges, while for $T \ll T_c$ the phase of Σ fluctuates, reducing the hydrodynamics to a superfluid theory consisting of conserved charges and the Goldstone modes, $\{Q, \pi\}$.

In the presence of a small but finite quark mass the theory is only approximately invariant under $SU_L(2) \times SU_R(2)$. The iso-axial vector charge is only approximately conserved, and the π fluctuations are only approximately massless. In addition, the system never passes directly through the chiral phase transition, and the correlation length remains finite, but large. Thus at large enough distances, the theory asymptotes to ordinary hydrodynamics, and the usual approach based on ordinary hydrodynamics is fine. However, at shorter distances (but still macroscopic) the fluctuations of the order parameter Σ need to be taken into account to accurately model the system with hydrodynamics. The thermal fluctuations of the Σ field are incorporated into the equation of state and the transport coefficients of the ordinary fluid theory. By writing down the hydrodynamics theory including the Σ , and then integrating out these modes, one can precisely determine how the critical modes affect the equation of state, and modify the transport coefficients of the ordinary theory, such as the shear and bulk viscosities. This computation will determine the behavior of these parameters in the vicinity of the chiral critical point. Our goal in this paper to perform this computation, albeit in a mean-field approximation.

The validity of the approach relies on the smallness of quark mass and the proximity of the O(4) critical point in real world QCD. We are encouraged by Euclidean lattice QCD simulations [6, 7] at the physical pion mass and smaller, which show that aspects of QCD thermodynamics, such as the chiral susceptibility, can be qualitatively, and even quantita-

tively, understood using O(4) scaling functions. These scaling functions dictate the behavior of the singular part of the temperature dependence (at fixed quark mass) of the equation of state near the pseudo-critical point. It seems reasonable to expect that the real time O(4) scaling functions can be used to prescribe the temperature dependence of the transport parameters in the critical region with similar precision.

The singular parts of the equation of state can be determined by simulating an appropriate O(4) symmetric Landau-Ginzburg field theory on a 3D lattice. In effect, this means that the singular part is captured by a classical effective field theory (EFT) describing the equilibrium fluctuations of a classical order parameter field. In practice, the classical EFT is replaced by a spin model and lattice techniques are used to determine the scaling functions with high precision [8–10]. For dynamical quantities the appropriate classical real time EFT is stochastic hydrodynamics [11]. The hydrodynamic equations of motion were written down many years ago in an insightful paper by Wilczek and Rajagopal [4]. We will present a somewhat different derivation of their equations of motion in Sect. III. A useful phenomenological model which tracks the amplitude of the chiral condensate (but not the phase) within hydrodynamics was presented in [12].

A numerical simulation of the critical theory could be used to find the two point functions of the conserved currents, which in turn determine the scaling functions for the transport coefficients near the critical point. In the current paper we will work in a mean field approximation, in order to get a qualitative understanding for the expected scaling functions from such simulations, and to estimate the absolute magnitude of critical contributions from the Σ field to the transport coefficients. We will reserve a numerical simulation for future work.

Currently, there is no experimental evidence for the long wavelength fluctuations of the chiral condensate, which are the hallmark of the chiral phase transition¹. As a first attempt to remedy the situation, the current paper will point out an enhancement of soft pions seen in the experimental data, and recall that such an enhancement is an expected signature of the O(4) critical point. An estimate for the magnitude of the enhancement expected from critical fluctuations encourages us to explore this explanation for the observed excess in future work. In addition, the proposed upgrade to the ALICE detector [14] will be more sensitive to low p_T pions, and this new experimental thrust provides us with additional encouragement.

This paper builds upon our earlier work [15], which computed the contributions of soft pions to the transport coefficients of QCD in the broken phase, and then estimated how these contributions would evolve as one approaches the critical point from below. We will recover these earlier results as a low temperature limit of the more general expressions presented here. However, while the current paper works with mean field theory, the previous results are more general and are expected match the full numerical simulations of stochastic hydrodynamics.

An outline of the paper is as follows: to set notation we will first describe the thermodynamics of the O(4) scaling theory, and compare results from previous numerical simulations with the mean field expectations used in this work. Then in Sect. III, we will provide a general formulation of the hydrodynamic equations of motion, and compute the linearized propagators for the theory. These propagators will then be used in Sect. IV to compute the scaling behavior of the transport coefficients in a mean field approximation, and the results are analyzed. Finally, in Sect. V we estimate the enhanced yield of soft pions near the chiral critical point and outline future directions.

¹ Note, however, that there is an observed enhancement of thermal dileptons in a specific mass range, which can be taken as evidence that the vector and axial-vector correlation functions are becoming degenerate, as expected when chiral symmetry is partially restored [13].

II. THERMODYNAMIC PRELIMINARIES

A. The magnetic equation of state at mean field

The order parameter of the chiral phase transition is a four component field ϕ_a transforming in the defining representation of O(4), and reflects the fluctuations of the chiral condensate, $\Sigma(x) \equiv -\bar{q}_R q_L(x)/F_0^2$ where F_0 is the vacuum pion decay constant. Σ is expanded in terms of the four component field²

$$\Sigma \equiv \phi_a \tau_a = \sigma \, \mathbb{I} + i \vec{\pi} \cdot \vec{\lambda} \,, \tag{1}$$

where the matrices of the Clifford algebra $\tau_a = (\mathbb{I}, -i\vec{\lambda})$ are an amalgamation of the unit matrix and the Pauli matrices, $\vec{\lambda}$, transforming together as a vector under O(4). The components of ϕ_a are the sigma and pion fields

$$(\phi_a) \equiv (\sigma, -\vec{\pi}) \,, \tag{2}$$

where the minus sign appearing in (2) is a slightly inconvenient convention. Given the approximate O(4) symmetry of the microscopic theory, there are approximately conserved charge densities, n_{ab} , transforming as an antisymmetric tensor under O(4). n_{ij} is the conserved iso-vector charge, while n_{0i} is the partially conserved iso-axial-vector charge. The associated chemical potential is μ_{ab} , and we also adopt the notation $\mu^2 = \mu_{ab}\mu_{ab}$.

Close to the critical point, the Euclidean action that determines the fluctuations in the order parameter ϕ_a at fixed temperature T and chemical potential μ_{ab} is

$$S_E = \beta \int d^3x \left(p_0(T) + \frac{1}{2} \chi_0 \mu^2 - \frac{1}{2} \partial_i \phi_a \, \partial^i \phi_a - V(\Phi) + H_a \phi_a \right) , \tag{3}$$

where the scalar potential is of Landau-Ginzburg form

$$V(\Phi) = \frac{1}{2}m_0^2(T)\Phi^2 + \frac{\lambda}{4}\Phi^4.$$
 (4)

Here we have defined

$$\Phi \equiv \sqrt{\phi_a \phi_a} \,, \tag{5}$$

and

$$m_0^2(T) \equiv \mathfrak{m}^2 \frac{(T - T_c)}{T_c} \equiv \mathfrak{m}^2 t, \tag{6}$$

where t is the reduced temperature, and \mathfrak{m} is of order the vacuum sigma mass or higher and is a constant. $H_a \equiv (H, 0, 0, 0)$ is the applied magnetic field or quark mass. At this point T and μ are simply constants but have been brought inside the integral in eq. (3) to motivate the hydrodynamic analysis of Sect. III, where T, μ depend slowly space and time.

The full partition function takes the form

$$Z = \int D\phi \, e^{S_E[\phi, H]} \,, \tag{7}$$

Roman indices at the beginning of the alphabet a,b,c... are O(4) indices. Isospin indices are denoted as s,s',s'',... etc, and are notated with a vector $\vec{\pi}$. Minkowski indices are $\mu,\nu,\rho,...$ etc, while spatial indices are i,j,k,... To lighten the notation, contraction of flavor indices are denoted by a dot, e.g. $H \cdot \phi = H_a \phi_a$ and $\mu \cdot n = \mu_{ab} \cdot n_{ab}$. More explicitly, the chiral condensate is $[\Sigma]_{\ell_2}^{\ell_1} = -\bar{q}_{R\ell_2} \, q_L^{\ell_1}(x)/F_0^2$, where $q^\ell = (u,d)$, and Σ transforms as $\Sigma \to g_L \Sigma g_R^{\dagger}$ under a chiral rotation.

and reproduces the critical behavior of the equation of state. In spite of its well known shortcomings, we will work in a mean field approximation. The mean field takes the form

$$\langle \phi_a \rangle = (\bar{\sigma}, 0) \,, \tag{8}$$

where $\bar{\sigma}$ is the real solution to

$$m_0^2(T)\,\bar{\sigma} + \lambda\,\bar{\sigma}^3 - H = 0. \tag{9}$$

It is straightforward to show that the solution to (9) takes the scaling form

$$\bar{\sigma} = \frac{\mathfrak{m}}{\sqrt{\lambda}} h^{1/3} f_G(z), \quad \text{with} \quad z = t h^{-2/3}, \quad (10)$$

where we have defined reduced field

$$h \equiv \frac{H\sqrt{\lambda}}{\mathbf{m}^3}.\tag{11}$$

z is the mean field scaling variable, and $f_G(z)$ is the (mean field) scaling function for the magnetic equation of state. As we will see in the next section, the pion screening mass on the critical line, z = 0, is given by³

$$m_c^2 = \mathfrak{m}^2 \, h^{2/3} \,, \tag{12}$$

and is a temperature independent constant which parametrizes h. It is convenient to express all lengths in terms of m_c . The scaling variable and equation of state take the form

$$\bar{\sigma} = \frac{m_c}{\sqrt{\lambda}} f_G(z), \qquad z = \frac{m_0^2(T)}{m_c^2} = \frac{\mathfrak{m}^2}{m_c^2} \frac{(T - T_c)}{T_c}.$$
 (13)

Parametrically, $\mathfrak{m}^2/m_c^2 = h^{-2/3}$ is a large parameter, and thus T must be close to T_c in order to have an order one scaling variable, $z \sim 1$.

Outside of the mean field approximation, the expectation value of the order parameter also takes the scaling form

$$\bar{\sigma} = B h^{1/\delta} f_G(z), \qquad z = t h^{-1/\Delta},$$

$$\tag{14}$$

with B a non-universal constant. δ and Δ are known critical exponents, and $f_G(z)$ is a known universal function [8–10]. Table I compares the mean field expectations for the critical exponents to the O(4) scaling theory, and Fig. 1(a) compares the mean field $f_G(z)$ to the scaling theory.

B. Static correlation functions in mean field

Given the mean value $\bar{\sigma}$, we can evaluate the action (3) to quadratic order

$$S_E = \beta \int d^3x \left[p_{\sigma}(T) + \frac{1}{2} \chi_0 \mu^2 - \frac{1}{2} \left(\partial_i \delta \sigma \, \partial^i \delta \sigma + m_{\sigma}^2 \delta \sigma^2 \right) - \frac{1}{2} \left(\partial_i \vec{\pi} \cdot \partial^i \vec{\pi} + m^2 \vec{\pi}^2 \right) \right], \quad (15)$$

³ Here and below the subscript c, such as m_c and $m_{\sigma c}$, indicates that the quantity is being evaluated on the critical line z=0. Later we will introduce v_c^2 and u_c^2 (in eqs. (24) and (73)).

Exponent or ratio	Mean field	O(4) scaling theory
β	1/2	0.38
δ	3	4.8
$\Delta = \beta \delta$	3/2	1.83
$ u_c = u/eta \delta$	1/3	0.40
$m_{\sigma c}^2/m_c^2$	3	4.0

TABLE I. A comparison of mean field theory and the O(4) scaling theory (see for example [16, 17] for current estimates of the O(4) exponents). m_c and $m_{\sigma c}$ are the pion and sigma screening masses on the critical line, z = 0, and this ratio was taken from [17].

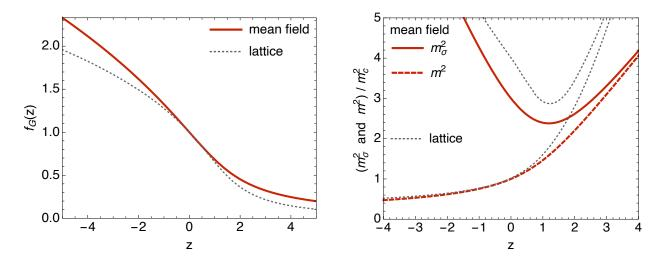


FIG. 1. (a) A comparison of the mean field magnetic EOS to numerical results from lattice methods taken from [8, 9]. (b) The sigma and pion screening masses (inverse correlation lengths), m_{σ} and m, compared to results from lattice methods. The lattice curves were obtained by digitizing the numerical data from Fig. 8 and Fig. 9 of [17], which was subsequently fit with a parametrized form.

where

$$p_{\sigma}(T) = p_0(T) - \left(\frac{1}{2}m_0^2(T)\bar{\sigma}^2(T) + \frac{\lambda}{4}\bar{\sigma}(T)^4 - H\bar{\sigma}(T)\right). \tag{16}$$

The sigma and pion screening masses are

$$m_{\sigma}^2 \equiv m_c^2 \left(z + 3 f_G^2(z) \right) \,, \tag{17a}$$

$$m^2 \equiv \frac{H}{\bar{\sigma}(T)} = \frac{m_c^2}{f_G(z)} \,. \tag{17b}$$

As in the previous section, the screening masses (or inverse correlation lengths) are also defined outside of mean field theory. These are expected to scale as

$$m_{\sigma} = \mathfrak{m}_L h^{\nu_c} g_L(z) , \qquad (18)$$

$$m = \mathfrak{m}_T h^{\nu_c} g_T(z) \,, \tag{19}$$

where \mathfrak{m}_L and \mathfrak{m}_T are non-universal constants, and $g_L(z)$ and $g_T(z)$ are universal scaling functions. As before, g_L and g_T are normalized to unity for z=0. The ratio between m_{σ}

and m is also universal, and can be parameterized by m_{σ}/m on the critical line, i.e. $m_{\sigma c}^2/m_c^2$. This universal ratio is compared to the mean field prediction of three in Table I. m(z) and $m_{\sigma}(z)$ are extracted from the numerical work of Ref. [17] and compared to mean field theory in Fig. 1(b).

The quadratic action predicts the equal time correlation functions

$$\frac{1}{V} \langle \delta \sigma(\mathbf{k}) \delta \sigma(-\mathbf{k}) \rangle = \frac{T}{k^2 + m_{\sigma}^2}, \qquad (20a)$$

$$\frac{1}{V} \langle \varphi_s(\mathbf{k}) \varphi_{s'}(-\mathbf{k}) \rangle = \frac{T}{\bar{\sigma}^2 (k^2 + m^2)} \delta_{ss'}. \tag{20b}$$

Finally, we can use the general theory of thermodynamics fluctuations to recognize that⁴

$$\frac{1}{V} \langle n_{ab}(\mathbf{k}) n_{cd}(-\mathbf{k}) \rangle = T \chi_0 \left(\delta_{ac} \delta_{bd} - \delta_{ad} \delta_{bc} \right). \tag{22}$$

Well below T_c , the pion mass is small and soft pions are long lived quasi-particles [3, 5, 18]. From this context we introduce a number of definitions following Son and Stephanov [18]. The phase of the condensate is

$$\varphi_s \equiv \frac{\pi_s}{\bar{\sigma}} \,, \tag{23}$$

while the associated the pion velocity squared is

$$v^2(T) \equiv \frac{\bar{\sigma}^2(T)}{\chi_0}.$$
 (24)

The pole mass is defined as $m_p^2 \equiv v^2 m^2$, and the soft pion dispersion curve takes the form

$$\omega_q^2 = v^2 q^2 + m_p^2, (25)$$

which is parameterized by two Euclidean quantities $v^2(T)$ and $m^2(T)$.

In the next section we will develop the hydrodynamic theory for the O(4) model. The real time correlation functions constructed from this theory will reproduce (20) and (22) after integrating over frequency.

III. HYDRODYNAMICS

Having discussed the thermodynamics, we are ready to derive the corresponding hydrodynamic theory. The resulting equations of motion are equivalent to those derived previously by Rajagopal and Wilczek using Poisson bracket methods [4]. Well below T_c , the equations of motion resemble a non-abelian superfluid theory and also have been analyzed [3, 15, 18, 19]. The methodology here follows closely our previous work [15].

$$e^{\beta \int d^3x \, \frac{1}{4}\chi_0 \mu^2} = \int [Dn] \exp\left(-\beta \int d^3x \left(\frac{1}{4\chi_0} n^2 - \frac{1}{2} n \cdot \mu\right)\right). \tag{21}$$

This integral implies eq. (22).

⁴ The easiest way to see this in the current framework is to recognize that the thermodynamic fluctuations in n_{ab} are Gaussian and summed over in the grand canonical ensemble. The factor $\frac{1}{4}\chi_0\mu^2$ reflects the integration over n with the Lagrange multiplier μ

A. Ideal hydrodynamics and the Josephson constraint

To derive the ideal hydrodynamic expressions we follow an expedient procedure procedure outlined in [20] and take as hydrodynamic action

$$S[g_{\mu\nu}, A_{\mu}, H] = \int d^4x \sqrt{-g} \, p_{\Sigma}(T, \mu, (\partial_{\perp}\phi)^2, \phi^2, H \cdot \phi) \,, \tag{26}$$

where the redefined pressure takes the same form as its Euclidean counterpart

$$p_{\Sigma}(T, \mu, (\partial_{\perp}\phi)^{2}, \phi^{2}, H \cdot \phi) \equiv p(T) + \frac{1}{4}\chi_{0} \mu \cdot \mu - \frac{1}{2}\Delta^{\mu\nu}D_{\mu}\phi \cdot D_{\nu}\phi - V(\Phi) + H \cdot \phi,$$
 (27)

but we have replaced the integration over thermal circle with an integration over time

$$\beta = \int_0^\beta d\tau \to \int dt \,. \tag{28}$$

We also have added external gauge and gravitational fields, $(A_{\mu})_{ab}$ and $g_{\mu\nu}$, for the purpose of deriving the stress tensor and currents, and ultimately these sources will be set to zero. In these expressions $T \equiv (-\beta^{\mu}g_{\mu\nu}\beta^{\mu})^{-1/2}$, and then we define $u^{\mu} \equiv T\beta^{\mu}$, and $\Delta^{\mu\nu} \equiv g^{\mu\nu} + u^{\mu}u^{\nu}$. The chemical potential can be written

$$\mu_{ab} = \left(u^{\rho}\tilde{\mu}_{\rho} + u^{\rho}A_{\rho}\right)_{ab} \,, \tag{29}$$

where $(\tilde{\mu}_{\rho})_{ab}$ is the contact chemical potential and is independent of A_{ρ} . The covariant derivative is

$$(D_{\mu}\phi)_{a} = \partial_{\mu}\phi_{a} - \frac{i}{2}(A_{\mu}\cdot\mathcal{J})_{ab}\phi_{b}, \qquad (30)$$

where \mathcal{J}_{cd} are the generators O(4) rotation group

$$(i\mathcal{J}_{cd})_{ab} = \delta_{ca}\delta_{db} - \delta_{cb}\delta_{da}. \tag{31}$$

Setting the external fields to zero for simplicity, the differential of pressure at fixed H follows from the form of p_{Σ}

$$dp_{\Sigma} = s_{\Sigma} dT + \frac{1}{2} n_{ab} d\mu_{ab} - \frac{1}{2} d(\partial_{\perp}^{\mu} \phi)^2 + \left(-\frac{\partial V}{\partial \phi_a} + H_a \right) d\phi_a, \qquad (32)$$

which defines the entropy density, $s_{\Sigma} \equiv \partial p_{\Sigma}/\partial T$, and the number densities, $n_{ab} \equiv 2 \partial p_{\Sigma}/\partial \mu_{ab}$, respectively⁵. Here and below $d \equiv u^{\mu}\partial_{\mu}$ and $\partial_{\perp}^{\mu} = \Delta^{\mu\nu}\partial_{\nu}$.

Varying the action with respect to the metric yields the conserved stress tensor $\partial_{\mu}T^{\mu\nu} = 0$. Recognizing that both the temperature and the chemical potential depend implicitly on the metric after they are written in terms of β^{μ} , the variation of the action gives

$$T^{\mu\nu} = \frac{2}{\sqrt{-g}} \frac{\delta S}{\delta g_{\mu\nu}} \bigg|_{g=A=0} = (\varepsilon_{\Sigma} + p_{\Sigma}) u^{\mu} u^{\nu} + p_{\Sigma} g^{\mu\nu} + \partial^{\mu} \phi \cdot \partial^{\nu} \phi - u^{\mu} u^{\nu} (u^{\sigma} \partial_{\sigma} \phi) \cdot (u^{\rho} \partial_{\rho} \phi), \tag{33}$$

⁵ More explicitly, $s_{\Sigma}(T) = s(T) - \frac{1}{2T_c} \mathfrak{m}^2 \Phi^2$. The factor of two in the definition of n_{ab} , leading to $n_{ab} = \chi_0 \mu_{ab}$, is a symmetry factor, i.e. $n_{ab} \equiv \partial p_{\Sigma}/\partial \mu_{ab} - \partial p_{\Sigma}/\partial \mu_{ba}$ with μ_{12} and μ_{21} treated as independent variables. Similar symmetry factors for symmetric and antisymmetric tensors are present in the definitions of $T^{\mu\nu}$ and J^{μ}_{ab} .

where in this expression the energy density has been defined through the Gibbs-Duhem relation

$$\varepsilon_{\Sigma} = -p_{\Sigma} + T s_{\Sigma} + \frac{1}{2} \mu_{ab} \cdot n_{ab} . \tag{34}$$

We can find the partial current conservation equation by requiring that the action in (26) be invariant under gauge transformations. We will limit the discussion to weak fields and switch off the gravitational field for this purpose. Under an infinitesimal O(4) rotation with parameters $\omega_{cd}(x)$, the gauge fields and magnetic field transform as

$$A_{\mu,cd} \to A_{\mu,cd} + \partial_{\mu}\omega_{cd}$$
, (35a)

$$\delta H_a \to H_a + \frac{i}{2} (\omega \cdot \mathcal{J})_{ab} H_b \,.$$
 (35b)

Then, requiring invariance of the action under the rotation,

$$\delta S = \int d^4 x \, \frac{\delta S}{\delta A_{\mu,ab}} \, \delta A_{\mu,ab} + \frac{\delta S}{\delta H_a} \delta H_a = 0, \tag{36}$$

and inserting the transformation rules (35), we find partial current conservation

$$\partial_{\mu}J_{cd}^{\mu} = \phi_c H_d - \phi_d H_c \,. \tag{37}$$

Here the currents are given by

$$J_{ab}^{\mu} \equiv 2 \frac{\delta S}{\delta A_{\mu,ab}} = \chi_0 \mu_{ab} u^{\mu} + (J_{\perp}^{\mu})_{ab} , \qquad (38)$$

where the first term is the normal component and the second term is the superfluid component, given by

$$(J_{\perp})_{ab}^{\mu} = \Delta^{\mu\nu} (\partial_{\nu} \phi_a \phi_b - \partial_{\nu} \phi_b \phi_a). \tag{39}$$

To complete the equations of motion of ideal hydrodynamics, we need to specify a relationship between the phase of the condensate and the chemical potential known as the Josephson constraint. The Josephson constraint is the requirement that the field ϕ_a is stationary under the evolution generated by the grand potential, $\Omega = H - \frac{1}{2}\mu_{bc}N_{bc}$, i.e. the stability of the thermal state. This reasoning leads to a requirement on the classical Poisson bracket between ϕ and Ω

$$\{\phi_a, \Omega\} = \{\phi_a, -u^{\mu}P_{\mu} - \frac{1}{2}\mu_{bc}N_{bc}\} = 0.$$
 (40)

Recalling that P_{μ} and N_{ab} generate translations and rotations respectively (which determines their Poisson brackets with ϕ), we find

$$u^{\mu}\partial_{\mu}\phi_{a} + \frac{1}{2}(\mu_{ab}\phi_{b} - \phi_{b}\mu_{ba}) = 0.$$
(41)

Alternatively, but ultimately equivalently, the Josephson constraint can be derived by requiring entropy conservation at ideal order [19]

$$\partial_{\mu}(s_{\Sigma}u^{\mu}) = 0. \tag{42}$$

Appendix A uses the conservation laws together with the Gibbs-Duhem relation (34) and the pressure differential (32) to show that entropy is only conserved if the Josephson constraint

is satisfied. When viscous corrections are included at subsequent orders in the gradient expansion, the Josephson constraint will need to be modified.

Finally, it is useful to express the Josephson constraint in terms of the amplitude, Φ , and SU(2) phase, U. Writing the chiral condensate as

$$\Sigma = \phi_a \tau_a = \Phi U \,, \tag{43}$$

the Josephson constraint can be written

$$u^{\mu}\partial_{\mu}\Phi = 0, \tag{44a}$$

$$iu^{\mu}\partial_{\mu}UU^{-1} = \mu_L - U\mu_R U^{\dagger}, \qquad (44b)$$

where $\mu_L = \frac{1}{2}\mu_{ab}\tau_{ab}$ and $\mu_R = \frac{1}{2}\mu_{ab}\bar{\tau}_{ab}$ are the left and right chemical potentials⁶. The last relation between the phase and the chemical potentials is familiar from non-abelian superfluids [3, 15]

B. Viscous corrections

So far we have considered only the ideal equations of motion. In the dissipative case the energy-momentum tensor, the charge current, and the Josephson constraint will acquire new terms that correspond to dissipation into the system. The energy-momentum tensor and the conserved currents are modified due to dissipative effects in the usual way:

$$T^{\mu\nu} = T^{\mu\nu}_{\text{ideal}} + \Pi^{\mu\nu},\tag{45}$$

$$J_{ab}^{\mu} = J_{ab,\text{ideal}}^{\mu} + q_{ab}^{\mu}. \tag{46}$$

We will work in the Landau frame, where the dissipative contributions to the stress tensor and the diffusion current are taken to be orthogonal to the four velocity u^{μ} , i.e.

$$\Pi^{\mu\nu}u_{\mu} = 0, \quad q^{\mu}_{ab}u_{\mu} = 0. \tag{47}$$

The stress tensor can be further decomposed into a symmetric-traceless and transverse part, $\pi^{\mu\nu}$, and a trace part, Π ,

$$\Pi^{\mu\nu} = \pi^{\mu\nu} + \Pi \Delta^{\mu\nu}. \tag{48}$$

In addition to the dissipative corrections to the energy-momentum tensor and the current, the evolution equation of the chiral condensate, ϕ_a , gets modified by dissipative effects. Therefore it is useful to define

$$u^{\mu}\partial_{\mu}\phi_{a} + \mu_{ab}\phi_{b} = \Xi_{a},\tag{49}$$

where Ξ_a is a Lorentz scalar that encodes the dissipative contribution to the scalar field equation of motion.

Using the conservation of the energy-momentum tensor and the partial conservation of the charge, the Gibbs-Duhem relation in (34), and the pressure differential in (32) we can derive the entropy production as

$$\partial_{\mu}(s_{\Sigma}u^{\mu} - \frac{\mu_{ab}}{2T}q_{ab}^{\mu}) = \frac{\Xi_{a}}{T}\Theta_{a} - \partial_{\mu}\left(\frac{u_{\nu}}{T}\right)\Pi^{\mu\nu} - \partial_{\mu}\left(\frac{\mu_{ab}}{2T}\right)q_{ab}^{\mu}.$$
 (50)

⁶ The Clifford algebra of O(4) is generated by $\tau_a = (\mathbb{I}, -i\vec{\lambda})$ and $\bar{\tau}_a = (\mathbb{I}, i\vec{\lambda})$. The generators of the (1/2, 0) and (0, 1/2) representations of O(4) are $\tau_{ab} = -i[\tau_a, \bar{\tau}_b]/4$ and $\bar{\tau}_{ab} = -i[\bar{\tau}_a, \tau_b]/4$, respectively.

where we have defined the scalar quantity

$$\Theta_a = \partial_\perp^2 \phi_a - \frac{\partial V}{\partial \phi_a} + H_a, \tag{51}$$

with $\partial_{\perp}^2 \phi_a \equiv \partial_{\mu} \partial_{\perp}^{\mu} \phi_a$.

Up to now we have not specified an expansion scheme; the equations are just a consequence of the definition of entropy, the conservation of energy and momentum, and the partial conservation charge. The positivity of entropy production in the tensor sector can be enforced with

$$\pi^{\mu\nu} = -\eta_{\Sigma}\sigma^{\mu\nu}, \quad \text{with} \quad \eta_{\Sigma} > 0,$$
 (52)

where η_{Σ} is the shear viscosity of the O(4) theory. In the vector sector we have

$$q_{ab}^{\mu} = -T\sigma_{\Sigma}\partial^{\mu}\left(\frac{\mu_{ab}}{T}\right), \quad \text{with} \quad \sigma_{\Sigma} \ge 0,$$
 (53)

where σ_{Σ} is the O(4) conductivity.

The scalar sector requires a bit more care as there are two Lorentz scalars, $\Xi_a\Theta_a$ and $\Pi \partial_\mu u^\mu$. Generally we have as the constitutive relations for Π and Ξ_a

$$\Pi = -\zeta_{\Sigma} \,\partial_{\mu} u^{\mu} - \zeta_{\Sigma}^{(1)} \,\phi_a \Theta_a, \tag{54}$$

$$\Xi_a = \zeta_{\Sigma}^{(1)} \,\phi_a \partial_{\mu} u^{\mu} + \Gamma \,\Theta_a,\tag{55}$$

where ζ_{Σ} is the bulk viscosity, $\zeta_{\Sigma}^{(1)}$ and Γ are the transport coefficients regulating the dissipative effects of the scalar field dynamics. The positivity of the associated quadratic form is enforced if

$$\zeta_{\Sigma} \ge 0, \quad \Gamma \ge 0, \quad \text{and} \quad \zeta_{\Sigma} \Gamma - (\zeta_{\Sigma}^{(1)})^2 \phi^2 \ge 0.$$
(56)

Having specified the dissipative fluxes, it is possible to write down the energy-momentum tensor, the current, and the scalar field equation, including the first gradient corrections. The scalar field obeys a relaxation-type equation where the ideal part is the Josephson constraint

$$u^{\mu}\partial_{\mu}\phi_{a} + \mu_{ab}\phi_{a} = \Gamma \left[\partial_{\perp}^{2}\phi_{a} - \frac{\partial V}{\partial\phi_{a}} + H_{a} \right] + \zeta_{\Sigma}^{(1)}\phi_{a}\,\partial_{\mu}u^{\mu}. \tag{57}$$

The energy momentum tensor now includes dissipative contributions due to chiral condensate

$$\Pi^{\mu\nu} = -\eta_{\Sigma}\sigma^{\mu\nu} - \Delta^{\mu\nu} \left[\zeta_{\Sigma}\partial_{\mu}u^{\mu} - \zeta_{\Sigma}^{(1)}\phi_{\alpha} \left(\partial_{\perp}^{2}\phi_{a} - \frac{\partial V}{\partial\phi_{a}} + H_{a} \right) \right]. \tag{58}$$

Finally the current has the form

$$(J^{\mu})_{ab} = n_{ab}u^{\mu} + (J^{\mu}_{\perp})_{ab} - T\sigma_{\Sigma} \Delta^{\mu\nu} \partial_{\nu} \left(\frac{\mu_{ab}}{T}\right), \qquad (59)$$

and is partially conserved as in (37). The coefficient $\zeta_{\Sigma}^{(1)}$ is an independent transport coefficient that couple the expansion rate $\partial_{\mu}u^{\mu}$ to the Josephson constraint and vice versa. Near the phase transition ϕ_{α} is approximately zero, which means this term is subdominant and can be neglected.

Let us compare these equations to a number of results in the literature. The equations are equivalent to those of Rajagopal and Wilczek written down almost thirty years ago [4]; our notation for σ_{Σ} and Γ follows theirs. The current reformulation is covariant and includes the coupling to the background flow. In the low temperature limit the equations match those of our previous paper [15] (which includes a discussion of earlier work [3, 18]), provided one identifies some of the coefficients⁷.

C. Linear response

Knowing the equations of motion we can determine the hydrodynamic predictions for the retarded Green functions of the system. In the axial channel we can consider the coupled equations of motion for φ_s and the axial chemical potential μ_{0s} , when ϕ_a is linearized around equilibrium

$$\phi_a = (\bar{\sigma}, -\bar{\sigma}\varphi_s). \tag{60}$$

To find the response function for $(\omega_k \varphi_s, \mu_{0s})$, we introduce a pseudoscalar source $H_a = (H, \delta H_s(x))$ and a gauge field $(A_0(x))_{0s}$ which are conjugate to $-\sigma \varphi_s$ and $\chi_0 \mu_{0s}$ respectively. Due to the O(4) symmetry, the external gauge field can appear in the time derivative of φ_s and spatial gradient of the chemical potential

$$\partial_t \phi_s \to D_t \phi_s = \partial_t \phi_s - (A_0)_{s0} \bar{\sigma},$$
 (61a)

$$\partial_i \mu_{0s} \to \partial_i \mu_{0s} - (E_i)_{0s},$$
 (61b)

where $(E_i)_{0s} = (\partial_i A_0)_{0s}$. Applying these transformations and Fourier transforming leads us to the linearized equations in matrix form

$$\begin{pmatrix} -i\omega + \Gamma(k^2 + m^2) & \omega_k \\ -\omega_k & -i\omega + Dk^2 \end{pmatrix} \begin{pmatrix} \omega_k \varphi_s \\ \mu_{0s} \end{pmatrix} = \frac{1}{\chi_0} \begin{pmatrix} \Gamma(k^2 + m^2) & \omega_k \\ -\omega_k & Dk^2 \end{pmatrix} \begin{pmatrix} -\bar{\sigma}\delta H_s/\omega_k \\ \chi_0(A_0)_{0s} \end{pmatrix}, \quad (62)$$

where we have defined the diffusion coefficient $D = \sigma_{\Sigma}/\chi_0$ of the O(4) symmetric theory. The linearized equations can be solved to find the retarded propagator

$$\begin{pmatrix}
\omega_k \varphi_s \\
\mu_{0s}
\end{pmatrix} = \frac{1}{\chi_0} \frac{1}{(-\omega^2 + \omega_k^2 + g_1 g_2) - i\omega \Gamma_k} \times \begin{pmatrix}
g_1(g_2 - i\omega) + \omega_k^2 & -i\omega\omega_k \\
i\omega\omega_k & g_2(g_1 - i\omega) + \omega_k^2
\end{pmatrix} \begin{pmatrix}
-\bar{\sigma}\delta H_s/\omega_k \\
\chi_0(A_0)_{0s}
\end{pmatrix}, (63)$$

where, for compactness, we define the following shorthand for the dissipative rates:

$$g_1 \equiv \Gamma(k^2 + m^2) \,, \tag{64a}$$

$$g_2 \equiv Dk^2 \,, \tag{64b}$$

$$\Gamma_k \equiv \Gamma(k^2 + m^2) + Dk^2 = g_1 + g_2.$$
 (64c)

 Γ_k determines the damping rate of soft pions in the broken phase [18].

⁷ Specifically, we have $\Gamma \to D_m$ and $\Gamma + D \to D_A$ where $D = \sigma_{\Sigma}/\chi$.

To compute the hydrodynamic loops in the next section, it will be necessary to use the symmetrized propagator

$$[G_{\text{sym}}(\omega)] = \frac{T}{\omega} \frac{[G_R(\omega)] - [G_A(\omega)]}{i} \equiv \frac{T}{\omega} [\rho(\omega, k)], \tag{65}$$

where the advanced propagator is

$$[G_A(\omega)] = [G_R(\omega)]^{\dagger}, \tag{66}$$

and ρ notates the spectral density. Thus, the symmetrized propagator is

$$[G_{\text{sym}}(\omega)] = \frac{2T}{\chi_0} \frac{1}{(-\omega^2 + \omega_k^2 + g_1 g_2)^2 + (\omega \Gamma_k)^2} \begin{pmatrix} g_1(\omega^2 + g_2^2) + g_2 \omega_k^2 & -i\omega_k \omega \Gamma_k \\ i\omega_k \omega \Gamma_k & g_2(\omega^2 + g_1^2) + g_1 \omega_k^2 \end{pmatrix}.$$
(67)

In Fig. 2 we exhibit the spectral density for several values of the scaling variable z and a specific choice of parameters discussed below. It is instructive to analyze the spectral density in the pion-axial charge channel in two different limits, the broken phase, $z \to -\infty$, and the symmetric phase, $z \to \infty$.

In the broken phase $z \to -\infty$, the field expectation value $\bar{\sigma}$ is large and $\omega_k \gg g_{1,2}$. In this limit the spectral density approaches a Breit-Wigner form with the peaks given by the quasi-particle dispersion relation $\omega = \pm \omega_k$ and a width given by Γ_k [18]. Then the denominator in the spectral density can be approximated as

$$\frac{\Gamma_k}{(-\omega^2 + \omega_k^2 + g_1 g_2)^2 + (\omega \Gamma_k)^2} \sim \frac{1}{4\omega_k^2} \left[\rho(\omega, \omega_k) + \rho(\omega, -\omega_k) \right], \tag{68}$$

where $\rho(\omega, \omega_k)$ notates the Breit-Wigner form

$$\rho(\omega, \omega_k) = \frac{\Gamma_k}{(-\omega + \omega_k)^2 + (\Gamma_k/2)^2}.$$
(69)

In this limit, we can simplify the expression of the spectral density, leading to

$$[\rho(\omega)] = \frac{\omega}{2\chi_0} \left[\rho(\omega, \omega_k) + \rho(\omega, -\omega_k) \right] \begin{pmatrix} 1 & -i \\ i & 1 \end{pmatrix} + \mathcal{O} \left(\frac{\Gamma_k}{\omega_k} \right). \tag{70}$$

Thus, there is a relation between the spectral density of pions and the axial charge⁸

$$\rho_{AA}(\omega, k) = i\chi_0 \omega_k \, \rho_{\varphi A}(\omega, k) = (\chi_0 \omega_k)^2 \, \rho_{\varphi \varphi} \,, \tag{71}$$

which is a manifestation of the PCAC relations. These relations are the direct consequences of the Josephson equation, $-\partial_t \varphi = n_A/\chi_0$. Indeed, due to the ideal equation of motion for the field φ_s , we have

$$\rho_{AA}(\omega, k) = -\chi_0 \,\rho_{\partial_t \varphi A}(\omega, k) = \chi_0^2 \,\rho_{\partial_t \varphi \partial_t \varphi}(\omega, k) \,, \tag{72}$$

⁸ The response function in (63) gives the retarded function and spectral density of the chemical potential $\rho_{\mu_A\mu_A}$. Since $n_A = \chi_0\mu_A$, the density-density spectral function can be obtained including the appropriate power of χ_0 , e.g. $\rho_{AA} = \chi_0^2 \rho_{\mu_A\mu_A}$.

which highlights that the axial charge and the time derivative of the pion field are two interchangeable concepts.

As the temperature increases, the real and imaginary parts of the propagator become of the same order of magnitude $\omega_k \sim g_1 g_2$, and the parameter that governs their relative importance can be taken as

$$u^{2} = \frac{\omega_{k}^{2}}{q_{1}q_{2}}\Big|_{k=m} = \frac{v^{2}}{\Gamma Dm^{2}}.$$
 (73)

At the phase transition, z = 0, where $m = m_c$ and $v = v_c$ it is natural to assume that the real and imaginary part are the same order of magnitude [18], and therefore here we will consider the case where

$$u_c^2 = \frac{v_c^2}{\Gamma D m_c^2} = 1. (74)$$

The propagator also depends on a another dimensionless parameter

$$r^2 = \frac{\Gamma}{\Gamma + D},\tag{75}$$

which expresses the relative strengths of the axial diffusion and the order parameter relaxation. Calculations from chiral perturbation theory found the value $r^2 = 3/4$ [21], and we will adopt this number as an estimate for this order one constant.

In the symmetric phase $z \to \infty$, the field expectation value is very small $\bar{\sigma} \sim 0$ and $v^2 \sim 0$. Thus, the spectral density matrix becomes diagonal

$$[\rho(\omega)]_{z\to\infty} = \frac{2\omega}{\chi_0} \frac{1}{(\omega^2 + g_2^2)(\omega^2 + g_1^2)} \begin{pmatrix} g_1(\omega^2 + g_2^2) & 0\\ 0 & g_2(\omega^2 + g_1^2) \end{pmatrix}, \tag{76}$$

and the pion and axial charge are completely decoupled. The pion field simply relaxes to zero and the axial charge is purely diffusive. The spectral density of axial charge is therefore

$$\rho_{AA}(\omega, k) = \frac{2\omega\chi_0 Dk^2}{(\omega^2 + (Dk^2)^2)},\tag{77}$$

while in the pion channel we have

$$\bar{\sigma}^2 \rho_{\varphi\varphi}(\omega, k) = \frac{2\omega\Gamma}{\omega^2 + \Gamma^2(k^2 + m^2)^2},\tag{78}$$

which exhibits a simple relaxation pole with relaxation rate $\Gamma(k^2 + m^2)$. In the symmetric phase the axial charge and the pions⁹ are completely disentangled, and their dissipative dynamics is controlled by two distinct transport coefficients.

Moving to the σ contribution, we see that the linearized equation of motion is

$$\partial_t \delta \sigma = \Gamma(\nabla^2 - m_\sigma^2) \, \delta \sigma + \Gamma \delta H \,, \tag{79}$$

where we have added an external source to the scalar field, $H \to H + \delta H$. Solving in Fourier space, we see that the retarded Green's function is

$$G_R^{\sigma\sigma}(\omega, k) = \frac{\Gamma}{-i\omega + \Gamma(k^2 + m_{\sigma}^2)},$$
(80)

⁹ In the symmetric phase there are no Goldstone bosons, the "pions" are the pseudo-scalar fluctuations of the chiral condensate and have a very large mass.

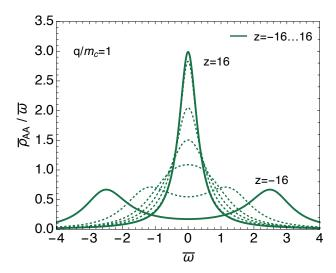


FIG. 2. The spectral density $\rho_{AA}(\omega,q)$ for the axial charge density-density correlator with the scaling variable $z\equiv th^{-2/3}$ taking values z=-16,-4,-1,0,1,4,16. For large positive z the distribution asymptotes to the simple diffusive pole, $\rho_{AA}/\omega \propto Dk^2/(\omega^2+(Dk^2)^2)$, reflecting the diffusion of quarks. For large negative z the pair of peaks reflects the propagating pions. We have rescaled the axes, defining $\bar{\omega} \equiv \omega/\Gamma m_c^2$ and $\bar{\rho}_{AA}(\omega) = \rho_{AA}(\omega,q)/2\chi_0$, and chosen $q/m_c=1$ for illustration. For definiteness, we have set $D/\Gamma=1/3$, and $v_c^2/\Gamma Dm_c^2=1$, and the motivation for these constants is given in the text surrounding eq. (73).

and the symmetrized propagator is

$$G_{\text{sym}}^{\sigma\sigma} = \frac{2T\Gamma}{\omega^2 + \Gamma^2(k^2 + m_{\sigma}^2)^2}.$$
 (81)

In the symmetric case $(z \to \infty)$ the propagator of $\delta \sigma$ and φ become degenerate and O(4) symmetric

$$\rho_{\sigma\sigma}(\omega, k) = \bar{\sigma}^2 \rho_{\varphi\varphi}(\omega, k), \tag{82}$$

with $m^2 = m_{\sigma}^2$.

IV. TRANSPORT COEFFICIENTS

In this section we will use the response functions calculated in the previous section to determine the current-current and stress-stress correlation functions. This will determine the critical behavior of the transport coefficients, which is analyzed and estimated in Sect. IV B.

A. Hydrodynamic loops

In the critical hydrodynamic theory we outlined in Sect. III, we have integrated out modes of order $k \sim T$. These modes are incorporated into the transport coefficients such as η_{Σ} and its associated noise, $\xi_{\eta_{\Sigma}}^{\mu\nu}$. Modes of order $k \sim m_{\sigma}$ are explicitly propagated in the theory, and the critical hydrodynamic theory is defined with a cutoff Λ_T

$$k \sim m_{\sigma} \ll \Lambda_T \ll T.$$
 (83)

In normal hydrodynamics, modes with $k \sim m_{\sigma}$ are integrated out and incorporated into the transport coefficients of the normal theory, such as η and its noise. The only modes which are explicitly propagated are the conserved charges, and the theory is defined with a cutoff Λ_{σ}

$$k \ll \Lambda_{\sigma} \ll m_{\sigma}$$
 (84)

The two transport coefficients η_{Σ} and η may be related by integrating out modes between $k \in [\Lambda_{\sigma}, \Lambda_T]$.

The xy components of the stress tensor in the critical hydrodynamic theory is

$$T^{xy} = \partial^x \delta\sigma \,\partial^y \delta\sigma + \bar{\sigma}^2 \partial^x \varphi_s \partial^y \varphi_s + \xi_{nn}^{xy}, \tag{85}$$

where the noise satisfies

$$\left\langle \xi_{\eta_{\Sigma}}^{xy}(x_1)\xi_{\eta_{\Sigma}}^{xy}(x_2)\right\rangle = 2T\eta_{\Sigma}\delta^4(x_1 - x_2). \tag{86}$$

It is understood that the noise in the critical hydrodynamic theory is only local on scales with $k \ll \Lambda_T$, i.e. the δ -function in (86) should be cutoff at the scale Λ_T and associated with a scale-dependent parameter, $\eta_{\Sigma}(\Lambda_T)$. The stress tensor in the normal hydrodynamic theory is simply the noise (in the absence of external flow)

$$T_{\text{hydro}}^{xy} = \xi_{\eta}^{xy}(x), \qquad (87)$$

and satisfies

$$\left\langle \xi_{\eta}^{xy}(x_1)\xi_{\eta}^{xy}(x_2)\right\rangle = 2T\eta\delta^4(x_1 - x_2).$$
 (88)

Matching the two effective theories yields Kubo formulas, which require that the integrated variances of the fluctuations are equal in the two theories [22]:

$$2T\eta = \int d^4x \left\langle T_{\text{hydro}}^{xy}(t, \boldsymbol{x}) T_{\text{hydro}}^{xy}(0, \boldsymbol{0}) \right\rangle = \int d^4x \left\langle T^{xy}(t, \boldsymbol{x}) T^{xy}(0, \boldsymbol{0}) \right\rangle. \tag{89}$$

Incorporating the fluctuations of σ and φ at one loop, this evaluates to¹⁰

$$2T\eta = 2T\eta_{\Sigma}(\Lambda_T) + 2\int^{\Lambda_T} \frac{d^3k}{(2\pi)^3} \frac{d\omega}{2\pi} \left[(k^x k^y G_{\text{sym}}^{\sigma\sigma})^2 + d_A \frac{\bar{\sigma}^4}{\omega_k^4} (k^x k^y G_{\text{sym}}^{\varphi\varphi})^2 \right], \tag{90}$$

where we have anticipated a divergence which is regulated at the scale Λ_T , as is appropriate for the critical hydrodynamic theory.

The other transport coefficients of interest here are expressed similarly as

$$2T\sigma_I = \int d^4x \frac{1}{d_A} \left\langle \frac{1}{2} \{ J_{V,s}^x(t, \boldsymbol{x}), J_{V,s}^x(0, \boldsymbol{0}) \} \right\rangle, \tag{91}$$

$$2T\zeta = \int d^4x \left\langle \frac{1}{2} \left\{ \mathcal{O}_{\text{bulk}}(t, \boldsymbol{x}), \mathcal{O}_{\text{bulk}}(0, \boldsymbol{0}) \right\} \right\rangle. \tag{92}$$

where $\mathcal{O}_{\text{bulk}} = \frac{1}{3}T_i^i + c_s^2 T_0^0$. The bulk viscosity is significantly more complicated, and quite susceptible to physics which goes beyond the mean field approach adopted here. Therefore

¹⁰ Here and below $d_A=3$ and $T_A=2$ denote the dimension and trace of the adjoint representation of the unbroken SU(2) iso-vector subgroup. The "extra" factor of $1/\omega_k^4$ multiplying $G_{\text{sym}}^{\varphi\varphi}$ is because of the way $G_{\text{sym}}^{\varphi\varphi}$ was defined in (67) as the symmetric correlator of $\omega_k\varphi$.

we will evaluate the bulk viscosity only in the high temperature symmetric regime. The relevant operators appearing in the conductivity computation and the bulk viscosity are

$$J_{V,s}^x = \bar{\sigma}^2 \epsilon_{ss's''} \varphi_{s'} \partial^x \varphi_{s''}, \tag{93}$$

$$O_{\text{bulk},\infty} = \frac{1}{2} c_s^2 \mathfrak{m}^2 (\delta \sigma^2 + \pi^2). \tag{94}$$

Here and below we use the ∞ subscript to indicate that we have made approximations of O_{bulk} appropriate only in the symmetric phase where z is large. We have also recognized that near T_c the terms stemming from $c_s^2 T_0^0$ are parametrically large compared to T_i^i . Evaluating the relevant Feynman diagrams leads to

$$2T\sigma_I = 2T\sigma_{\Sigma} + 2T_A \bar{\sigma}^4 \int \frac{d^3k}{(2\pi)^3} \frac{d\omega}{2\pi} \frac{1}{\omega_k^4} (k^x G_{\text{sym}}^{\varphi\varphi})^2, \qquad (95)$$

$$2T\zeta_{\infty} \approx 2T\zeta_{\Sigma} + 2\left(\frac{1}{2}c_s^2\mathfrak{m}^2\right)^2 \int \frac{d^3k}{(2\pi)^3} \frac{d\omega}{2\pi} \left[(G_{\text{sym}}^{\sigma\sigma})^2 + d_A(G_{\text{sym}}^{\pi\pi})^2 \right]. \tag{96}$$

The propagators in these expressions can be read from (67) and (81). The σ and π propagators at large z which are used in (96) are the same and are given in (81). To make the results of the above integrations more explicit we recall the dimensionless variables of Sect. III C

$$r^2 = \frac{\Gamma}{\Gamma + D}$$
, and $u^2 = \frac{v^2}{\Gamma D m^2}$,

and introduce the symmetric, dimensionless function $f_n(r, u) = f_n(u, r)$, defined by

$$f_n(r,u) = \frac{16}{15\pi} \int_0^\infty \frac{dk}{m} \frac{k^{2n}}{(k^2 + m^2)^3} \frac{m^{8-2n}k^2}{(k^2 + r^2m^2)(k^2 + u^2m^2)}.$$
 (97)

For the transport coefficients in question, we will need only the following explicit expressions

$$f_3(r,u) = \frac{1}{15(r^2 - u^2)} \left[\frac{r^2(8r^2 + 9r + 3)}{(r+1)^3} - \frac{u^2(8u^2 + 9u + 3)}{(u+1)^3} \right], \tag{98}$$

$$f_2(u,r) = \frac{1}{15(r^2 - u^2)} \left[\frac{r^2(3r+1)}{(r+1)^3} - \frac{u^2(3u+1)}{(u+1)^3} \right].$$
 (99)

More details can be found in Appendix B. Then the conductivity, shear viscosity, and asymptotic bulk viscosity are given by

$$\sigma_I(z) = \sigma_{\Sigma} + \frac{TT_A}{32\pi m\Gamma} \left(1 - 5u^2(1 - r^2)f_2(r, u)\right),$$
(100a)

$$\eta(z) = \eta_{\Sigma} - \frac{T}{32\pi\Gamma} (m_{\sigma} + md_A + md_A u^2 (1 - r^2) f_3(r, u)), \tag{100b}$$

$$\zeta_{\infty}(z) = \zeta_{\Sigma} + \frac{T}{8\pi\Gamma m_{\sigma}^3} \left(\frac{1}{2}c_s^2 \mathfrak{m}^2\right)^2. \tag{100c}$$

In these expressions the shear viscosity has been renormalized

$$\eta_{\Sigma} = \eta_{\Sigma}(\Lambda) + \delta_{aa} \frac{T\Lambda}{30\pi^2 \Gamma},$$
(101a)

and the parameters m(z), $m_{\sigma}(z)$, and $u^{2}(z)$, depend on the scaling variable z.

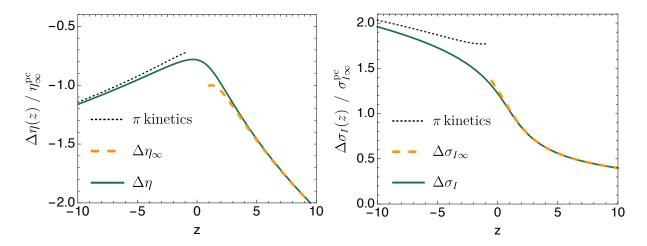


FIG. 3. The critical contribution to the hydrodynamic transport coefficients, $\Delta \eta$ and $\Delta \sigma_I$, as a function of the scaling variable $z = th^{-2/3}$. The asymptotic forms at large z and small z, e.g. $\Delta \eta_{\infty}(z)$ and "pion kinetics" respectively, are discussed in text surrounding eq. (103). For the viscosity we have normalized the curve by a positive constant, $\eta_{\infty}^{\rm pc} \equiv |\Delta \eta_{\infty}(z_{\rm pc})|$, so that at the pseudo-critical point, $z_{\rm pc} = 1.19$, the orange dashed asymptotic curve passes through minus one. We have defined $\sigma_{I\infty}^{\rm pc}$ with an analogous notation. The absolute magnitudes of these normalization constants are discussed in the text surrounding eq. (109). The curves depend weakly on two order one parameters, which we take to be r^2 and u_c^2 (see Fig. 2).

B. Discussion

To gain an appreciation for the results of the previous section, in Fig. 3 we plot the critical contribution to the transport coefficients $\Delta \eta$ and $\Delta \sigma$ as a function of the scaling variable, z. The normalization of the curves and the asymptotics at large and small z will be discussed shortly. We emphasize that Fig. 3 contains just the contribution from critical modes, e.g. the full shear viscosity takes the form

$$\eta(z) = \eta_{\Sigma} + \Delta \eta(z) \,, \tag{102}$$

where η_{Σ} is a z independent constant (the regular contribution to the shear viscosity).

At large positive z the propagators for the σ and π fields become degenerate and take a simple form (see Sect. III C). This greatly simplifies the computation of the hydrodynamic loop, leading to some simple forms for the critical transport corrections. Expanding our results in (100) for large z, or $u \to 0$, we find

$$\Delta \sigma_{\infty}(z) \equiv \frac{T}{16\pi m\Gamma},\tag{103a}$$

$$\Delta \eta_{\infty}(z) \equiv -\frac{T m_{\sigma}}{8\pi \Gamma},\tag{103b}$$

$$\Delta \zeta_{\infty}(z) \equiv \frac{T}{8\pi \Gamma m_{\sigma}^{3}} \left(\frac{1}{2}c_{s}^{2}\mathfrak{m}^{2}\right)^{2}. \tag{103c}$$

These large z asymptotics are presented as the (orange) dashed curves in Fig. 3. In these expressions T, \mathfrak{m}^2 , c_s , and Γ are constants near T_c , while the remaining functions, m(z),

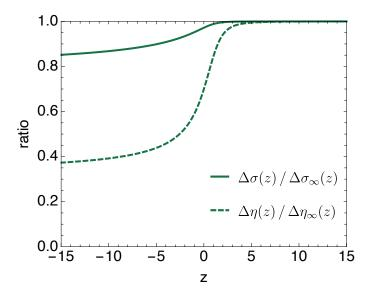


FIG. 4. Ratio of the singular part of the transport coefficients to the asymptotic formulas (103) over the full range in z.

 $m_{\sigma}(z)$, are scaling functions which are determined by the equilibrium magnetic equation of state. Outside of the mean field approximation used here, Γ is not a constant, but is expected to grow (fairly weakly) near the critical point as $\Gamma \sim m_{\sigma}^{d/2-2} \sim m_{\sigma}^{-1/2}$ [4, 18]. Treating Γ and D as constants is known in the literature as the van Hove approximation [11].

The asymptotic form of the transport coefficients sets the overall scale for our results. Thus in Fig. 3 we have divided each transport coefficient by a z-independent constant, the magnitude of the asymptotic result at the pseudo-critical point

$$\sigma_{\infty}^{\rm pc} \equiv \Delta \sigma_{\infty}(z_{\rm pc}) \,,$$
 (104a)

$$\eta_{\infty}^{\text{pc}} \equiv |\Delta \eta_{\infty}(z_{\text{pc}})|, \qquad (104b)$$

$$\zeta_{\infty}^{\text{pc}} \equiv \Delta \zeta_{\infty}(z_{\text{pc}})|. \qquad (104c)$$

$$\zeta_{\infty}^{\rm pc} \equiv \Delta \zeta_{\infty}(z_{\rm pc})|$$
 (104c)

Estimates for these scale coefficients in absolute units are given below. We also find that the simple asymptotic forms in (103) provide a useful order of magnitude estimate over the whole range in z, and in Fig. 4 we present the ratio between the full result and these forms. We expect that our asymptotic expression for the critical bulk viscosity in (103c) can provide a similarly good estimate over the whole range in z.

For large negative z, the σ is significantly heavier than the pions, $m_{\sigma} \gg m$. We can integrate out the heavy sigma modes and pions with $p \sim m_{\sigma}$, leaving a local effective theory for soft pions with $p \sim m$. A hydrodynamic theory can be worked out for these soft pion modes coupled to the background stress [15]. The (stochastic) hydrodynamic equations for the soft pions are equivalent to a Boltzmann equation in a "fluid metric", which describes how the soft pions propagate in the background fluid [15]. The collision terms of the kinetic equation are determined by the transport coefficients of the hydrodynamic theory. The computation of σ , η and ζ at large negative z could thus be done in two steps: first one would match the hydrodynamic equations at the critical point given in Sect. III to the softpion hydro-kinetic theory, and then one would use the soft-pion kinetic theory to determine the transport coefficients as a function of the temperature. For large negative z, the results predicted by the (matched) pion hydro-kinetic theory are shown by the black dotted curves in Fig. 3. The pion kinetic theory gives a reasonable description of the results of the full theory up to its boundary of applicability, $z \sim 0$. We will use the pion kinetic theory to estimate soft pion yields in Sect. V. Further details about the pion kinetic theory are given in Appendix C.

Now we will make several estimates for the absolute scales of the critical contribution to the transport coefficients, i.e. we wish to estimate $\eta_{\infty}^{\rm pc}$, $\zeta_{\infty}^{\rm pc}$, and $\sigma_{I_{\infty}}^{\rm pc}$ defined in (104). These formulas have a number of physical quantities that need to be estimated, which we will do in the next paragraphs.

First, we consider the thermodynamic quantities, which are precisely determined by lattice measurements. To present each transport coefficient, we will first divide by the corresponding susceptibilities: sT in the shear and bulk cases (the momentum susceptibility), and $T\chi_Q$ for the conductivity (the charge susceptibility). The pseudo-critical point is at $T_{\rm pc} \simeq 155\,{\rm MeV}$ [23]. From lattice measurements of QCD thermodynamics at T=155 we have [24–27]:

$$sT^{-3} = 5.4, \qquad \chi_Q T^{-2} = 0.4.$$
 (105)

We will also need to estimate the screening masses, m_{σ} and m, at these temperatures. At a temperature of $T_{\rm pc} = 155$, we take from Table X of Ref. [28]

$$m_{\sigma}(T_{\rm pc}) = 0.271 \,\text{GeV}, \quad \text{and} \quad m(T_{\rm pc}) = 0.198 \,\text{GeV}.$$
 (106)

The mean field predictions for m_{σ} and m are described in Sect. II; the one free mass parameter is adjusted so that the pion screening mass at the mean field pseudo-critical point at $z_{\rm pc}=1.19$ matches the lattice. The corresponding mean field σ mass at $z_{\rm pc}=1.19$ is $m_{\sigma}=0.24\,{\rm GeV}$, which is slightly lower than the lattice results. To summarize, in our estimates below we take

$$m_{\sigma}/T = 1.56$$
, and $m/T = 1.28$. (107)

Finally, in order to evaluate the bulk viscosity we need to estimate \mathfrak{m}^2 . In mean field theory we have¹¹

$$\frac{\mathfrak{m}^2}{T^2} = \frac{m_\sigma^2}{T^2} \left(-\frac{d\log\bar{\sigma}}{d\log T} \right) = \frac{m_\sigma^2}{T^2} \left(\frac{T_c}{T - T_c} \right) \left(-\frac{d\log f_G}{d\log z} \right) \simeq 7.0. \tag{108}$$

In making this estimate we have taken $T \simeq 155 \,\mathrm{MeV}$ and $T_c \simeq 132 \,\mathrm{MeV}$ [6, 7], and used the mean field equation of state. In absolute units $\mathfrak{m} \simeq 0.410 \,\mathrm{GeV}$, which seems somewhat too low for a cutoff scale. Indeed O(4) fits to lattice data suggest a somewhat higher value [7].

The real time quantities in the transport coefficients are comparatively poorly determined. The two real time parameters are the order parameter relaxation coefficient Γ and the diffusion coefficient D, which set the critical relaxation rates, $\Gamma m_{\sigma}^2 \sim D m_{\sigma}^2$. D is regular near T_c and determines the charge diffusion coefficient well above T_c . We will therefore adopt the strong coupling estimate, $D = 1/2\pi T$ [2, 29, 30], and we take $r^2 = \Gamma/(\Gamma + D) = 3/4$ and $v_c^2/\Gamma D m_c^2 = 1$ as in Fig. 2 (see Sect. III C for further discussion).

¹¹ All of these relations follow with minor algebra from (9) and (17).

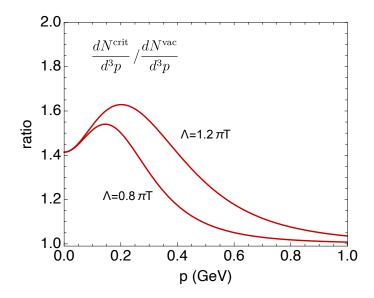


FIG. 5. The yields for soft pions due to a critical modification of the dispersion curve, relative to an expectation based on the vacuum dispersion curve (see eq. (121)). The results are shown for two different values of the cutoff Λ .

With these preliminaries we can estimate the scale factors for each transport coefficient.

$$\frac{\sigma_{I\infty}^{\text{pc}}}{\chi_O} = \frac{0.50}{2\pi T} \left[\left(\frac{1.5}{\pi T \Gamma} \right) \left(\frac{1.27}{m/T} \right) \left(\frac{0.4}{\chi T^{-2}} \right) \right],\tag{109a}$$

$$\frac{\eta_{\infty}^{\text{pc}}}{sT} = \frac{0.3}{4\pi T} \left[\left(\frac{1.5}{\pi T \Gamma} \right) \left(\frac{5.4}{s/T^3} \right) \left(\frac{m_{\sigma}/T}{1.56} \right) \right], \tag{109b}$$

$$\frac{\zeta_{\infty}^{\rm pc}}{sT} = \frac{0.025}{4\pi T} \left[\left(\frac{1.5}{\pi T \Gamma} \right) \left(\frac{c_s^2}{0.2} \right)^2 \left(\frac{\mathfrak{m}^2}{7.0 \, T^2} \right)^2 \left(\frac{5.4}{s/T^3} \right) \left(\frac{1.56}{m_\sigma/T} \right)^3 \right]. \tag{109c}$$

We have rescaled each transport coefficient by a value which is typical of strongly coupled plasmas [29, 30]. Thus, we see that the correction to the shear viscosity is small even in units of $1/4\pi$. The correction to the charge diffusion coefficient $D_Q = \sigma_I/\chi_Q$ is also modest, which is surprising given that this parameter diverges in the chiral limit. Evidently this parametrically large enhancement does not compensate for the overall kinematics of the loop integral. Similarly, the bulk viscosity is also parametrically enhanced by m_{σ}^{-3} , but in practice this also does not compensate for other kinematic factors. A similar observation about the bulk viscosity has been made previously in a somewhat different context [31].

V. OUTLOOK: CHIRAL CRITICAL DYNAMICS IN HEAVY ION DATA?

The previous section estimated the influence of critical chiral modes on the transport coefficients of QCD. Given the rather large pion mass, these corrections are modest, and probably can not be observed in practice. However, it may be possible to observe the critical chiral fluctuations by directly measuring soft pions, rather than indirectly through their influence on the kinetics of the system. The approach in this section bears some similarities with [32], which investigated how a reduced chiral condensate could influence the thermal fits over a wide range of collision energies.

Current hydrodynamic codes underestimate the yield of pions at small transverse momenta, see for example Fig. 3 of [33] where the data to model ratios are approximately 1.5 for $p_T \lesssim \pi T$. Comparable discrepancies are also found in [34–36]. In the broken phase, the critical dynamics is characterized by the formation of light Goldstone bosons, which is reflected in the spectral density of axial charge by the formation of two quasiparticle peaks (see Sect. III C). The dynamics of the heavy scalar field can be neglected well below T_c . With this in mind, it is reasonable to search for effects of the chiral crossover in soft pions. Well below T_c , we have previously shown that the phase-space density of pions with momentum $q \ll \pi T$ is approximately governed by a simple kinetic equation [15]. We will use this kinetic equation right at its boundary of applicability (the pseudo-critical point) to make an estimate for the critical soft pion yield.

The kinetic equation in the rest frame of the fluid is 12

$$\frac{\partial f_{\pi}}{\partial t} + \frac{\partial \omega_0(q)}{\partial q_i} \frac{\partial f_{\pi}}{\partial x^i} - \frac{\partial \omega_0(q)}{\partial x^i} \frac{\partial f_{\pi}}{\partial q_i} = -\Gamma_q \left(f_{\pi} - \frac{T}{\omega_0(q)} \right) , \tag{110}$$

where $f_{\pi}(t, \boldsymbol{x}, \boldsymbol{q})$ is the phase-space density of pions, and the soft pion dispersion curve is [18]

$$\omega_0^2(q) = v_0^2 q^2 + m_{0p}^2. (111)$$

Here and in the remainder of this section we have attached the "zero" subscript to $v_0^2(T)$ and $m_{0p}^2(T)$ as a reminder that (111) holds only for nearly zero momenta, $q \ll \pi T$. The equilibrium phase-space distribution in this limit is the classical part of the Bose-Einstein distribution

$$f_{\pi}\big|_{\text{eq}} = \frac{T}{\omega_0(q)} \,. \tag{112}$$

Since $v_0^2(T)$ and $m_{0p}^2(T)$ both drop near T_c , it is natural to expect an enhancement of soft pions [5]. Here we will given estimate of this enhancement by estimating the critical modifications of (111).

The dispersion curve in (111) is valid only for soft pions $q \ll \pi T$, and at higher momenta one expects higher derivative corrections, i.e.

$$\omega_0^2(q) = v_0^2 q^2 + m_{0p}^2 + \mathcal{O}\left(\frac{q^4}{\Lambda^2}, \frac{m_{0p}^2 q^2}{\Lambda^2}\right), \tag{113}$$

with $\Lambda \sim \pi T$. At large momentum the dispersion curve should approach its vacuum form¹³

$$\omega_{\text{vac}}^2(q) = c^2 q^2 + m_{\text{vac}}^2. \tag{114}$$

In the future, it might be possible to constrain the dispersion curve at fourth order in momenta using second order chiral hydrodynamics and lattice QCD measurements [15, 18]. For now, we will adopt an ansatz for the pion dispersion curve at all momenta which interpolates between the low and high momentum limits, by writing

$$\omega^{2}(q) = v^{2}(q)q^{2} + m_{p}^{2}(q), \qquad (115)$$

¹² For simplicity we will limit the discussion to the rest frame of the fluid, leaving the more general case to the references [15].

¹³ In this formula and in (116), c=1 is the speed of light and $m_{\rm vac}^2\simeq 140\,{\rm MeV}$ is the vacuum pion mass.

with $v^2(q)$ and $m_p^2(q)$ taking the rough form

$$v^{2}(p) = c^{2} (1 - F(p/\Lambda)) + v_{0}^{2} F(p/\Lambda), \qquad (116)$$

$$m_p^2(p) = m_{\text{vac}}^2(1 - F(p/\Lambda)) + m_{0p}^2 F(p/\Lambda).$$
 (117)

Here $F(p/\Lambda)$ is any cutoff function which has a Taylor series, $F(y) \simeq 1 - y^2/2$, at small y and approaches zero for $y \sim 1$. In Fig. 5, we take

$$F(y) = \frac{1}{1 + y^2/2 + y^4},\tag{118}$$

although qualitatively similar results were found with a simple cutoff, $F(y) = \max(1 - y^2/2, 0)$.

In order to have a prediction for the dispersion curve, we still need to specify v_0^2 and $m_{0p}^2 = v_0^2 m_0^2$. These choices should be approximately consistent with lattice data on screening masses. The lattice finds that the pion screening mass is approximately its vacuum value for a temperature of 135 MeV, and approximately 198 MeV at the pseudo-critical point [28]. The temperature of 135 MeV is when the chiral susceptibility has reached approximately 60% of its maximum and defines z_{60} . In mean-field theory $z_{60} = -0.79$ and the pseudo critical point is at $z_{pc} = 1.19$, which is determined from the maximum of the susceptibility. At $z_{60} = -0.79$, we will choose the pion's pole and screening masses to be equal to the vacuum pion mass, and the velocity to be c. The mean-field the scaling curves then dictate the screening mass at $z_{pc} = 1.19$, yielding:

$$m_0(z_{\rm pc}) \simeq 0.197 \,\text{GeV}\,,$$
 (119)

which is nicely consistent with lattice measurements on the pion screening mass at $T = 155 \,\text{MeV}$. The same mean field scaling curves then give the values of the pole mass and the pion velocity at the pseudo-critical point:

$$m_{0p}(z_{\rm pc}) \simeq 0.1 \,\text{GeV}\,,$$
 (120a)

$$v_0^2(z_{\rm pc}) \simeq 0.25$$
. (120b)

In the future it would be nice to measure v_0 and m very precisely on the lattice (they are Euclidean quantities) and to verify their critical scaling behavior in the chiral limit.

We have now fully specified the dispersion curve $\omega^2(q)$ with eqs. (115), (116), (117) and (120). Given the dispersion curve we can estimate the expected enhancement of yields

$$\frac{\frac{dN^{\text{crit}}}{d^3p}}{\frac{dN_{\text{vac}}}{d^3p}} = \frac{\omega_{\text{vac}}(p)}{\omega(p)}.$$
(121)

This prediction is shown in Fig. 5 for two different choices of Λ . We note that using the full Bose-Einstein distribution instead of its classical limit T/ω produces only minor differences, which a slightly increases ratio shown in Fig. 5.

The ratio estimated in Fig. 5 is roughly inline with the observed enhancement, although strong conclusions about the chiral critical point can not be made at this time. Nevertheless, we find the result encouraging and it strongly motivates further research. The most obvious deficiency in our estimate is the lack of resonance decays at a naive level. Resonances

are a way of encoding interactions, and these interactions are already incorporated into the dispersion curve. It is therefore difficult "include" resonances without double counting. From a phenomenological perspective, it would be good to know if the fluctuations in the soft pion yield are correlated with rest of the pion p_T spectrum, or if the variance of the soft yield has an independent component. This correlation measurement certainly can be done, and is ideally suited to the proposed ITS3 detector by the ALICE collaboration [37]. Additional clarifying measurements could include a direct measurement of the correlations between two soft pions. It should be possible to provide good theoretical predictions for these correlations using O(4) scaling ideas. These predictions can be contrasted with the (presumably) rather different predictions of the hadron resonance gas. Finally, it would be interesting to see if the velocity of the soft pions could be measured directly with non-identical particle correlations. We hope to address these and other topics in the future.

ACKNOWLEDGMENTS

We thank Anirban Lahiri and Rob Pisarski for discussions. This work is supported by the U.S. Department of Energy, Office of Science, Office of Nuclear Physics, grants Nos. DE-FG-02-08ER41450. AS is supported by the Austrian Science Fund (FWF), project no. J4406.

Appendix A: Entropy production

In this appendix we compute entropy production with guidance from [38] and the insightful eightfold way classification scheme [39]. Repeating eq. (34) and eq. (32) for convenience, the entropy is given by the Gibbs-Duhem relation

$$s_{\Sigma} = \frac{1}{T} (e_{\Sigma} + p_{\Sigma} - \frac{1}{2} \mu_{ab} n_{ab}), \tag{A1}$$

and the pressure differential follows from the action

$$dp_{\Sigma} = s_{\Sigma}dT + \frac{1}{2}n_{ab}d\mu_{ab} - \frac{1}{2}d(\partial_{\perp}\phi)^{2} + \left(-\frac{\partial V}{\partial\phi_{a}} + H_{a}\right)d\phi_{a}. \tag{A2}$$

Here $d \equiv u^{\mu} \partial_{\mu}$, and below we define $\partial u \equiv \partial_{\mu} u^{\mu}$.

Differentiating (A1) and using (A2), the differential of the entropy density ds_{Σ} can be written as

$$Tds_{\Sigma} = de_{\Sigma} - \frac{1}{2}\mu_{ab}dn_{ab} - \frac{1}{2}d(\partial_{\perp}\phi)^{2} + \left(-\frac{\partial V}{\partial\phi_{a}} + H_{a}\right)d\phi_{a}. \tag{A3}$$

The divergence of the entropy current is then:

$$\partial_{\mu}(s_{\Sigma}u^{\mu}) = ds_{\Sigma} + s_{\Sigma} \partial u$$

$$= \frac{1}{T} [de_{\Sigma} + (e_{\Sigma} + p_{\Sigma})\partial u] - \frac{\mu_{ab}}{2T} [dn_{ab} + n_{ab}\partial u] - \frac{1}{2T} d(\partial_{\perp}\phi)^{2} + \left(-\frac{\partial V}{\partial \phi_{a}} + H_{a}\right) \frac{d\phi_{a}}{T}.$$
(A5)

We will now evaluate the first two terms in square brackets using energy-momentum and charge conservation respectively.

1. Energy conservation

Energy conservation follows from the timelike projection of the conservation law, $u_{\nu}\partial_{\mu}T^{\mu\nu} = 0$, and yields

$$-de_{\Sigma} - (e_{\Sigma} + p_{\Sigma})\partial_{\mu}u^{\mu} = -u_{\nu}\partial_{\mu}[\partial^{\mu}\phi \cdot \partial^{\nu}\phi] + u_{\nu}\partial_{\mu}[u^{\mu}u^{\sigma}u^{\nu}u^{\rho}\partial_{\rho}\phi \cdot \partial_{\sigma}\phi]. \tag{A6}$$

To simplify the notation, we introduce the shorthand

$$\xi_a^{\mu} = \partial^{\mu} \phi_a, \quad \xi_a^{\mu} = -d\phi_a \, u^{\mu} + \partial_{\perp}^{\mu} \phi, \tag{A7}$$

and then rhs of A6 can be rewritten as

$$u_{\nu}\partial_{\mu}(\xi^{\mu}\cdot\xi^{\nu}-u^{\mu}u^{\nu}(d\phi)^{2})=d\phi\cdot\partial_{\mu}\xi^{\mu}+\frac{1}{2}d\xi^{2}+u_{\nu}\xi^{\mu}\cdot(\partial_{\mu}\xi^{\nu}-\partial^{\nu}\xi_{\mu})-u_{\nu}\partial_{\mu}(u^{\mu}u^{\nu}(d\phi)^{2}).$$
(A8)

The curl vanishes due to the definition of ξ , and then using $d\xi^2 = d(d\phi)^2 + d(\partial_{\perp}\phi^2)$ this evaluates to

$$u_{\nu}\partial_{\mu}(\xi^{\mu}\cdot\xi^{\nu}-u^{\mu}u^{\nu}(d\phi)^{2})=d\phi\cdot\partial_{\mu}\partial_{\perp}^{\mu}\phi+\frac{1}{2}d\left(\partial_{\perp}\phi\right)^{2}.$$
(A9)

Including the dissipative part of the energy-momentum tensor, energy conservation yields finally

$$de_{\Sigma} + (e_{\Sigma} + p_{\Sigma}) \partial u = d\phi \cdot \partial_{\mu} \partial_{\perp}^{\mu} \phi + \frac{1}{2} d (\partial_{\perp} \phi)^{2} + u_{\nu} \partial_{\mu} \Pi^{\mu\nu}.$$
 (A10)

2. Charge Conservation

The equation of (partial) current conservation reads

$$\partial_{\mu}J_{ab}^{\mu} = \phi_a H_b - \phi_b H_a,\tag{A11}$$

where the current is defined as

$$J_{ab}^{\mu} = n_{ab}u^{\mu} + J_{\perp ab}^{\mu} + q_{ab}^{\mu}. \tag{A12}$$

Here n_{ab} is the charge, $J^{\mu}_{\perp ab}$ is the superfluid current in (39), and q^{μ}_{ab} is the dissipative part of the current, $q^{\mu}_{ab}u_{\mu}=0$. We then contract the eom with the antisymmetric tensor μ_{ab} and find

$$-\frac{1}{2}\mu_{ab}(dn_{ab} + n_{ab}\partial u) = \frac{1}{2}\mu_{ab}\partial_{\mu}q_{ab}^{\mu} + \frac{1}{2}\mu_{ab}\partial_{\mu}J_{\perp ab}^{\mu} + \mu_{ab}\phi_{b}H_{a}.$$
 (A13)

Using the superfluid current in (39), we find finally

$$-\frac{1}{2}\mu_{ab}\left(dn_{ab} + n_{ab}\,\partial u\right) = \frac{1}{2}\mu_{ab}\,\partial_{\mu}q_{ab}^{\mu} + \mu_{ab}\phi_{b}\left(\partial_{\mu}\partial_{\perp}^{\mu}\phi_{a} - \frac{\partial V}{\partial\phi_{a}} + H_{a}\right)\,,\tag{A14}$$

where we have inserted, $\phi_b \partial V/\partial \phi_a - \phi_a \partial V/\partial \phi_b$, which vanishes due to the O(4) symmetry of the potential.

3. Synthesis

After substitutions using (A10) and (A14), we find the final expression for the entropy production quoted in the text

$$\partial_{\mu}(s_{\Sigma}u^{\mu} - \frac{\mu}{2T} \cdot q^{\mu}) = \frac{1}{T} \left(d\phi_{a} + \mu_{ab}\phi_{b} \right) \left[\partial_{\mu}\partial_{\perp}^{\mu}\phi_{a} - \frac{\partial V}{\partial\phi_{a}} + H_{a} \right] - \Pi^{\mu\nu}\partial_{\mu}\beta_{\nu} - q^{\mu} \cdot \partial_{\mu} \left(\frac{\mu}{2T} \right) . \tag{A15}$$

Appendix B: Computing the transport coefficients near the critical point

In this appendix, we gather the details of the computation of the transport coefficients. First, we note that the dimensionless function introduced in (97) can be integrated exactly

$$f_n(r,u) = \frac{16}{15\pi} \frac{m^{7-2n}}{r^2 - u^2} \int_0^\infty dk \frac{k^{2n}}{(k^2 + m^2)^3} \left[\frac{r^2}{k^2 + r^2 m^2} - \frac{u^2}{k^2 + u^2 m^2} \right],$$
(B1)

$$= \frac{\sec(\pi n)}{15(r^2 - u^2)} \left[\frac{4n^2 (r^2 - 1)^2 - 8r^{2n+1} + 8n(r^2 - 1) - r^4 + 6r^2 + 3}{(r^2 - 1)^3} - \frac{4n^2 (u^2 - 1)^2 - 8u^{2n+1} + 8n(u^2 - 1) - u^4 + 6u^2 + 3}{(u^2 - 1)^3} \right].$$
(B2)

Next, we take a closer look at the shear viscosity computation. We see from (90) that the shear viscosity will have a contribution from the σ and φ propagators:

$$\langle T^{xy}(x)T^{xy}(z)\rangle = \langle \partial^x \delta \sigma(x) \partial^y \delta \sigma(x) \partial^x \delta \sigma(z) \partial^y \delta \sigma(z) \rangle + \sigma_0^4 \langle \partial^x \varphi_a(x) \partial^y \varphi_a(x) \partial^x \varphi_b(z) \partial^y \varphi_b(z) \rangle,$$

$$\equiv I_{\sigma\sigma}^{xy} + I_{\omega\omega}^{xy}. \tag{B3}$$

The contribution from the $\sigma\sigma$ propagator reads

$$I_{\sigma\sigma}^{xy} = \frac{2T^2}{(30\pi^2\Gamma)} \int_0^{\Lambda} \frac{k^6 dk}{(k^2 + m_{\sigma}^2)^3} = \frac{T^2\Lambda}{15\pi^2\Gamma} - \frac{T^2 m_{\sigma}}{16\pi\Gamma}.$$
 (B4)

Similarly, we need to evaluate the contribution to the shear viscosity due to the $\varphi\varphi$ propagator:

$$I_{\varphi\varphi}^{xy} = 2d_A \int \frac{d^3k}{(2\pi)^3} \frac{d\omega}{(2\pi)} \frac{\bar{\sigma}^4}{\omega_k^4} (k^x k^y G_{\text{sym}}^{\varphi\varphi})^2 = 2T^2 d_A \int \frac{d^3k}{(2\pi)^3} \frac{(k^x k^y)^2}{(k^2 + m^2)^2} \frac{g_2^2 + (g_1 g_2 + \omega_k^2)}{(g_1 + g_2)(g_1 g_2 + \omega_k^2)}.$$
(B5)

We can evaluate the expression neatly by adding and subtracting the leading divergent piece

$$I_{\varphi\varphi}^{xy} = \frac{2T^2d_A}{30\pi^2\Gamma} \int_0^{\Lambda} \frac{k^6}{(k^2 + m^2)^3} + \frac{2T^2}{30\pi^2} \int dk \frac{k^6}{(k^2 + m^2)^2} \left(\frac{g_2^2 + (g_1g_2 + \omega_k^2)}{(g_1 + g_2)(g_1g_2 + \omega_k^2)} - \frac{1}{g_1} \right), \quad (B6)$$

and by using (73) and (75), we can evaluate the above expression to find

$$I_{\varphi\varphi}^{xy} = \frac{2T^2 d_A \Lambda}{30\pi^2 \Gamma} - \frac{2T^2 m d_A}{32\pi \Gamma} \left(1 + u^2 (1 - r^2) f_3(r, u) \right). \tag{B7}$$

Combining the ingredients, we find that the shear viscosity is given by (100b).

Appendix C: Comparison with pion kinetics

Our purpose in this appendix is to explain the (black dashed) " π -kinetics" curves in Fig. 3. As discussed in Sect. IV, when writing down the hydrodynamic theory with the Σ field we have integrated out modes with $k \sim T$, which are then incorporated into the dissipative transport coefficients of the hydrodynamic theory such as η_{Σ} . Modes with $k \sim m_{\sigma}$ are explicitly propagated in the theory.

At large negative z (well in the broken phase), the σ is heavy is compared to the pions, and can be consistently integrated out by exploiting the mass hierarchy

$$m \ll m_{\sigma} \ll T$$
. (C1)

The resulting hydrodynamic effective theory consists of energy, momentum, and light pions, which are parameterized by the unitary matrix, $U = e^{i2\varphi}$ [15]. Modes with $k \sim m_{\sigma}$ are now incorporated into the new transport coefficients of this theory such as η_U , η_U differs from η_{Σ} due to the contribution of these modes.

At the longest distances with $k \ll m$, the pion hydrodynamic theory reduces to ordinary hydrodynamics with the familiar transport coefficients η , ζ and σ_I . Matching the pion effective theory to normal hydrodynamics determines the contribution of soft pions to these normal coefficients. This computation gives [15]

$$\eta = \eta_U - \frac{d_A T m}{120\pi (\Gamma + D_0)} \left[\frac{2r^3 + 4r^2 + 6r + 3}{(1+r)^2} \right], \tag{C2a}$$

$$\sigma_I = (\sigma_I)_U + \frac{T_A T}{24\pi m(\Gamma + D_0)} \left[\frac{1+2r}{(1+r)^2} \right],$$
 (C2b)

$$\zeta = \zeta_U - \frac{d_A T m}{8\pi (\Gamma + D_0)} \left(\frac{\beta c_{s0}^2}{t}\right)^2 \left[\frac{8r^3 + 16r^2 + 16r + 7}{4(1+r)^2}\right]. \tag{C2c}$$

Here $r = \Gamma/(\Gamma + D_0)$, and η_U , ζ_U , and $(\sigma_I)_U$ are the dissipative parameters of the soft-pion effective theory¹⁴.

Expanding our results in eq. (100) for η and σ_I at large negative z (where the parameter u tends to infinity), we find that our expressions match with the pion EFT results in (C2), provided we identify

$$(\sigma_I)_U = \sigma_{\Sigma} + \frac{T_A T}{12\pi \Gamma m_{\sigma}} \left(\frac{\Gamma + D}{D}\right) \left(\frac{\sqrt{\Gamma D m_{\sigma}^2}}{v}\right) , \qquad (C3a)$$

$$\eta_U = \eta_{\Sigma} - \frac{Tm_{\sigma}}{32\pi\Gamma} - \frac{Td_Am_{\sigma}}{60\pi\Gamma} \left(\frac{D}{\Gamma + D}\right) \left(\frac{v}{\sqrt{\Gamma Dm_{\sigma}^2}}\right)_{-\infty}.$$
 (C3b)

Here we have defined the constant

$$\left(\frac{v}{\sqrt{\Gamma D m_{\sigma}^2}}\right)_{-\infty} \equiv \lim_{z \to -\infty} \frac{v}{\sqrt{\Gamma D m_{\sigma}^2}} = \frac{u_c}{\sqrt{2}},$$
(C4)

¹⁴ In [15], the (renormalized) dissipative parameters η_U , ζ_U , $(\sigma_I)_U$ where called $\eta_{\rm phys}^{(0)}$, $\zeta_{\rm phys}^{(0)}$, and $(\sigma_I)_{\rm phys}^{(0)}$. The transport coefficients Γ and D_0 in this work were called D_m and $D_A - D_m$ in [15].

where $u_c^2 \equiv v_c^2/\Gamma D m_c^2$ is a dimensionless combination of parameters evaluated on the critical line (see Sect. III C for a physical explanation). Throughout the paper we have taken $u_c = 1$ as in Fig. 2. As discussed above, the difference between η_U and η_{Σ} (and similarly for the conductivity) comes from integrating out modes with $k \sim m_{\sigma}$. Thus, for instance, the second term in (C3b) stems from integrating out the σ field, while the third term stems from integrating out hard pions with $k \sim m_{\sigma}$. The " π -kinetics" curves in Fig. 3 are the asymptotics given in (C2) with parameters identified in (C3).

[1] Sangyong Jeon and Ulrich Heinz, "Introduction to Hydrodynamics," Int. J. Mod. Phys. E **24**, 1530010 (2015), arXiv:1503.03931 [hep-ph].

- [3] D. T. Son, "Hydrodynamics of nuclear matter in the chiral limit," Phys. Rev. Lett. 84, 3771–3774 (2000), arXiv:hep-ph/9912267 [hep-ph].
- [4] Krishna Rajagopal and Frank Wilczek, "Static and dynamic critical phenomena at a second order QCD phase transition," Nucl. Phys. **B399**, 395–425 (1993), arXiv:hep-ph/9210253 [hep-ph].
- [5] D. T. Son and Misha A. Stephanov, "Pion propagation near the QCD chiral phase transition," Phys. Rev. Lett. 88, 202302 (2002), arXiv:hep-ph/0111100 [hep-ph].
- [6] H. T. Ding *et al.*, "Chiral Phase Transition Temperature in (2+1)-Flavor QCD," Phys. Rev. Lett. **123**, 062002 (2019), arXiv:1903.04801 [hep-lat].
- [7] Olaf Kaczmarek, Frithjof Karsch, Anirban Lahiri, Lukas Mazur, and Christian Schmidt, "QCD phase transition in the chiral limit," (2020) arXiv:2003.07920 [hep-lat].
- [8] J. Engels and F. Karsch, "Finite size dependence of scaling functions of the three-dimensional O(4) model in an external field," Phys. Rev. D **90**, 014501 (2014), arXiv:1402.5302 [hep-lat].
- [9] J. Engels and F. Karsch, "The scaling functions of the free energy density and its derivatives for the 3d O(4) model," Phys. Rev. D 85, 094506 (2012), arXiv:1105.0584 [hep-lat].
- [10] J. Engels and O. Vogt, "Longitudinal and transverse spectral functions in the three-dimensional O(4) model," Nucl. Phys. B 832, 538–566 (2010), arXiv:0911.1939 [hep-lat].
- [11] P.C. Hohenberg and B.I. Halperin, "Theory of Dynamic Critical Phenomena," Rev. Mod. Phys. 49, 435–479 (1977).
- [12] Marlene Nahrgang, Stefan Leupold, and Marcus Bleicher, "Equilibration and relaxation times at the chiral phase transition including reheating," Phys. Lett. **B711**, 109–116 (2012), arXiv:1105.1396 [nucl-th].
- [13] For a review see: R. Rapp, J. Wambach, and H. van Hees, "The Chiral Restoration Transition of QCD and Low Mass Dileptons," Landolt-Bornstein **23**, 134 (2010), arXiv:0901.3289 [hep-ph].
- [14] Domenico Colella (ALICE), "ALICE Inner Tracking System Upgrade: construction and commissioning," in 18th International Conference on Strangeness in Quark Matter (SQM 2019) Bari, Italy, June 10-15, 2019 (2019) arXiv:1912.12188 [physics.ins-det].
- [15] Eduardo Grossi, Alexander Soloviev, Derek Teaney, and Fanglida Yan, "Transport and hydrodynamics in the chiral limit," Phys. Rev. D **102**, 014042 (2020), arXiv:2005.02885 [hep-th].
- [16] Francesco Parisen Toldin, Andrea Pelissetto, and Ettore Vicari, "The 3-D O(4) universality class and the phase transition in two flavor QCD," JHEP **07**, 029 (2003), arXiv:hep-

^[2] Ulrich Heinz and Raimond Snellings, "Collective flow and viscosity in relativistic heavy-ion collisions," Ann. Rev. Nucl. Part. Sci. **63**, 123–151 (2013), arXiv:1301.2826 [nucl-th].

- ph/0305264.
- [17] J. Engels, L. Fromme, and M. Seniuch, "Correlation lengths and scaling functions in the three-dimensional O(4) model," Nucl. Phys. B 675, 533–554 (2003), arXiv:hep-lat/0307032.
- [18] D. T. Son and Misha A. Stephanov, "Real time pion propagation in finite temperature QCD," Phys. Rev. **D66**, 076011 (2002), arXiv:hep-ph/0204226 [hep-ph].
- [19] Akash Jain, "Theory of non-Abelian superfluid dynamics," Phys. Rev. **D95**, 121701 (2017), arXiv:1610.05797 [hep-th].
- [20] Kristan Jensen, Matthias Kaminski, Pavel Kovtun, Rene Meyer, Adam Ritz, and Amos Yarom, "Towards hydrodynamics without an entropy current," Phys. Rev. Lett. **109**, 101601 (2012), arXiv:1203.3556 [hep-th].
- [21] Derek Teaney, Juan Torres-Rancon, and Fanglida Yan, Manuscript in preparation.
- [22] D. Forster, *Hydrodynamic Fluctuations, Broken Symmetry, And Correlation Functions*, Advanced Books Classics (Avalon Publishing, 1995).
- [23] Szabolcs Borsanyi, Zoltan Fodor, Jana N. Guenther, Ruben Kara, Sandor D. Katz, Paolo Parotto, Attila Pasztor, Claudia Ratti, and Kalman K. Szabo, "QCD Crossover at Finite Chemical Potential from Lattice Simulations," Phys. Rev. Lett. **125**, 052001 (2020), arXiv:2002.02821 [hep-lat].
- [24] Szabolcs Borsanyi, Gergely Endrodi, Zoltan Fodor, Antal Jakovac, Sandor D. Katz, Stefan Krieg, Claudia Ratti, and Kalman K. Szabo, "The QCD equation of state with dynamical quarks," JHEP 11, 077 (2010), arXiv:1007.2580 [hep-lat].
- [25] Szabocls Borsanyi, Zoltan Fodor, Christian Hoelbling, Sandor D. Katz, Stefan Krieg, and Kalman K. Szabo, "Full result for the QCD equation of state with 2+1 flavors," Phys. Lett. B 730, 99–104 (2014), arXiv:1309.5258 [hep-lat].
- [26] A. Bazavov *et al.* (HotQCD), "Fluctuations and Correlations of net baryon number, electric charge, and strangeness: A comparison of lattice QCD results with the hadron resonance gas model," Phys. Rev. D **86**, 034509 (2012), arXiv:1203.0784 [hep-lat].
- [27] A. Bazavov *et al.* (HotQCD), "Equation of state in (2+1)-flavor QCD," Phys. Rev. D **90**, 094503 (2014), arXiv:1407.6387 [hep-lat].
- [28] A. Bazavov, S. Dentinger, H.-T. Ding, P. Hegde, O. Kaczmarek, F. Karsch, E. Laermann, Anirban Lahiri, Swagato Mukherjee, H. Ohno, P. Petreczky, R. Thakkar, H. Sandmeyer, C. Schmidt, S. Sharma, and P. Steinbrecher (HotQCD Collaboration), "Meson screening masses in (2 + 1)-flavor qcd," Phys. Rev. D 100, 094510 (2019).
- [29] Dam T. Son and Andrei O. Starinets, "Viscosity, Black Holes, and Quantum Field Theory," Ann. Rev. Nucl. Part. Sci. 57, 95–118 (2007), arXiv:0704.0240 [hep-th].
- [30] Thomas Schäfer and Derek Teaney, "Nearly Perfect Fluidity: From Cold Atomic Gases to Hot Quark Gluon Plasmas," Rept. Prog. Phys. **72**, 126001 (2009), arXiv:0904.3107 [hep-ph].
- [31] M. Martinez, T. Schäfer, and V. Skokov, "Critical behavior of the bulk viscosity in QCD," Phys. Rev. D 100, 074017 (2019), arXiv:1906.11306 [hep-ph].
- [32] Marcus Bluhm, Marlene Nahrgang, and Jan M. Pawlowski, "Locating the freeze-out curve in heavy-ion collisions," (2020), arXiv:2004.08608 [nucl-th].
- [33] D. Devetak, A. Dubla, S. Floerchinger, E. Grossi, S. Masciocchi, A. Mazeliauskas, and I. Selyuzhenkov, "Global fluid fits to identified particle transverse momentum spectra from heavy-ion collisions at the Large Hadron Collider," JHEP 06, 044 (2020), arXiv:1909.10485 [hep-ph].
- [34] Aleksas Mazeliauskas and Vytautas Vislavicius, "Temperature and fluid velocity on the freezeout surface from π , K, p spectra in pp, p-Pb and Pb-Pb collisions," Phys. Rev. C **101**, 014910 (2020), arXiv:1907.11059 [hep-ph].

- [35] Shreyasi Acharya *et al.* (ALICE), "Production of charged pions, kaons, and (anti-)protons in Pb-Pb and inelastic pp collisions at $\sqrt{s_{NN}} = 5.02$ TeV," Phys. Rev. C **101**, 044907 (2020), arXiv:1910.07678 [nucl-ex].
- [36] Anthony Guillen and Jean-Yves Ollitrault, "Fluid velocity from transverse momentum spectra," (2020), arXiv:2012.07898 [nucl-th].
- [37] "Expression of Interest for an ALICE ITS Upgrade in LS3," (2018).
- [38] Jyotirmoy Bhattacharya, Sayantani Bhattacharyya, and Shiraz Minwalla, "Dissipative Superfluid dynamics from gravity," JHEP **04**, 125 (2011), arXiv:1101.3332 [hep-th].
- [39] Felix M. Haehl, R. Loganayagam, and Mukund Rangamani, "The eightfold way to dissipation," Phys. Rev. Lett. 114, 201601 (2015), arXiv:1412.1090 [hep-th].