Relieving the H_0 tension with a new interacting dark energy model

Li-Yang Gao,^{*a*} Ze-Wei Zhao,^{*a*} She-Sheng Xue,^{*b*,*c*} Xin Zhang^{*a*,1}

^aDepartment of Physics, College of Sciences, & MOE Key Laboratory of Data Analytics and Optimization for Smart Industry, Northeastern University, Shenyang 110819, China ^bICRANet, Piazzale della Repubblica, 10-65122, Pescara

^cPhysics Department, Sapienza University of Rome, P.le A. Moro 5, 00185, Rome, Italy

E-mail: 1910025@stu.neu.edu.cn, 1810024@stu.neu.edu.cn, shesheng.xue@gmail.com, zhangxin@mail.neu.edu.cn

Abstract. We investigate an extended cosmological model motivated by the asymptotic safety of gravitational field theory, in which the matter and radiation densities and the cosmological constant receive a correction parametrized by the parameters δ_G and δ_Λ , leading to that both the evolutions of the matter and radiation densities and the cosmological constant slightly deviate from the standard forms. Here we explain this model as a scenario of vacuum energy interacting with matter and radiation. We consider two cases of the model: (i) $\tilde{\Lambda}$ CDM with one additional free parameter δ_G , with δ_G and δ_Λ related by a low-redshift limit relation and (ii) e $\tilde{\Lambda}$ CDM with two additional free parameters δ_G and δ_Λ that are independent of each other. We use two data combinations, CMB+BAO+SN (CBS) and CMB+BAO+SN+H₀ (CBSH), to constrain the models. We find that, in the case of using the CBS data, neither $\tilde{\Lambda}$ CDM nor e $\tilde{\Lambda}$ CDM can effectively alleviate the H₀ tension. However, it is found that using the CBSH data the H₀ tension can be greatly relieved by the models. In particular, in the case of e $\tilde{\Lambda}$ CDM, the H₀ tension can be resolved to 0.71 σ . We conclude that as an interacting dark energy model, $\tilde{\Lambda}$ CDM is much better than $\Lambda(t)$ CDM in the sense of both relieving the H₀ tension and fitting to the current observational data.

¹Corresponding author.

Contents

1	Introduction	1
2	Motivation and cosmological models	2
3	Data and method	4
4	Results and discussion	7
5	Robustness of results	10
6	Conclusion	13

1 Introduction

The Hubble constant H_0 is the first cosmological parameter, which was introduced by Edwin Hubble to describe the current expansion of the universe, and it has been measured for about one century. Precisely measuring the value of the Hubble constant is extremely important for cosmology because it determines the absolute scale of the universe. But with the development of precision cosmology, cosmologists now face an increasingly puzzling problem, i.e., the discrepancy between the value of H_0 inferred from the early universe using the cosmic microwave background (CMB) data observed by the *Planck* satellite assuming a base ΛCDM cosmology [1] and the one directly measured by using the Cepheid-supernovae distance ladder [2]. Based on the CMB measurements from *Planck* TT, TE, EE+lowE+lensing [1] and baryon acoustic oscillation (BAO) measurements from galaxy redshift surveys [3–5], it is found that in the base Λ CDM model we have $H_0 = (67.36 \pm 0.54) \text{ km s}^{-1} \text{ Mpc}^{-1}$ [1]. On the other hand, the direct measurement of the Hubble constant from the Hubble Space Telescope using the distance ladder method gives the result of $H_0 = (74.03 \pm 1.42) \text{ km s}^{-1} \text{ Mpc}^{-1}$, which shows a 4.4 σ tension in statistical significance with the early-universe result from the *Planck* CMB measurement (for some reviews on this tension, see Refs. [6-11]). The reasons for this tension are usually ascribed to systematic errors or new physics.

To solve this problem, a number of articles have attempted to address the systematic errors in these two methods [12–18], but no reliable evidence is found and the tension actually still exists. Therefore, it is of great importance to measure the Hubble constant in other independent ways. In fact, besides the Cepheid-supernova distance ladder, there are also two distance ladders, i.e., the ones using Mira variables [19] or red giants [20] instead of Cepheids to calibrate type Ia supernovae (SNIa). Other late-universe measurement methods also include the observations of strong lensing time delays [21], water masers [22], surface brightness fluctuations [23], gravitational waves from neutron star mergers [24], different ages of galaxies as cosmic clocks [25, 26], baryonic Tully-Fisher relation [27], and so forth. All these observations show that the late-universe estimations of H_0 disagree with the prediction from the *Planck* CMB observation in conjunction with the base Λ CDM cosmology at the 4–6 σ level.

On the other hand, there have been lots of theoretical ideas [28–42] to address the Hubble tension by extending the standard model of cosmology. For example, in the aspect

of the late universe, one may consider dynamical dark energy instead of the cosmological constant, or the interaction between dark energy and dark matter, and in the aspect of the early universe, one may consider the extra relativistic degrees of freedom, early dark energy, or the self-interaction among neutrinos. A comprehensive analysis of many typical extended cosmological models [43] shows that among these extended models actually no one can truly resolve the Hubble tension.

In this paper, we wish to investigate a new extension to the standard Λ CDM model, which is motivated by the asymptotic safety of gravitational field theory [44], from the perspective of how to relieve the H_0 tension. As the universe expands and the energy (time) scale varies, the gravitational coupling parameter G and the cosmological constant Λ will vary following scaling laws and approach to the present values G_0 and Λ_0 . This implies that in the normal Friedmann equations of Λ CDM the matter (radiation) term $\Omega_{m,r}$ and the cosmological constant term Ω_{Λ} could receive an additional scaling factor $(1 + z)^{\delta}$ with $\delta \ll 1$. To constrain the model parameter δ and address the H_0 tension issue, we adopt the combination of the latest cosmological datasets CMB + BAO + SN with or without the H_0 prior from the local measurement, compared to the Λ CDM model and some other typical cosmological models. In our analysis, we fit all the models to the same datasets and examine the H_0 tension by taking Λ CDM as a benchmark model.

The structure of this paper is arranged as follows. In Section 2, we present the description of the new extended cosmological model. Section 3 briefly describes the data and methods used in this work. The results and related analysis are presented in Section 4. We test the robustness of results in Section 5. Conclusion is given in Section 6.

2 Motivation and cosmological models

The Λ CDM model has usually been viewed as a standard model of cosmology at the present. In the Λ CDM model, the expansion history of the universe, described by the Hubble expansion rate, is given by the Friedmann equation,

$$H^{2} = \frac{8\pi G}{3}(\rho_{\rm m} + \rho_{\rm r} + \rho_{\Lambda}), \qquad (2.1)$$

where H is the Hubble parameter, G is the gravitational constant, and the densities of matter and radiation evolve with redshift as $\rho_{m,r} = \rho_{m,r}^0 (1+z)^{3(1+w_{m,r})}$, with their equations of state $w_m = 0$ for non-relativistic particles and $w_r = 1/3$ for relativistic particles. The cosmological constant Λ describes the vacuum energy density, which serves as dark energy in this model. The vacuum energy density is given by $\rho_{\Lambda} = \rho_{\Lambda}^0 \equiv \Lambda/(8\pi G_0)$, which has a negative pressure with the equation of state $p_{\Lambda} = w_{\Lambda}\rho_{\Lambda}$, with $w_{\Lambda} = -1$. Note that here in fact we use Λ to denote the "effective" cosmological constant $\Lambda \simeq 4.2 \times 10^{-66} \text{ eV}^2 = 2.8 \times 10^{-122} m_{\text{Pl}}^2$ with m_{Pl} the Planck mass. Actually, the puzzling problem of why the original vacuum energy density could precisely cancel with the "bare" cosmological constant leading to such a small value of Λ is still an open question, also known as the cosmological constant problem, which is usually viewed to be closely relevant to quantum gravity, and we will not deeply discuss this issue in this paper.

Here we present a new extended cosmological model. The principle of the new model discussed in this work is the same as in Ref. [44], and we assume that the gravitational constant varies with redshift. As a consequence, the cosmological constant Λ will also change with the redshift because of this assumption. In this paper, the quantities with subscript or

superscript "0" stand for their present values (z = 0), i.e., G_0 and Λ_0 are the present values of gravitational constant and cosmological constant, respectively, while ρ_m^0 , ρ_r^0 , and ρ_{Λ}^0 are the densities of matter, radiation, and dark energy at the present, respectively.

As one of the fundamental theories for interactions in nature, the classical Einstein theory of gravity, which plays an essential role in the standard model of modern cosmology (Λ CDM), should be realized in the scaling-invariant domain of a fixed point of its quantum field theory. It was suggested by Weinberg [45] that the quantum field theory of gravity regularized with an ultraviolet (UV) cutoff might have a non-trivial UV-stable fixed point and asymptotic safety, namely the renormalization group (RG) flows are attracted into the UV-stable fixed point with a finite number of physically renormalizable operators for the gravitational field. Ref. [44] studied the asymptotic safety of the quantum field theory of gravity, namely the gravitational "constant" G and the cosmological "constant" Λ are time varying, approaching to the point (G_0, Λ_0) where two relevant operators of Ricci scalar term R and cosmological term Λ of classical Einstein gravity are realized. This implies the "scaling laws" (ansatz) $G/G_0 = (1+z)^{-\delta_G}$ and $\Lambda/\Lambda_0 = (1+z)^{\delta_{\Lambda}}$, where the two "critical exponents" (parameters) $\delta_G \ll 1$ and $\delta_{\Lambda} \ll 1$ are related. This motivates us to extend the Λ CDM model by assuming

$$(G/G_0)\rho_{\rm m,r} = \rho_{\rm m,r}^0 (1+z)^{3(1+w_{\rm m,r})-\delta_G},$$
(2.2)

$$(G/G_0)\rho_{\Lambda} = \rho_{\Lambda}^0 (1+z)^{+\delta_{\Lambda}}, \qquad (2.3)$$

where $w_{\rm m} \approx 0$, $w_{\rm r} \approx 1/3$, and $\rho_{\Lambda} \equiv \Lambda/(8\pi G)$ is time varying, but $w_{\Lambda} = -1$ still holds. The parameter δ_G is the same for the matter $\rho_{\rm m}$ and radiation $\rho_{\rm r}$ terms, assuming the deviation is only due to time-varying G. Two Friedmann equations are extended to

$$E^{2}(z) = \Omega_{\rm m}(1+z)^{(3-\delta_{\rm G})} + \Omega_{\rm r}(1+z)^{(4-\delta_{\rm G})} + \Omega_{\Lambda}(1+z)^{\delta_{\Lambda}}, \qquad (2.4)$$

$$(1+z)\frac{d}{dz}E^{2}(z) = 3\Omega_{\rm m}(1+z)^{(3-\delta_{\rm G})} + 4\Omega_{\rm r}(1+z)^{(4-\delta_{\rm G})}, \qquad (2.5)$$

where $E(z) \equiv H(z)/H_0$. Here, Ω_m , Ω_r , and $\Omega_{\Lambda} = 1 - \Omega_m - \Omega_r$ are the present-day fractional energy densities of matter, radiation, and dark energy, respectively. Eq. (2.5) comes from the generalized energy conservation law [44] for varying gravitational and cosmological "constants" interacting with matter and radiation. It reduces to the matter conservation in usual Friedman equations for constants Λ and G. Substituting Eq. (2.4) to Eq. (2.5), we find the relation of the parameters δ_G and δ_{Λ} ,

$$\delta_{\Lambda} \approx \delta_{\rm G} \left(\frac{\Omega_{\rm m} + \Omega_{\rm r}}{\Omega_{\Lambda}} \right) \approx 0.47 \ \delta_{\rm G},$$
(2.6)

in the low redshift $(z \to 0)$ limit. Nonzero $\delta_{G,\Lambda}$ show that dark energy and matter interact and can be converted from one to another. They obey the total energy conservation (2.5). The relations of small parameters $\delta_{G,\Lambda}$ to other interacting models of dark energy and matter can be found in Eqs. (10)–(15) of Ref. [46].

Notwithstanding the absence of the detailed and explicit interpretation of such a modelling E(z), we are in the position of providing some insights into possible physics. The parameters $\delta_{\rm G}$ and δ_{Λ} effectively represent the possible physical effects or combinations of these effects in addition to those of the Λ CDM model, such as: small time-varying gravitational constant G and inhomogeneity of matter distribution in different redshift z; the transition from the radiation-dominated era to the matter-dominated era, and vice versa, depending on species of normal particles or dark matter particles; and massive particle production and annihilation due to the interaction between dark energy (vacuum energy) and other cosmological components [47, 48]. $\delta_{\rm G} > 0$ or $\delta_{\rm G} < 0$ implies that the decrease of $\rho_{\rm m,r}$ is slower or faster than that of Λ CDM. Actually, we can treat the model as a kind of interacting dark energy (vacuum energy) model, and thus the effects of $\delta_{\rm G} \neq 0$ and $\delta_{\Lambda} \neq 0$ in the late universe are expected. Here, we wish to emphasize the usage of the terminology of "vacuum energy" in the following of this work; actually we exactly refer to "vacuum energy" with the case of w = -1.

In general, the value of the parameter δ_G can be different for matter (ρ_m) and radiation (ρ_r) terms in $E^2(z)$ in Eq. (2.4), since dark energy should interact differently with matter and radiation. Therefore, we consider in this article two cases: (i) $\delta_{G,\Lambda}$ related by the relation Eq. (2.6) and (ii) $\delta_{G,\Lambda}$ independent from each other. Henceforth, for a short notation and readers' convenience, the one-parameter extended model for the first case with the relation (2.6) is called the "varying Λ " CDM, represented by the symbol Λ CDM. Whereas, because the second case has one more parameter than the Λ CDM model, the two-parameter extension is called the extended Λ CDM, also abbreviated as $e\Lambda$ CDM.

In this article, we compare the Λ CDM model with other one-parameter extensions of the Λ CDM model, i.e., wCDM and $\Lambda(t)$ CDM. Besides, we compare the $\epsilon \tilde{\Lambda}$ CDM model with the Chevallier-Polarski-Linder (CPL) model, both are two-parameter extensions to Λ CDM. These models used for comparison are summarized as follows:

1. the wCDM model [49, 50]: The equation-of-state parameter w is treated as a constant free parameter instead of w = -1. We adopt $E^2(z) = \Omega_{\rm m}(1+z)^3 + \Omega_{\rm r}(1+z)^4 + \Omega_{\Lambda}(1+z)^{3(1+w)}$.

2. the $\Lambda(t)$ CDM model [51–53]: The vacuum energy with $w_{\Lambda} = -1$ serves as dark energy, and the interaction between dark energy (vacuum energy) and cold dark matter is described by the equations $\dot{\rho}_{de} = Q$ and $\dot{\rho}_c = -3H\rho_c - Q$. Here, the subscript "de" is for dark energy and the subscript "c" is for cold dark matter. The interaction term $Q = -\beta H\rho_c$ determines characteristics of energy transfer between dark energy and dark matter, and β is a dimensionless coupling parameter.

3. the CPL model [49, 50]: We have $w(a) = w_0 + w_a(1-a)$, where w_0 and w_a are free parameters, and $E^2(z) = \Omega_{\rm m}(1+z)^3 + \Omega_{\rm r}(1+z)^4 + \Omega_{\Lambda}(1+z)^{3(1+w_0+w_a)} \exp(-\frac{3w_a z}{1+z})$.

There are three interacting dark energy models, i.e., the Λ CDM model, the $\epsilon\Lambda$ CDM model, and the $\Lambda(t)$ CDM model, considered in this paper. The former two models are motivated from the time-varying gravitational "constant" G and the cosmological "constant" Λ , which effectively lead to the interaction between dark energy and matter. The last one is a phenomenological fluid model with an assumptive direct interaction between dark energy and dark matter, whose interaction term Q is not derived from first principles and its form is purely phenomenological and for the convenience of calculation.

In the next section, we will use the observational datasets to constrain the Λ CDM, $e\tilde{\Lambda}$ CDM, wCDM, $\Lambda(t)$ CDM, and CPL models from the point of view of alleviating the H_0 tension. The results are compared with the base 6-parameter Λ CDM model that is taken as a benchmark model in this work.

3 Data and method

We summarize the observational data used in this work below.

1. CMB: In this work, we use the distance prior data from *Planck* 2018 [54] for convenience.

Model	ΛCDM	wCDM	$\Lambda(t) CDM$	$ ilde{\Lambda} ext{CDM}$
$\Omega_{\rm b}$	0.0489 ± 0.0005	$0.0480\substack{+0.0013\\-0.0012}$	$0.0491\substack{+0.0010\\-0.0009}$	$0.0499\substack{+0.0019\\-0.0018}$
$\Omega_{ m c}$	0.2638 ± 0.0055	$0.2606\substack{+0.0071\\-0.0067}$	$0.2622\substack{+0.0094\\-0.0086}$	$0.2610\substack{+0.0072\\-0.0071}$
w	_	$-1.0256^{+0.0364}_{-0.0360}$	—	_
β	_	—	$0.0022\substack{+0.0063\\-0.0060}$	_
$\delta_{ m G}$	—	_	—	$0.0019\substack{+0.0032\\-0.0032}$
$H_0 \; [\mathrm{km \; s^{-1} \; Mpc^{-1}}]$	$67.70_{-0.43}^{+0.44}$	$68.25\substack{+0.87 \\ -0.89}$	$67.49\substack{+0.81\\-0.85}$	$66.95_{-1.35}^{+1.39}$
$\Omega_{\rm m}$	0.3127 ± 0.0059	$0.3087^{+0.0082}_{-0.0077}$	$0.3113\substack{+0.0097\\-0.0088}$	$0.3109\substack{+0.0066\\-0.0065}$
H_0 tension	4.25σ	3.46σ	3.98σ	3.59σ
$\chi^2_{ m min}$	1043.539	1043.068	1042.297	1043.201
ΔAIC	0	1.529	0.758	1.662
ΔBIC	0	6.492	5.721	6.625

Table 1. The constraint results of parameters in the Λ CDM model and the one-parameter extension models with the CBS data.

Model	ΛCDM	wCDM	$\Lambda({ m t}){ m CDM}$	$ ilde{\Lambda} ext{CDM}$
$\Omega_{\rm b}$	0.0483 ± 0.0005	$0.0458^{+0.0011}_{-0.0010}$	0.0481 ± 0.0009	$0.0452^{+0.0013}_{-0.0012}$
$\Omega_{ m c}$	$0.2569\substack{+0.0052\\-0.0050}$	$0.2491\substack{+0.0058\\-0.0057}$	$0.2600\substack{+0.0093\\-0.0088}$	$0.2688^{+0.0069}_{-0.0072}$
w	_	$-1.0832^{+0.0324}_{-0.0339}$	_	—
β	_	_	-0.0030 ± 0.0062	_
$\delta_{ m G}$	_	_	—	$-0.0062\substack{+0.0025\\-0.0023}$
$H_0 \; [\mathrm{km \; s^{-1} \; Mpc^{-1}}]$	68.26 ± 0.42	$69.88\substack{+0.77\\-0.76}$	$68.50_{-0.82}^{+0.85}$	$70.69\substack{+1.06\\-1.08}$
$\Omega_{ m m}$	$0.3053\substack{+0.0057\\-0.0054}$	$0.2949\substack{+0.0067\\-0.0066}$	$0.3080\substack{+0.0094\\-0.0090}$	$0.3140\substack{+0.0065\\-0.0068}$
H_0 tension	3.90σ	2.57σ	3.36σ	1.88σ
$\chi^2_{ m min}$	1061.659	1055.035	1060.435	1055.394
ΔAIC	0	-4.624	0.776	-4.265
ΔBIC	0	0.339	5.739	0.698

Table 2. The constraint results of parameters in the Λ CDM model and the one-parameter extension models with the CBSH data.

2. BAO: The BAO data used in this work include five data points from three observations, i.e., $z_{\rm eff} = 0.016$ from the 6dF Galaxy Survey [3]; $z_{\rm eff} = 0.15$ from Main Galaxy Sample of Data Release 7 of Sloan Digital Sky Survey [4]; $z_{\rm eff} = 0.38$, $z_{\rm eff} = 0.51$, and $z_{\rm eff} = 0.61$ from the Data Release 12 of Baryon Oscillation Spectroscopic Survey [5].

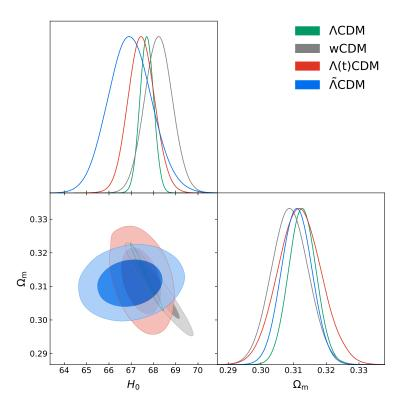


Figure 1. Observational constraints on H_0 and Ω_m (68.3% and 95.4% confidence level) in the Λ CDM, wCDM, $\Lambda(t)$ CDM, and $\tilde{\Lambda}$ CDM models using the CBS data. Here, H_0 is in units of km s⁻¹ Mpc⁻¹.

3. SNIa: We employ the SNIa Pantheon compilation [55] containing 1048 data points.

4. H_0 : The measurement result of $H_0 = (74.03 \pm 1.42) \text{ km s}^{-1} \text{Mpc}^{-1}$ from distance ladder given by the SH0ES team [2] is used as a Gaussian prior.

We use the Markov-chain Monte Carlo (MCMC) package CosmoMC [56] to perform the cosmological fits. We consider two data combinations in this work, namely, CMB+BAO+SN (abbreviated as CBS) and CBS+ H_0 (abbreviated as CBSH). It should be emphasized that Bayesian joint analyses cannot automatically show inconsistencies between datasets. However, for the purpose of investigating whether our models can relieve the tension or not, we still combine the local H_0 measurement with the CMB+BAO+SN dataset to perform joint analyses as conducted by some other researches [57–60].

Since the cosmological models have different numbers of free parameters, using only $\chi^2_{\rm min}$ values to compare models is obviously unfair. Thus we use Akaike information criterion (AIC) and Bayesian information criterion (BIC) to perform some punishments to the models having more parameters, which embodies the principle of Occam's Razor to some extent. We adopt AIC and BIC [61–64] given by

AIC
$$\equiv \chi^2 + 2d$$
, BIC $\equiv \chi^2 + d\ln N$, (3.1)

where d is the number of free parameters and N is the number of observational data points. The χ^2 functions for the two data combinations are given by

$$\chi^2 = \chi^2_{\rm CMB} + \chi^2_{\rm BAO} + \chi^2_{\rm SN}, \tag{3.2}$$

$$\chi^2 = \chi^2_{\rm CMB} + \chi^2_{\rm BAO} + \chi^2_{\rm SN} + \chi^2_{H_0}.$$
(3.3)

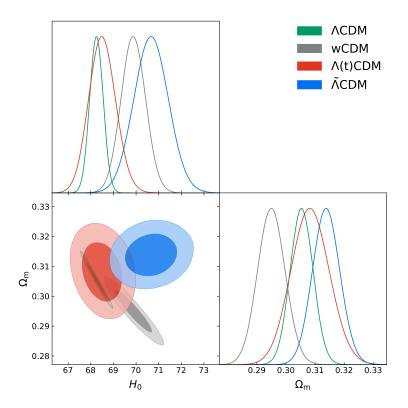


Figure 2. Observational constraints on H_0 and Ω_m (68.3% and 95.4% confidence level) in the Λ CDM, wCDM, Λ (t)CDM, and $\tilde{\Lambda}$ CDM models using the CBSH data combination. Here, H_0 is in units of km s⁻¹ Mpc⁻¹.

The Λ CDM model is taken as a benchmark model in the comparison, and thus its AIC and BIC values are set to be zero. For other cosmological models, only the differences from Λ CDM, Δ AIC= $\Delta \chi^2 + 2\Delta d$ and Δ BIC= $\Delta \chi^2 + \Delta d \ln N$, are important and should be considered.

4 Results and discussion

We show the posterior distributions of cosmological parameters in the Λ CDM model and the one-parameter extensions to Λ CDM in Figs. 1–3 and report the detailed results in Tabs. 1 and 2.

Fig. 1 and Table 1 show the results of using the CBS data to constrain the Λ CDM model and its one-parameter extensions, i.e., wCDM, $\Lambda(t)$ CDM, and $\tilde{\Lambda}$ CDM. We can see that, in this case, only wCDM can slightly alleviate the H_0 tension, with the best-fit value of H_0 equal to 68.25 km s⁻¹ Mpc⁻¹; $\Lambda(t)$ CDM and $\tilde{\Lambda}$ CDM even get smaller H_0 values (best-fit values), and they are equal to 67.49^{+0.81}_{-0.85} km s⁻¹ Mpc⁻¹ and 66.95^{+1.39}_{-1.35} km s⁻¹ Mpc⁻¹, respectively. This is because using the CBS data leads to the results (central values) of w < -1 in wCDM, $\beta > 0$ in $\Lambda(t)$ CDM, and $\delta_G > 0$ in $\tilde{\Lambda}$ CDM. It is known that the phantom energy case of w < -1 can lead to a larger H_0 . The cases of $\beta > 0$ in $\Lambda(t)$ CDM and $\delta_G > 0$ in $\tilde{\Lambda}$ CDM do not realize an effective phantom, but on the contrary they actually realize an effective quintessence, and thus in this situation $\Lambda(t)$ CDM and $\tilde{\Lambda}$ CDM cannot effectively alleviate the H_0 tension. We can see from Fig. 1 that basically both $\Lambda(t)$ CDM and $\tilde{\Lambda}$ CDM are in

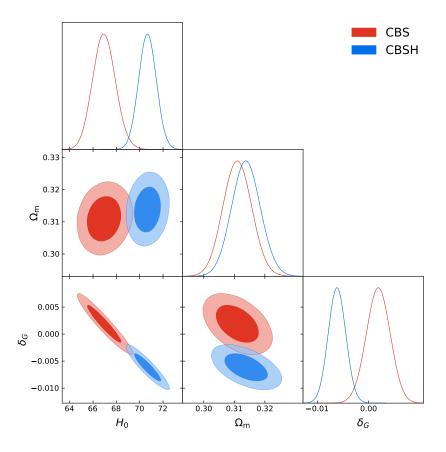


Figure 3. Observational constraints on H_0 , Ω_m , and δ_G (68.3% and 95.4% confidence level) in the $\tilde{\Lambda}$ CDM model using the CBS and CBSH data combinations. Here, H_0 is in units of km s⁻¹ Mpc⁻¹.

good agreement with the Λ CDM cosmology in the case of CBS constraint. In addition, from Table 1 we find that Λ CDM is the best one in fitting to the CBS data, and the other three extension models actually cannot provide a good fit to the CBS data, which can be seen from their large values of Δ AIC and Δ BIC.

However, when the H_0 direct measurement from the SH0ES team is added in the data combination, the situation will be dramatically changed. Now, we consider the CBS + H_0 data combination (also abbreviated as CBSH), and the constraint results are shown in Fig. 2 and Table 2. We find that in this case wCDM and Λ CDM can yield larger values of H_0 , but $\Lambda(t)$ CDM still cannot make H_0 larger. Actually, even though the H_0 prior is involved in the data combination, one cannot detect the coupling between vacuum energy and cold dark matter in $\Lambda(t)$ CDM; the constraint on β is $\beta = -0.0030 \pm 0.0062$. Therefore, $\Lambda(t)$ CDM cannot help alleviate the H_0 tension (the tension is still in 3.36 σ). Although wCDM slightly prefers a phantom energy with $w = -1.0832^{+0.0324}_{-0.0339}$, and the anti-correlation between w and H_0 can help relieve the H_0 tension, it still cannot lead to a large enough value of H_0 ; it gives $H_0 = 69.88^{+0.77}_{-0.76} \text{ km s}^{-1} \text{ Mpc}^{-1}$, and the tension is still in 2.57 σ . Evidently, the focus is on Λ CDM. When the H_0 prior is added in the data combination, Λ CDM yields a much larger H_0 , i.e., $H_0 = 70.69^{+1.06}_{-1.08} \text{ Mpc}^{-1}$, leading to the H_0 tension enormously relieved (the tension is now in 1.88 σ). This is owing to the fact that a non-zero δ_G is obtained in this case, i.e., $\delta_{\rm G} = -0.0062^{+0.0025}_{-0.0023}$. A negative $\delta_{\rm G}$ implies that the "cosmological constant" in ΛCDM becomes larger and larger with the cosmological evolution, and thus actually it is

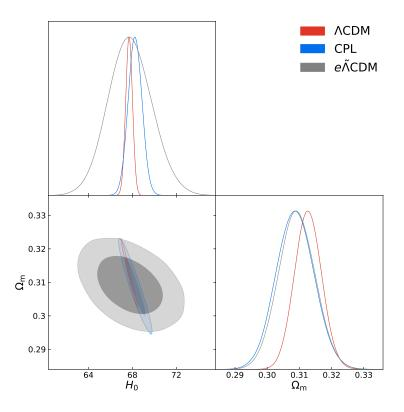


Figure 4. Observational constraints on H_0 and Ω_m (68.3% and 95.4% confidence level) in the Λ CDM, CPL, and $e\tilde{\Lambda}$ CDM models using the CBS data. Here, H_0 is in units of km s⁻¹ Mpc⁻¹.

an effective phantom providing stronger repulsive force driving the cosmic acceleration. The faster late-time cosmic expansion means a larger H_0 , and thus a more negative δ_G will yield a larger H_0 .

In Fig. 3, we compare the constraints from CBS and CBSH on Λ CDM. We can clearly see that, when the H_0 prior is added, the situation is dramatically changed, as the value of δ_G is changed from the case of consistent with 0 to the one with a negative value. The anticorrelation between δ_G and H_0 is also explicitly shown, and we can immediately find that a negative δ_G leads to a high value of H_0 . In the cases of CBS and CBSH, the H_0 tension is in 3.59σ and 1.88σ , respectively. In addition, it is easily found that, in the CBS case, $\tilde{\Lambda}$ CDM is not favored, but in the CBSH case, $\tilde{\Lambda}$ CDM is strongly preferred (see the negative values of Δ AIC and Δ BIC in Table 2). Therefore, for $\tilde{\Lambda}$ CDM, we find that δ_G is very sensitive to H_0 , and the local measurement of H_0 in the datasets becomes a dominant factor in the cosmological fit. But for $\Lambda(t)$ CDM, the coupling parameter β is not sensitive to H_0 . We can thus conclude that $\tilde{\Lambda}$ CDM as a kind of interacting dark energy model behaves much better than $\Lambda(t)$ CDM in the sense of resolving the H_0 tension.

Next, let us see the situation of the two-parameter extension models, i.e., the CPL and $e\tilde{\Lambda}CDM$ models. The main results are shown in Figs. 4–6 and Table 3. The comparison of CPL and $e\tilde{\Lambda}CDM$ is given in Figs. 4 and 5; Fig. 4 shows the case of CBS and Fig. 5 shows the case of CBSH. From Fig. 4, we find that in the CBS case neither CPL nor $e\tilde{\Lambda}CDM$ can effectively alleviate the H_0 tension. In this case in $e\tilde{\Lambda}CDM$ both δ_G and δ_{Λ} are well consistent with 0, and thus the value of H_0 cannot be increased (see Table 3 for detailed results). From Fig. 5, we find that, once the H_0 prior is added in the data combination, the

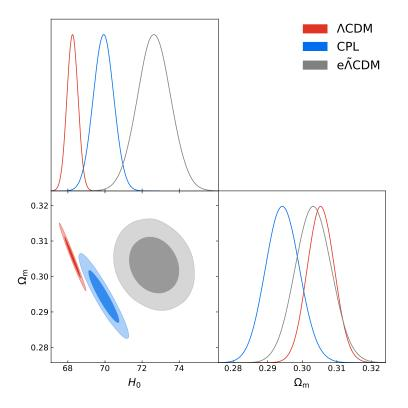


Figure 5. Observational constraints on H_0 and Ω_m (68.3% and 95.4% confidence level) in the Λ CDM, CPL, and $e\tilde{\Lambda}$ CDM models using the CBSH data. Here, H_0 is in units of km s⁻¹ Mpc⁻¹.

situation for $e\tilde{\Lambda}CDM$ is changed dramatically. In this case, we have $\delta_G = -0.0066^{+0.0023}_{-0.0022}$ and $\delta_{\Lambda} = -0.2832^{+0.1025}_{-0.0966}$, showing the results of $\delta_G < 0$ and $\delta_{\Lambda} < 0$ at the more than 2σ level. Hence, $e\tilde{\Lambda}CDM$ in the CBSH case can also yield an effective phantom behavior, which leads to a high value of H_0 , i.e., $H_0 = 72.69^{+1.23}_{-1.28}$ km s⁻¹ Mpc⁻¹. Therefore, in the CBSH case, $e\tilde{\Lambda}CDM$ can well resolve the H_0 tension, with the tension relieved to 0.71σ level. The comparison of the values of ΔAIC and ΔBIC is explicitly shown in Table 3, and we can see that the $e\tilde{\Lambda}CDM$ model in the CBSH case is the best one (with $\Delta AIC = -10.250$ and $\Delta BIC = -0.323$) in the sense of both relieving the H_0 tension and fitting to the observational data. In Fig. 6, for the constraints on $e\tilde{\Lambda}CDM$, we make a comparison for the cases of CBS and CBSH. From the posterior distributions of δ_G , δ_Λ , and H_0 , we can clearly see their shifts after the addition of the H_0 prior into the data combination.

5 Robustness of results

There may still be some concerns about the robustness of our results. The first concern could arise from the belief that baryons and radiation should receive less modifications than cold dark matter, i.e., the interaction between dark energy and radiation (or baryons) is tightly constrained. Using the CBS and CBSH datasets, we make several attempts to study how different values of δ_G associate to the matter and radiation terms in $E^2(z)$ in Eq. (2.4), to illustrate the effects of different components on the results. Indeed, we find that the coupling of cold dark matter and dark energy plays an important role in the interaction between matter and dark energy. Therefore, in this article, we present the results of the particular

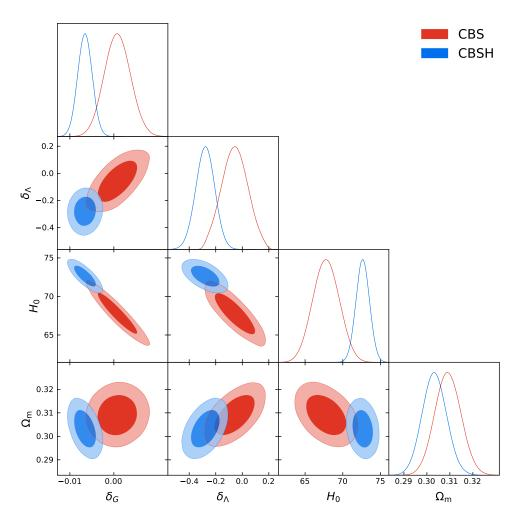


Figure 6. Observational constraints (68.3% and 95.4% confidence level) on H_0 , $\Omega_{\rm m}$, $\delta_{\rm G}$, and δ_{Λ} in the $e\tilde{\Lambda}$ CDM model using the CBS and CBSH data. Here, H_0 is in units of km s⁻¹ Mpc⁻¹.

case in which only cold dark matter and dark energy are interacting,

$$E^{2}(z) = \Omega_{\rm c}(1+z)^{(3-\delta_{\rm G})} + \Omega_{\rm b}(1+z)^{3} + \Omega_{\rm r}(1+z)^{4} + \Omega_{\Lambda}(1+z)^{\delta_{\Lambda}}.$$
 (5.1)

Namely, we only consider the corrections on the evolutions of cold dark matter and dark energy, and assume that $\delta_{\rm G}$ and δ_{Λ} are independent of each other, so the resulting model can be considered as a limiting case of the e Λ CDM model. Hereafter, this limiting e Λ CDM model is abbreviated as l Λ CDM.

The constraint results using the CBS and CBSH datasets are listed in Table 4. The $l\tilde{\Lambda}$ CDM model gives $H_0 = (68.06 \pm 1.36) \text{ km s}^{-1} \text{ Mpc}^{-1}$ with the CBS dataset and a relatively larger value $H_0 = 71.10^{+0.94}_{-1.07} \text{ km s}^{-1} \text{ Mpc}^{-1}$ with the CBSH dataset. The H_0 tension is relieved to 1.68σ with the CBSH dataset. This result implies that the interaction of dark energy and cold dark matter plays a dominant role in the background evolution of the $e\tilde{\Lambda}$ CDM model. Therefore, our models can still be effective in resolving the H_0 tension, even if the modifications of the evolutions of radiation and baryons are negligible.

The second concern is that we used the CMB distance prior to constrain the models rather than the full power spectrum of *Planck* 2018. In the following, we test the difference

Data	CBS		CB	SH
Model	CPL	$e\tilde{\Lambda}{ m CDM}$	CPL	$e \tilde{\Lambda} \text{CDM}$
Ω_b	$0.0481^{+0.0012}_{-0.0013}$	$0.0488^{+0.0036}_{-0.0035}$	$0.0457^{+0.0011}_{-0.0010}$	$0.0425^{+0.0015}_{-0.0014}$
Ω_c	$0.2603\substack{+0.0073\\-0.0069}$	$0.2604\substack{+0.0072\\-0.0073}$	$0.2478^{+0.0066}_{-0.0054}$	$0.2607\substack{+0.0072\\-0.0073}$
w_0	$-1.0439^{+0.0964}_{-0.0846}$	—	$-1.1216^{+0.0930}_{-0.0848}$	—
w_a	$0.0823\substack{+0.2852\\-0.3685}$	—	$0.1517\substack{+0.3113\\-0.3585}$	—
$\delta_{ m G}$	—	$0.0009\substack{+0.0042\\-0.0043}$	—	$-0.0066\substack{+0.0023\\-0.0022}$
δ_{Λ}	_	$-0.0525\substack{+0.1365\\-0.1466}$	_	$-0.2832\substack{+0.1025\\-0.0966}$
$H_0 \; [\mathrm{km \; s^{-1} \; Mpc^{-1}}]$	$68.23_{-0.86}^{+0.90}$	$67.71_{-2.40}^{+2.64}$	$69.98\substack{+0.71 \\ -0.81}$	$72.69^{+1.23}_{-1.28}$
$\Omega_{ m m}$	$0.3084\substack{+0.0083\\-0.0080}$	$0.3092\substack{+0.0078\\-0.0081}$	$0.2935\substack{+0.0075\\-0.0062}$	$0.3031\substack{+0.0073\\-0.0073}$
H_0 tension	3.47σ	2.18σ	2.51σ	0.71σ
$\chi^2_{ m min}$	1043.045	1043.037	1054.865	1047.409
ΔAIC	3.498	3.501	-2.794	-10.250
$\Delta \mathrm{BIC}$	13.431	13.423	7.133	-0.323

Table 3. The constraint results of parameters in the two-parameter extension models with the CBSand CBSH data.

Data	CBS	CBSH
$\delta_{ m G}$	$0.0007\substack{+0.0050\\-0.0047}$	$-0.0071\substack{+0.0041\\-0.0037}$
δ_{Λ}	$-0.0595^{+0.1431}_{-0.1403}$	$-0.3442^{+0.1143}_{-0.1056}$
$H_0 \; [\mathrm{km \; s^{-1} \; Mpc^{-1}}]$	68.06 ± 1.36	$71.10\substack{+0.94 \\ -1.07}$
$\Omega_{ m m}$	0.3090 ± 0.0080	$0.2973^{+0.0073}_{-0.0063}$

Table 4. The constraint results of $\delta_{\rm G}$, δ_{Λ} , H_0 , and $\Omega_{\rm m}$ in the $|\tilde{\Lambda}$ CDM model with the CBS and CBSH datasets.

of these two data in constraining the $e\tilde{\Lambda}CDM$ model. We use the MontePython code [65] to perform the MCMC analysis. We also use the two data combinations as above, i.e., CBS (full spectrum) and CBSH (full spectrum), in which the *Planck* TT,TE,EE+lowE+lensing data [1] are used as the CMB data, and other cosmological data are still the same as in Section 3.

We list the results in Table 5 and compare them with the previous results using distance prior of CMB in Table 3. We find that the mean values of parameters slightly shift and the errors greatly shrink. For the $e\Lambda$ CDM model, the CBS and CBS (full spectrum) datasets can give $H_0 = 67.71^{+2.64}_{-2.40}$ km s⁻¹ Mpc⁻¹ and $H_0 = (68.17 \pm 0.87)$ km s⁻¹ Mpc⁻¹, respectively; the CBSH and CBSH (full spectrum) datasets can give $H_0 = 72.69^{+1.23}_{-1.28}$ km s⁻¹ Mpc⁻¹ and $H_0 = (73.05 \pm 0.56)$ km s⁻¹ Mpc⁻¹, respectively. These results show that although the full

Data	CBS (full spectrum)		CBSH (ful	l spectrum)
Model	$\Lambda \mathrm{CDM}$	$e\tilde{\Lambda} {\rm CDM}$ model	$\Lambda \mathrm{CDM}$	$e \tilde{\Lambda} \text{CDM} \text{ model}$
$\delta_{ m G}$	_	0.00030 ± 0.00101	_	$-0.00387^{+0.00054}_{-0.00072}$
δ_Λ	_	-0.1102 ± 0.1201	_	$-0.2511\substack{+0.0162\\-0.0183}$
$H_0 \; [\mathrm{km \; s^{-1} \; Mpc^{-1}}]$	67.71 ± 0.41	68.17 ± 0.87	68.01 ± 0.40	73.05 ± 0.56
$\Omega_{ m m}$	0.3108 ± 0.0055	0.3075 ± 0.0080	0.3068 ± 0.0053	$0.2724\substack{+0.0052\\-0.0045}$
σ_8	0.8111 ± 0.0061	0.8150 ± 0.0121	0.8099 ± 0.0060	0.8720 ± 0.0090
S_8	0.8263 ± 0.0102	0.8252 ± 0.0132	0.8194 ± 0.0101	0.8310 ± 0.0110

Table 5. The constraint results of $\delta_{\rm G}$, δ_{Λ} , H_0 , $\Omega_{\rm m}$, σ_8 , and S_8 in the Λ CDM model and the $e\tilde{\Lambda}$ CDM model with the CBS (full spectrum) and CBSH (full spectrum) datasets.

power spectrum data of CMB can provide more information than the distance prior, the main conclusions still hold.

There is another tension between the *Planck* base- Λ CDM cosmology and galaxy clustering of the matter fluctuations. As a result of the full CMB anisotropies data, the amplitude of the matter power spectrum σ_8 and its related parameter $S_8 = \sigma_8 (\Omega_m/0.3)^{0.5}$ can be constrained and the σ_8/S_8 tension can also be evaluated.

We discuss the σ_8/S_8 tension in the CBSH (full spectrum) dataset, because the e Λ CDM model can effectively relieve the H_0 tension in this dataset. The CBSH (full spectrum) dataset gives $\sigma_8 = 0.8099 \pm 0.0060$ and $S_8 = 0.8194 \pm 0.0101$ in the Λ CDM model and $\sigma_8 = 0.8720 \pm 0.0090$ and $S_8 = 0.8310 \pm 0.0110$ in the e Λ CDM model. We find that the value of σ_8 in the e Λ CDM model increases than that in the Λ CDM model, but the value of S_8 only slightly changes because Ω_m tends to decrease in the e Λ CDM model. We compare with the results from the combination of the KiDS/Viking and SDSS data, $\sigma_8 = 0.760^{+0.020}_{-0.020}$ and $S_8 = 0.766^{+0.020}_{-0.014}$ [66]. In the Λ CDM model, the σ_8 and S_8 tensions are in 2.36 σ and 2.44 σ , respectively, while the ones in the e Λ CDM model are in 4.26 σ and 3.21 σ , respectively.

As a crosscheck, we also compare our constraint results with the results in the literature [1, 43, 67] and find that they are statistically consistent. For example, in the wCDM model, we obtain $H_0 = 68.25^{+0.87}_{-0.89}$ km s⁻¹ Mpc⁻¹ using the CBS data as shown in Table 1, and Ref. [1] gives $H_0 = (68.34 \pm 0.81)$ km s⁻¹ Mpc⁻¹ using the Planck 2018 TT,TE,EE+lowE+lensing+BAO+Pantheon data. Moreover, in the $\Lambda(t)$ CDM model, we obtain $H_0 = 68.50^{+0.85}_{-0.82}$ km s⁻¹ Mpc⁻¹ using the CBSH data as shown in Table 2, and Ref. [43] gives $H_0 = (69.36 \pm 0.82)$ km s⁻¹ Mpc⁻¹ using also the CBSH data, but in which the Planck 2015 data and an earlier local H_0 measurement are used. Through all these tests of the robustness of the results, we further confirm that our models are helpful to relieve the H_0 tension.

6 Conclusion

In this work, we consider a phenomenological cosmological model motivated by the asymptotic safety of gravitational field theory. In this model, the matter and radiation densities and the cosmological constant receive a correction parametrized by the parameters δ_G

and δ_{Λ} , leading to that both the evolutions of the matter and radiation densities and the cosmological constant slightly deviate from the standard forms. Actually, this model can be explained by the scenario of vacuum energy interacting with matter and radiation. Furthermore, we consider two cases of the model: (i) $\tilde{\Lambda}$ CDM with one additional free parameter δ_G , in which δ_G and δ_{Λ} are related by a low-redshift limit relation and (ii) $\tilde{\Lambda}$ CDM with two additional free parameters δ_G and δ_{Λ} independent of each other. We use the current observational data (CBS and CBSH) to constrain the models.

We find that, when using the CBS data, neither Λ CDM nor $\epsilon\Lambda$ CDM can effectively alleviate the H_0 tension. In this case, we obtain that both δ_G and δ_{Λ} are around 0, and thus the models are well consistent with Λ CDM. Actually, in this case, the CBS data prefer Λ CDM more over Λ CDM and $\epsilon\Lambda$ CDM.

However, when the direct measurement of H_0 by the SH0ES team is added in the data combination (i.e., CBSH is considered), the situation is dramatically changed. We find that in this case both $\delta_G < 0$ and $\delta_\Lambda < 0$ are obtained at the more than 2σ significance. We find that, when using the CBSH data to constrain Λ CDM and $e\Lambda$ CDM, the H_0 tension can be greatly relieved. In particular, for example, in the case of $e\Lambda$ CDM, the H_0 tension can be resolved to 0.71σ . In addition, through an analysis of model selection using the information criteria, we find that the CBSH data prefer $e\Lambda$ CDM over Λ CDM. We also perform some tests on the robustness of our results, including a limiting case in which the modifications of the evolutions of radiation and baryons are negligible, a comparison of using the CMB distance prior and the full power spectrum of *Planck* 2018 to constrain parameters, and a crosscheck with the previous results in other works. These tests confirm our results, so we can conclude that, from a comprehensive analysis, $e\Lambda$ CDM as an interacting dark energy model is much better than $\Lambda(t)$ CDM in the sense of both relieving the H_0 tension and fitting to the current observational data.

Acknowledgments

This work was supported by the National Natural Science Foundation of China (Grant Nos. 11975072, 11875102, 11835009, and 11690021), the Liaoning Revitalization Talents Program (Grant No. XLYC1905011), the Fundamental Research Funds for the Central Universities (Grant No. N2005030), and the Top-Notch Young Talents Program of China (Grant No. W02070050).

References

- N. Aghanim *et al.* [Planck], Astron. Astrophys. **641** (2020), A6 doi:10.1051/0004-6361/201833910 [arXiv:1807.06209 [astro-ph.CO]].
- [2] A. G. Riess, S. Casertano, W. Yuan, L. M. Macri and D. Scolnic, Astrophys. J. 876, no. 1, 85 (2019) doi:10.3847/1538-4357/ab1422 [arXiv:1903.07603 [astro-ph.CO]].
- [3] F. Beutler *et al.*, Mon. Not. Roy. Astron. Soc. **416**, 3017 (2011) doi:10.1111/j.1365-2966.2011.19250.x [arXiv:1106.3366 [astro-ph.CO]].
- [4] A. J. Ross, L. Samushia, C. Howlett, W. J. Percival, A. Burden and M. Manera, Mon. Not. Roy. Astron. Soc. 449, no. 1, 835 (2015) doi:10.1093/mnras/stv154 [arXiv:1409.3242 [astro-ph.CO]].
- [5] S. Alam *et al.* [BOSS Collaboration], Mon. Not. Roy. Astron. Soc. **470**, no. 3, 2617 (2017) doi:10.1093/mnras/stx721 [arXiv:1607.03155 [astro-ph.CO]].

- [6] E. Di Valentino, O. Mena, S. Pan, L. Visinelli, W. Yang, A. Melchiorri, D. F. Mota, A. G. Riess and J. Silk, [arXiv:2103.01183 [astro-ph.CO]].
- [7] L. Verde, T. Treu and A. G. Riess, Nature Astron. 3, 891 doi:10.1038/s41550-019-0902-0
 [arXiv:1907.10625 [astro-ph.CO]].
- [8] E. Di Valentino, Nature Astron. 1 (2017) no.9, 569-570 doi:10.1038/s41550-017-0236-8 [arXiv:1709.04046 [physics.pop-ph]].
- [9] E. Di Valentino, L. A. Anchordoqui, O. Akarsu, Y. Ali-Haimoud, L. Amendola, N. Arendse, M. Asgari, M. Ballardini, S. Basilakos and E. Battistelli, *et al.* [arXiv:2008.11284 [astro-ph.CO]].
- [10] W. L. Freedman, Nature Astron. 1 (2017), 0121 doi:10.1038/s41550-017-0121
 [arXiv:1706.02739 [astro-ph.CO]].
- [11] A. G. Riess, Nature Rev. Phys. 2 (2019) no.1, 10-12 doi:10.1038/s42254-019-0137-0
 [arXiv:2001.03624 [astro-ph.CO]].
- [12] D. N. Spergel, R. Flauger and R. Hložek, Phys. Rev. D 91 (2015) no.2, 023518 doi:10.1103/PhysRevD.91.023518 [arXiv:1312.3313 [astro-ph.CO]].
- [13] G. E. Addison, Y. Huang, D. J. Watts, C. L. Bennett, M. Halpern, G. Hinshaw and J. L. Weiland, Astrophys. J. 818, no. 2, 132 (2016) doi:10.3847/0004-637X/818/2/132 [arXiv:1511.00055 [astro-ph.CO]].
- [14] N. Aghanim *et al.* [Planck Collaboration], Astron. Astrophys. **607**, A95 (2017) doi:10.1051/0004-6361/201629504 [arXiv:1608.02487 [astro-ph.CO]].
- [15] G. Efstathiou, Mon. Not. Roy. Astron. Soc. 440, no. 2, 1138 (2014) doi:10.1093/mnras/stu278 [arXiv:1311.3461 [astro-ph.CO]].
- [16] W. Cardona, M. Kunz and V. Pettorino, JCAP **1703**, 056 (2017) doi:10.1088/1475-7516/2017/03/056 [arXiv:1611.06088 [astro-ph.CO]].
- [17] B. R. Zhang, M. J. Childress, T. M. Davis, N. V. Karpenka, C. Lidman, B. P. Schmidt and M. Smith, Mon. Not. Roy. Astron. Soc. 471, no. 2, 2254 (2017) doi:10.1093/mnras/stx1600 [arXiv:1706.07573 [astro-ph.CO]].
- [18] B. Follin and L. Knox, Mon. Not. Roy. Astron. Soc. 477, no. 4, 4534 (2018) doi:10.1093/mnras/sty720 [arXiv:1707.01175 [astro-ph.CO]].
- [19] C. D. Huang, A. G. Riess, W. Yuan, L. M. Macri, N. L. Zakamska, S. Casertano, P. A. Whitelock, S. L. Hoffmann, A. V. Filippenko and D. Scolnic, doi:10.3847/1538-4357/ab5dbd [arXiv:1908.10883 [astro-ph.CO]].
- [20] W. Yuan, A. G. Riess, L. M. Macri, S. Casertano and D. Scolnic, Astrophys. J. 886 (2019), 61 doi:10.3847/1538-4357/ab4bc9 [arXiv:1908.00993 [astro-ph.GA]].
- [21] K. C. Wong, S. H. Suyu, G. C. F. Chen, C. E. Rusu, M. Millon, D. Sluse, V. Bonvin, C. D. Fassnacht, S. Taubenberger and M. W. Auger, *et al.* Mon. Not. Roy. Astron. Soc. **498** (2020) no.1, 1420-1439 doi:10.1093/mnras/stz3094 [arXiv:1907.04869 [astro-ph.CO]].
- [22] D. W. Pesce, J. A. Braatz, M. J. Reid, A. G. Riess, D. Scolnic, J. J. Condon, F. Gao, C. Henkel, C. M. V. Impellizzeri and C. Y. Kuo, *et al.* Astrophys. J. Lett. **891** (2020) no.1, L1 doi:10.3847/2041-8213/ab75f0 [arXiv:2001.09213 [astro-ph.CO]].
- [23] J. B. Jensen, J. L. Tonry and G. A. Luppino, Astrophys. J. 505 (1998), 111 doi:10.1086/306163 [arXiv:astro-ph/9804169 [astro-ph]].
- [24] B. P. Abbott et al. [LIGO Scientific, Virgo, 1M2H, Dark Energy Camera GW-E, DES, DLT40, Las Cumbres Observatory, VINROUGE and MASTER], Nature 551 (2017) no.7678, 85-88 doi:10.1038/nature24471 [arXiv:1710.05835 [astro-ph.CO]].

- [25] R. Jimenez and A. Loeb, Astrophys. J. 573 (2002), 37-42 doi:10.1086/340549
 [arXiv:astro-ph/0106145 [astro-ph]].
- M. Moresco, L. Pozzetti, A. Cimatti, R. Jimenez, C. Maraston, L. Verde, D. Thomas, A. Citro, R. Tojeiro and D. Wilkinson, JCAP 05 (2016), 014 doi:10.1088/1475-7516/2016/05/014
 [arXiv:1601.01701 [astro-ph.CO]].
- [27] J. Schombert, S. McGaugh and F. Lelli, Astron. J. 160 (2020) no.2, 71 doi:10.3847/1538-3881/ab9d88 [arXiv:2006.08615 [astro-ph.CO]].
- [28] M. Li, X. D. Li, Y. Z. Ma, X. Zhang and Z. Zhang, JCAP 1309, 021 (2013) doi:10.1088/1475-7516/2013/09/021 [arXiv:1305.5302 [astro-ph.CO]].
- [29] D. Camarena and V. Marra, Phys. Rev. D 98, no. 2, 023537 (2018) doi:10.1103/PhysRevD.98.023537 [arXiv:1805.09900 [astro-ph.CO]].
- [30] V. Salvatelli, A. Marchini, L. Lopez-Honorez and O. Mena, Phys. Rev. D 88, no. 2, 023531 (2013) doi:10.1103/PhysRevD.88.023531 [arXiv:1304.7119 [astro-ph.CO]].
- [31] A. A. Costa, X. D. Xu, B. Wang, E. G. M. Ferreira and E. Abdalla, Phys. Rev. D 89, no. 10, 103531 (2014) doi:10.1103/PhysRevD.89.103531 [arXiv:1311.7380 [astro-ph.CO]].
- [32] W. Yang, S. Pan and D. F. Mota, Phys. Rev. D 96, no. 12, 123508 (2017) doi:10.1103/PhysRevD.96.123508 [arXiv:1709.00006 [astro-ph.CO]].
- [33] E. Di Valentino, S. Pan, W. Yang and L. A. Anchordoqui, [arXiv:2102.05641 [astro-ph.CO]].
- [34] W. Yang, S. Pan, E. Di Valentino, O. Mena and A. Melchiorri, [arXiv:2101.03129 [astro-ph.CO]].
- [35] E. Di Valentino, A. Melchiorri and O. Mena, Phys. Rev. D 96, no. 4, 043503 (2017) doi:10.1103/PhysRevD.96.043503 [arXiv:1704.08342 [astro-ph.CO]].
- G. B. Zhao, M. Raveri, L. Pogosian, Y. Wang, R. G. Crittenden, W. J. Handley,
 W. J. Percival, F. Beutler, J. Brinkmann and C. H. Chuang, *et al.* Nature Astron. 1 (2017) no.9, 627-632 doi:10.1038/s41550-017-0216-z [arXiv:1701.08165 [astro-ph.CO]].
- [37] M. Martinelli and I. Tutusaus, Symmetry 11 (2019) no.8, 986 doi:10.3390/sym11080986 [arXiv:1906.09189 [astro-ph.CO]].
- [38] G. Alestas, L. Kazantzidis and L. Perivolaropoulos, Phys. Rev. D 101 (2020) no.12, 123516 doi:10.1103/PhysRevD.101.123516 [arXiv:2004.08363 [astro-ph.CO]].
- [39] E. Di Valentino, Mon. Not. Roy. Astron. Soc. 502 (2021) no.2, 2065-2073 doi:10.1093/mnras/stab187 [arXiv:2011.00246 [astro-ph.CO]].
- [40] G. Efstathiou, [arXiv:2007.10716 [astro-ph.CO]].
- [41] W. Yang, E. Di Valentino, S. Pan, Y. Wu and J. Lu, Mon. Not. Roy. Astron. Soc. 501 (2021) no.4, 5845-5858 doi:10.1093/mnras/staa3914 [arXiv:2101.02168 [astro-ph.CO]].
- [42] Q. G. Huang and K. Wang, Eur. Phys. J. C 76 (2016) no.9, 506 doi:10.1140/epjc/s10052-016-4352-x [arXiv:1606.05965 [astro-ph.CO]].
- [43] R. Y. Guo, J. F. Zhang and X. Zhang, JCAP 02 (2019), 054 doi:10.1088/1475-7516/2019/02/054 [arXiv:1809.02340 [astro-ph.CO]].
- [45] S. Weinberg, Phys. Rev. D 81 (2010), 083535 doi:10.1103/PhysRevD.81.083535 [arXiv:0911.3165 [hep-th]].
- [46] D. Bégué, C. Stahl and S. S. Xue, Nucl. Phys. B 940 (2019), 312-320 doi:10.1016/j.nuclphysb.2019.01.001 [arXiv:1702.03185 [astro-ph.CO]].

- [47] S. S. Xue, [arXiv:2006.15622 [gr-qc]].
- [48] S. S. Xue, [arXiv:1910.03938 [gr-qc]].
- [49] M. Chevallier and D. Polarski, Int. J. Mod. Phys. D 10, 213 (2001) doi:10.1142/S0218271801000822 [gr-qc/0009008].
- [50] E. V. Linder, Phys. Rev. Lett. 90, 091301 (2003) doi:10.1103/PhysRevLett.90.091301 [astro-ph/0208512].
- [51] R. Y. Guo, Y. H. Li, J. F. Zhang and X. Zhang, JCAP **1705**, 040 (2017) doi:10.1088/1475-7516/2017/05/040 [arXiv:1702.04189 [astro-ph.CO]].
- [52] L. Feng, J. F. Zhang and X. Zhang, Phys. Dark Univ., 100261 [Phys. Dark Univ. 23, 100261 (2019)] doi:10.1016/j.dark.2018.100261 [arXiv:1712.03148 [astro-ph.CO]].
- [53] R. Y. Guo, J. F. Zhang and X. Zhang, Chin. Phys. C 42, no. 9, 095103 (2018) doi:10.1088/1674-1137/42/9/095103 [arXiv:1803.06910 [astro-ph.CO]].
- [54] L. Chen, Q. G. Huang and K. Wang, JCAP 02 (2019), 028 doi:10.1088/1475-7516/2019/02/028 [arXiv:1808.05724 [astro-ph.CO]].
- [55] D. M. Scolnic *et al.*, Astrophys. J. **859**, no. 2, 101 (2018) doi:10.3847/1538-4357/aab9bb [arXiv:1710.00845 [astro-ph.CO]].
- [56] A. Lewis and S. Bridle, Phys. Rev. D 66, 103511 (2002) doi:10.1103/PhysRevD.66.103511 [astro-ph/0205436].
- [57] V. Poulin, T. L. Smith, T. Karwal and M. Kamionkowski, Phys. Rev. Lett. **122** (2019) no.22, 221301 doi:10.1103/PhysRevLett.122.221301 [arXiv:1811.04083 [astro-ph.CO]].
- [58] P. Agrawal, F. Y. Cyr-Racine, D. Pinner and L. Randall, [arXiv:1904.01016 [astro-ph.CO]].
- [59] M. X. Lin, G. Benevento, W. Hu and M. Raveri, Phys. Rev. D 100 (2019) no.6, 063542 doi:10.1103/PhysRevD.100.063542 [arXiv:1905.12618 [astro-ph.CO]].
- [60] E. Di Valentino, A. Melchiorri, O. Mena and S. Vagnozzi, Phys. Rev. D 101 (2020) no.6, 063502 doi:10.1103/PhysRevD.101.063502 [arXiv:1910.09853 [astro-ph.CO]].
- [61] M. Szydłowski, A. Krawiec, A. Kurek and M. Kamionka, Eur. Phys. J. C 75 (2015) no.99, 5 doi:10.1140/epjc/s10052-014-3236-1 [arXiv:0801.0638 [astro-ph]].
- [62] S. del Campo, J. C. Fabris, R. Herrera and W. Zimdahl, Phys. Rev. D 83 (2011), 123006 doi:10.1103/PhysRevD.83.123006 [arXiv:1103.3441 [astro-ph.CO]].
- [63] D. Huterer, D. Shafer, D. Scolnic and F. Schmidt, JCAP 05 (2017), 015 doi:10.1088/1475-7516/2017/05/015 [arXiv:1611.09862 [astro-ph.CO]].
- [64] A. R. Liddle, Mon. Not. Roy. Astron. Soc. 351 (2004), L49-L53 doi:10.1111/j.1365-2966.2004.08033.x [arXiv:astro-ph/0401198 [astro-ph]].
- [65] B. Audren, J. Lesgourgues, K. Benabed and S. Prunet, JCAP 02 (2013), 001 doi:10.1088/1475-7516/2013/02/001 [arXiv:1210.7183 [astro-ph.CO]].
- [66] C. Heymans, T. Tröster, M. Asgari, C. Blake, H. Hildebrandt, B. Joachimi, K. Kuijken, C. A. Lin, A. G. Sánchez and J. L. van den Busch, et al. Astron. Astrophys. 646 (2021), A140 doi:10.1051/0004-6361/202039063 [arXiv:2007.15632 [astro-ph.CO]].
- [67] D. Camarena and V. Marra, doi:10.1093/mnras/stab1200 [arXiv:2101.08641 [astro-ph.CO]].