Continual Learning of Generative Models with Limited Data: From Wasserstein-1 Barycenter to Adaptive Coalescence

Mehmet Dedeoglu¹ Sen Lin¹ Zhaofeng Zhang¹ Junshan Zhang¹

Abstract

Learning generative models is challenging for a network edge node with limited data and computing power. Since tasks in similar environments share model similarity, it is plausible to leverage pre-trained generative models from the cloud or other edge nodes. Appealing to optimal transport theory tailored towards Wasserstein-1 generative adversarial networks (WGAN), this study aims to develop a framework which systematically optimizes continual learning of generative models using local data at the edge node while exploiting adaptive coalescence of pre-trained generative models. Specifically, by treating the knowledge transfer from other nodes as Wasserstein balls centered around their pre-trained models, continual learning of generative models is cast as a constrained optimization problem, which is further reduced to a Wasserstein-1 barycenter problem. A two-stage approach is devised accordingly: 1) The barycenters among the pre-trained models are computed offline, where displacement interpolation is used as the theoretic foundation for finding adaptive barycenters via a "recursive" WGAN configuration; 2) the barycenter computed offline is used as meta-model initialization for continual learning and then fast adaptation is carried out to find the generative model using the local samples at the target edge node. Finally, a weight ternarization method, based on joint optimization of weights and threshold for quantization, is developed to compress the generative model further.

1. Introduction

The past few years have witnessed an explosive growth of Internet of Things (IoT) devices at the network edge. On the grounds that the cloud has abundant computing resources, the conventional method for AI at the network edge is that the cloud trains the AI models with the data uploaded from edge devices, and then pushes the models back to the edge for on-device inference (e.g., Google Edge TPU). However, an emerging view is that this approach suffers from overwhelming communication overhead incurred by the data transmission from edge devices to the cloud, as well as potential privacy leakage. It is therefore of great interest to obtain generative models for the edge data, because they require a smaller number of parameters than the data volume and it is much more parsimonious compared to sending the edge data to the cloud, and further they can also help to preserve data privacy. Taking a forward-looking view, this study focuses on continual learning of generative models at edge nodes.

There are a variety of edge devices and edge servers, ranging from self-driving cars to robots, from 5G base station servers to mobile phones. Many edge AI applications (e.g., autonomous driving, smart robots, safety-critical health applications, and augmented/virtual reality) require edge intelligence and continual learning capability via fast adaptation with local data samples so as to adapt to dynamic application environments. Although deep generative models can parametrize high dimensional data samples at edge nodes effectively, it is often not feasible for a single edge server to train a deep generative model from scratch, which would otherwise require humongous training data and high computational power (Yonetani et al., 2019; Wang et al., 2018b; 2020). A general consensus is that learning tasks across different edge nodes often share some model similarity. For instance, different robots may perform similar coordination behaviors according to the environment changes. With this sight, we advocate that the pre-trained generative models from other edge nodes are utilized to speed up the learning at a given edge node, and seek to answer the following critical questions: (1) "What is the right abstraction of knowledge from multiple pre-trained models for continual learning?' and (2) "How can an edge server leverage this knowledge for continual learning of a generative model?"

The key to answering the first question lies in efficient model fusion of multiple pre-trained generative models. A common approach is the *ensemble method* (Breiman, 1996;

¹School of Electrical, Computer and Energy Engineering, Arizona State University, Tempe, AZ, USA. Correspondence to: Mehmet Dedeoglu <mdedeogl@asu.edu>.



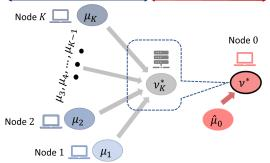


Figure 1. Continual learning of generative models based on coalescence of pre-trained generative models $\{\mu_k, k = 1, ..., K\}$ and local dataset at Node 0 (denoted by $\hat{\mu}_0$).

Schapire, 1999) where the outputs of different models are aggregated to improve the prediction performance. However, this requires the edge server to maintain all the pretrained models and run each of them, which would outweigh the resources available at edge servers. Another way for model fusion is direct weight averaging (Smith & Gashler, 2017; Leontev et al., 2020). Because the weights in neural networks are highly redundant and no one-to-one correspondence exists between the weights of two different neural networks, this method is known to yield poor performance even if the networks represent the same function of the input. As for the second question, Transfer Learning is a promising learning paradigm where an edge node incorporates the knowledge from the cloud or another node with its local training samples. (Wang et al., 2018b; 2020; Yonetani et al., 2019). Notably, recent work on Transferring GANs (Wang et al., 2018b) proposed several transfer configurations to leverage pre-trained GANs to accelerate the learning process. However, since the transferred GAN is used only as initialization, Transferring GANs suffers from catastrophic forgetting.

To tackle these challenges, this work aims to develop a framework which explicitly optimizes the continual learning of generative models for the edge, based on the adaptive coalescence of pre-trained generative models from other edge nodes, using optimal transport theory tailored towards GANs. To mitigate the mode collapse problem due to the vanishing gradients, multiple GAN configurations have been proposed based on the Wasserstein-*p* metric W_p , including Wasserstein-1 distance (Arjovsky et al., 2017) and Wasserstein-2 distance (Leygonie et al., 2019; Liu et al., 2019). Despite Wasserstein-2 GANs are analytically tractable, the corresponding implementation often requires regularization and is often outperformed by the Wasserstein-1 GAN (W1GAN). With this insight, in this paper we focus on the W1GAN (WGAN refers to W1GAN throughout).

Specifically, we consider a setting where an edge node, denoted Node 0, aims to learn a generative model. It has been shown that training a WGAN is intimately related to finding a distribution minimizing the Wasserstein distance from the underlying distribution μ_0 (Arora et al., 2017). In practice, an edge node has only a limited number of samples with empirical distribution $\hat{\mu}_0$, which is distant from μ_0 . A naive approach is to train a WGAN based on the limited local samples only, which can be captured via the optimization problem given by $\min_{\nu \in \mathcal{P}} W_1(\nu, \hat{\mu}_0)$, with $W_1(\cdot, \cdot)$ being the Wasserstein-1 distance between two distributions. The best possible outcome of solving this optimization problem can generate a distribution very close to $\hat{\mu}_0$, which however could still be far away from the true distribution μ_0 . Clearly, training a WGAN simply based on the limited local samples at an edge node would not work well.

As alluded to earlier, learning tasks across different edge nodes may share model similarity. To facilitate the continual learning at Node 0, pre-trained generative models from other related edge nodes can be leveraged via knowledge transfer. Without loss of generality, we assume that there are a set \mathcal{K} of K edge nodes with pre-trained generative models. Since one of the most appealing benefits of WGANs is the ability to continuously estimate the Wasserstein distance during training (Arjovsky et al., 2017), we assume that the knowledge transfer from Node k to Node 0 is in the form of a Wasserstein ball with radius η_k centered around its pre-trained generative model μ_k at Node k, for k =1,..., K. Intuitively, radius η_k represents the relevance (hence utility) of the knowledge transfer, and the smaller it is, the more informative the corresponding Wasserstein ball is. Building on this knowledge transfer model, we treat the continual learning problem at Node 0 as the coalescence of K generative models and empirical distribution $\hat{\mu}_0$ (Figure 1), and cast it as the following constrained optimization problem:

$$\min_{\nu \in \mathcal{P}} W_1(\nu, \hat{\mu}_0), \text{ s.t. } W_1(\nu, \mu_k) \le \eta_k, \forall k \in \mathcal{K}.$$
(1)

Observe that the constraints in problem (1) dictate that the optimal coalesced generative model, denoted by ν^* , lies within the intersection of K Wasserstein balls (centered around $\{\mu_k\}$), exploiting the knowledge transfer systematically. It is worth noting that the optimization problem (1) can be extended to other distance functionals, e.g., Jensen-Shannon divergence.

The contributions of this work are summarized as follows.

1) We propose a systematic framework to enable continual learning of generative models via adaptive coalescence of pre-trained generative models from other edge nodes and local samples at Node 0. In particular, by treating the knowledge transferred from each node as a Wasserstein ball cen-

22	Q	R	\mathcal{D}	0	9	9	9	0	9	9	9	9)
22	2	2	2	2	2	2	2	2	2	2	9	2	$\{I$
22	2	2	à	à	à	à		9		2		9)
22													
29													

Figure 2. The illustrations of image morphing using 3 different techniques: *I*) Barycentric fast adaptation, *II*) Transferring GANs and *III*) Ensemble method. 5000 samples from classes "2" and "9" in MNIST are used in experiments and horizontal axis represents training iterations.

tered around its local pre-trained generative model, we cast the problem as a constrained optimization problem which optimizes the continual learning of generative models.

2) Applying Lagrangian relaxation to (1), we reduce the optimization problem to finding a Wasserstein-1 barycenter of K + 1 probability measures, among which K of them are pre-trained generative models and the last one is the empirical distribution (not a generative model though) corresponding to local data samples at Node 0. We propose a *barycentric fast adaptation approach* to efficiently solve the barycenter problem, where the barycenter ν_K^* for the K pre-trained generative models is found recursively offline in the cloud, and then the barycenter between the empirical distribution $\hat{\mu}_0$ of Node 0 and ν_K^* is solved via fast adaptation at Node 0. A salient feature in this proposed barycentric approach is that generative replay, enabled by pre-trained GANs, is used to annihilate catastrophic forgetting.

3) It is known that the Wasserstein-1 barycenter is notoriously difficult to analyze, partly because of the existence of infinitely many minimizers of the Monge Problem. Appealing to optimal transport theory, we use displacement interpolation as the theoretic foundation to devise recursive algorithms for finding adaptive barycenters, which ensures the resulting barycenters lie in the baryregion.

4) From the implementation perspective, we introduce a "recursive" WGAN configuration, where a 2-discriminator WGAN is used per recursive step to find adaptive barycenters sequentially. Then the resulting barycenter in offline training is treated as the meta-model initialization and fast adaptation is carried out to find the generative model using the local samples at Node 0. A weight ternarization method, based on joint optimization of weights and threshold for quantization, is developed to compress the generative model and enable efficient edge learning. Extensive experiments corroborate the efficacy of the proposed framework for fast edge learning of generative models.

The proposed barycentric fast adaptation approach is useful for many applications, including image morphing (Simon & Aberdam, 2020), clustering (Cuturi & Doucet, 2014), super resolution (Ledig et al., 2017) and privacy-aware synthetic data generation (Shrivastava et al., 2017) at edge nodes. To get a more concrete sense, Figure 2 illustrates a comparison of image morphing using three methods, namely *barycentric fast adaptation, Transferring GANs* and *ensemble*. Observe that Transferring GANs quickly morphs images from class "2" to class "9", but forgetting the previous knowledge. In contrast, barycentric fast adaptation morphs class "2" to a barycenter model between the two classes "2" and "9," because it uses generative replay in the training (we will elaborate further on this in the WGAN configuration), thus mitigating catastrophic forgetting. The ensemble method learns both classes "2" and "9" at the end, but its morphing process takes longer.

2. Related Work

Optimal transport theory has recently been studied for deep learning applications (see, e.g., (Brenier, 1991; Ambrosio et al., 2008; Villani, 2008)). (Agueh & Carlier, 2011) has developed an analytical solution to the Wasserstein barycenter problem. Aiming to solve the Wasserstein barycenter problem, (Cuturi, 2013; Cuturi & Doucet, 2014; Cuturi & Peyré, 2016) proposed smoothing through entropy regularization for the discrete setting, based on linear programming. (Srivastava et al., 2015) employed posterior sampling algorithms in studying Wasserstein barycenters, and (Anderes et al., 2016) characterized Wasserstein barycenters for the discrete setting (cf. (Staib et al., 2017; Ye et al., 2017; Singh & Jaggi, 2019)). GANs (Goodfellow et al., 2014) have recently emerged as a powerful deep learning tool for obtaining generative models. Recent work (Arjovsky et al., 2017) has introduced Wasserstein metric in GANs, which can help mitigate the vanishing gradient issue to avoid mode collapse. Though gradient clipping is applied to ensure 1-Lipschitz conditions, it may still lead to non-convergence. (Gulrajani et al., 2017) proposed to use gradient penalty to overcome the shortcomings due to weight clipping. Using optimal transport theory, recent advances of Wasserstein GANs have shed light on understanding generative models. Recent works (Leygonie et al., 2019; Liu et al., 2019) proposed two distinct transport theory based GANs using 2-Wasserstein distance. Furthermore, (Lei et al., 2017) devised an computationally efficient method for computing the generator when the cost function is convex. In contrast, for the Wasserstein-1 GAN, the corresponding discriminator may constitute one of infinitely many optimal maps from underlying empirical data distribution to the generative model (Ambrosio et al., 2008; Villani, 2008), and it remains open to decipher the relation between the model training and the optimal transport maps. Along a different line, a variety of techniques have been proposed for more robust training of GANs (Qi et al., 2019; Yonetani et al., 2019; Durugkar et al., 2016; Simon & Aberdam, 2020).

Pushing the AI frontier to the network edge for achieving edge intelligence has recently emerged as the marriage of AI and edge computing (Zhou et al., 2019). Yet, the field of edge intelligence is still in its infancy stage and there are significant challenges since AI model training generally requires tremendous resources that greatly outweigh the capability of resource-limited edge nodes. To address this, various approaches have been proposed in the literature, including model compression (Shafiee et al., 2017; Yang et al., 2017; Wang et al., 2019), knowledge transfer learning (Osia et al., 2020; Wang et al., 2018a), hardware acceleration (Venkataramani et al., 2017; Wang et al., 2017), collaboration-based methods (Lin et al., 2020; Zhang et al., 2020), etc. Different from these existing studies, this work focuses on continual learning of generative models at the edge node. Rather than learning the new model from scratch, continual learning aims to design algorithms leveraging knowledge transfer from pre-trained models to the new learning task (Thrun, 1995), assuming that the training data of previous tasks are unavailable for the newly coming task. Clearly, continual learning fits naturally in edge learning applications. Notably, the elastic weight consolidation method (Kirkpatrick et al., 2017; Zenke et al., 2017) estimates importance of all neural network parameters and encodes it into the Fisher information matrix, and changes of important parameters are penalized during the training of later tasks. Generative replay is gaining more attention where synthetic samples corresponding to earlier tasks are obtained with a generative model and replayed in model training for the new task to mitigate forgetting (Rolnick et al., 2019; Rebuffi et al., 2017). In this work, by learning generative models via the adaptive coalescence of pre-trained generative models from other nodes, the proposed "recursive" WGAN configuration facilitates fast edge learning in a continual manner, which can be viewed as an innovative integration of a few key ideas in continual learning, including the replay method (Shin et al., 2017; Wu et al., 2018; Ostapenko et al., 2019; Riemer et al., 2019) which generates pseudo-samples using generative models, and the regularization-based methods (Kirkpatrick et al., 2017; Lee et al., 2017; Schwarz et al., 2018; Dhar et al., 2019) which sets the regularization for the model learning based on the learned knowledge from previous tasks, in continual learning (De Lange et al., 2019).

3. Adaptive Coalescence of Generative Models: A Wasserstein-1 Barycenter Approach

In what follows, we first recast problem (1) as a variant of the Wasserstein barycenter problem. Then, we propose a two-stage recursive algorithm, characterize the geometric properties of geodesic curves therein and use displacement interpolation as the foundation to devise recursive algorithms for finding adaptive barycenters.

3.1. A Wasserstein-1 barycenter formulation via Lagrangian relaxation

Observe that the Lagrangian for (1) is given as follows:

$$\mathcal{L}(\{\lambda_k\},\nu) = W_1(\nu,\hat{\mu}_0) + \sum_{k=1}^K \lambda_k W_1(\nu,\mu_k) - \sum_{k=1}^K \lambda_k \eta_k,$$
(2)

where $\{\lambda_k \ge 0\}_{1:K}$ are the Lagrange multipliers. Based on (Volpi et al., 2018), problem (1) can be solved by using the following Lagrangian relaxation with $\lambda_k = \frac{1}{\eta_k}, \forall k \in \mathcal{K}$, and $\lambda_0 = 1$:

$$\min_{\nu \in \mathcal{P}} \sum_{k=1}^{K} \frac{1}{\eta_k} W_1(\nu, \mu_k) + W_1(\nu, \hat{\mu}_0).$$
(3)

It is shown in (Sinha et al., 2017) that the selection $\lambda_k = \frac{1}{\eta_k}, \forall k \in \mathcal{K}$ ensures the same levels of robustness for (3) and (1). Intuitively, such a selection of $\{\lambda_k\}_{0:K}$ strikes a right balance, in the sense that larger weights are assigned to the knowledge transfer models (based on the pre-trained generative models $\{\mu_k\}$) from the nodes with higher relevance, captured by smaller Wasserstein-1 ball radii. For given $\{\lambda_k \geq 0\}$, (3) turns out to be a Wasserstein-1 barycenter problem (cf. (Agueh & Carlier, 2011; Srivastava et al., 2015)), with the new complication that $\hat{\mu}_0$ is an empirical distribution corresponding to local samples at Node 0. Since $\hat{\mu}_0$ is not a generative model per se, its coalescence with other *K* general models is challenging.

3.2. A Two-stage adaptive coalescence approach for Wasserstein-1 barycenter problem

Based on (3), we take a two-stage approach to enable efficient learning of the generative model at edge Node 0. The primary objective of Stage I is to find the barycenter for K pre-trained generative models $\{\mu_1, \ldots, \mu_K\}$. Clearly, the ensemble method would not work well due to required memory and computational resources. With this insight, we develop a recursive algorithm for adaptive coalescence of pre-trained generative models. In Stage II, the resulting barycenter solution in Stage I is treated as the model initialization, and is further trained using the local samples at Node 0. We propose that the offline training in Stage I is asynchronously performed in the cloud, and the fast adaptation in Stage II is carried out at the edge server (in the same spirit as the model update of Google EDGE TPU), as outlined below:

Stage I: Find the barycenter of K pre-trained generative models across K edge nodes offline. Mathematically, this entails the solution of the following problem:

$$\min_{\nu \in \mathcal{P}} \sum_{k=1}^{K} \frac{1}{\eta_k} W_1(\nu, \mu_k).$$
(4)

To reduce computational complexity, we propose the following recursive algorithm: Take μ_1 as an initial point, i.e., $\nu_1^* = \mu_1$, and let ν_{k-1}^* denote the barycenter of $\{\mu_i\}_{1:k-1}$ obtained at iteration k - 1 for $k = 2, \ldots, K$. Then, at each iteration k, a new barycenter ν_k^* is solved between the barycenter ν_{k-1}^* and the pre-trained generative model μ_k . (Details are in Algorithm 1 in the appendix.)

Stage II: Fast adaptation to find the barycenter between ν_K^* and the local dataset at Node 0. Given the solution ν_K^* obtained in Stage I, we subsequently solve the following problem: $\min_{\nu \in \mathcal{P}} W_1(\nu, \hat{\mu}_0) + W_1(\nu, \nu_K^*)$. By taking ν_K^* as the model initialization, fast adaptation based on local samples is used to learn the generative model at Node 0. (See Algorithm 2 in the appendix.)

3.3. From Displacement Interpolation to Adaptive Barycenters

As noted above, in practical implementation, the W1-GAN often outperforms Wasserstein-p GANs (p > 1). However, the Wasserstein-1 barycenter is notoriously difficult to analyze due to the non-uniqueness of the minimizer to the Monge Problem (Villani, 2008). Appealing to optimal transport theory, we next characterize the performance of the proposed two-stage recursive algorithm for finding the Wasserstein-1 barycenter of pre-trained generative models $\{\mu_k, k = 1, \ldots, K\}$ and the local dataset at Node 0, by examining the existence of the barycenter and characterizing its geometric properties based on geodesic curves.

The seminal work (McCann, 1997) has established the existence of geodesic curves between any two distribution functions σ_0 and σ_1 in the *p*-Wasserstein space, \mathcal{P}_p , for $p \ge 1$. It is shown in (Villani, 2008) that there are infinitely many minimal geodesic curves between σ_0 and σ_1 , when p = 1. This is best illustrated in N dimensional Cartesian space, where the minimal geodesic curves between $\varsigma_0 \in \mathbb{R}^N$ and $\varsigma_1 \in \mathbb{R}^N$ can be parametrized as follows: $\varsigma_t = \varsigma_0 + s(t)(\varsigma_1 - \varsigma_0)$, where s(t) is an arbitrary function of t, indicating that there are infinitely many minimal geodesic curves between ς_0 and ς_1 . This is in stark contrast to the case p > 1 where there is a unique geodesic between ς_0 and ς_1 . In a similar fashion, there exists infinitely many transport maps, T_0^1 , from σ_0 to σ_1 when p = 1. For convenience, let $C(\sigma_0, \sigma_1)$ denote an appropriate transport cost function quantifying the minimum cost to move a unit mass from σ_0 to σ_1 . It has been shown in (Villani, 2008) that when p = 1, two interpolated distribution functions on two distinct minimal curves may have a non-zero distance, i.e., $C(\hat{T}_0^1 \# \sigma_0, \hat{T}_0^1 \# \sigma_0) \ge 0$, where # denotes the pushforward operator, thus yielding multiple minimizers to (4). For convenience, define $\mathcal{F} := \hat{\mu}_0 \cup \{\mu_k\}_{1:K}$.

Definition 1. (*Baryregion*) Let $g_t(\mu_k, \mu_\ell)_{0 \le t \le 1}$ denote any minimal geodesic curve between any

pair $\mu_k, \mu_\ell \in \mathcal{F}$, and define the union $\mathcal{R} := \bigcup_{k=1}^K \bigcup_{\ell=k+1}^{K+1} g_t(\mu_k, \mu_\ell)_{0 \leq t \leq 1}$. Then, the baryregion $\mathcal{B}_{\mathcal{R}}$ is given by $\mathcal{B}_{\mathcal{R}} = \bigcup_{\sigma \in \mathcal{R}} \bigcup_{\varpi \in \mathcal{R}, \varpi \neq \sigma} g_t(\sigma, \varpi)_{0 \leq t \leq 1}$.

Intuitively, $\mathcal{B}_{\mathcal{R}}$ encapsulates all possible interpolations through distinct geodesics between any two distributions in \mathcal{R} or \mathcal{F} . Since each geodesic has finite length, $\mathcal{B}_{\mathcal{R}}$ defines a bounded set in \mathcal{P}_1 . Next we restate in Lemma 1 the renowned *Displacement Interpolation* result (McCann, 1997), which sets the foundation for each recursive step in finding a barycenter in our proposed two-stage algorithm. In particular, Lemma 1 leads to the fact that the barycenter ν^* resides in $\mathcal{B}_{\mathcal{R}}$.

Lemma 1. (*Displacement Interpolation*, (*Villani*, 2003)) Let $C(\sigma_0, \sigma_1)$ denote the minimum transport cost between σ_0 and σ_1 , and suppose $C(\sigma_0, \sigma_1)$ is finite for $\sigma_0, \sigma_1 \in \mathcal{P}(\mathcal{X})$. Assume that $C(\sigma_s, \sigma_t)$, the minimum transport cost between σ_s and σ_t for any $0 \le s \le t \le 1$, is continuous. Then, the following holds true for any given continuous path $g_t(\sigma_0, \sigma_1)_{0 \le t \le 1}$:

$$C(\sigma_{t_1}, \sigma_{t_2}) + C(\sigma_{t_2}, \sigma_{t_3}) = C(\sigma_{t_1}, \sigma_{t_3}), \quad 0 \le t_1 \le t_2 \le t_3 \le 1.$$
(5)

In the adaptive coalescence algorithm, the *k*th recursion defines a baryregion, $\mathcal{B}_{\{\nu_{k_1}^*,\mu_k\}}$, consisting of geodesics between the barycenter ν_{k-1}^* found in (k-1)th recursion and generative model μ_k . Clearly, $\mathcal{B}_{\{\nu_k^*,\mu_k\}} \subset \mathcal{B}_{\mathcal{R}}$. Viewing each recursive step in the above two-stage algorithm as adaptive displacement interpolation, we have the following main result on the geodesics and the geometric properties regarding ν^* and $\{\nu_k^*\}_{1:K}$.

Proposition 1. (*Displacement interpolation for adaptive barycenters*) The adaptive barycenter, ν_k^* , obtained at the output of kth recursive step in Stage I, is a displacement interpolation between ν_{k-1}^* and μ_k and resides inside $\mathcal{B}_{\mathcal{R}}$. Further, the final barycenter ν^* resulting from Stage II of the recursive algorithm resides inside $\mathcal{B}_{\mathcal{R}}$.

4. Recursive WGAN Configuration for Adaptive Coalescence and Continual Learning

Based on the above theoretic results on adaptive coalescence via Wasserstein-1 barycenters, we next turn attention to the implementation of computing adaptive barycenters. Notably, assuming the knowledge of accurate empirical distribution models on discrete support, (Cuturi & Doucet, 2014) introduces a powerful linear program (LP) to compute Wasserstein-p barycenters, but the computational complexity of this approach is excessive. In light of this, we propose a WGAN-based configuration for finding the Wasserstein-1 barycenter, which in turn enables fast learning of generative models based on the coalescence of pre-trained models.

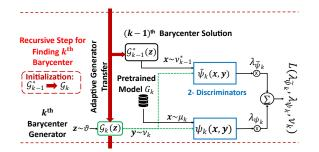


Figure 3. A 2-discriminator WGAN for efficient learning of kth barycenter generator in offline training, where x denotes the synthetic data generated from pretrained models.

Specifically, (3) can be rewritten as:

$$\min_{G} \max_{\{\varphi_k\}_{0:K}} \left\{ \mathbb{E}_{x \sim \hat{\mu}_0}[\varphi_0(x)] - \mathbb{E}_{z \sim \vartheta}[\varphi_0(G(z))] \right\} \\
+ \sum_{k=1}^{K} \frac{1}{\eta_k} \left\{ \mathbb{E}_{x \sim \mu_k}[\varphi_k(x)] - \mathbb{E}_{z \sim \vartheta}[\varphi_k(G(z))] \right\}, \quad (6)$$

where *G* represents the generator and $\{\varphi_k\}_{0:K}$ are 1–Lipschitz functions for discriminator models, respectively. Observe that the optimal generator DNN *G*^{*} facilitates the barycenter distribution ν^* at its output. We note that the multi-discriminator WGAN configuration have recently been developed (Durugkar et al., 2016; Hardy et al., 2019; Neyshabur et al., 2017), by using a common latent space to train multiple discriminators so as to improve stability. In stark contrast, in this work distinct generative models from multiple nodes are exploited to train different discriminators, aiming to learn distinct transport plans among generative models.

A naive approach is to implement the above multidiscriminator WGAN in a one-shot manner where the generator and K + 1 discriminators are trained simultaneously, which however would require overwhelming computation power and memory. To enable efficient training, we use the proposed two-stage algorithm and develop a "recursive" WGAN configuration to sequentially compute 1) the barycenter ν_K^* for the offline training in the cloud, as shown in Figure 3; and 2) the barycenter ν^* for the fast adaptation at the target edge node, as shown in Figure 4. The analytical relation between one-shot and recursive barycenters has been studied for Wasserstein-2 distance, and sufficient conditions for their equivalence is presented in (Boissard et al., 2015), which, would not suffice for Wasserstein-1 distance, because of the existence of multiple Wasserstein-1 barycenters. Proposition 1 shows that any barycenter solution to recursive algorithm resides inside a baryregion, which can be viewed as the counterpart for the one-shot solution. We highlight a few important advantages of the

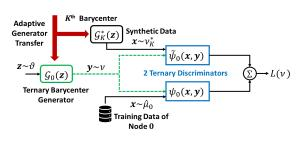


Figure 4. Fast adaptation for learning generative model at Node 0.

"recursive" WGAN configuration for the barycentric fast adaptation algorithm.

1) A 2-discriminator WGAN implementation per recursive step to enable efficient training. At each recursive step k, we aim to find the barycenter ν_k^* between pre-trained model μ_k and the barycenter ν_{k-1}^* from last round, which is achieved by training a 2-discriminator WGAN as follows:

$$\min_{\mathcal{G}_{k}} \max_{\psi_{k}, \tilde{\psi}_{k}} \lambda_{\psi_{k}} \left\{ \mathbb{E}_{x \sim \mu_{k}} [\psi_{k}(x)] - \mathbb{E}_{z \sim \vartheta} [\psi_{k}(\mathcal{G}_{k}(z))] \right\} \\
+ \lambda_{\tilde{\psi}_{k}} \left\{ \mathbb{E}_{x \sim \nu_{k-1}^{*}} [\tilde{\psi}_{k}(x)] - \mathbb{E}_{z \sim \vartheta} [\tilde{\psi}_{k}(\mathcal{G}_{k}(z))] \right\}, \quad (7)$$

where ψ and $\tilde{\psi}$ denote the corresponding discriminators for pre-trained model G_k and barycenter model \mathcal{G}_{k-1}^* from the previous recursive step, respectively.

2) Model initialization in each recursive step. For the initialization of the generator \mathcal{G}_k , we use the trained generator \mathcal{G}_{k-1}^* in last step. \mathcal{G}_{k-1}^* corresponds to the barycenter ν_{k-1}^* , and using it as the initialization the displacement interpolation would move along the geodesic curve from ν_{k-1}^* to μ_k (Leygonie et al., 2019). It has been shown that training GANs with such initializations would accelerate the convergence compared with training from scratch (Wang et al., 2018b). Finally, ν_K^* is adopted as initialization to enable fast adaptation at the target edge node. With the barycenter ν_K^* solved via offline training, a new barycenter ν^* between local dataset (represented by $\hat{\mu}_0$) and ν_K^* , can be obtained by training a 2-discriminator WGAN, and fine-tuning the generator \mathcal{G}_0 from \mathcal{G}_K^* would be notably *faster and more* accurate than learning the generative model from local data only.

3) Fast adaptation for training ternary WGAN at Node 0. As outlined in Algorithm 2, fast adaptation is used to find the barycenter between ν_K^* and the local dataset at Node 0. To further enhance edge learning, we adopt the weight ternarization method to compress the WGAN model during training. The weight ternarization method not only replaces computationally-expensive multiplication operations with efficient addition/subtraction operations, but also enables the sparsity in model parameters (Han et al., 2015). Specifically, the ternarization process is formulated as:

$$w_l' = S_l \cdot Tern\left(w_l, \Delta_l^{\pm}\right) = S_l \cdot \begin{cases} +1 & w_l > \Delta_l^+ \\ 0 & \Delta_l^- \le w_l \le \Delta_l^+ \\ -1 & w_l < \Delta_l^- \end{cases}$$
(8)

where $\{w_l\}$ are the full precision weights for *l*th layer, $\{w'_l\}$ are the weight after ternarization, $\{S_l\}$ is the layerwise weight scaling coefficient and Δ_l^{\pm} are the layer-wise thresholds. Since the fixed weight thresholds may lead to accuracy degradation, S_l is approximated as a differentiable closed-form function of Δ_l^{\pm} so that both weights and thresholds can be optimized simultaneously through backpropagation (He & Fan, 2019). Let the generator and the discriminators of WGAN at Node 0 be denoted by \mathcal{G}_0 , $\tilde{\psi}_0$ and ψ_0 , which are parametrized by the ternarized weights $\{\mathbf{w}'_{l_{\mathcal{G}}}\}_{l_{\mathcal{G}}=1}^{L_{\mathcal{G}}}$, $\{\mathbf{w}'_{l_{\tilde{\psi}}}\}_{l_{\tilde{\psi}}=1}^{L_{\tilde{\psi}}}$ and $\{\mathbf{w}'_{l_{\psi}}\}_{l_{\psi}=1}^{L_{\psi}}$, respectively. The barycenter ν^* at Node 0, captured by \mathcal{G}_0^* , can be obtained by training the ternary WGAN via iterative updates of both weights and thresholds:

$$\min_{\mathcal{G}_{0}} \max_{\psi_{0},\tilde{\psi}_{0}} \mathbb{E}_{x \sim \hat{\mu}_{0}}[\psi_{0}(x)] - \mathbb{E}_{z \sim \vartheta}[\psi_{0}(\mathcal{G}_{0}(z))] \\
+ \mathbb{E}_{x \sim \nu_{K}^{*}}[\tilde{\psi}_{0}(x)] - \mathbb{E}_{z \sim \vartheta}[\tilde{\psi}_{0}(\mathcal{G}_{0}(z))], \quad (9)$$

which takes three steps in each iteration: a) calculating the scaling coefficients and the ternary weights for \mathcal{G}_0 , $\tilde{\psi}_0$ and ψ_0 , b) calculating the loss function using the ternary weights via forward-propagation and c) updating the full precision weights and the thresholds via back-propagation.

5. Experiments

Datasets, Models and Evaluation. We extensively examine the performance of learning a generative model, using the barycentric fast adaptation algorithm, on a variety of widely adapted datasets in the GAN literature, including CI-FAR10, CIFAR100, LSUN and MNIST. In experiments, we used various DCGAN-based architectures (Radford et al., 2015) depending on the dataset as different datasets vary in image size, feature diversity and in sample size, e.g., image samples in MNIST has less diversity compared to the rest of the datasets, while LSUN contains the largest number of samples with larger image sizes. Further, we used the weight ternarization method (He & Fan, 2019) to jointly optimize weights and quantizers of the generative model at the target edge node, reducing the memory burden of generative models in memory-limited edge devices. Details on the characteristics of datasets and network architectures used in experiments are relegated to the appendix.

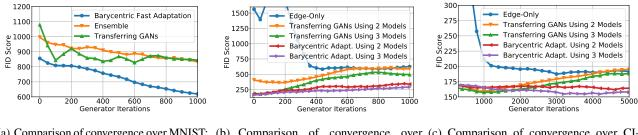
The Frechet-Inception Distance (FID) score (Heusel et al., 2017a) is used for evaluating the performance of the twostage adaptive coalescence algorithm and all baseline algorithms. The FID score is widely adopted for evaluating the performance of GAN models in the literature (Chong & Forsyth, 2019; Wang et al., 2018b; Grnarova et al., 2019), since it provides a quantitative assessment of the similarity of a dataset to another reference dataset. In all experiments, we use the entire dataset as the reference dataset. We here emphasize that a smaller FID score of a GAN indicates that it has better performance. A more comprehensive discussion of FID score is relegated to the appendix.

To demonstrate the improvements by using the proposed framework based on *barycentric fast adaptation*, we conduct extensive experiments and compare performance with 3 distinct baselines: 1) *transferring GANs* (Wang et al., 2018b): a pre-trained GAN model is used as initialization at Node 0 for training a new WGAN model by using local data samples. 2) *Ensemble method*: The model initialization, obtained by using pre-trained GANs at other edge nodes, is further trained using both local data from Node 0 and synthetic data samples. 3) *Edge-Only*: only local dataset at node 0 is used in WGAN training.

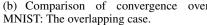
Following (Heusel et al., 2017b; Wang et al., 2018b), we use the FID score to quantify the image quality. Due to the lack of sample diversity at the target edge node, the WGAN model trained using local data only is not expected to attain a small FID score. In stark contrast, the WGAN model trained using the proposed two-stage adaptive coalescence algorithm, inherits diversity from pre-trained models at other edge nodes, and can result in lower FID scores than its counterparts. We note that if the entire dataset were available at Node 0, then the minimum FID score would be achieved (see the appendix).

Fine-tuning via fast adaptation. We investigate the convergence and the generated image quality of various training scenarios on CIFAR100 and MNIST datasets. Specifically, we consider the following two scenarios: 1) The overlapping case: the classes of the data samples at other edge nodes and at Node 0 overlap; 2) The non-overlapping case: the classes of the data samples at other edge nodes and at Node 0 are mutually exclusive. As illustrated in Figure 5 and 6, barycentric fast adaptation clearly outperforms all baselines. Transferring GANs suffers from catastrophic forgetting, because the continual learning is performed over local data samples at Node 0 only. On the contrary, the barycentric fast adaptation and the ensemble method leverage generative replay, which mitigates the negative effects of catastrophic forgetting. Further, observe that the ensemble method suffers because of the limited data samples at Node 0, which are significantly outnumbered by synthetic data samples from pre-trained GANs, and this imbalance degrades the applicability of the ensemble method for continual learning. On the other hand, the barycentric fast adaptation can obtain the barvcenter between the local data samples at Node 0 and the barycenter model trained offline, and hence can effectively leverage the abundance of data samples from edge nodes and the accuracy of local data samples at Node 0 for better continual learning.

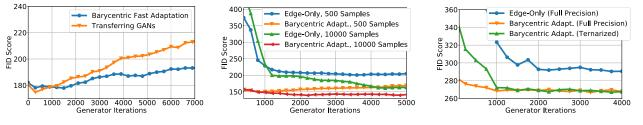
Impact of number of pre-trained generative models. To quantify the impact of cumulative model knowledge from pre-trained generative models on the learning performance



(a) Comparison of convergence over MNIST: The non-overlapping case.



over (c) Comparison of convergence over CI-FAR10: The overlapping case.



(d) Comparison of convergence over CI- (e) Comparison of convergence over CI- (f) Comparison of convergence over LSUN: FAR100: The overlapping case. FAR10: The overlapping case. The overlapping case.

Figure 5. Performance comparison of barycentric fast adaptation with various baselines.

at the target node, we consider the scenario where 10 classes in CIFAR10/MNIST are split into 3 subsets, e.g., the first pre-train model has classes $\{0, 1, 2\}$, the second pre-trained model has classes $\{2, 3, 4\}$ and the third pre-trained model has the remaining classes. One barycenter model is trained offline by using the first two pre-trained models and the second barycenter model is trained using all 3 pre-trained models, respectively, based on which we evaluate the performance of barycentric fast adaptation with 1000 data samples at the target node. Figure 5(b) and 5(c) showcase that the more model knowledge is accumulated in the barycenter computed offline, the higher image quality is achieved at Node 0. As expected, more model knowledge can help new edge nodes in training higher-quality generative models. In both figures, the barycentric fast adaptation outperforms Transferring GANs.

Impact of the Number of Data Samples at Node 0. Figure 5(e) further illustrates the convergence across different number of data samples at the target node on CIFAR10 dataset. As expected, the FID score gap between barycentric fast adaptation and *edge-only* method decreases as the number of data samples at the target node increases, simply because the empirical distribution becomes more 'accurate'. In particular, the significant gap of FID scores between *edge-only* and the *barycentric fast adaptation* approaches in the initial stages indicates that the barycenter found via offline training and adopted as the model initialization for fast adaptation, is indeed close to the underlying model at the target node, hence enabling faster and more accurate

edge learning than edge-only.

Impact of Wasserstein ball radii. Intuitively, the Wasserstein ball radius η_k for pre-trained model k represents the relevance (and hence utility) of the knowledge transfer which is also intimately related to the capability to generalize beyond the pre-trained generative models, and the smaller it is, the more informative the corresponding Wasserstein ball is. Hence, larger weights $\lambda_k = 1/\eta_k$ would be assigned to the nodes with higher relevance. We note that the weights are determined by the constraints and thus are fixed. Since we introduce the recursive WGAN configuration, the order of coalescence (each corresponding to a geodesic curve) may impact the final barycentric WGAN model, and hence the performance of barycentric fast adaptation. To this end, we compute the coalescence of models of nodes with higher relevance at latter recursions to ensure that the final barycentric model is closer to the models of nodes with higher relevance.

Ternary WGAN based barycentric fast adaptation. With the model initialization in the form of a full-precision barycenter model computed in offline training, we next train a ternary WGAN with 2 discriminators for the target node to compress the generative model further. In particular, we use the same split of classes as the experiment illustrated in Figure 5(e), and compare the image quality obtained by Ternary WGAN-based fast adaptation against both full precision counterpart and *Edge-Only*. It can be seen from the FID scores (Figure 5(f)), the ternary WGAN-based barycentric



Figure 6. Image samples from 3 different approaches for CIFAR10.

fast adaptation results in negligible performance degradation compared to its full precision counterpart, and is still much better compared to the *Edge-Only* approach.

6. Conclusions

In this work, we propose a systematic framework for continual learning of generative models via adaptive coalescence of pre-trained models from other edge nodes. Particularly, we cast the continual learning problem as a constrained optimization problem that can be reduced to a Wasserstein-1 barycenter problem. Appealing to optimal transport theory, we characterize the geometric properties of geodesic curves therein and use displacement interpolation as the foundation to devise recursive algorithms for finding adaptive barycenters. Next, we take a two-stage approach to efficiently solve the barycenter problem, where the barycenter of the pretrained models is first computed offline in the cloud via a "recursive" WGAN configuration based on displacement interpolation. Then, the resulting barycenter is treated as the meta-model initialization and fast adaptation is used to find the generative model using the local samples at the target edge node. A weight ternarization method, based on joint optimization of weights and threshold for quantization, is developed to compress the edge generative model further. Extensive experimental studies corroborate the efficacy of the proposed framework.

References

- Agueh, M. and Carlier, G. Barycenters in the wasserstein space. *SIAM Journal on Mathematical Analysis*, 43(2): 904–924, 2011.
- Ambrosio, L. Lecture notes on optimal transport problems. In *Mathematical aspects of evolving interfaces*, pp. 1–52. Springer, 2003.
- Ambrosio, L., Gigli, N., and Savaré, G. Gradient flows: in metric spaces and in the space of probability measures. Springer Science & Business Media, 2008.
- Anderes, E., Borgwardt, S., and Miller, J. Discrete wasser-

stein barycenters: Optimal transport for discrete data. *Mathematical Methods of Operations Research*, 84(2): 389–409, 2016.

- Arjovsky, M., Chintala, S., and Bottou, L. Wasserstein gan. arXiv preprint arXiv:1701.07875, 2017.
- Arora, S., Ge, R., Liang, Y., Ma, T., and Zhang, Y. Generalization and equilibrium in generative adversarial nets (gans). In *Proceedings of the 34th International Conference on Machine Learning-Volume 70*, pp. 224–232. JMLR. org, 2017.
- Boissard, E., Le Gouic, T., Loubes, J.-M., et al. Distribution's template estimate with wasserstein metrics. *Bernoulli*, 21(2):740–759, 2015.
- Breiman, L. Bagging predictors. *Machine learning*, 24(2): 123–140, 1996.
- Brenier, Y. Polar factorization and monotone rearrangement of vector-valued functions. *Communications on Pure and Applied Mathematics*, 44(4):375–417, 1991.
- Chong, M. J. and Forsyth, D. Effectively unbiased fid and inception score and where to find them, 2019.
- Cuturi, M. Sinkhorn distances: Lightspeed computation of optimal transport. In Advances in Neural Information Processing Systems 26, pp. 2292–2300. Curran Associates, Inc., 2013.
- Cuturi, M. and Doucet, A. Fast computation of wasserstein barycenters. In *International Conference on Machine Learning*, pp. 685–693, 2014.
- Cuturi, M. and Peyré, G. A smoothed dual approach for variational wasserstein problems. *SIAM Journal on Imaging Sciences*, 9(1):320–343, 2016.
- De Lange, M., Aljundi, R., Masana, M., Parisot, S., Jia, X., Leonardis, A., Slabaugh, G., and Tuytelaars, T. A continual learning survey: Defying forgetting in classification tasks. *arXiv preprint arXiv:1909.08383*, 2019.

- Dhar, P., Singh, R. V., Peng, K.-C., Wu, Z., and Chellappa, R. Learning without memorizing. In *Proceedings of the IEEE Conference on Computer Vision and Pattern Recognition*, pp. 5138–5146, 2019.
- Durugkar, I., Gemp, I., and Mahadevan, S. Generative multi-adversarial networks. arXiv preprint :1611.01673, 2016.
- Goodfellow, I., Pouget-Abadie, J., Mirza, M., Xu, B., Warde-Farley, D., Ozair, S., Courville, A., and Bengio, Y. Generative adversarial nets. In *Advances in neural information processing systems*, pp. 2672–2680, 2014.
- Grnarova, P., Levy, K. Y., Lucchi, A., Perraudin, N., Goodfellow, I., Hofmann, T., and Krause, A. A domain agnostic measure for monitoring and evaluating gans. In *Advances in Neural Information Processing Systems 32*, pp. 12092–12102. Curran Associates, Inc., 2019.
- Gulrajani, I., Ahmed, F., Arjovsky, M., Dumoulin, V., and Courville, A. C. Improved training of wasserstein gans. In Guyon, I., Luxburg, U. V., Bengio, S., Wallach, H., Fergus, R., Vishwanathan, S., and Garnett, R. (eds.), Advances in Neural Information Processing Systems 30, pp. 5767–5777. Curran Associates, Inc., 2017.
- Han, S., Mao, H., and Dally, W. J. Deep compression: Compressing deep neural networks with pruning, trained quantization and huffman coding. *arXiv preprint arXiv:1510.00149*, 2015.
- Hardy, C., Le Merrer, E., and Sericola, B. Md-gan: Multidiscriminator generative adversarial networks for distributed datasets. In 2019 IEEE International Parallel and Distributed Processing Symposium (IPDPS), pp. 866– 877. IEEE, 2019.
- He, Z. and Fan, D. Simultaneously optimizing weight and quantizer of ternary neural network using truncated gaussian approximation. In *Proceedings of the IEEE Conference on Computer Vision and Pattern Recognition*, pp. 11438–11446, 2019.
- Heusel, M., Ramsauer, H., Unterthiner, T., Nessler, B., and Hochreiter, S. Gans trained by a two time-scale update rule converge to a local nash equilibrium. In Guyon, I., Luxburg, U. V., Bengio, S., Wallach, H., Fergus, R., Vishwanathan, S., and Garnett, R. (eds.), Advances in Neural Information Processing Systems 30, pp. 6626– 6637. Curran Associates, Inc., 2017a.
- Heusel, M., Ramsauer, H., Unterthiner, T., Nessler, B., and Hochreiter, S. Gans trained by a two time-scale update rule converge to a local nash equilibrium. In *Advances in neural information processing systems*, pp. 6626–6637, 2017b.

- Kirkpatrick, J., Pascanu, R., Rabinowitz, N., Veness, J., Desjardins, G., Rusu, A. A., Milan, K., Quan, J., Ramalho, T., Grabska-Barwinska, A., et al. Overcoming catastrophic forgetting in neural networks. *Proceedings of the national academy of sciences*, 114(13):3521–3526, 2017.
- Le Gouic, T. and Loubes, J.-M. Existence and consistency of wasserstein barycenters. *Probability Theory and Related Fields*, 168(3-4):901–917, 2017.
- Ledig, C., Theis, L., Huszar, F., Caballero, J., Cunningham, A., Acosta, A., Aitken, A., Tejani, A., Totz, J., Wang, Z., and Shi, W. Photo-realistic single image super-resolution using a generative adversarial network, 2017.
- Lee, S.-W., Kim, J.-H., Jun, J., Ha, J.-W., and Zhang, B.-T. Overcoming catastrophic forgetting by incremental moment matching. In *Advances in neural information processing systems*, pp. 4652–4662, 2017.
- Lei, N., Su, K., Cui, L., Yau, S.-T., and Gu, D. X. A geometric view of optimal transportation and generative model, 2017.
- Leontev, M. I., Islenteva, V., and Sukhov, S. V. Non-iterative knowledge fusion in deep convolutional neural networks. *Neural Processing Letters*, 51(1):1–22, 2020.
- Leygonie, J., She, J., Almahairi, A., Rajeswar, S., and Courville, A. C. Adversarial computation of optimal transport maps. *CoRR*, abs/1906.09691, 2019.
- Lin, S., Yang, G., and Zhang, J. A collaborative learning framework via federated meta-learning. *arXiv preprint arXiv:2001.03229*, 2020.
- Liu, H., Gu, X., and Samaras, D. Wasserstein gan with quadratic transport cost. In *Proceedings of the IEEE International Conference on Computer Vision*, pp. 4832– 4841, 2019.
- McCann, R. J. A convexity principle for interacting gases. *Advances in mathematics*, 128(1):153–179, 1997.
- Neyshabur, B., Bhojanapalli, S., and Chakrabarti, A. Stabilizing GAN training with multiple random projections. *CoRR*, abs/1705.07831, 2017.
- Osia, S. A., Shamsabadi, A. S., Sajadmanesh, S., Taheri, A., Katevas, K., Rabiee, H. R., Lane, N. D., and Haddadi, H. A hybrid deep learning architecture for privacypreserving mobile analytics. *IEEE Internet of Things Journal*, 7(5):4505–4518, 2020.
- Ostapenko, O., Puscas, M., Klein, T., Jahnichen, P., and Nabi, M. Learning to remember: A synaptic plasticity driven framework for continual learning. In *Proceedings* of the IEEE Conference on Computer Vision and Pattern Recognition, pp. 11321–11329, 2019.

- Qi, M., Wang, Y., Qin, J., and Li, A. Ke-gan: Knowledge embedded generative adversarial networks for semisupervised scene parsing. In *Proceedings of the IEEE Conference on Computer Vision and Pattern Recognition*, pp. 5237–5246, 2019.
- Radford, A., Metz, L., and Chintala, S. Unsupervised representation learning with deep convolutional generative adversarial networks. *arXiv preprint arXiv:1511.06434*, 2015.
- Rebuffi, S.-A., Kolesnikov, A., Sperl, G., and Lampert, C. H. icarl: Incremental classifier and representation learning. In *Proceedings of the IEEE conference on Computer Vision and Pattern Recognition*, pp. 2001–2010, 2017.
- Riemer, M., Klinger, T., Bouneffouf, D., and Franceschini, M. Scalable recollections for continual lifelong learning. In *Proceedings of the AAAI Conference on Artificial Intelligence*, volume 33, pp. 1352–1359, 2019.
- Rolnick, D., Ahuja, A., Schwarz, J., Lillicrap, T., and Wayne, G. Experience replay for continual learning. In *Advances in Neural Information Processing Systems*, pp. 350–360, 2019.
- Schapire, R. E. A brief introduction to boosting. In *Ijcai*, volume 99, pp. 1401–1406, 1999.
- Schwarz, J., Luketina, J., Czarnecki, W. M., Grabska-Barwinska, A., Teh, Y. W., Pascanu, R., and Hadsell, R. Progress & compress: A scalable framework for continual learning. *arXiv preprint arXiv:1805.06370*, 2018.
- Shafiee, M. J., Li, F., Chwyl, B., and Wong, A. Squishednets: Squishing squeezenet further for edge device scenarios via deep evolutionary synthesis. arXiv preprint arXiv:1711.07459, 2017.
- Shin, H., Lee, J. K., Kim, J., and Kim, J. Continual learning with deep generative replay. In Advances in Neural Information Processing Systems, pp. 2990–2999, 2017.
- Shrivastava, A., Pfister, T., Tuzel, O., Susskind, J., Wang, W., and Webb, R. Learning from simulated and unsupervised images through adversarial training. In *Proceedings* of the IEEE conference on computer vision and pattern recognition, pp. 2107–2116, 2017.
- Simon, D. and Aberdam, A. Barycenters of natural images constrained wasserstein barycenters for image morphing. In *Proceedings of the IEEE/CVF Conference on Computer Vision and Pattern Recognition*, pp. 7910–7919, 2020.
- Singh, S. P. and Jaggi, M. Model fusion via optimal transport. arXiv preprint arXiv:1910.05653, 2019.

- Sinha, A., Namkoong, H., Volpi, R., and Duchi, J. Certifying some distributional robustness with principled adversarial training. arXiv preprint arXiv:1710.10571, 2017.
- Smith, J. and Gashler, M. An investigation of how neural networks learn from the experiences of peers through periodic weight averaging. In 2017 16th IEEE International Conference on Machine Learning and Applications (ICMLA), pp. 731–736. IEEE, 2017.
- Srivastava, S., Cevher, V., Dinh, Q., and Dunson, D. Wasp: Scalable bayes via barycenters of subset posteriors. In *Artificial Intelligence and Statistics*, pp. 912–920, 2015.
- Staib, M., Claici, S., Solomon, J. M., and Jegelka, S. Parallel streaming wasserstein barycenters. In Advances in Neural Information Processing Systems, pp. 2647–2658, 2017.
- Thrun, S. A lifelong learning perspective for mobile robot control. In *Intelligent robots and systems*, pp. 201–214. Elsevier, 1995.
- Venkataramani, S., Ranjan, A., Banerjee, S., Das, D., Avancha, S., Jagannathan, A., Durg, A., Nagaraj, D., Kaul, B., Dubey, P., et al. Scaledeep: A scalable compute architecture for learning and evaluating deep networks. In *Proceedings of the 44th Annual International Symposium* on Computer Architecture, pp. 13–26, 2017.
- Villani, C. Topics in optimal transportation. Number 58. American Mathematical Soc., 2003.
- Villani, C. *Optimal transport: old and new*, volume 338. Springer Science & Business Media, 2008.
- Volpi, R., Namkoong, H., Sener, O., Duchi, J. C., Murino, V., and Savarese, S. Generalizing to unseen domains via adversarial data augmentation. In *Advances in Neural Information Processing Systems*, pp. 5334–5344, 2018.
- Wang, J., Zhang, J., Bao, W., Zhu, X., Cao, B., and Yu, P. S. Not just privacy: Improving performance of private deep learning in mobile cloud. In *Proceedings of the 24th* ACM SIGKDD International Conference on Knowledge Discovery & Data Mining, pp. 2407–2416, 2018a.
- Wang, J., Bao, W., Sun, L., Zhu, X., Cao, B., and Philip, S. Y. Private model compression via knowledge distillation. In *Proceedings of the AAAI Conference on Artificial Intelligence*, volume 33, pp. 1190–1197, 2019.
- Wang, J., Zhou, W., Qi, G.-J., Fu, Z., Tian, Q., and Li, H. Transformation gan for unsupervised image synthesis and representation learning. In *Proceedings of the IEEE/CVF Conference on Computer Vision and Pattern Recognition*, pp. 472–481, 2020.

- Wang, Q., Li, Y., Shao, B., Dey, S., and Li, P. Energy efficient parallel neuromorphic architectures with approximate arithmetic on fpga. *Neurocomputing*, 221:146–158, 2017.
- Wang, Y., Wu, C., Herranz, L., van de Weijer, J., Gonzalez-Garcia, A., and Raducanu, B. Transferring gans: generating images from limited data. In *Proceedings of the European Conference on Computer Vision (ECCV)*, pp. 218–234, 2018b.
- Wu, C., Herranz, L., Liu, X., van de Weijer, J., Raducanu, B., et al. Memory replay gans: Learning to generate new categories without forgetting. In *Advances in Neural Information Processing Systems*, pp. 5962–5972, 2018.
- Yang, T.-J., Chen, Y.-H., and Sze, V. Designing energyefficient convolutional neural networks using energyaware pruning. In *Proceedings of the IEEE Conference* on Computer Vision and Pattern Recognition, pp. 5687– 5695, 2017.
- Ye, J., Wu, P., Wang, J. Z., and Li, J. Fast discrete distribution clustering using wasserstein barycenter with sparse support. *IEEE Transactions on Signal Processing*, 65(9): 2317–2332, 2017.
- Yonetani, R., Takahashi, T., Hashimoto, A., and Ushiku, Y. Decentralized learning of generative adversarial networks from non-iid data. *arXiv preprint arXiv:1905.09684*, 2019.
- Zenke, F., Poole, B., and Ganguli, S. Continual learning through synaptic intelligence. *Proceedings of machine learning research*, 70:3987, 2017.
- Zhang, Z., Lin, S., Dedeoglu, M., Ding, K., and Zhang, J. Data-driven distributionally robust optimization for edge intelligence. In *IEEE INFOCOM 2020-IEEE Conference* on Computer Communications, pp. 2619–2628. IEEE, 2020.
- Zhou, Z., Chen, X., Li, E., Zeng, L., Luo, K., and Zhang, J. Edge intelligence: Paving the last mile of artificial intelligence with edge computing. *Proceedings of the IEEE*, 107(8):1738–1762, 2019.

Appendices

A. A Preliminary Review on Optimal Transport Theory and Wasserstein GANs

This section provides a brief overview of optimal transport theory and Wasserstein GAN, which serves as the theoretic foundation for the proposed two-stage adaptive coalescence algorithm for fast edge learning of generative models. In particular, it is known that the Wasserstein-1 barycenter is difficult to analyze, because of the existence of infinitely many minimizers of the Monge Problem. We will review related geometric properties of geodesic curves therein and introduce displacement interpolation.

A.1. Monge Problem and Optimal Transport Plan

Optimal transport theory has been extensively utilized in economics for decades, and has recently garnered much interest in deep learning applications (see, e.g., (Brenier, 1991; Ambrosio et al., 2008; Villani, 2008)). Simply put, optimal transport theory aims to find the most efficient transport map from one probability distribution to another with respect to a predefined cost function c(x, y). The optimal distribution preserving the transport map can be obtained by solving the Monge problem.

Definition 2. (*Monge Problem*) Let (\mathcal{X}, d) and $\mathcal{P}(\mathcal{X})$ denote a complete and separable metric space, i.e., a Polish space, and the set of probability distributions on \mathcal{X} , respectively. Given $\mu \in \mathcal{P}(\mathcal{X})$ and $\nu \in \mathcal{P}(\mathcal{Y})$ defined on two Polish spaces which are connected with a Borel map T, the Monge problem is defined as:

$$\inf_{T:T\#\mu=\nu} \int_{\mathcal{X}} c(x,T(x))d\mu(x).$$
(10)

In Definition 2, T is referred as the distribution preserving *transport map* and # denotes the push-forward operator. In lieu of the strict constraint, there may not exist an optimal transport map for the Monge problem. A relaxation of the Monge problem leads to Kantorovich's optimal transport problem.

Definition 3. (*Kantorovich Problem*) Given $\mu \in \mathcal{P}(\mathcal{X})$ and $\nu \in \mathcal{P}(\mathcal{Y})$ are two probability distributions defined on two Polish spaces, the Kantorovich problem is defined as:

$$\inf_{\gamma \in \Pi(\mu,\nu)} \int_{\mathcal{X} \times \mathcal{Y}} c(x,y) d\gamma(x,y), \tag{11}$$

where $\Pi(\mu, \nu)$ is the admissible set with its elements satisfying:

$$\pi_{\mu} \# \gamma = \mu, \qquad \qquad \pi_{\nu} \# \gamma = \nu, \tag{12}$$

where π_{μ} and π_{ν} are two projector transport maps.

In Definition 3, γ is referred as the *transference plan* and the admissible set Π is a relaxation to $T \# \mu = \nu$. A transference plan can leverage *mass splitting* in contrast to transport maps, and hence can result in a solution under the semi-continuity assumptions. Mass splitting further enables the reputed Kantorovich duality, as shown in the following lemma, facilitating an alternative and convenient representation of the Kantorovich problem.

Lemma 2. (*Kantorovich Duality, (Villani, 2003*)) Let $\mu \in \mathcal{P}(\mathcal{X})$ and $\nu \in \mathcal{P}(\mathcal{Y})$ be two probability distributions defined on Polish spaces \mathcal{X} and \mathcal{Y} , respectively, and let c(x, y) be a lower semi-continuous cost function. Further, define Φ_c as the set of all measurable functions $(\varphi, \psi) \in L^1(d\mu) \times L^1(d\nu)$ satisfying:

$$\varphi(x) + \psi(y) \le c(x, y), \tag{13}$$

for $d\mu$ -almost all $x \in \mathcal{X}$ and $d\nu$ -almost all $y \in \mathcal{Y}$. Then, the following strong duality holds for c-concave function φ :

$$\inf_{\gamma \in \Pi(\mu,\nu)} \int_{\mathcal{X} \times \mathcal{Y}} c(x,y) d\gamma(x,y) = \sup_{(\varphi,\psi) \in \Phi_c} \int_{\mathcal{X}} \varphi(x) d\mu(x) + \int_{\mathcal{Y}} \psi(y) d\nu(y).$$
(14)

As the right hand side of (14) is an optimization over two functions, efficient gradient algorithms can be employed to learn the optimal solution. (14) can be further simplified using *c*-transform (Villani, 2008), in which $\psi(y)$ can be replaced by the *c*-transform $\varphi^c(y) = \inf_{x \in \mathcal{X}} c(x, y) - \varphi(x)$, and φ is referred as the Kantorovich potential. The following lemma establishes the existence of a Kantorovich potential that can also represent the Monge problem. **Lemma 3.** (*Existence of Optimal Transport Plan, (Ambrosio, 2003)*) For a lower semi-continuous cost function c(x, y) defined on $\mathcal{X} \times \mathcal{Y}$, there exists at least one $\gamma \in \Pi(\mu, \nu)$ solving the Kantorovich problem. Furthermore, if c(x, y) is continuous and real-valued, and μ has no atoms, then the minimums to both Monge and Kantorovich problems are equivalent, i.e.,

$$\inf_{T:T\#\mu=\nu} \int_{\mathcal{X}} c(x,T(x))d\mu(x) = \inf_{\gamma\in\Pi(\mu,\nu)} \int_{\mathcal{X}\times\mathcal{Y}} c(x,y)d\gamma(x,y).$$
(15)

Lemma 3 indicates that there exists at least one transport map which are solutions to the Kantorovich problem. We here remark that not all transference plans are necessarily transport maps. Lemma 3 further facilitates a connection between dataset interpolation and the proposed Wasserstein GAN configuration in this study, along with the McCann's celebrated displacement interpolation result (McCann, 1997).

A.2. From Vanilla Generative Adversarial Networks (GAN) to Wasserstein-1 GAN

A generative adversarial network is comprised of a generator and discriminator neural networks. Random noise samples are fed into the generator to generate data samples of certain structure at the output of the generator. The generated (or fake) samples are then fed into the discriminator along with real-world samples taken from the dataset. The discriminator acts as a classifier and incurs a loss when mislabeling takes place. From a game theoretic point of view, the generator and the discriminator play a zero-sum game, in which the generator seeks to manipulate the discriminator to classify fake samples as real by generating samples similar to the real-world dataset. In principle, GAN training is equivalent to solving for the following optimization problem:

$$\min_{G} \max_{D} V(D,G) = \min_{G} \max_{D} \mathbb{E}_{\mathbf{x} \sim \mu}[\log D(\mathbf{x})] + \mathbb{E}_{\mathbf{z} \sim \vartheta}[\log(1 - D(G(\mathbf{z})))]$$
$$= \min_{G} \max_{D} \mathbb{E}_{\mathbf{x} \sim \mu}[\log D(\mathbf{x})] + \mathbb{E}_{\mathbf{y} \sim \nu}[\log(1 - D(\mathbf{y}))],$$
(16)

where D and G represent the discriminator and generator networks, respectively. Let μ , ν and ϑ denote the distributions from empirical data, at generator output and at generator input, respectively. The latent distribution ϑ is often selected to be uniform or Gaussian. The output of the generator, denoted $\mathbf{y} = G(\mathbf{z}, \theta_G) \sim \nu$, is composed by propagating \mathbf{z} through a nonlinear transformation, represented by neural network parameter θ_G . Model parameter θ_G entails ν to reside in a parametric probability distribution space Q_G , constructed by passing ϑ through G. It has been shown in (Goodfellow et al., 2014) that the solution to (16) can be expressed as an optimization problem over ν as:

$$\min_{\nu \in \mathcal{Q}_G} -\log(4) + 2 \cdot \text{JSD}(\mu || \nu), \tag{17}$$

where JSD denotes Jensen-Shannon divergence. Clearly, the solution to (17) can be achieved at $\nu^* = \mu$, and the corresponding θ_G^* is the optimal generator model parameter.

The vanilla GAN training process suffers from the mode collapse issue that is often caused by vanishing gradients during the training process of GANs (Arjovsky et al., 2017). In contrast to JSD, under mild conditions the Wasserstein distance does not incur vanishing gradients, and hence exhibits more useful gradient properties for preventing mode collapse. The training process of Wasserstein-1 distance based GAN can be expressed as solving an optimization problem $\min_{\nu \in Q_G} W_1(\nu, \mu)$. Since the *c*-transform of the Kantorovich potential admits a simpler and more convenient form for W_1 , i.e., $\varphi^c = -\varphi$, the Wasserstein-1 GAN cost function can be rewritten as:

$$W_1(\nu,\mu) = \sup_{||\varphi||_L \le 1} \left\{ \mathbb{E}_{\mathbf{x} \sim \mu}[\varphi(\mathbf{x})] - \mathbb{E}_{\mathbf{x} \sim \nu}[\varphi(\mathbf{y})] \right\},\tag{18}$$

where φ is constrained to be a 1-Lipschitz function. Following the same line as in the vanilla GAN, φ in (18) can be characterized by a neural network, which is parametrized by model parameter θ_D . Consequently, training a Wasserstein-1 GAN is equivalent to solve the following non-convex optimization problem through training the generator and discriminator neural networks:

$$\min_{G} \max_{||\varphi||_{L} \le 1} \left\{ \mathbb{E}_{\mathbf{x} \sim \mu}[\varphi(\mathbf{x})] - \mathbb{E}_{\mathbf{y} \sim \nu}[\varphi(\mathbf{y})] \right\} = \min_{G} \max_{||\varphi||_{L} \le 1} \left\{ \mathbb{E}_{\mathbf{x} \sim \mu}[\varphi(\mathbf{x})] - \mathbb{E}_{\mathbf{z} \sim \vartheta}[\varphi(G(\mathbf{z}))] \right\}.$$
(19)

We here note that φ must be selected from a family of 1-Lipschitz functions. To this end, various training schemes have been proposed in the literature.

A.3. From Wasserstein-1 Barycenter to Multi-Discriminator GAN Cost

Problem (3) can be expressed in terms of Kantorovich potentials by applying Kantorovich's Duality as:

$$\min_{\nu \in \mathcal{P}} \sum_{k=1}^{K} \frac{1}{\eta_{k}} W_{1}(\nu, \mu_{k}) + W_{1}(\nu, \hat{\mu}_{0}) = \min_{\nu \in \mathcal{P}} \sum_{k=1}^{K} \frac{1}{\eta_{k}} \sup_{(\varphi_{k}, \psi_{k}) \in \Phi_{c}} \left\{ \int_{\mathcal{X}} \varphi_{k}(x) d\mu_{k}(x) + \int_{\mathcal{Y}} \psi_{k}(y) d\nu(y) \right\} + \sup_{(\varphi_{0}, \psi_{0}) \in \Phi_{c}} \left\{ \int_{\mathcal{X}} \varphi_{0}(x) d\hat{\mu}_{0}(x) + \int_{\mathcal{Y}} \psi_{0}(y) d\nu(y) \right\}.$$
(20)

By using *c*-transformation, we have $\psi_k(y) = \varphi_k^c(y)$. In particular, for the Wasserstein-1 distance, we have that $\varphi_k^c(y) = -\varphi_k(y)$, and hence (20) is further simplified as:

$$\min_{\nu \in \mathcal{P}} \sum_{k=1}^{K} \frac{1}{\eta_{k}} W_{1}(\nu, \mu_{k}) + W_{1}(\nu, \hat{\mu}_{0}) = \min_{\nu \in \mathcal{P}} \sum_{k=1}^{K} \frac{1}{\eta_{k}} \max_{\|\varphi_{k}\|_{L} \leq 1} \left\{ \mathbb{E}_{\mathbf{x} \sim \mu_{k}}[\varphi_{k}(\mathbf{x})] - \mathbb{E}_{\mathbf{y} \sim \nu}[\varphi_{k}(\mathbf{y})] \right\} \\
+ \max_{\|\varphi_{0}\|_{L} \leq 1} \left\{ \mathbb{E}_{\mathbf{x} \sim \hat{\mu}_{0}}[\varphi_{0}(\mathbf{x})] - \mathbb{E}_{\mathbf{y} \sim \nu}[\varphi_{0}(\mathbf{y})] \right\} \\
= \min_{G} \max_{\{\|\varphi_{k}\|_{L} \leq 1\}_{0:K}} \left\{ \mathbb{E}_{\mathbf{x} \sim \hat{\mu}_{0}}[\varphi_{0}(\mathbf{x})] - \mathbb{E}_{\mathbf{z} \sim \vartheta}[\varphi_{0}(G(\mathbf{z}))] \right\} + \sum_{k=1}^{K} \frac{1}{\eta_{k}} \left\{ \mathbb{E}_{\mathbf{x} \sim \mu_{k}}[\varphi_{k}(\mathbf{x})] - \mathbb{E}_{\mathbf{z} \sim \vartheta}[\varphi_{k}(G(\mathbf{z}))] \right\}.$$
(21)

Therefore, a barycenter of K distributions can be obtained by minimizing the cost in (21) through a specially designed GAN configuration.

A.4. A Discussion on the Relationship between One-Shot and Recursive Configurations

Even though the multi-discriminator GAN can lead to a Wasserstein-1 barycenter in principle, training a multi-discriminator GAN in a one-shot manner is overwhelming for memory-limited edge nodes. The proposed 2-stage recursive configuration is designed to address the memory problem by converting the one-shot formulation to a nested Wasserstein barycenter problem. In a nutshell, a 2-discriminator GAN configuration suffices to obtain a shape-preserving interpolation of all distributions. As discussed above, the Wasserstein-1 barycenter problem not necessarily constitutes a unique solution due to the non-uniqueness of geodesic curves between distributions in the probability space. Proposition 1 asserts that any solution to each pairwise Wasserstein-1 barycenter problem, referred as a barycenter in this study, resides inside the baryregion formed by $\{\mu_k\}_{1:K}$. Consequently, the final barycenter ν^* , obtained at the end of all recursions, also resides inside the baryregion. However, the 2-stage recursive configuration may not obtain the same barycenter solution to Wasserstein-1 barycenter problem. Through the intuition that the Wasserstein ball radius $\eta_k = \frac{1}{\lambda_{\psi_k}}$ for pre-trained model k represents the relevance (and hence utility) of the distribution k, larger weights $\lambda_k = 1/\eta_k$ would be assigned to the nodes with higher relevance. Since we introduce the recursive WGAN configuration, the order of coalescence (each corresponding to a geodesic curve) may impact the final barycentric WGAN model, and hence the performance of barycentric fast adaptation. To this end, we compute the coalescence of models of nodes with higher relevance at latter recursions to ensure that the final barycentric model is closer to the models of nodes with higher relevance.

A.5. Refined Forming Set

The following definition identifies a more compact forming set for baryregions when they exist.

Definition 4. (*Refined Forming Set*) Let $\{\mu_k\}_{k \in \kappa}$ be a subset of the forming set $\{\mu_k\}_{1:K}$ for a set $\kappa \subset \mathcal{K}$, and let $\mathcal{B}_{\mathcal{R}}(\kappa)$ represent the baryregion facilitated by $\{\mu_k\}_{k \in \kappa}$. The smallest subset $\{\mu_k\}_{k \in \kappa^*}$, satisfying $\mathcal{B}_{\mathcal{R}}(\kappa^*) \supseteq \mathcal{B}_{\mathcal{R}}$, is defined as the refined forming set of $\mathcal{B}_{\mathcal{R}}$.

A refined forming set can characterize a baryregion as complete as the original forming set, but can better capture the geometric properties of the barycenter problem. In particular, a refined forming set κ^* dictates that $\{\mu_k\}_{k \in \kappa^*}$ engenders exactly the same geodesic curves as in $\mathcal{B}_{\mathcal{R}}$.

Proposition 2. (*Non-uniqueness*) A refined forming set of $\{\mu_k\}_{1:K}$ is not necessarily unique.

Proof. To prove Proposition 1, it suffices to construct a counter example. Consider a forming set $\{\mu_k\}_{1:4}$ with the probability measures $\mu_1 = \delta_{(0,0)}, \mu_2 = \delta_{(1,0)}, \mu_3 = \delta_{(0,1)}$, and $\mu_4 = \delta_{(1,1)}$, where $\delta_{(\mathbf{a},\mathbf{b})}$ is the delta function with value 1

at $(x, y) = (\mathbf{a}, \mathbf{b})$ and 0 otherwise. Further, let $\{\mu_k\}_{k \in \{1,4\}}$ and $\{\mu_k\}_{k \in \{2,3\}}$ be two subsets of the forming set. Then, the length of the minimal geodesic curve between μ_1 and μ_4 can be computed as:

$$W_{1}(\mu_{1}(x),\mu_{4}(y)) = \inf_{\gamma \in \Pi(\mu_{1},\mu_{4})} \int_{\mathcal{X} \times \mathcal{Y}} d(x,y) d\gamma(x,y)$$

= $\int_{\mathcal{Y}} \int_{\mathcal{X}} d([0,0]^{T},[1,1]^{T}) \delta_{([0,0]^{T},[1,1]^{T})} dxdy = 2.$ (22)

By recalling that there exist infinitely many minimal geodesics satisfying (22), we check the lengths of two other sets of geodesics that traverse through μ_2 and μ_3 , respectively. First, for μ_2 ,

$$W_{1}(\mu_{1}(x),\mu_{4}(y)) \leq W_{1}(\mu_{1}(x),\mu_{2}(z)) + W_{1}(\mu_{2}(z),\mu_{4}(y))$$

$$= \inf_{\gamma \in \Pi(\mu_{1},\mu_{2})} \int_{\mathcal{X}\times\mathcal{Z}} d(x,z)d\gamma(x,z) + \inf_{\gamma \in \Pi(\mu_{2},\mu_{4})} \int_{\mathcal{Z}\times\mathcal{Y}} d(z,y)d\gamma(z,y)$$

$$= \int_{\mathcal{Z}} \int_{\mathcal{X}} d([0,0]^{T},[1,0]^{T})\delta_{([0,0]^{T},[1,0]^{T})}dxdz + \int_{\mathcal{Y}} \int_{\mathcal{Z}} d([1,0]^{T},[1,1]^{T})\delta_{([1,0]^{T},[1,1]^{T})}dzdy$$

$$= 2 \leq W_{1}(\mu_{1}(x),\mu_{4}(y)), \qquad (23)$$

based on the triangle inequality and the definition of first-type Wasserstein distance. Similarly for μ_3 , we can show that

$$W_1(\mu_1(x),\mu_4(y)) \le W_1(\mu_1(x),\mu_3(z)) + W_1(\mu_3(z),\mu_4(y)) \le W_1(\mu_1(x),\mu_4(y)), \tag{24}$$

through the selections $\gamma(x,z) = \delta_{([0,0]^T,[0,1]^T)}$ and $\gamma(z,y) = \delta_{([0,1]^T,[1,1]^T)}$. As a result, there exists at least a single minimal geodesic between μ_1 and μ_4 passing through μ_ℓ for $\ell \in \{2,3\}$, indicating that $\mu_2, \mu_3 \in \mathcal{R}(\{\mu_k\}_{k \in \{1,4\}})$ and $\mathcal{B}_{\mathcal{R}}(\{\mu_k\}_{k \in \{1,4\}}) \supseteq \mathcal{B}_{\mathcal{R}}$. Observing that there exists no smaller forming set than $\{\mu_k\}_{k \in \{1,4\}}$, we conclude that $\{\mu_k\}_{k \in \{1,4\}}$ is a refined forming set.

Following the same line, we can have that $\{\mu_k\}_{k \in \{2,3\}}$ is another refined forming set of $\{\mu_k\}_{1:4}$ by first showing the following three inequalities:

$$W_1(\mu_2(x),\mu_3(y)) = \int_{\mathcal{Y}} \int_{\mathcal{X}} d([1,0]^T, [0,1]^T) \delta_{([1,0]^T, [0,1]^T)} dx dy = 2,$$
(25)

$$W_1(\mu_2(x),\mu_3(y)) \le W_1(\mu_2(x),\mu_1(z)) + W_1(\mu_1(z),\mu_3(y)) \le W_1(\mu_2(x),\mu_3(y)),$$
(26)

$$W_1(\mu_2(x),\mu_3(y)) \le W_1(\mu_2(x),\mu_4(z)) + W_1(\mu_4(z),\mu_3(y)) \le W_1(\mu_2(x),\mu_3(y)), \tag{27}$$

where the transport maps $\gamma(x, z) = \delta_{([1,0]^T, [0,0]^T)}$ and $\gamma(z, y) = \delta_{([0,0]^T, [0,1]^T)}$ for (26), and $\gamma(x, z) = \delta_{([1,0]^T, [1,1]^T)}$ and $\gamma(z, y) = \delta_{([1,1]^T, [0,1]^T)}$ for (27). Consequently, there exists at least a single minimal geodesic between μ_2 and μ_3 passing through μ_ℓ for $\ell \in \{1, 4\}$, indicating that $\mu_1, \mu_4 \in \mathcal{R}(\{\mu_k\}_{k \in \{2,3\}})$ and $\mathcal{B}_{\mathcal{R}}(\{\mu_k\}_{k \in \{2,3\}}) \supseteq \mathcal{B}_{\mathcal{R}}$. Since there exists no smaller forming set than $\{\mu_k\}_{k \in \{2,3\}}$, we have that $\{\mu_k\}_{k \in \{2,3\}}$ is another refined forming set, thereby completing the proof of non-uniqueness.

B. Proof of Proposition 1

Proof. Let $\{\mu_k\}_{1:K}$ be any set of probability measures on a refined forming set and ν_k^* denote a continuous probability measure with no atoms, which minimizes the problem $\min_{\nu_k} W_1(\mu_k, \nu_k) + W_1(\nu_{k-1}^*, \nu_k)$ (Ambrosio et al., 2008). By Proposition 2, there exists multiple refined forming sets, and the proceeding proof holds true for any refined forming set induced by the original set of probability distributions. The proceeding proof utilizes the geodesic property and the existence of a barycenter in Wasserstein-1 space, for which the details can be found in (Villani, 2003; Ambrosio et al., 2008) and (Le Gouic & Loubes, 2017), respectively. Suppose that $\alpha \notin \mathcal{B}_{\mathcal{R}}$ is a distribution satisfying

$$W_1(\mu_2,\nu_2^*) + W_1(\mu_1,\nu_2^*) = W_1(\mu_2,\alpha) + W_1(\mu_1,\alpha).$$
(28)

Let $\nu_2^* = \alpha$. Note that if $\alpha \notin \mathcal{B}_{\mathcal{R}}$, α cannot reside on the geodesic curve $g_t(\mu_1, \mu_2)_{0 \le t \le 1}$ since $g_t(\mu_1, \mu_2)_{0 \le t \le 1} \in \mathcal{B}_{\mathcal{R}}$. Subsequently, by considering another distribution β which resides on geodesic curve $g_t(\mu_1, \mu_2)$, we can also show that:

$$W_{1}(\mu_{1},\beta) + W_{1}(\mu_{2},\beta) = W_{1}(\mu_{1},\beta) + W_{1}(\beta,\mu_{2}) = W_{1}(\mu_{1},\mu_{2})$$

$$< W_{1}(\mu_{1},\alpha) + W_{1}(\alpha,\mu_{2}) = W_{1}(\mu_{2},\nu_{2}^{*}) + W_{1}(\mu_{1},\nu_{2}^{*}),$$
(29)

indicating that β attains a lower cost than the minimizer ν_2^* , which is a contradiction, indicating that ν_2^* must reside in $\mathcal{B}_{\mathcal{R}}$. Similarly, ν_3^* must also reside in $\mathcal{B}_{\mathcal{R}}$:

$$W_{1}(\mu_{3},\beta) + W_{1}(\nu_{2}^{*},\beta) = W_{1}(\mu_{3},\beta) + W_{1}(\beta,\nu_{2}^{*}) = W_{1}(\mu_{3},\nu_{2}^{*})$$

$$< W_{1}(\mu_{3},\alpha) + W_{1}(\alpha,\nu_{2}^{*}).$$
(30)

By induction, $\beta \in \mathcal{B}_{\mathcal{R}}$ attains a lower cost compared with $\alpha \notin \mathcal{B}_{\mathcal{R}}$ at the *k*th iteration:

$$W_{1}(\mu_{k},\beta) + W_{1}(\nu_{k-1}^{*},\beta) = W_{1}(\mu_{k},\beta) + W_{1}(\beta,\nu_{k-1}^{*}) = W_{1}(\mu_{k},\nu_{k-1}^{*}) < W_{1}(\mu_{k},\alpha) + W_{1}(\alpha,\nu_{k-1}^{*}).$$
(31)

Hence, $\nu_k^* = \beta \in \mathcal{B}_{\mathcal{R}}$. Consequently, all barycenters to at each iteration must reside in the baryregion $\mathcal{B}_{\mathcal{R}}$. Similarly, we can show that for stage II the following holds:

$$W_{1}(\mu_{0},\beta) + W_{1}(\nu_{K}^{*},\beta) = W_{1}(\mu_{0},\beta) + W_{1}(\beta,\nu_{K}^{*}) = W_{1}(\mu_{0},\nu_{K}^{*})$$

$$< W_{1}(\mu_{0},\alpha) + W_{1}(\alpha,\nu_{K}^{*}).$$
(32)

Consequently, ν^* also resides in $\mathcal{B}_{\mathcal{R}}$, which completes the proof.

C. Algorithms and Experiment Settings

C.1. Algorithms

For the proposed two-stage adaptive coalescence algorithm, the offline training in Stage I is done in the cloud, and the fast adaptation in Stage II is carried out at the edge server, in the same spirit as the model update of Google EDGE TPU. Particularly, as illustrated in Figure 7, each edge node sends its pre-trained generative model (instead of its own training dataset) to the cloud. As noted before, the amount of bandwidth required to transmit data from an edge node to cloud is also significantly reduced by transmitting only a generative model, because neural network model parameters require much smaller storage than the dataset itself. The algorithms developed in this study are summarized as follows:

Algorithm 1 Offline training to solve the barycenter of K pre-trained generative models

- 1: Inputs: K pre-trained generator-discriminator pairs $\{(G_k, D_k)\}_{1:K}$ of corresponding source nodes $k \in \mathcal{K}$, noise prior $\vartheta(z)$, the batch size m, learning rate α
- 2: **Outputs:** Generator \mathcal{G}_{K}^{*} for barycenter ν_{K}^{*} , discriminators $\tilde{\psi}_{K}^{*}, \psi_{K}^{*}$;
- 3: Set $\mathcal{G}_1^* \leftarrow G_1$, $\tilde{\psi}_1^* \leftarrow D_1$; //Barycenter initialization
- 4: for iteration k = 2, ..., K do
- 5: Set $\mathcal{G}_k \leftarrow \mathcal{G}_{k-1}^*, \tilde{\psi}_k \leftarrow \{\tilde{\psi}_{k-1}^*, \psi_{k-1}^*\}, \psi_k \leftarrow D_k$ and choose $\lambda_{\tilde{\psi}_k}, \lambda_{\psi_k}$; //Recursion initialization
- 6: while generator \mathcal{G}_k has not converged **do**

Sample batches of prior samples $\{z^{(i)}\}_{i=1}^m, \{z^{(i)}_{\tilde{\psi}_k}\}_{i=1}^m, \{z^{(i)}_{\psi_k}\}_{i=1}^m$ independently from prior $\vartheta(z)$; 7:

Generate synthetic data batches $\{x_{\tilde{\psi}_k}^{(i)}\}_{i=1}^m \sim \nu_{k-1}^*$ and $\{x_{\psi_k}^{(i)}\}_{i=1}^m \sim \mu_k$ by passing $\{z_{\tilde{\psi}_k}^{(i)}\}_{i=1}^m$ and $\{z_{\psi_k}^{(i)}\}_{i=1}^m$ through \mathcal{G}_{k-1}^* and \mathcal{G}_{k-1} and $\mathcal{$ 8: G_k , respectively;

9: Compute gradients
$$g_{\tilde{\psi}_k}$$
 and g_{ψ_k} : $\left\{g_\omega \leftarrow \lambda_\omega \nabla_\omega \frac{1}{m} \sum_{i=1}^m \left[\omega(x_\omega^{(i)}) - \omega(\mathcal{G}_k(z^{(i)}))\right]\right\}_{\omega = \tilde{\psi}_k, \psi_k}$;

- Update both discriminators ψ_k and $\tilde{\psi}_k$: $\{\omega \leftarrow \omega + \alpha \cdot \operatorname{Adam}(\omega, g_\omega)\}_{\omega = \psi_k, \tilde{\psi}_k}$; 10:
- 11:
- Compute gradient $g_{\mathcal{G}_k} \leftarrow -\nabla_{\mathcal{G}_k} \frac{1}{m} \sum_{i=1}^m \left[\lambda_{\psi_k} \psi_k(\mathcal{G}_k(z^{(i)})) + \lambda_{\tilde{\psi}_k} \psi_k(\mathcal{G}_k(z^{(i)})) \right];$ Update generator $\mathcal{G}_k: \mathcal{G}_k \leftarrow \mathcal{G}_k \alpha \cdot \operatorname{Adam}(\mathcal{G}_k, g_{\mathcal{G}_k})$ until optimal generator \mathcal{G}_k^* is computed; 12:
- 13: end while
- 14: end for
- 15: **return** generator \mathcal{G}_K^* , discriminators $\tilde{\psi}_K^*$, ψ_K^* .

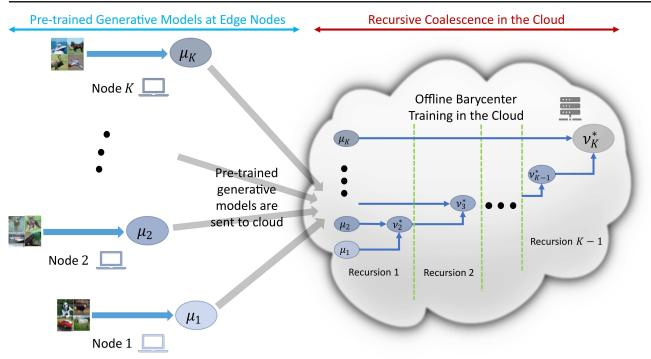


Figure 7. Illustration of offline training in the cloud: Each edge node sends pre-trained generative model (instead of datasets) to the cloud, based on which the cloud computes adaptive barycenters using the recursive configuration.

Algorithm 2 Fast adaptive learning of the ternary generative model for edge Node 0

- 1: Inputs: Training dataset S_0 , generator \mathcal{G}_K^* for the barycenter ν_K^* , offline pre-trained discriminators ψ_K^* , $\tilde{\psi}_K^*$, noise prior $\vartheta(z)$, the batch size m, learning rate α , the number of layers $L_{\mathcal{G}} = L_{\psi} = L_{\tilde{\psi}} = L$;
- 2: **Outputs:** the ternary generator \mathcal{G}_0 ;
- 3: Set $\mathcal{G}_0 \leftarrow \mathcal{G}_K^*$, $\tilde{\psi}_0 \leftarrow \tilde{\psi}_K^*$ and $\psi_0 \leftarrow \psi_K^*$; //Initialization
- 4: while generator \mathcal{G}_0 has not converged do
- 5: for l := 1 to L //Weight ternarization do

6:
$$\left\{\mathbf{w}_{l_{\omega}}' \leftarrow Tern(\mathbf{w}_{l_{\omega}}, S_{l_{\omega}}, \Delta_{l_{\omega}}^{\pm})\right\}_{\omega = \tilde{\psi}_{k}, \psi_{k}};$$

7:
$$\mathbf{w}_{l_{\mathcal{G}}}' \leftarrow Tern(\mathbf{w}_{l_{\mathcal{G}}}, S_{l_{\mathcal{G}}}, \Delta_{l_{\mathcal{C}}}^{\pm});$$

- 8: end for
- Sample batches of prior samples $\{z^{(i)}\}_{i=1}^m$ from prior $\vartheta(z)$; 9:
- Sample batches of training samples $\{x_0^i\}_{i=1}^m$ from local dataset S_0 ; 10:
- for l := L to 1 //Update the thresholds do 11:

12: Compute gradients
$$\left\{g_{\Delta_{l\omega}^{\pm}}\right\}_{\omega=\tilde{\psi}_k,\psi_k}$$
: $\left\{g_{\Delta_{l\omega}^{\pm}}\leftarrow\nabla_{\Delta_{l\omega}^{\pm}}\frac{1}{m}\sum_{i=1}^{m}\left[\omega_0(x_0^{(i)})-\omega_0(\mathcal{G}_0(z^{(i)}))\right]\right\}_{\omega=\tilde{\psi}_k,\psi_k};$

13: Update
$$\{\Delta_{l_{\omega}}^{\pm}\}_{\omega=\tilde{\psi}_{k},\psi_{k}}$$
: $\{\Delta_{l_{\omega}}^{\pm}\leftarrow\Delta_{l_{\omega}}^{\pm}+\alpha\cdot g_{\Delta_{l_{\omega}}^{\pm}}\}_{\omega=\tilde{\psi}_{k},\psi_{k}}$

14: Compute gradient
$$g_{\Delta_{l_{\mathcal{G}}}^{\pm}} : g_{\Delta_{l_{\mathcal{G}}}^{\pm}} \leftarrow -\nabla_{\Delta_{l_{\mathcal{G}}}^{\pm}} \frac{1}{m} \sum_{i=1}^{m} \left[\psi_0(\mathcal{G}_0(z^{(i)})) + \bar{\psi}_0(\mathcal{G}_0(z^{(i)})) \right];$$

15: Update
$$\Delta_{l_{\mathcal{G}}}^{\perp}: \Delta_{l_{\mathcal{G}}}^{\perp} \leftarrow \Delta_{l_{\mathcal{G}}}^{\perp} - \alpha \cdot g_{\Delta_{l_{\mathcal{G}}}}^{\pm}$$

- 16: end for
- Repeat step 3-5 using updated thresholds; 17:
- 18: for l := L to 1 //Update the full-precision weights do

19: Compute gradients
$$\{g_{\mathbf{w}_{l_{\omega}}}\}_{\omega=\tilde{\psi}_{k},\psi_{k}}$$
: $\{g_{\mathbf{w}_{l_{\omega}}}\leftarrow\nabla_{\mathbf{w}_{l_{\omega}}}\frac{1}{m}\sum_{i=1}^{m}\left[\omega_{0}(x_{0}^{(i)})-\omega_{0}(\mathcal{G}_{0}(z^{(i)}))\right]\}_{\omega=\tilde{\psi}_{k},\psi_{k}};$

20: Update
$$\{\mathbf{w}_{l_{\omega}}\}_{\omega=\tilde{\psi}_{k},\psi_{k}}$$
: $\{\mathbf{w}_{l_{\omega}}\leftarrow\mathbf{w}_{l_{\omega}}+\alpha\cdot\operatorname{Adam}(\mathbf{w}_{l_{\omega}},g_{\mathbf{w}_{l_{\omega}}})\}_{\omega=\tilde{\psi}_{k},\psi_{k}}$

- Compute gradient $g_{\mathbf{w}_{l_{\mathcal{G}}}}$: $g_{\mathbf{w}_{l_{\mathcal{G}}}} \leftarrow -\nabla_{\mathbf{w}_{l_{\mathcal{G}}}} \frac{1}{m} \sum_{i=1}^{m} \left[\psi_0(\mathcal{G}_0(z^{(i)})) + \overline{\psi}_0(\mathcal{G}_0(z^{(i)})) \right];$ Update $\mathbf{w}_{l_{\mathcal{G}}}$: $\mathbf{w}_{l_{\mathcal{G}}} \leftarrow \mathbf{w}_{l_{\mathcal{G}}} \alpha \cdot \operatorname{Adam}(\mathbf{w}_{l_{\mathcal{G}}}, g_{\mathbf{w}_{l_{\mathcal{G}}}});$ 21:
- 22:
- 23: end for
- 24: Repeat step 3-5 using updated full-precision weights;
- 25: end while
- 26: **return** the ternary generator \mathcal{G}_0 .

C.2. Experiment Settings

This section outlines the architecture of deep neural networks and hyper-parameters used in the experiments.

Network architectures deployed in the experiments. Figures 8, 9 and 10 depict the details of the DNN architecture used in our experiments; the shapes for convolution layers follow (*batch size*, *number of filters*, *kernel size*, *stride*, *padding*); and the shapes for network inputs follow (*batch size*, *number of channels*, *heights*, *widths*).

Hyper-parameters used in the experiments. All experiments are conducted in PyTorch on a server with RTX 2080 Ti and 64GB of memory. The selection of most parameter values, e.g., the number of generator iterations, batch size, optimizer, gradient penalty factor, and the number of discriminator iterations per generator iterations, follows (Arjovsky et al., 2017; Gulrajani et al., 2017; Wang et al., 2018b). For other parameters, we select the values giving the best performance via trial-and-error. In Table 1 and 2 all hyper-parameters are listed. We have considered different ranges of values for different parameters. The number of generator iterations (fast adaptation) ranges from 800 up to 100000. For better illustration, the figures depict only the iterations until satisfactory image quality is achieved. For the number of samples at the target edge node, $500 \sim 10000$ samples in CIFAR10, $20 \sim 500$ samples in MNIST and $500 \sim 1000$ samples in LSUN and CIFAR100 are used. Each experiment is smoothed via a moving average filter for better visualization. More details and instructions to modify the hyper-parameters are available in the accompanying code, which will be publicly available on GitHub once the review process is over.




Figure 8. The DNN architecture used in experiments for LSUN dataset.

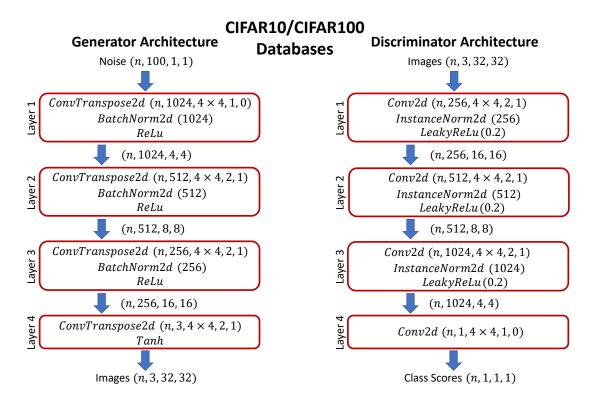


Figure 9. The DNN architecture used in experiments for CIFAR10 and CIFAR100 datasets.

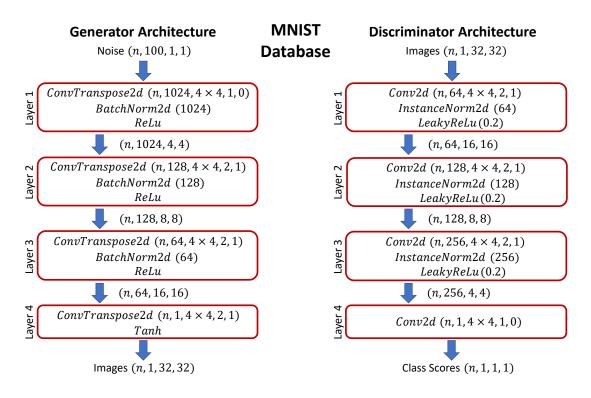


Figure 10. The DNN architecture used in experiments for MNIST dataset.

	C					
Parameter\Experiment Figure	Fig. 5(e)	Fig. 14(c)	Fig. 5(c)	-		
Num. of Generator Iter. (Offline Training)	100000	100000	5000			
Num. of Generator Iter. (fast adaptation)	5000	2000	3000			
Batch Size	64	64	64			
Optimizer Parameters	Adam($\beta_1 = 0.5, \beta$	$\beta_2 = 0.999, 1$	r = 0.0001			
Num. of Discriminator Iter. per Gen. Iter.	5	5	5			
Gradient-Penalty Factor	10	10	10			
Num. of Samples in Node 0	Varies	1000	1000			
$\{\lambda_k\}$	Equal	Equal	Equal			
Number of Training Samples	50000	50000	50000			
Avg. Dur. of Pretraining/Transfer per Iter.	0.75	55 seconds				
Avg. Dur. of Training Barycenter per Iter.	r. 1.480 seconds					
		LSUN				
Parameter\Experiment Figure	Fig. 13(c)	Fig. 5(f)	Fig. 13(a)			
Num. of Generator Iter. (Offline Training)	10000	10000	10000			
Num. of Generator Iter. (fast adaptation)	10000	10000	5000			
Batch Size	64	64	64			
Optimizer Parameters	Adam($\beta_1 =$	$0.5, \beta_2 = 0.$	999, $1.r.=0.0$	001)		
Num. of Discriminator Iter. per Gen. Iter.	5	5	5			
Gradient-Penalty Factor	10	10	10			
Num. of Samples in Node 0	1000	1000	Varies			
$\{\lambda_k\}$	Equal	Equal	Equal			
Number of Training Samples	100000	100000	100000			
Avg. Dur. of Pretraining/Transfer per Iter.	1.0	55 seconds				
Avg. Dur. of Training Barycenter per Iter.	2.12	25 seconds				
		MNIST				
Parameter\Experiment	Fig. 12(a), 12(b)	Fig. 5(a)	Fig. 14(b)	Fig. 5(b)		
Num. of Generator Iter. (Offline Training)	1000	3000	1000	1000		
Num. of Generator Iter. (fast adaptation)	800	1000	800	800		
Batch Size	256	256	256	256		
Optimizer Parameters	$\operatorname{Adam}(\beta_1 =$	$0.5, \beta_2 = 0.$	999, l.r.= 0.0	001)		
Num. of Discriminator Iter. per Gen. Iter.	5	5	5	5		
Gradient-Penalty Factor	10	10	10	10		
Num. of Samples in Node 0	Varies	8	100	20		
$\{\lambda_k\}$	Equal	Equal	Equal	Equal		
Number of Training Samples	60000	60000	60000	60000		
Avg. Dur. of Pretraining/Transfer per Iter.		0.535 seco	nds			
Avg. Dur. of Training Barycenter per Iter.		1.020 seco	nds			

Table 1. List of hyper-parameters used in all experiments.

	CIFAR100					
Parameter\Experiment Figure	Fig. 13(d)	Fig. 13(b)	Fig. 14(a)	Fig. 15(a)		
Num. of Generator Iter. (Offline Training)	10000	10000	10000	10000		
Num. of Generator Iter. (fast adaptation)	10000	10000	10000	10000		
Batch Size	64	64	64	64		
Optimizer Parameters	Adam(β	Adam($\beta_1 = 0.5, \beta_2 = 0.999, l.r. = 0.0001$)				
Num. of Discriminator Iter. per Gen. Iter.	5	5	5	5		
Gradient-Penalty Factor	10	10	10	10		
Num. of Samples in Node 0	1000	Varies	500	500		
$\{\lambda_k\}$	Equal	Equal	Equal	Varies		
Number of Training Samples	50000	50000	50000	50000		
Avg. Dur. of Pretraining/Transfer per Iter.	0.756 seconds					
Avg. Dur. of Training Barycenter per Iter.	1.482 seconds					
	CIFAR100					
Parameter\Experiment Figure	Fig. 15(b)	Fig. 15(d)	Fig. 15(c)	Fig. 5(d)		
Num. of Generator Iter. (Offline Training)	5000	5000	10000	10000		
Num. of Generator Iter. (fast adaptation)	5000	5000	10000	7000		
Batch Size	64	64	64	64		
Optimizer Parameters	Adam(β	$\beta_1 = 0.5, \beta_2 =$	= 0.999, l.r.=	0.0001)		
Num. of Discriminator Iter. per Gen. Iter.	5	5	5	5		
Gradient-Penalty Factor	10	10	10	10		
Num. of Samples in Node 0	1000	1000	5000	400		
$\{\lambda_k\}$	Equal	Equal	Equal	Equal		
Number of Training Samples	50000	50000	50000	50000		
		0.756 s	econds			
Avg. Dur. of Pretraining/Transfer per Iter.		0.750 \$	ceonas			

Table 2. List of hyper-parameters used in all experiments.

Modified FID Network Architecture

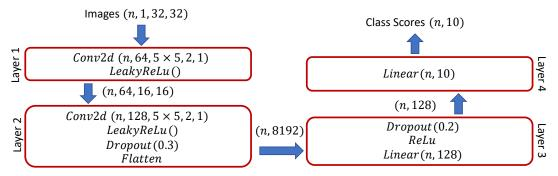
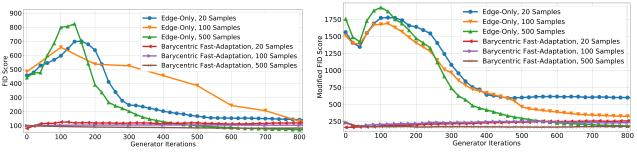


Figure 11. The DNN architecture used for extracting features in MNIST images and computing the modified FID scores.



different number of samples at target edge node.

(a) Evolution of image quality on MNIST using FID score under (b) Evolution of image quality on MNIST using modified FID score under different number of samples at target edge node.

Figure 12. Image quality performance of two stage adaptive coalescence algorithm in various scenarios.

D. Experiments and Further Discussion

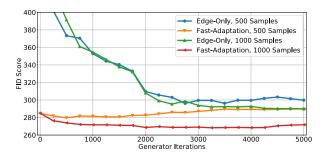
D.1. Frechet Inception Distance Score

An overview of FID score. Quantifying the quality of images is an important problem for performance comparison in the literature on GANs. A variety of metrics have been proposed in the literature to quantify image quality with the consideration of over-fitting and mode collapse issues. This study adopts the FID score (Heusel et al., 2017a), which has been shown to be able to accurately evaluate image quality and over-fitting, independent of the number of classes. Since most of the datasets considered in this study (CIFAR10, LSUN and MNIST) only contain 10 classes and they are further split into subsets, using a metric independent of classes is essential for our study, and the metrics highly dependent on the number of classes, e.g., Inception score (IS), may not be appropriate here.

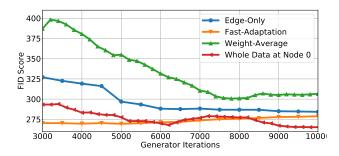
Similar to IS, a pre-trained 'Inception' network is utilized to extract useful features for obtaining the FID score, such that the features of real and fake images can then be used to compute correlations between these images so as to evaluate the quality of images. A perfect score of 1 can be obtained only if the features of both real and fake datasets are the same, i.e., fake images span every image in the real datasets. Consequently, if a generative model is trained only on a subset of the real-world dataset, the model would over-fit the corresponding subset and does not capture the features of the remaining real samples, thus yielding a bad FID score.

Modified FID score for MNIST dataset. Since the 'Inception' network is pre-trained on 'ILSVRC 2012' dataset, both IS and FID scores are most suitable for RGB images (e.g., CIFAR), which however cannot accurately capture the valuable features in MNIST images, simply because 'ILSVRC 2012' dataset does not contain MNIST classes.

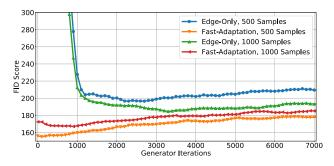
To resolve these issues, we particularly train a new neural network to extract useful features for MNIST dataset. The network architecture of the corresponding DNN is shown in Figure 11. Fully trained network achieves an accuracy rate of 99.23% for classifying the images in MNIST. Though the corresponding architecture is much simpler in comparison to the 'Inception'



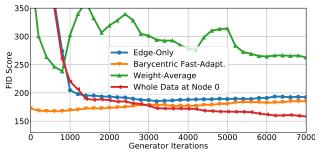
(a) Evolution of image quality on LSUN using FID score under different number of samples at target edge node.



(c) Convergence of Barycentric fast-adaptation compared to 3 dif- (d) Convergence of Barycentric fast-adaptation compared to 3 different baselines: Case for LSUN.



(b) Evolution of image quality on CIFAR100 using FID score under different number of samples at target edge node.



ferent baselines: Case for CIFAR100.

Figure 13. Image quality performance of barycentric fast adaptation in various scenarios.

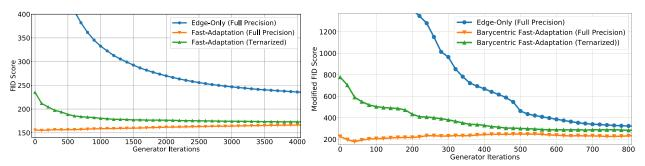
network, the high classification accuracy indicates that the network can extract the most valuable features in MNIST dataset.

To further demonstrate the difference between FID and modified FID scores, we evaluate the results of Experiment 4 using both approaches, as shown in Figure 12(a) and 12(b), respectively. It can be seen that upon convergence, the FID scores for the 'Edge-Only' with different number of samples are similar, whereas the modified FID scores under different cases are more distinct from each other and correctly reflect the learning performance. Besides, 'Edge-Only' with 20 samples incorrectly performs better than 'Edge-Only' with 100 samples in the FID score, while 'Edge-Only' with 20 and 100 samples perform as expected with the modified FID score. Hence, the modified FID score can better capture the image features compared with the FID score, and is a more suitable metric to evaluate the image quality in experiments with MNIST.

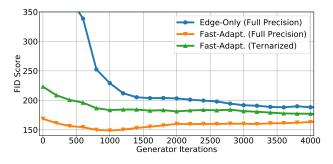
D.2. Additional Experiments on MNIST, CIFAR10, CIFAR100 and LSUN

Fine-tuning via fast adaptation. We investigate the convergence and the image quality of various training scenarios on MNIST, CIFAR10, CIFAR100 and LSUN datasets. To demonstrate the improvements by using the proposed framework based on *Barycentric Fast-Adaptation*, we conduct extensive experiments and compare performance with 3 additional baselines: 1) Edge-Only: only local dataset with few samples at the target edge node is used in WGAN training; 2) Weight-Average: an initial model for training a WGAN model at the target edge node is computed by weight-averaging pre-trained models across other edge nodes, and then Barycentric Fast-Adaptation is used to train a WGAN model; 3) Whole Data at Node 0: the whole dataset available across all edge nodes is used in WGAN training.

As illustrated in Figure 12(b), 13(a) and 13(b), barycentric fast adaptation outperforms Edge-Only in all scenarios with different sizes of the training set. In particular, the significant gap of modified FID scores between two approaches in the initial stages indicates that the barycenter found via offline training and adopted as the model initialization for fast adaptation, is indeed close to the underlying model at the target edge node, hence enabling faster and more accurate edge learning than Edge-Only. Moreover, upon convergence, the barycentric fast adaptation approach achieves a better FID score (hence better image quality) than Edge-Only, because the former converges to a barycenter residing between the coalesced model



(a) Convergence of ternarized and full precision barycentric fast (b) Convergence of image quality of ternarized and full precision barycentric fast adaptation techniques on MNIST.



(c) Convergence of ternarized and full precision fast adaptation methods on CIFAR10.

Figure 14. Image quality performance of two stage adaptive coalescence algorithm in various scenarios.

computed offline and the empirical model at target edge node. We further notice that *barycentric fast adaptation* noticeably addresses catastrophic forgetting problem apparent in *Transferring GANs* and *Edge-Only*, but cannot eliminate it completely in Figure 13. As it will be illustrated in Figure 15, catastrophic forgetting can be eliminated by selecting appropriate η_k values. As expected, the modified FID score gap between two approaches decreases as the number of data samples at the target node increases, simply because the empirical distribution becomes more 'accurate'.

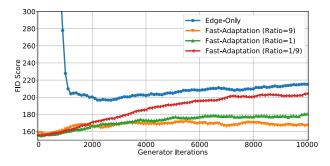
Figures 13(c) and 13(d) compare the performance of *Barycentric Fast-Adaptation* on LSUN and CIFAR100 with additional 2 baselines *Weight-Average* and *Whole Data at Node* 0. Again, *Barycentric Fast-Adaptation* outperforms all baselines in the initial stages of training, but as expected, *Whole Data at Node* 0 achieves the best FID score upon convergence as it utilizes whole reference dataset. Unsurprisingly, *Weight-Average* performs poorly since weight averaging does not constitute a shape-preserving transformation of pre-trained models, while *Barycentric Fast-Adaptation* can by utilizing displacement interpolation in the Wasserstein space.

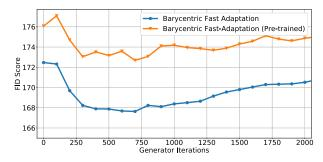
Ternary WGAN based fast adaptation. Following the same spirit of the experiment for LSUN, we compare the image quality obtained by ternary WGAN-based fast adaptation against both full precision counterpart and *Edge-Only* for CIFAR100, CIFAR10 and MNIST datasets. It can be seen from the modified FID scores (Figure 14(b), 14(c) and 14(a)) that the ternary WGAN-based fast adaptation facilitates image quality in between its full precision counterpart and the *Edge-Only* approach, which indicates that the ternary WGAN-based fast adaptation provides negligible performance degradation compared to the full precision method.

D.3. Additional Experiment Settings

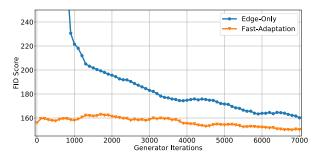
This subsection features additional experiment setups, which are not considered as primary use cases for the proposed *Barycentric fast adaptation*, but might provide useful insights regarding the algorithm.

The impact of Wasserstein ball radii. To demonstrate the impact of the Wasserstein ball radii, we design an experiment with different radius values in the fast adaptation stage. The CIFAR100 dataset is equally split to 2 edge nodes and an

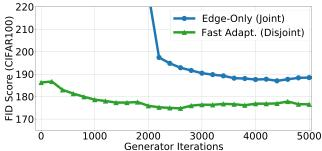




stein ball radii values.



(a) Evolution of image quality on CIFAR100 for different Wasser- (b) Evolution of the quality of images generated by fast adaptation using pre-trained model or using few samples at target node.



for different number of data samples with same data classes at edge for disjoint dataset at target node. nodes.

(c) Evolution of the quality of images generated by fast adaptation (d) Evolution of the quality of images generated by fast adaptation

Figure 15. Image quality performance of two stage adaptive coalescence algorithm in various scenarios. CIFAR100 dataset is used in all experiments.

offline barycenter is computed with equal Wasserstein ball radii. We trained 3 different models for fast adaptation with varying weights $\lambda_k = 1/\eta_k$. As noted in Section 1, radius η_k represents the relevance (hence utility) of the knowledge transfer, and the smaller it is, the more informative the corresponding Wasserstein ball is. As illustrated in Figure 15(a), the performance of *barycentric fast adaptation* improves as the weight λ_k increases, because the knowledge transfer from the offline barycenter is more informative. Consequently, the fast adaptation benefits from the coalesced model more, which mitigates the effects of catastrophic forgetting, leading to better image quality.

Pre-training WGAN at target edge node. In this experiment, we explore the possible effects of using a pre-trained WGAN model, which is trained using the local samples at the target edge node, instead of using the samples at target edge node as in the proposed barycentric fast adaptation phase. Specifically, the CIFAR100 dataset is split into 2 equal size subsets and each subset is placed on one of two edge nodes, based on which an offline barycenter model is trained. In addition, another WGAN model is pre-trained using local samples at the target edge node as in Edge-Only. Subsequently, model fusion is applied using the offline barycenter model and the pre-trained WGAN model at the target edge node. Figure 15(b) demonstrates that the performance of this approach is negatively impacted, when compared to the proposed barycentric fast adaptation.

Disjoint classes at the target edge node. In this experiment, we investigate the performance degradation of fast adaptation when the datasets in the source edge nodes and at the target edge node do not have data samples from the same class. To this end, two disjoint subsets from CIFAR100, 50 classes and 40 classes, are placed on 2 edge nodes, from which an offline barycenter is trained. A subset of samples from the remaining 10 classes are placed on the target edge node. Figure 15(d) shows the performance benefit of barycentric fast adaptation compared to Edge-Only. As expected, barycentric fast adaptation with disjoint classes yield less knowledge transfer from offline training to fast adaptation (yet they still share common features), but perform better than its *Edge-Only* counterpart.

The impact of sample sizes. Next, we explore if the offline barycenter model offers any benefit to fast adaptation when

all the edge nodes possess the same dataset classes, but with different sample sizes. For this purpose, 250, 200 and 50 disjoint samples are sampled from each class in CIFAR100 and placed at two edge nodes and target node, respectively. We here notice that the offline barycenter is now just a barycenter of two close empirical distributions, which share the same underlying distributions. Therefore, this setup is more suitable to transfer learning rather than edge learning. Nonetheless, *barycentric fast adaptation* utilizes the additional samples from offline training, in the same spirit to *transfer learning* and improves FID score in comparison to *Edge-Only*, which only has access to 5000 samples (Figure 15(c)).

D.4. Additional Synthetic Images

In this section, we present more synthetic images generated using *Edge-Only, transferring GANs, barycentric fast adaptation* and *ternarized barycentric fast adaptation* techniques. Figure 16, 17 and 18 illustrate 100 additional images generated by *barycentric fast adaptation, transferring GANs* and *ternarized barycentric fast adaptation* techniques, respectively. For barycentric fast adaptation and transferring GANs, the synthetic images are collected at iteration 1000, since both techniques attains a good FID score at early stages of training. However, transferring GANs suffers from catastrophic forgetting in latter stages of training, while barycentric fast adaptation can significantly prevent catastrophic forgetting, generating high quality synthetic images even at latter stages of training. We collected synthetic images from ternary barycentric fast adaptation at iteration 5000 since as expected it takes longer for this technique to converge to a good generative model. However, it saves significant memory in comparison to full precision barycentric fast adaptation at the expense of negligible performance degradation.

Finally, Figure 19 and 20 show images generated using Edge-Only at iterations 5000 and 90000 iterations, respectively. As it can be observed from the images in Figure 19, Edge-Only has not converged to a good GAN model yet at iteration 5000. Observe that the image quality at iteration 90000 in Figure 20 is significantly better, since the Edge-Only has converged to the empirical distribution at Node 0, but it is still as not good as that generated by using barycentric fast adaptation.



Figure 16. Image samples generated at 1000th iteration using barycentric fast adaptation on CIFAR10 dataset.



Figure 17. Image samples generated at 1000th iteration using Transferring GANs on CIFAR10 dataset.



Figure 18. Image samples generated at 5000th iteration using ternarized barycentric fast adaptation on CIFAR10 dataset.



Figure 19. Image samples generated at 5000th iteration using Edge-Only on CIFAR10 dataset.



Figure 20. Image samples generated at 90000th iteration using Edge-Only on CIFAR10 dataset.