Progressive Co-Attention Network for Fine-Grained Visual Classification

Tian Zhang¹, Dongliang Chang¹, Zhanyu Ma^{1,2,*}, and Jun Guo¹ ¹ Pattern Recognition and Intelligent System Lab., Beijing University of Posts and Telecommunications, Beijing, China ² Beijing Academy of Artificial Intelligence, Beijing, China

Abstract—Fine-grained visual classification aims to recognize images belonging to multiple sub-categories within a same category. It is a challenging task due to the inherently subtle variations among highly-confused categories. Most existing methods only take an individual image as input, which may limit the ability of models to recognize contrastive clues from different images. In this paper, we propose an effective method called progressive co-attention network (PCA-Net) to tackle this problem. Specifically, we calculate the channel-wise similarity by encouraging interaction between the feature channels within same-category image pairs to capture the common discriminative features. Considering that complementary information is also crucial for recognition, we erase the prominent areas enhanced by the channel interaction to force the network to focus on other discriminative regions. The proposed model has achieved competitive results on three fine-grained visual classification benchmark datasets: CUB-200-2011, Stanford Cars, and FGVC Aircraft.

Index Terms—Fine-grained visual classification, channel interaction, attention mechanism

I. INTRODUCTION

In the past few years, convolutional neural networks (CNNs) [1]–[4] have achieved remarkable success in general image classification tasks. However, recognizing fine-grained object categories (e.g., bird species [5], car [6] and aircraft [7] models) is still a challenging task due to high intra-class variances and low inter-class variances, which attracts extensive research attentions.

The research of fine-grained visual classification has changed from multi-stage framework with hand-crafted features [8]–[11] to multi-stage framework based on CNN features and then to end-to-end methods. Some works design a localization sub-network to locate key parts, and then a classification sub-network follows for identification. Such as STN [12], RA-CNN [13], NTS-Net [14]. They first detected the local areas, and then cropped the detected areas on the original image to learn the key parts. However, little or no effort has been made to guarantee maximum discriminability in these areas [15] and the training procedures of these methods are sophisticated due to the complex architecture designs [16]. Others directly learn a more discriminative feature representation by developing powerful deep models [17]–[21]. Among them, the most representative method is bilinear CNNs [17],

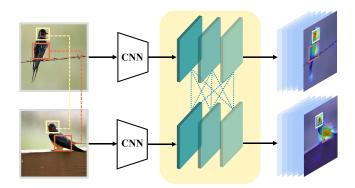


Fig. 1. The motivation of the proposed method. Most previous methods only took an individual image as input, and the relationship between images was not explored. In our work, we input a pair of same-category images and model the channel interaction between them to capture their common features.

which used two deep convolutional networks to fuse output features, so that it could encode high-order statistics of convolutional activation. More recent advances reduce high feature dimensions [18], [19] or use kernel methods [20], [21] to extract higher order information. However, these works do not have an effective design for fine-grained visual classification in terms of the relationship between categories and the number of key parts. Meanwhile, most of the methods mentioned above only take an individual image as input, which will limit their ability to identify contrastive clues from different images for fine-grained visual classification. Generally, humans often recognize fine-grained objects by comparing image pairs, instead of checking single image alone [22]. As shown in Figure 1, by comparing a pair of same-category images, we can easily capture their common and prominent features, such as head and wings. In this way, we can learn the discriminative features precisely.

Inspired by this observation, we propose a co-attention module (CA-Module) to model the channel interaction between a pair of same-category images. By capturing the contrastive features between channels, the model can better learn the commonality of same-category images, thereby force the network to focus on the common discriminative features. However, only focusing on common features of same-category images will cause the network to ignore complementary features that are essential for highly-confused categories. In order to tackle this

^{*} Corresponding author

problem, we propose an attention erase module (AE-Module) to learn complementary features by erasing the most prominent area found in CA-Module. With the combination of these two modules, the proposed method can capture more relevant areas to improve the model performance.

II. METHODOLOGY

In this section, we present the progressive co-attention network (PCA-Net) for fine-grained visual classification, as illustrated in Figure 2. It is made up of the CA-Module and the AE-Module to dig distinguishing features that are both prominent and complementary.

A. Co-Attention Module

Each channel of feature maps can be considered as the representation of a certain feature, and its value is the response to the current feature's strength. Convolutional layer is to model the interaction between channels within an image to generate more abundant features. Gao et al. [23] proposed a self-channel interaction (SCI) module to model the interplay between different channels within an image more effectively. Since the intra-class variances of fine-grained images are very high, it is important to compare a pair of same-category images to obtain common features. Hence, unlike [23] modeling self-channel interaction, we propose a co-attention module (CA-Module) to model the interaction between channels within two same-category images, forcing the network to focus on the common areas.

Specifically, given an image pair, the two images are first processed by a convolutional network to generate a pair of feature maps $F_1, F_2 \in \mathbb{R}^{c \times h \times w}$. The c, h and w indicate channel numbers, height, and width respectively. We reshape the feature maps F_1, F_2 to $F'_1, F'_2 \in \mathbb{R}^{c \times l}, l = h \times w$. Then the channel-wise similarity is calculated by performing a bilinear operation on F'_1 and F'^{T}_2 to obtain a bilinear matrix $F'_1F'_2$ as M. Then we take the negative value of it and get the weight matrix through a softmax function:

$$W_{ij} = \frac{exp(-M_{ij})}{\sum_{k=1}^{c} exp(-M_{ik})}.$$
 (1)

Where *i* represents the i^{th} channel of the first image, and *j* represents the j^{th} channel of the second image. We weight the weight matrix *W* to the original feature maps. Then the interacted feature maps can be obtained as:

$$F_{W1} = W \times F_1 \in \mathbb{R}^{c \times h \times w},$$

$$F_{W2} = W \times F_2 \in \mathbb{R}^{c \times h \times w}.$$
(2)

Moreover, we use the cross-entropy loss for classification based on the predictions that are generated by the features F_W .

After weighting the feature maps, the channels corresponding to similar features are enhanced to find the commonality of this pair of images. The response values of similar parts increase, and the response values of other parts decrease.

TABLE I STATISTICS OF BENCHMARK DATASETS

Datesets	Class	Training	Testing
CUB-200-2011	200	5997	5794
Stanford Cars	196	8144	8041
FGVC Aircraft	100	6667	3333

B. Attention Erase Module

The CA-Module aims to focus on the common features of same-category images, but it ignores other slight clues containing complementary information. Because there are subtle differences between highly-confused categories in fine-grained images, it is necessary to pay attention to subtle features. Hence, we propose an attention erase module (AE-Module) to capture the subtle complementary features by erasing the prominent areas in the image.

We perform global average pooling on the feature maps weighted by CA-Module. Then we select the channel of the feature maps corresponding to the maximum value as attention map, and up-sample it to the original image size:

$$A(x,y) = Upsample(\max_{m} [F_W(m,x,y)]).$$
(3)

Where m denotes the channel index, x and y denote the spatial indexs.

We obtain a drop mask M by setting the elements A(x, y) larger than threshold θ to 0, and setting other elements to 1:

$$M(x,y) = \begin{cases} 0, & \text{if } A(x,y) > \theta\\ 1, & \text{else} \end{cases}.$$
 (4)

Overlay the drop mask on the original image to obtain a new image with partial areas erased:

$$I_e = I(x, y) \otimes M(x, y), \tag{5}$$

where \otimes denotes element-wise multiplication, I denotes the original image, I_e denotes the erased image.

As the prominent areas of the image are erased, the attention is distracted and the network is forced to learn discriminative information from other areas. It can also reduce the dependence on training samples to improve the robustness of the model.

C. Fine-Grained Feature Learning

In order to make the learned features more aggregated in embedding space, we introduce the center loss [31]. For each category, a feature vector is calculated as the center of the corresponding category, and it will be continuously updated during training phase. By penalizing the deviation between the bilinear feature vector of each sample and the center of the corresponding category, the samples belonging to the same category are grouped together as many as possible, which enhances the discrimination of the learned features.

Benefiting from global and local informative features of an image, we define the feature representations for each image: $F_J = \{F_O, F_W, F_E\}$, where F_O denotes the feature maps extracted from the original image, F_W denotes the weighted

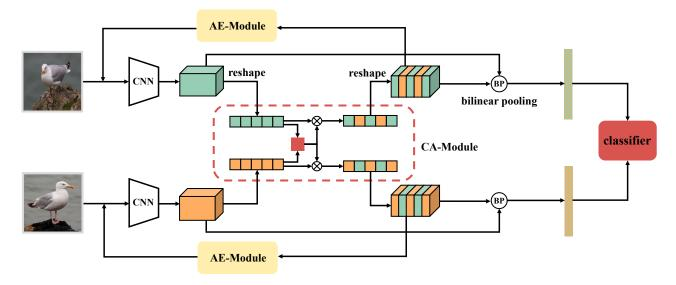


Fig. 2. The framework of the progressive co-attention network (PCA-Net). The CA-Module can model the channel-wise interaction within a pair of samecategory images to focus on the prominent areas with common characteristics. The AE-Module can erase the images to distract attention to other areas to capture complementary features.

TABLE II Comparative experiment between recent methods with our method on CUB-200-2011, Stanford Cars, and FGVC Aircraft. The best result is colored in red, and the second best result is colored in blue.

Madla ad	D1-1	I	CUB 200 2011 (0)	Stanfand Cana (St.)	ECUC Alignet (01)
Method	Backbone	Input size	CUB-200-2011 (%)	Stanford Cars (%)	FGVC-Aircraft (%)
FT VGG-19 [24]	VGG-19	448×448	77.8	84.9	84.8
RA-CNN [13]	VGG-19	448×448	85.3	92.5	-
MA-CNN [25]	VGG-19	448×448	86.5	92.8	89.9
FT ResNet-50 [24]	ResNet-50	448×448	84.1	91.7	88.5
RAM [26]	ResNet-50	448×448	86.0	93.1	-
DFL-CNN [24]	ResNet-50	448×448	87.4	93.1	91.7
NTS-Net [14]	ResNet-50	448×448	87.5	93.9	91.4
MC-Loss [27]	ResNet-50	448×448	87.3	93.7	92.6
TASN [28]	ResNet-50	448×448	87.9	93.8	-
Cross-X [29]	ResNet-50	448×448	87.7	94.6	92.6
ACNet [30]	ResNet-50	448×448	88.1	94.6	92.4
MAMC [16]	ResNet-50	448×448	86.2	92.8	-
MAMC [16]	ResNet-101	448×448	86.5	93.0	-
CIN [23]	ResNet-50	448×448	87.5	94.1	92.6
CIN [23]	ResNet-101	448×448	88.1	94.5	92.8
API-Net [22]	ResNet-50	448×448	87.7	94.8	93.0
API-Net [22]	ResNet-101	448×448	88.6	94.9	93.4
Ours	ResNet-50	448×448	88.3	94.3	92.4
Ours	ResNet-101	448×448	88.9	94.6	92.8

feature maps of the original image, and F_E denotes the feature maps extracted from the erased image. These features are then fed to a fully-connection layer with a softmax function for the final classification.

During training phase, the whole model is optimized by losses defined as

$$L = \sum_{i \in I} L_{cls}(Y^i, Y^*) + \lambda L_{cen}(Y^i, Y^c), \tag{6}$$

where L_{cls} denotes the cross-entropy loss, L_{cen} denotes the center loss and λ denotes the weight of L_{cen} . Y^i is the predicted bilinear label vector based on features F_O , F_W and F_E . Y^* is the ground-truth label vector and Y^c is the learned center vector of category.

III. EXPERIMENTS AND DISCUSSIONS

We evaluate the proposed approach on three publicly competitive fine-grained visual classification datasets, including CUB-200-2011 [5], Stanford Cars [6], and FGVC Aircraft [7]. The detailed statistics with category numbers and the standard training/testing splits are summarized in Table I. We employ top-1 accuracy as evaluation metric.

A. Implementation details

In all experiments, we use ResNet-50 [4] and ResNet-101 [4] as our base networks. We remove the last pooling layer and fully-connected layer, and add a billinear pooling [17] to generate a more powerful feature representation. Then send the feature representation to a new fully-connected layer. The




Fig. 3. The first line is the original images, the second line is the features learned by the base model, and the third line is the features learned by the proposed method. It can be observed that the proposed method has learned more feature information than the base model.

convolutional layers are pretrained on ImageNet [32] and the fully connected layer is randomly initialized.

The input image size of all experiments is 448×448 , which is the same as the most state-of-the-art fine-grained classification approaches [14], [16], [23], [24], [28]. In order to improve the generalization ability of the model, we implement data augmentation including random cropping and random horizontal flipping during training phase. Only center cropping is involved in inference phase. All experimental models are trained for 180 epochs, using SGD as optimizer. The initial learning rate is set to 0.01, which annealed by 0.9 every 2 epoches. We use a batch size of 32, and the last 16 samples belong to the same category as the first 16 samples. The weight decay is set to 10^{-5} and the momentum is set to 0.9.

B. Experimental results

The proposed method is compared with several representative methods without extra annotations on three fine-grained benchmark datasets of CUB-200-2011, Stanford Cars, and FGVC Aircraft, as shown in Table II. The proposed method performs competitive results compared with the state of-the-art methods.

Specifically, the top-1 accuracy of the proposed method on CUB-200-2011 dataset is 88.9%, which is better than 88.6% of API-Net [22]. API-Net performs well because it also takes a pair of images as input, and learns a mutual feature vector by modeling the interaction between them to capture the semantic difference in the input pair. Our method is to capture the semantically similarity of a pair of same-category images, and disperse the network's attention to each discriminative area of the image.

On the other two datasets, our method also performs well, which achieves the result with 94.6% top-1 accuracy for Stanford Cars dataset and 92.8% top-1 accuracy for FGVC-Aircraft dataset. However, our method does not obtain the best results on these two datasets. Since cars and aircrafts are rigid objects, the intra-class variances of them are not assignificant as birds. And our method works better for objects that greatly vary within the category.

TABLE III Ablation studies

CA-Module	AE-Module	center loss	accuracy(%)
\checkmark			86.8
	\checkmark		86.5
\checkmark		\checkmark	87.9
	\checkmark	\checkmark	87.5
\checkmark	\checkmark	\checkmark	88.3

C. Ablation studies

In order to verify the effectiveness of each component in the model, we conduct ablation studies on CUB-200-2011 dataset using ResNet-50 with some of components removed for better understanding the behavior of the model, as shown in Table III.

It can be observed that CA-Module generates weighted feature maps through modeling the channel-wise interaction of same-category images, so that the network can learn their common features. AE-Module erases the most prominent area based on the weighted feature maps, making the informative areas learned by the network diversified. The center loss makes the extracted features more discriminative by constraining the distance between the feature vector and the center vector of the corresponding category. Each component of the model contributes to performance.

D. Visualizations

In order to further evaluate the effectiveness of our method, we apply Grad-CAM [33] to visualize the images of the CUB-200-2011 dataset. Grad-CAM is formed by weighted summation of feature maps, which can show the importance of each area to its classification. We compare the visualization results of our method with the base model (ResNet-50), as shown in Figure 3. It can be observed that the base model only learns the most prominent area of the image, such as the bird's beak. Our method can learn more abundant and discriminative features, including wings and claws. This is because that our method can distribute attention to each area to make the prediction more comprehensive, which can not only focus on the salient features, but also capture the subtle and fine-grained features.

IV. CONCLUSIONS

We propose an effective fine-grained visual classification method, namely progressive co-attention network. Among them, the co-attention module learns discriminative features by comparing same-category images, and the attention erase module learns subtle complementary features of images by erasing the most prominent area. We have conducted experiments on CUB-200-2011, Stanford Cars, and FGVC Aircraft datasets, which are superior to most existing methods.

Acknowledgments: This work was supported in part by the National Key R & D Program of China under Grant 2019YFF0303300 and under Subject II No.2019YFF0303302, in part by National Natural Science Foundation of China (NSFC) No.61922015,61773071, U19B2036, in part by Beijing Natural ScienceFoundation Project No. Z200002.

REFERENCES

- Alex Krizhevsky, Ilya Sutskever, and Geoffrey E Hinton, "Imagenet classification with deep convolutional neural networks," in Advances in Neural Information Processing Systems, 2012.
- [2] Karen Simonyan and Andrew Zisserman, "Very deep convolutional networks for large-scale image recognition," arXiv preprint arXiv:1409.1556, 2014.
- [3] Christian Szegedy, Wei Liu, Yangqing Jia, Pierre Sermanet, Scott Reed, Dragomir Anguelov, Dumitru Erhan, Vincent Vanhoucke, and Andrew Rabinovich, "Going deeper with convolutions," in *CVPR*, 2015.
- [4] Kaiming He, Xiangyu Zhang, Shaoqing Ren, and Jian Sun, "Deep residual learning for image recognition," in CVPR, 2016.
- [5] Catherine Wah, Steve Branson, Peter Welinder, Pietro Perona, and Serge Belongie, "The caltech-ucsd birds-200-2011 dataset," Tech. Rep., 2011.
- [6] Jonathan Krause, Michael Stark, Jia Deng, and Li Fei-Fei, "3d object representations for fine-grained categorization," in *ICCV workshops*, 2013.
- [7] Subhransu Maji, Esa Rahtu, Juho Kannala, Matthew Blaschko, and Andrea Vedaldi, "Fine-grained visual classification of aircraft," Tech. Rep., 2013.
- [8] Thomas Berg and Peter Belhumeur, "Poof: Part-based one-vs.-one features for fine-grained categorization, face verification, and attribute estimation," in CVPR, 2013.
- [9] Bangpeng Yao, Gary Bradski, and Li Fei-Fei, "A codebook-free and annotation-free approach for fine-grained image categorization," in *CVPR*, 2012.
- [10] Yuning Chai, Victor Lempitsky, and Andrew Zisserman, "Symbiotic segmentation and part localization for fine-grained categorization," in *ICCV*, 2013.
- [11] Philippe-Henri Gosselin, Naila Murray, Hervé Jégou, and Florent Perronnin, "Revisiting the fisher vector for fine-grained classification," *Pattern Recognition Letters*, vol. 49, pp. 92–98, 2014.
- [12] Max Jaderberg, Karen Simonyan, Andrew Zisserman, et al., "Spatial transformer networks," in *NeurIPS*, 2015.
- [13] Jianlong Fu, Heliang Zheng, and Tao Mei, "Look closer to see better: Recurrent attention convolutional neural network for fine-grained image recognition," in CVPR, 2017.
- [14] Ze Yang, Tiange Luo, Dong Wang, Zhiqiang Hu, Jun Gao, and Liwei Wang, "Learning to navigate for fine-grained classification," in ECCV, 2018.
- [15] Ruoyi Du, Dongliang Chang, Ayan Kumar Bhunia, Jiyang Xie, Yi-Zhe Song, Zhanyu Ma, and Jun Guo, "Fine-grained visual classification via progressive multi-granularity training of jigsaw patches," in ECCV, 2020.
- [16] Ming Sun, Yuchen Yuan, Feng Zhou, and Errui Ding, "Multi-attention multi-class constraint for fine-grained image recognition," in ECCV, 2018.
- [17] Tsung-Yu Lin, Aruni RoyChowdhury, and Subhransu Maji, "Bilinear cnn models for fine-grained visual recognition," in *ICCV*, 2015.
- [18] Yang Gao, Oscar Beijbom, Ning Zhang, and Trevor Darrell, "Compact bilinear pooling," in CVPR, 2016, pp. 317–326.

- [19] Shu Kong and Charless Fowlkes, "Low-rank bilinear pooling for finegrained classification," in CVPR, 2017.
- [20] Yin Cui, Feng Zhou, Jiang Wang, Xiao Liu, Yuanqing Lin, and Serge Belongie, "Kernel pooling for convolutional neural networks," in *CVPR*, 2017.
- [21] Sijia Cai, Wangmeng Zuo, and Lei Zhang, "Higher-order integration of hierarchical convolutional activations for fine-grained visual categorization," in *ICCV*, 2017.
- [22] Peiqin Zhuang, Yali Wang, and Yu Qiao, "Learning attentive pairwise interaction for fine-grained classification.," in AAAI, 2020.
- [23] Yu Gao, Xintong Han, Xun Wang, Weilin Huang, and Matthew R. Scott, "Channel Interaction Networks for Fine-Grained Image Categorization," arXiv e-prints, 2020.
- [24] Yaming Wang, Vlad I Morariu, and Larry S Davis, "Learning a discriminative filter bank within a cnn for fine-grained recognition," in *CVPR*, 2018.
- [25] Heliang Zheng, Jianlong Fu, Tao Mei, and Jiebo Luo, "Learning multi-attention convolutional neural network for fine-grained image recognition," in *ICCV*, 2017.
- [26] Zhichao Li, Yi Yang, Xiao Liu, Feng Zhou, Shilei Wen, and Wei Xu, "Dynamic computational time for visual attention," in *ICCV*, 2017.
- [27] Dongliang Chang, Yifeng Ding, Jiyang Xie, Ayan Kumar Bhunia, Xiaoxu Li, Zhanyu Ma, Ming Wu, Jun Guo, and Yi-Zhe Song, "The devil is in the channels: Mutual-channel loss for fine-grained image classification," *IEEE Transactions on Image Processing*, 2020.
- [28] Heliang Zheng, Jianlong Fu, Zheng-Jun Zha, and Jiebo Luo, "Looking for the devil in the details: Learning trilinear attention sampling network for fine-grained image recognition," in *CVPR*, 2019.
- [29] Wei Luo, Xitong Yang, Xianjie Mo, Yuheng Lu, Larry S Davis, Jun Li, Jian Yang, and Ser-Nam Lim, "Cross-x learning for fine-grained visual categorization," in *ICCV*, 2019.
- [30] Ruyi Ji, Longyin Wen, Libo Zhang, Dawei Du, Yanjun Wu, Chen Zhao, Xianglong Liu, and Feiyue Huang, "Attention convolutional binary neural tree for fine-grained visual categorization," arXiv preprint arXiv:1909.11378, 2019.
- [31] Yandong Wen, Kaipeng Zhang, Zhifeng Li, and Yu Qiao, "A discriminative feature learning approach for deep face recognition," in ECCV, 2016.
- [32] Jia Deng, Wei Dong, Richard Socher, Li-Jia Li, Kai Li, and Li Fei-Fei, "Imagenet: A large-scale hierarchical image database," in CVPR, 2009.
- [33] Ramprasaath R. Selvaraju, Michael Cogswell, Abhishek Das, Ramakrishna Vedantam, Devi Parikh, and Dhruv Batra, "Grad-cam: Visual explanations from deep networks via gradient-based localization," in *ICCV*, 2017.