Lucky planets: how circum-binary planets survive the supernova in one of the inner-binary components

Fedde Fagginger Auer, Simon Portegies Zwart

Leiden Observatory, Leiden University, PO Box 9513, 2300 RA, Leiden, The Netherlands * spz@strw.leidenuniv.nl

Abstract

Since the discovery of exoplanets around pulsars, there has been a debate on their origin. Popular scenarios include in situ formation or the dynamical capture of a planet in a dense stellar system. The possibility of a planet surviving its host star's supernova is often neglected, because a planet in orbit around a single exploding star is not expected to survive the supernova. A circum-binary planet, however, may stand a chance in staying bound when one of the binary components explodes. We investigate the latter and constrain the distribution of post-supernova orbital parameters of circum-binary planets. This is done by performing population synthesis calculations of binary stars until the first supernova. Just before the supernova, we add a planet in orbit around the binary to study its survivability. In our supernova model, the exploding star's mass is assumed to change instantaneously, and we apply a velocity kick to the newly formed remnant. The mass loss and velocity kick affect the orbits of the two stars and the planet. Only $2 \cdot 10^{-3}$ of systems survive the supernova while keeping the circum-binary planet bound. The surviving planetary orbits are wide ($a \gtrsim 10$ au) and eccentric ($e \gtrsim 0.3$). It turns out much more likely ($3 \cdot 10^{-2}$ system fraction) that the newly formed compact object is ejected from the system, leaving the planet bound to its companion star in a highly eccentric orbit (typically $\gtrsim 0.9$). We expect that the Milky way Galaxy hosts at most 10 x-ray binaries that are still orbited by a planet, and $\lesssim 150$ planets that survived in orbit around the compact object's companion. These numbers should be convolved with the fraction of massive binaries that is orbited by a planet.

1 Introduction

The first exoplanet was discovered through pulsar timing variations in PSR B1257+12 [1]. Since then, thousands of exoplanets have been found. Most in orbit around a hydrogen-burning star, but a few around pulsars, including PSR B1620-26b [2] and PSR B0943+10b and c [3]. The planet around B1620-26 was probably captured in a dynamical interaction [4], and the planets around B1257+12 may have formed in a circum-stellar debris disk [5]. The pulsars PSR B1257+12, PSR B0943+10 and B1620-26 are expected to have acquired their planets after the supernova. This argument is further supported by the discovery of a debris disk around pulsar 4U 0142+61 [6], which could be in a state of forming planets.

It seems very unlikely that a planet survives the supernova in which a neutron star or black hole forms. Mass loss hampers the survivability of the planet, and also the natal kick [7,8] imparted to the compact object easily ionizes the planet [9]. The possibility that a planet survives a supernova is therefore generally ignored in studies on the origin of planets around pulsars (for instance in [10]). There is, however, a small but finite probability that the kick prevents the system from being ionized, this effect is considered important for the survivability of low-mass x-ray binaries [11–15]. Although, this might works effectively for low-mass x-ray binaries, the binding energy of an orbiting planet is considerably lower, and therefore the planet is easily lost.

The survivability of a planet in orbit around a binary, of which one of the components experiences a supernova may be considerably larger then when the planet directly orbits the exploding star. The lower relative mass loss in a binary compared to a single star and the dilution of the velocity kick may cause the planet to survive either in orbit around the binary, or around the original secondary star (in which case the compact object is ejected from the system).

We calculate the probability that a circum-binary planet survives the first supernova in a massive binary. In a first step, we perform a binary population synthesis study to determine the orbital phase-space distribution of the pre-supernova binary system. We subsequently add a planet in orbit around the binary and analytically calculate the supernova's effect on the system to determine the planet's survivability and post-supernova orbital parameters.

2 Method

We approach the problem on the survivability of circum-binary planets using a combination of techniques. First, we perform a series of population synthesis calculations for binary stars. The binaries that survive until they experience their first supernovae are, in the second step, provided with a circum-binary planet in a stable orbit, after which we resolve the supernova explosion. This second step is calculated analytically for each individual system, and a population study is carried out through Monte Carlo sampling.

2.1 Population synthesis calculations of pre-supernova binaries

Binary evolution is a complicated non-linear problem that is not easily performed analytically [16, see however]. Therefore we perform this part of the calculation numerically, using the publicly available and well-tested binary population-synthesis code SeBa [17,18]. We adopt the version available in the Astrophysics Multipurpose Software Environment [19, AMUSE]. The code takes the metallicities and masses of the two stars (m_1 and m_2 , at zero age) and together with the orbital period and the eccentricity (e_i), the code gives the evolution of these parameters as a function of time. We adopt Solar metallicity throughout this study.

There are quite a number of free parameters in a binary population synthesis code [20]. The most important ones are the treatment of non-conservative mass transfer, the amount of angular momentum per unit mass that is lost by the mass, leaving the binary system (β), and the common-envelope treatment (often summarized in the parameters $\alpha\lambda$ and γ). We adopt the model parameters as in [13, their model C, see table 1, $\alpha\lambda = 0.5$, $\beta = 6$ and $\gamma = 1$], which matches with the Galactic x-ray binary population.

We determine the probability density function for pre-supernova parameters in phase space

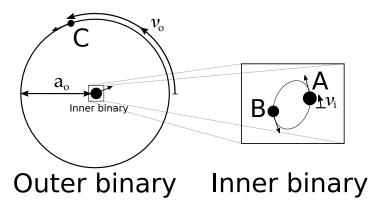


Figure 1: The geometry of the hierarchical triple with stars A, B, the planet C, the inner (outer) binary true anomaly ν_i (ν_o), and outer binary semi-major axis a_o . In the outer binary the inner binary is represented by its center of mass.

through binary population synthesis, and subsequently, apply a kernel-density estimator to smooth these distributions. In the next step, we use these smoothed distributions randomly selecting pre-supernova binaries to which we add a planet and subsequently apply the effect of the supernova.

2.2 Analytic considerations of the post-supernova system

The effect of a supernova on a binary system was explored by [9]. Later [11, 17, 21] further studied the binary's survivability through population synthesis, expanding the original formulation for [9] to include elliptical orbits and a wide range of velocity kicks imparted to the newly formed compact object. [22] and [23] subsequently expanded the formalism to multiple systems by considering a hierarchy of nested binaries. We expand on these studies by adopting a planet around a binary system of which one component instantaneously loses mass isotropically and receives a velocity kick.

In figure 1 we sketch the adopted configuration, in which an inner binary (star A and star B) is orbited by planet (C). The properties of the inner (outer) binary are labeled with subscript i (o). The star A undergoes the supernova. We further adopt the notation from [21], and with that the remnant mass m'_A and the average orbital velocity $v_{\rm orb}$.

$$\tilde{m} = \frac{m_A + m_B}{m_A' + m_B}, \quad \tilde{v} = \frac{|\mathbf{v}_{\text{kick}}|}{v_{\text{orb}}}, \quad \mu_B = \frac{m_B}{m_A + m_B}.$$

For a circular binary we have the expression for the orbital energy after the supernova:

$$E' = -\frac{Gm'_A m_B}{2a} \Delta,$$

$$\Delta = \frac{2a}{|\mathbf{r} - \delta \mathbf{r}|} - \tilde{m}(1 + \tilde{v}^2 - 2\tilde{v}\cos(\theta)\cos(\phi)).$$

Here θ , ϕ give the kick direction (we define $\theta = \phi = 0$ to be a kick anti-parallel to orbital motion, and therefore have a minus sign difference with [21]), a is the semi-major axis, and \mathbf{r} the relative position vector between the binary components. The shift $\delta \mathbf{r}$ allows for an instantaneous displacement caused by the supernova when it occurrs in a multiple system an

the supernova mass-shell passes the companion star [24, see]. A bound orbit requires E' < 0 and therefore $\Delta > 0$. This inequality gives the physical requirements on the mass loss and velocity kick. Combining this with the method of [22] we can derive a similar formula for the outer binary in the hierarchical triple. Both binaries are initially circular and co-planar (see figure 1). We pick the inner binary's true anomaly $\nu_i = 0$ and assume $m_C \ll m_A, m_B$. We define a Δ_i, Δ_o for both binaries. The supernova in the inner binary leads to an 'effective' supernova in the outer binary through an instantaneous change in the mass, position, and velocity of the inner binary center of mass:

$$\tilde{m}_o = \frac{(m_A + m_B) + m_C}{(m_A' + m_B) + m_C} \approx \frac{m_A + m_B}{m_A' + m_B} = \tilde{m}_i \equiv \tilde{m},$$

$$\delta \mathbf{r}_{\text{COM}} = -\mu_B(\tilde{m} - 1)a_i\hat{\mathbf{r}}_i,$$

$$\delta \dot{\mathbf{r}}_{\text{COM}} = v_{\text{orb},i}[-\mu_B(\tilde{m} - 1)\hat{\dot{\mathbf{r}}}_i + (1 - \tilde{m}\mu_B)\tilde{v}_i\hat{\mathbf{v}}_{\text{kick}}].$$

We define auxiliary variables:

$$\begin{split} l &= a_o/a_i, \\ K_1 &= \mu_B(\tilde{m} - 1) = \mu_B(m_A - m_A')/(m_A' + m_B), \\ K_2 &= 1 - \tilde{m}\mu_B = m_A'/(m_A' + m_B), \\ \alpha &= [1 + (K_1l^{-1})^2 + 2K_1l^{-1}\cos(\nu_o)]^{-1/2}, \\ \beta &= [1 + lK_1^2 + 2\sqrt{l}K_1\cos(\nu_o)]^{1/2}, \\ \gamma &= \sqrt{l}K_2, \\ \phi_0 &= \arctan\left(\frac{\sin(\nu_o)}{\cos(\nu_o) + \sqrt{l}K_1}\right), \\ &+ \frac{\pi}{2}(1 - \operatorname{sgn}(\cos(\nu_o) + \sqrt{l}K_1))/ \end{split}$$

Letting $\tilde{v} = \tilde{v}_i$, this leads to expressions for $\Delta_{i,o}$:

$$\Delta_i = 2 - \tilde{m}[1 + \tilde{v}^2 - 2\tilde{v}\cos(\theta)\cos(\phi)],$$

$$\Delta_o = 2\alpha - \tilde{m}[\beta^2 + (\gamma\tilde{v})^2 + 2\beta\gamma\tilde{v}\cos(\theta)\cos(\phi - \phi_0)].$$

Note that each of the terms in Δ_o are re-scaled versions of similar terms in Δ_i . Each of the factors α, β, γ gives the effect of the supernova in the inner binary on the outer binary. The effect of kick direction compared to the planet's true anomaly on the outer binary survivability is given by ϕ_0 . We can obtain limits on the magnitude of the kick and its direction by following [21]. A new constraint for the triple system is the existence of a maximum \tilde{m} . From the inequalities $\Delta_i > 0, \Delta_o > 0$ we get requirements on the kick magnitude. Specifically, \tilde{v} must be in the intervals

$$\left[1 - \sqrt{\frac{2}{\tilde{m}}}, 1 + \sqrt{\frac{2}{\tilde{m}}}\right] \text{ and } \left[\frac{\beta}{\gamma} - \sqrt{\frac{2\alpha}{\tilde{m}\gamma^2}}, \frac{\beta}{\gamma} + \sqrt{\frac{2\alpha}{\tilde{m}\gamma^2}}\right].$$

In the limit $m'_A \to 0$ the value of γ^{-1} diverges, and the lower bound of the second interval may exceed the upper bound of the first interval (depending on its sign). In such a case, the system cannot remain bound, leading to a maximum allowed mass loss \tilde{m}_{max} . This value is limited by the constraint $m'_A \geq 0$, which sets $\tilde{m} \leq \tilde{m}_{\text{max}} \leq \mu_B^{-1}$. This is plotted in figure 2.

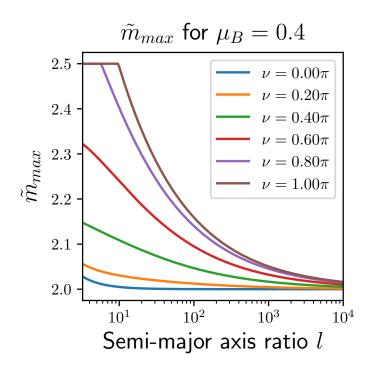


Figure 2: Maximum relative mass loss $\tilde{m}_{\text{max}} = (m_A + m_B)/(m'_{A,\text{min}} + m_B)$ as a function of semi-major axis ratio $l = a_o/a_i$ for various outer binary true anomalies.

The survivability of the (B,C) as a bound subsystem with A ejected can be investigated by letting $m'_A \to 0$ in Δ_o . The terms containing parameters related to the kick drop out and $\tilde{m} \to \mu_B^{-1}$, removing all references to the remnant as expected. Examining the limits $\Delta_{(B,C)} = 0$ gives the boundaries in μ_B, l, ν_o phase space where (B,C) remains bound. This is plotted in figure 3. For each pair μ_B, l we maximize $\Delta_{(B,C)}$ by picking $\nu_o = \pi$. Any value ν_o that leaves (B,C) bound must be in an interval around $\nu_o = \pi$ (which corresponds to B and C having parallel velocity vectors). Note that $\Delta_{(B,C)}$ depends on $\cos(\nu_0)$, and is independent of $\sin(\nu_0)$. Furthermore, because $\cos(\nu_o)$ is an even function around $\nu_o = \pi$ the interval must be symmetric. We can define a $\nu_{\text{crit}}(\mu_B, l)$ so that $\Delta_{(B,C)} > 0$ if $\nu_o \in (\pi - \nu_{\text{crit}}, \pi + \nu_{\text{crit}})$. For a uniformly random ν_o at the time of the supernova the probability of the planet remaining bound is ν_{crit}/π .

3 Results

Having set out the framework for determining the pre-supernova binary properties, and describing the effect of the supernova on the triple, we now combine both to study the survivability of a circum-binary planet. Following [17], we write systems by assing the first three letters of the alphabet to the two stars and the planet. Parenthesis indicate a bound system, and multiple braces a hierarchy. The initial triple, for example, then is written as ((A, B), C), and a possible binary between the seconday star and the planet with a unbound primary is written as A, (B, C).

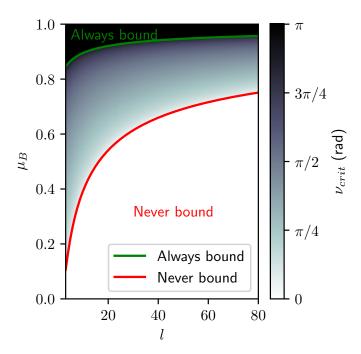


Figure 3: Boundaries in μ_B , l, ν_o phase space for which the (B,C) subsystem remains bound when the remnant star A is ejected from the system. The system (B,C) remains bound if $\nu_o \in (\pi - \nu_{\rm crit}, \pi + \nu_{\rm crit})$.

3.1 Specific choice of initial conditions

We initialize zero-age main-sequence binaries and evolved then using population synthesis (see section 2.1). In table 1 we give the initial conditions.

Binaries that merge or dissociate before the supernova occurs are discarded. We subsequently train the sklearn kernel density estimator on $\ln(m_A)$, $\ln(m_B)$, $\ln(a_i)$, $\ln(e_i/(1-e_i)$, $\ln(a_{i,\max})$, and the logarithm of the remnant mass, so the values drawn from this distribution are positive and e_i is in the range (0,1). Here $a_{i,\max}$ is the largest semi-major axis encountered during the evolution of the inner binary and e_i the inner binarie's eccentricity. These values are important for the next step in which we add a planet to the system.

The mass of a black hole is determined by SeBa, but for the neutron-star mass we adopt a Gaussian distribution with mean 1.325 M_{\odot} and standard deviation of 0.1125 M_{\odot} independent

Table 1: Initial parameter distributions and value ranges for the inner eccentricity e_i , mass m_1 , mass ratio m_2/m_1 , and orbital period P. the primary mass-function and eccentricity limits are adopted from [25] and [26], respectively.

Parameter	Distribution shape	Value range
$m_1[{ m M}_{\odot}]$	$(m_1[{ m M}_{\odot}])^{-2.3}$	[10, 100]
m_2/m_1	$(m_2/m_1)^{0.1}$	$[6 \cdot 10^{-3}, 1]$
$\log_{10}(P[d])$	$\log_{10}(P[d])^{0.2}$	[0, 4]
e_i	$e_i^{-0.6}$	$[10^{-4}, 0.9]$

Table 2: Parameter distributions for the hierarchical triple and velocity kick. Here e refers to eccentricity, i to inclination, and ω to argument of periapsis. The parameter $a_{i,\text{max}}$ is the maximum inner binary semi-major axis found during the SeBa evolution. the lower and upper limits to the semi-major axis are from [28] and [29], respectively.

Parameter	Distribution shape	Value range
		/parameters
$a_o/a_{i,\max}$	$(a_o/a_{i,\max})^{-1}$	[3.23, 1000]
$ \mathbf{v}_{ m kick} [{ m km/s}]$	Maxwellian	$\sigma = 265$
Kick direction	Uniform	Sphere
$m_C[M_{\odot}]$	Uniform	$[10^{-5}, 5 \cdot 10^{-3}]$
e_o	-	0
i_o	-	0
i_i	-	0
$ u_o$	Uniform	$[0,2\pi]$
$ u_i$	Uniform	$[0,2\pi]$
ω_i	Uniform	$[0,2\pi]$

of the progenitor mass [27, figure 2 in]. The other parameters for the supernova kick are drawn randomly from the distribution functions presented in table 2.

3.2 Evolution of the inner binary

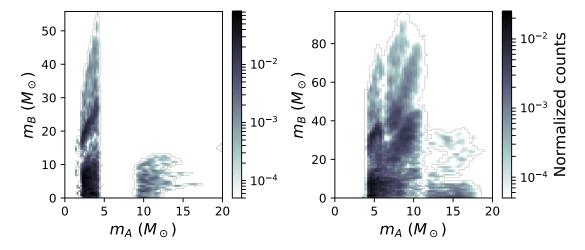
After having determined the initial parameter space, we evolve a total of 4.8×10^4 zero binaries up to the moment of the first supernova.

A fraction of 0.14 experienced a supernova resulting in a black hole, 0.08 produced a neutron star in a supernova explosion, 0.03 left no remnant after the supernova; the rest either resulted in a merger, dissociates or did not experience a supernova. We do not discuss the evolution of these systems here, but adopt the eventual distributions of the orbital parameters of the surviving binaries to further explore the possibility that a circum-binary planet survives the supernova.

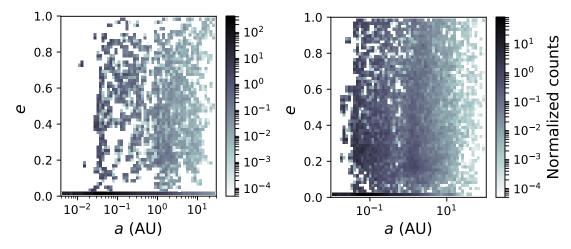
Figure 4 shows the parameter distributions for the simulations leaving a remnant. Most of the supernova progenitors have a mass $m_A < 10 \, M_{\odot}$, while there are secondary masses as high as $80 \, M_{\odot}$. Most of the supernovae are stripped core-collapse supernovae [30] that result from the mass transfer during the system evolution.

Figure 4 shows that most inner binaries have semi-major axes < 1 au, while the outer orbits $a_o \gtrsim 10$ au except for highly eccentric final planet orbits, which we expect to satisfy the stability criterion [29,31].

In section 2.2 we showed that the relative mass loss, the relative size of the outer binary with respect to the inner binary, and the natal kick magnitude relative to the orbital velocity are important parameters for determining the survivability of the system. The majority of the inner binary orbits are circularized during their evolution, with three orders of magnitude spread in semi-major axes. The survivability of a planet in orbit around a binary system in which one of the stars experiences a supernova is generally small but finite. Over the adopted range of relative kick velocities and the calculated relative mass losses, there remains a finite probability that the entire triple remains bound, or that the planet remains bound around



(a) Pre-supernova masses for binaries with a (b) Pre-supernova masses for binaries with a neutron star. black hole.



(c) Semi-major axis versus eccentricity for (d) Semi-major axis versus eccentricity for neutron-star binaries directly after the super- black-hole binaries directly after the supernov. nova

Figure 4: Distribution of the parameters for the inner binaries just before and after the supernova for both neutron stars and black holes.

the original secondary star.

3.3 Survivability of the planet after the supernova

In order to study the probability that a planet survives in orbit throughout the supernova, we add a planet, with a mass chosen uniformly between $10^{-5} \,\mathrm{M_\odot}$ and $5 \times 10^{-3} \,\mathrm{M_\odot}$ and orbital separation between $a_0 = 3.23 \,a_{i,\mathrm{max}}$ to $1000 \,a_{i,\mathrm{max}}$ (flat in $\log(a_p)$). The inner limit is chosen to assure that the planet would remain stable throughout the evolution of the inner binary [31, 32]. However, we also refer to [29] for a more empirical characterization. Mass lost from non-conservative mass transfer in the inner binary or by the wind of one of the components will have driven the planet further out, but we ignore that here. The planets are chosen to have prograde circular orbits in the binary plane.

The supernova applies an instantaneous mass loss and velocity change to A, which leads to a mass change, center of mass displacement, and center of mass velocity change for the inner binary, which causes an effective supernova in the outer binary, as in [22]. The result may be one of the following:

- The entire triple dissociates: A, B, C,
- The triple becomes dynamically unstable and undergoes a three-body interaction,
- The inner binary remains bound, but the planet escapes: (A, B), C,
- A and C remain bound, but B escapes: (A, C), B,
- B and C remain bound, but A escapes: A, (B, C),
- The entire triple remains bound: ((A, B), C),

We look at every possible combination of A, B and C and determine the distribution of the corresponding orbital elements.

Using the earlier mentioned binary population synthesis results, we generate 4×10^6 presupernova systems with a neutron star and 4×10^6 with a black hole, each of which with a circum-binary planet.

Neutron stars acquire a velocity kick upon their formation in a supernova. This kick's magnitude and direction are crucial for the survivability of the binary system and important for the orbital parameters when the binary remains bound. We adopt the distribution of pulsar kicks from [28], which is described by a Maxwellian distribution with a dispersion of $\sigma=265~\mathrm{km/s}$. This distribution appears consistent with population statistics of x-ray binaries in the Milky Way [13]. Black holes are expected to receive a lower kick velocity, which we address by applying a momentum-kick.

In figure 5, we show, as a function of a_o , the fraction of simulations that experience a supernova (see 2.1). The increasing noise at high $a_o > 10^3$ au in this figure is due to the smaller number of simulations in that region of parameter space. Another interesting feature is that for $a_o \lesssim 10^2$ au the probability of (B,C) to remain bound is larger than (A,B) staying bound. We attribute the decrease in the fraction of (A,B) systems that stay bound for $a_o > 10^3$ au to the systematically larger measure of a_i in this region. The ratio $a_o/a_{i,\text{max}}$ is fixed between 3.23 and 1000. Therefore, at large values for a_o the average orbital separation for the inner binary also increases. Larger separation leads to a lower orbital velocity and thus a larger relative-velocity kick $\tilde{v} = |\mathbf{v}_{\text{kick}}|/v_{\text{orb}}$, which results in a lower probability to remain

bound. The majority of triples that survive the supernova are dynamically stable, which is a direct consequence of the difference in size between the inner and outer binary.

In only 3 of the 9×10^6 simulations, the planet remains bound to the exploding star, leading to a binary composed of (A, C). These are not presented in figure 5. For this to happen, the remnant must receive a kick in the right direction and with the proper magnitude to either pass close-by the planet C, or it escapes the system, leaving the companion star B bound to the planet. Both processes are improbable, as expected, which is confirmed by the small number of occurrences in our simulations.

In figure 6 we present the branching ratios of all occurrences in our simulations. Following the appropriate branches, the total probability for the triple to survive is $2 \cdot 10^{-3}$, and the probability that (B,C) remains bound is $3 \cdot 10^{-2}$. The currently detected number of x-ray binaries is around 300 [33,34], with estimates of ~ 1300 [35] and up to 10^4 [36]. With these last two estimates, the expected number of x-ray binaries that after the supernova still host a circum-binary planet is $\lesssim 10$. The Galaxy may host a few x-ray binaries with a circumbinary planet that survived its host's supernova. There is a comparable probability for the entire triple to remain bound but becoming unstable. In the latter case, the planet may either collide with one of the stars or be ejected to become a rogue planet.

In figure 7 we present the distribution of final (post supernova) orbital parameters (semi-major axis and eccentricity) of the planet that survives. The planet then either orbits an inner binary with a neutron star or black hole, or it orbits the original secondary star. Mass loss in the inner binary generally induces a considerable eccentricity in the final orbit. Surviving planets therefore typically have eccentric orbits, with a wide range of semi-major axes. This excludes planets found on circular orbits having survived a supernova in their host system. There is an absence of stable triples with semi-major axes larger than 10^3 au and low eccentricities. The probability for stable triples quickly drops for $a_o > 10^3$ au, and the new periapsis distance can at most be the apoapsis of the previous orbit. Therefore stable orbits with semi-major axes $\gg 10^3$ au and low eccentricities are excluded. No planets are found with tight $\ll 1$ au orbits because these systems tend to be dynamically unstable, and wider, up to ~ 10 au orbits tend to have high eccentricities. Most of the orbits in the (B,C) subsystems that remain bound have $e_{(B,C)} \approx 1$ due to the extreme mass loss in the triple. Therefore, we predict systems that formed this way to have highly eccentric planetary orbits, with no strong constraints on the semi-major axis.

In figure 8 we present the relative inclination for the planetary orbit with respect to the post-supernova binary. In this case, we used the results for the neutron stars, but the black hole distribution is similar. The majority of the supernova planet-survivors have relatively low inclination compared to the post-supernova binary plane. However, the fraction of planets that acquire a retrograde orbit as a result of the supernova explosion is substantial. The fraction retrograde orbits for circum-binary planets with a neutral star is 0.277 compared to 0.148 for binaries with a black hole. A fraction of 0.206 of the planets around a companion of the exploding star in (B, C) has a retrograde orbit. We notice a slight skewness to negative inclination for the post-supernova planetary orbit compared to the binary planet at low eccentricity ($\lesssim 0.3$). It is not clear to us how the plan symmetric initial conditions, regardless of kick and mass-loss complications, could lead to such asymmetry.

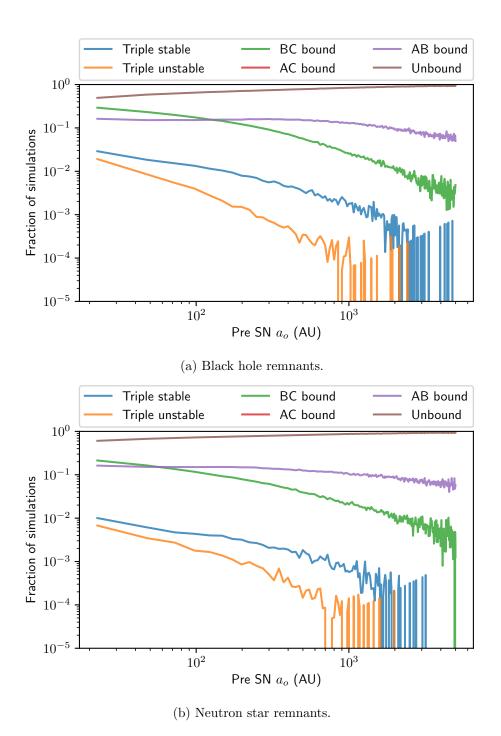


Figure 5: Fraction of simulations per possible outcome of the supernova as a function of the outer binary semi-major axis a_o before the supernova. The fraction of simulations in these figures is calculated as the ratio of two histograms of a_o with linear bins, comparing the number of simulation with a specific outcome to the total number of simulations in a bin. The 'triple unstable' category refers to systems which remain fully bound but become dynamically unstable. The (A, C) systems, though listed in the legend, are not presented because of their low probability of staying bound.

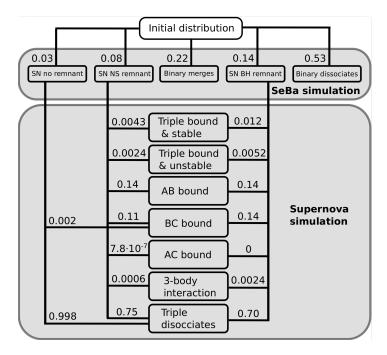


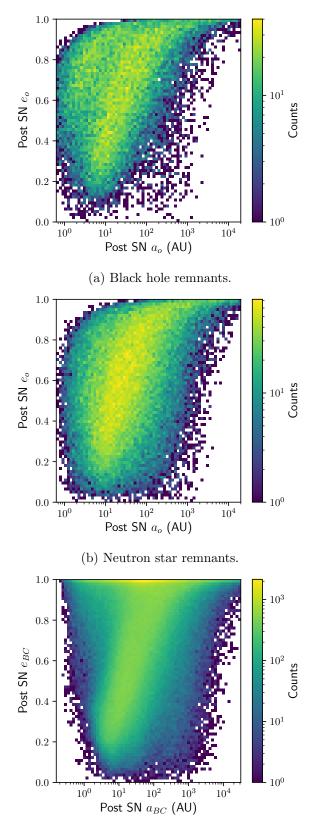
Figure 6: Branching ratios for each possible outcome for the triple system, averaged over all input parameters. The upper branches give the results of the SeBa evolution, and the lower branch the effect of the supernova on the resulting systems.

4 Conclusion

We simulated a population of massive zero-age binaries up to the moment of the first supernova. The surviving binaries were equipped with a circum-binary planet to determine the probability distributions of the planets' orbital parameters that survived the supernova.

After the binary population synthesis calculations (see section 2.1), we analytically derive the planet's survivability (see section 2.2), and subsequently, determine the presented distribution functions for the orbital parameters by mean of Monte Carlo simulations (see section 3). These distribution functions are used to train a kernel-density estimator of the binary population synthesis results. The probability density function of the surviving planetary orbits are determined using Monte Carlo simulations with the kernel-density estimator for the binary parameters as input, adding a planet in orbit around the binary and randomly selected velocity kick to be imparted to the newly formed compact object. The analytic expressions for the amount of mass lost to assure that the planet remains bound and the probability of remaining bound are presented in figures 2 and 3, respectively. The resulting survivability for the planet is illustrated in figure 5.

From the total population of massive Galactic binaries that evolve into x-ray binaries, we derive a fraction of $2 \cdot 10^{-3}$ to keep its circum-binary planet. Here we assumed that all massive binaries are born orbited by a planet. This fraction should therefore be perceived as an upper limit. Interestingly enough, the probability for the planet to remain bound to the exploding star's companion is 15 times higher, or $3 \cdot 10^{-2}$. These systems, however, are probably harder to identify as post-supernova planetary systems except maybe for the curious orbit of the single planet. The probability that two or more planets survive is impractically small.



(c) Case for which the exploding star is ejected.

Figure 7: Distribution for semi-major axis and eccentricity for the orbiting planet that survive the supernova of one of the binary component 3 The panels a) and b) give the orbital elements for the circum-binary planet with a black hole and a neutron star, respectively. Panel c) gives the orbital parameters for the planet in orbit around star B.

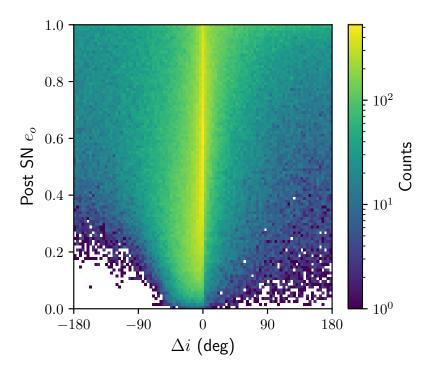


Figure 8: Relative inclination of the planet orbit with respect to the post-supernova binary. Presented in the case where the supernova resulted in a neutron star. $\Delta i = 0$ indicates that the planet still orbits in the plane of the post-supernova binary system. The fraction of retrograde orbits is between 0.148 (for binaries with a black hole) and 0.277 (for binaries with a neutron star).

When both stars and the planet remain bound, the inner binary hosting the compact object continues to evolve into an x-ray binary. In that case, the circum-binary planet may be observed in the x-ray binary phase or around a binary millisecond pulsar once the neutron star has been spun-up. In principle, it is even possible that the planet survives even a second supernova explosion, in which case the planet sticks to the inner compact-object binary until they merge due to the emission of gravitational waves. The probability of this to happen seems small ($\lesssim (0.14 \times 0.017 \times 0.69)^2 \sim 2.7 \cdot 10^{-6}$, for a black hole binary and more than an order of magnitude small for neutron star binaries, see fig 6). When the compact object is ejected, the planet may still survive in a relatively wide and eccentric orbit around the original secondary star. Such systems may be recognizable for their curious planetary orbit and the mass-transfer affected stellar host.

The orbits of the surviving planets are wide, with semi-major axes ranging from ~ 1 au to well over 10^3 au, and over the entire range of eccentricities, but skewed to $e \gtrsim 0.2$ orbits. The majority of systems in which the planet remains bound to the companion of the exploding star tend to have very highly eccentricities $e \gtrsim 0.9$ orbits. Such a system may well lead to a merger between the planet and its newly acquired companion star within a few years after the supernova. For the surviving systems, the discovery of a massive star with a planet in a wide (10 to 10^3 au) and eccentric ($\gtrsim 0.9$) orbit may be a signature of a supernova survival. These planets will have experienced a nearby supernova, possibly obliterating their atmosphere, or at the least enriching it with a healthy radioactive mix of heavy decay-product of the supernova blastwave.

We conclude that $\lesssim 10\,\text{x-ray}$ binaries in the Galaxy may still harbor a circum-binary planet, and up to 150 massive stars may be orbited by a planet in a wide ($\gtrsim 10\,\text{au}$) and highly eccentric ($\gtrsim 0.9$) orbit. Note, however, that we assumed that every binary is orbited by a planet, which seems unlikely [37, see].

The survivability of the circum-binary planets is mediated by the large proportion of stripped (post-mass transfer) supernovae in these simulations. Such a type Ib/c supernova results in a relatively small mass loss which helps keeps the planet bound. Together with the probability of a low kick velocity mediates in the survivability of planets around post-supernova systems. The adopted distribution functions for the kick velocity are very crude and rather important for this study because of the planet's survival. In a future study, it may be worth exploring this part of parameter space more exhaustively. Finally, our conclusions should be checked against observations. Unfortunately, as mentioned in [10] this is not likely to happen soon because for massive stars, both the transit and radial velocity method of detecting exoplanets run into difficulty due to the size, mass, and luminosity of the stellar host. Finding a planet orbiting a millisecond binary pulsar would provide interesting constraints for the proposed model. Such a planet is likely to have a relatively wide and retrograde orbit around its parent star.

Energy consumption of this calculation

The population synthesis calculations for 4.8×10^4 zero-age binaries took about 3 seconds per binary on a single Xeon E-2176M core ($\sim 12\,\mathrm{Watt}$) resulting in about 41 hours of CPU time or $0.5\,\mathrm{kWh}$. Building the database and repeating the calculations because of earlier errors or tuning the selected initial conditions we should multiply the runtime by a factor of 2 or

3. With $0.649\,\mathrm{kWh/kg}$ (Dutch norm for gray electricity) results in $\sim 2\,\mathrm{kg}$ CO2, which is comparable to a daily commute.

Public data

The source code, input files, simulation data, and data processing scripts for this manuscript are available at figshare under DOI 10.6084/m9.figshare.xxxx.

Software used for this study

In this work we used the following packages: python [38,39], SeBa [17,18], AMUSE [19], numpy [40], scipy [41], sklearn [42], matplotlib [43], and sqlite3.

Acknowledgments

This work was performed using resources provided by the Academic Leiden Interdisciplinary Cluster Environment (ALICE).

References

- [1] A. Wolszczan and D. A. Frail, A planetary system around the millisecond pulsar PSR1257 + 12, Nature 355, 145 (1992), doi:10.1038/355145a0.
- [2] S. E. Thorsett, Z. Arzoumanian and J. H. Taylor, *PSR B1620-26: A Binary Radio Pulsar with a Planetary Companion?*, ApJ412, L33 (1993), doi:10.1086/186933.
- [3] S. A. Suleymanova and J. M. Rankin, The topology and polarization of subbeams associated with the 'drifting' subpulse emission of pulsar B0943+10 V. A new look at the low-frequency burst-mode emission, MNRAS396(2), 870 (2009), doi:10.1111/j.1365-2966.2009.14529.x.
- [4] S. Sigurdsson, H. B. Richer, B. M. Hansen, I. H. Stairs and S. E. Thorsett, A Young White Dwarf Companion to Pulsar B1620-26: Evidence for Early Planet Formation, Science 301, 193 (2003), doi:10.1126/science.1086326, astro-ph/0307339:.
- [5] P. Podsiadlowski, *Planet formation scenarios*, In J. A. Phillips, S. E. Thorsett and S. R. Kulkarni, eds., *Planets Around Pulsars*, vol. 36 of *Astronomical Society of the Pacific Conference Series*, pp. 149–165 (1993).
- [6] Z. Wang, D. Chakrabarty and D. L. Kaplan, A debris disk around an isolated young neutron star, Nature440, 772 (2006), doi:10.1038/nature04669, astro-ph/0604076:.
- [7] J. E. Gunn and J. P. Ostriker, On the Nature of Pulsars. III. Analysis of Observations, ApJ160, 979 (1970), doi:10.1086/150487.

[8] I. S. Shklovskii, Possible Causes of the Secular Increase in Pulsar Periods., Soviet Ast. 13, 562 (1970).

- [9] J. G. Hills, The effects of sudden mass loss and a random kick velocity produced in a supernova explosion on the dynamics of a binary star of arbitrary orbital eccentricity Applications to X-ray binaries and to the binary pulsars, ApJ267, 322 (1983), doi:10.1086/160871.
- [10] R. G. Martin, M. Livio and D. Palaniswamy, Why are Pulsar Planets Rare?, ApJ832, 122 (2016), doi:10.3847/0004-637X/832/2/122, 1609.06409:.
- [11] V. Kalogera, Orbital Characteristics of Binary Systems after Asymmetric Supernova Explosions, ApJ471, 352 (1996), doi:10.1086/177974, astro-ph/9605186:.
- [12] J. L. Terman, R. E. Taam and C. O. Savage, A population synthesis study of low-mass X-ray binary systems, MNRAS281(2), 552 (1996), doi:10.1093/mnras/281.2.552.
- [13] S. F. Portegies Zwart and L. R. Yungelson, Formation and evolution of binary neutron stars, A&A332, 173 (1998), astro-ph/9710347:.
- [14] P. Podsiadlowski, S. Rappaport and E. Pfahl, *Binary Population Synthesis: Low- and Intermediate- Mass X-Ray Binaries*, vol. 264, p. 355, editor D. van Bevereb, Kluwer, Dordrecht, p. 355, doi:10.1007/978-94-015-9723-4_26 (2001).
- [15] L. M. van Haaften, G. Nelemans, R. Voss, M. V. van der Sluys and S. Toonen, *Population synthesis of classical low-mass X-ray binaries in the Galactic Bulge*, A&A579, A33 (2015), doi:10.1051/0004-6361/201425303, 1505.03629:.
- [16] H. A. Bethe and G. E. Brown, "evolution of binary compact objects that merge", ApJ506, 780 (1998).
- [17] S. F. Portegies Zwart and F. Verbunt, Population synthesis of high-mass binaries., A&A309, 179 (1996).
- [18] S. Toonen, G. Nelemans and S. Portegies Zwart, Supernova Type Ia progenitors from merging double white dwarfs. Using a new population synthesis model, A&A546, A70 (2012), doi:10.1051/0004-6361/201218966, 1208.6446:.
- [19] S. Portegies Zwart and S. McMillan, Astrophysical Recipes; The art of AMUSE, Springer, doi:10.1088/978-0-7503-1320-9 (2018).
- [20] S. Toonen, J. S. W. Claeys, N. Mennekens and A. J. Ruiter, PopCORN: Hunting down the differences between binary population synthesis codes, A&A562, A14 (2014), doi:10.1051/0004-6361/201321576, 1311.6503:.
- [21] W. N. Brandt and P. Podsiadlowski, The Effects of High-Velocity Supernova Kicks on the Orbital Properties and Sky Distributions of Neutron Star Binaries, ArXiv Astrophysics e-prints (1994), astro-ph/9412023:.
- [22] J. T. Pijloo, D. P. Caputo and S. F. Portegies Zwart, Asymmetric supernova in hierarchical multiple star systems and application to J1903+0327, MNRAS424, 2914 (2012), doi:10.1111/j.1365-2966.2012.21431.x, 1207.0009:.

[23] C. X. Lu and S. Naoz, Supernovae kicks in hierarchical triple systems, MNRAS484(2), 1506 (2019), doi:10.1093/mnras/stz036, 1805.06897:.

- [24] A. Rimoldi, S. Portegies Zwart and E. M. Rossi, Simulations of stripped core-collapse supernovae in close binaries, Computational Astrophysics and Cosmology 3, 2 (2016), doi:10.1186/s40668-016-0015-4, 1510.02483:.
- [25] P. Kroupa, On the variation of the initial mass function, MNRAS322, 231 (2001), doi:10.1046/j.1365-8711.2001.04022.x, astro-ph/0009005:.
- [26] D. C. Kiminki and H. A. Kobulnicky, An Updated Look at Binary Characteristics of Massive Stars in the Cygnus OB2 Association, ApJ751, 4 (2012), doi:10.1088/0004-637X/751/1/4, 1203.2156:.
- [27] B. Kiziltan, A. Kottas, M. De Yoreo and S. E. Thorsett, *The Neutron Star Mass Distribution*, ArXiv e-prints (2013), 1309.6635:.
- [28] G. Hobbs, D. R. Lorimer, A. G. Lyne and M. Kramer, A statistical study of 233 pulsar proper motions, MNRAS360, 974 (2005), doi:10.1111/j.1365-2966.2005.09087.x, astroph/0504584:.
- [29] R. Y. Zhuchkov, O. V. Kiyaeva and V. V. Orlov, Criteria for the stability of triple systems and their application to observations of multiple stars, Astronomy Reports **54**(1), 38 (2010), doi:10.1134/S1063772910010051.
- [30] T. M. Tauris, N. Langer, T. J. Moriya, P. Podsiadlowski, S.-C. Yoon and S. I. Blinnikov, Ultra-stripped type ic supernovae from close binary evolution, The Astrophysical Journal Letters 778(2), L23 (2013).
- [31] R. Mardling and S. Aarseth, *Dynamics and Stability of Three-Body Systems*, In B. A. Steves and A. E. Roy, eds., *NATO Advanced Science Institutes (ASI) Series C*, vol. 522 of *NATO Advanced Science Institutes (ASI) Series C*, p. 385 (1999).
- [32] A. Mylläri, M. Valtonen, A. Pasechnik and S. Mikkola, Stability of hierarchical triples I. Dependence on inner eccentricity and inclination, MNRAS476(1), 830 (2018), doi:10.1093/mnras/sty237.
- [33] Q. Z. Liu, J. van Paradijs and E. P. J. van den Heuvel, Catalogue of high-mass X-ray binaries in the Galaxy (4th edition), A&A455, 1165 (2006), doi:10.1051/0004-6361:20064987, 0707.0549:.
- [34] Q. Z. Liu, J. van Paradijs and E. P. J. van den Heuvel, A catalogue of low-mass X-ray binaries in the Galaxy, LMC, and SMC (Fourth edition), A&A469, 807 (2007), doi:10.1051/0004-6361:20077303, 0707.0544:.
- [35] J. M. Corral-Santana, J. Casares, T. Muñoz-Darias, F. E. Bauer, I. G. Martínez-Pais and D. M. Russell, BlackCAT: A catalogue of stellar-mass black holes in X-ray transients, A&A587, A61 (2016), doi:10.1051/0004-6361/201527130, 1510.08869:.
- [36] L. R. Yungelson, J.-P. Lasota, G. Nelemans, G. Dubus, E. P. J. van den Heuvel, J. Dewi and S. Portegies Zwart, The origin and fate of short-period low-mass black-hole binaries, A&A454, 559 (2006), doi:10.1051/0004-6361:20064984, astro-ph/0604434:.

[37] G. M. Kennedy and S. J. Kenyon, Planet Formation around Stars of Various Masses: The Snow Line and the Frequency of Giant Planets, ApJ673, 502 (2008), doi:10.1086/524130, 0710.1065:.

- [38] G. Van Rossum and F. L. Drake Jr, *Python reference manual*, Centrum voor Wiskunde en Informatica Amsterdam (1995).
- [39] G. Van Rossum and F. L. Drake, *Python 3 Reference Manual*, CreateSpace, Scotts Valley, CA, ISBN 1441412697 (2009).
- [40] T. E. Oliphant, Python for scientific computing (2007).
- [41] E. Jones, T. Oliphant, P. Peterson et al., SciPy: Open source scientific tools for Python (2001).
- [42] F. Pedregosa, G. Varoquaux, A. Gramfort, V. Michel, B. Thirion, O. Grisel, M. Blondel, P. Prettenhofer, R. Weiss, V. Dubourg, J. Vanderplas, A. Passos et al., Scikit-learn: Machine learning in Python, Journal of Machine Learning Research 12, 2825 (2011).
- [43] J. D. Hunter, *Matplotlib: A 2d graphics environment*, Computing In Science & Engineering 9(3), 90 (2007), doi:10.1109/MCSE.2007.55.