Metadata Analysis of Open Educational Resources

MOHAMMADREZA TAVAKOLI, German National Library of Science and Technology (TIB), Germany MIRETTE ELIAS, Fraunhofer IAIS and University of Bonn, Germany GÁBOR KISMIHOK, German National Library of Science and Technology (TIB), Germany SÖREN AUER, German National Library of Science and Technology (TIB), Germany

Open Educational Resources (OERs) are openly licensed educational materials that are widely used for learning. Nowadays, many online learning repositories provide millions of OERs. Therefore, it is exceedingly difficult for learners to find the most appropriate OER among these resources. Subsequently, the precise OER metadata is critical for providing high-quality services such as search and recommendation. Moreover, metadata facilitates the process of automatic OER quality control as the continuously increasing number of OERs makes manual quality control extremely difficult. This work uses the metadata of 8,887 OERs to perform an exploratory data analysis on OER metadata. Accordingly, this work proposes metadata-based scoring and prediction models to anticipate the quality of OERs. Based on the results, our analysis demonstrated that OER metadata and OER content qualities are closely related, as we could detect high-quality OERs with an accuracy of 94.6%. Our model was also evaluated on 884 educational videos from Youtube to show its applicability on other educational repositories.

Additional Key Words and Phrases: Open Educational Resources, OER, Metadata Analysis, Exploratory Analysis, Prediction Models, Machine Learning

1 INTRODUCTION

Open Educational Resources (OERs) play a key role in informal education these days. There are many OER repositories (e.g., MIT1, edX2, Khan Academy3) hosting and launching millions of OERs under Creative Common license⁴ on a daily basis. However, the lack of high-quality services, such as OER search and recommendation systems, limit the use of OERs [3, 20, 22]. In order to provide such services, high-quality metadata that describe OERs thoroughly and reliably are essential [19]. Although most of the OER repositories are using standardized metadata definitions (e.g., IEEE Standard for Learning Object Metadata (LOM) [6] and Learning Resource Metadata Initiative (LRMI) [1]) to improve open educational services, the lack or low-quality of metadata still limits the performance of these initiatives [7, 11]. Furthermore, OERs vary in terms of a large number of important features (from a learner point of view), like levels of education, topics or vocation. OERs also come in large numbers of different formats and languages. Therefore, it has become inevitable these days to put more emphasis on assessing and controlling the quality of OERs, in which OER metadata should play a prominent role. If OER metadata is created as generic part of the OER quality control processes, automatic metadata analysis may significantly improve the evaluation of OERs. This is not the case currently, as very often only manual methods are used to validate both the quality of OER content and metadata [18], which are time consuming and

Preprint version – This paper has been accepted to be published in the 11th International Learning Analytics and Knowledge (LAK'2021), April 12-16, 2021. ACM.

Authors' addresses: Mohammadreza Tavakoli, German National Library of Science and Technology (TIB), Germany, reza.tavakoli@tib.eu; Mirette Elias, melias@uni-bonn.de, Fraunhofer IAIS and University of Bonn, Germany; Gábor Kismihok, German National Library of Science and Technology (TIB), Germany, gabor.kismihok@tib.eu; Sören Auer, German National Library of Science and Technology (TIB), Germany, soeren.auer@tib.eu.

¹https://ocw.mit.edu/

²https://www.edx.org/

³https://www.khanacademy.org/

⁴https://creativecommons.org/

unscalable solutions [11]. Although, there are some attempts to automatize quality assessment of metadata [11, 23], these only focus on the criteria definitions and metrics to evaluate already existing OER metadata [2, 10, 17] without building an intelligent model or models to predict the quality of OERs based on metadata. Based on our assumption that the quality of OER metadata has tight relationship with the quality of OER content, in this paper we discuss the details of our exploratory data analysis on the metadata of 8,887 OERs from SkillsCommons⁵. This was done in order to provide insights about: (1) the quality of metadata in existing OERs; (2) the effect of quality control on metadata quality; (3) building metadata-based scoring and prediction models to anticipate the quality of OERs; and finally, (4) we evaluated our proposed models by using the metadata of 884 OERs from YouTube⁶, to demonstrate the general nature of our proposed approach, by applying it to different types of educational resources and repositories.

The article is organized as follows: Section 2 discusses the state-of-the-art of assessing the quality of OER metadata and also OER content using metadata. Section 3 explains our steps when it comes to data collection, analysis, and the proposed approach of metadata scoring and prediction of OER quality. Section 4 shares the results of applying our model on Youtube educational videos in order to validate our proposed approach. Finally, Section 5 discusses our results and Section 6 drives the conclusion and showcases our future work on this topic.

2 RELATED WORK

OER metadata is important not only to aid learners in finding relevant content among large amount of OERs, but also to indicate OER quality [4]. Most of the literature about OER metadata quality focused on metadata records and their data values [15]. In this section, we review the related body of OER metadata literature, in terms of: 1) research defining dimensions and metrics for metadata, and 2) approaches that improve the quality of metadata.

2.1 Defining Dimensions and Metrics for Metadata

Currently, the quality of OER metadata has been determined in terms of the following dimensions: completeness, accuracy, provenance, conformance to expectations, logical consistency and coherence, timeliness, and accessibility [2]. Ochoa and Duval [10] have converted those dimensions into a set of calculated metrics, which have been reused by most of the researchers addressing quality of OER metadata [4]. They also partially evaluated their metrics (i.e., completeness, accuracy) on a list of 425 OERs from the ARIADNE Learning Object Repository [11]. Moreover, [14] has evaluated the completeness and consistency of OERs metadata by building their calculation on Ochoa and Duval's metrics [10]. They evaluated consistency of metadata elements values with respect to the standardized domain values (e.g., Language should be according to ISO 639-111 language standard).

2.2 Improving the Quality of Metadata

To have high-quality metadata, some methods have been developed in order to help authors and experts in providing metadata for OERs. A process for improving the metadata quality of OERs was developed to support domain experts with metadata creation; the process introduces qualitative methods (e.g., online peer review of metadata) and tools (e.g., metadata quality assessment grid) in the various phases when it comes to populating metadata in OER repositories [13]. Moreover, a higher level of metadata quality analysis was applied to help metadata creators to assess and improve the quality of metadata [15]. They exploit linked open data to discover and analyze connectivity between metadata records. Accordingly, they used network statistics (e.g., density

⁵http://skillscommons.org

⁶https://www.youtube.com/

of graph) to calculate the relationship between the metadata records in terms of their attributes (e.g. subject) and values. Their study was applied on six large digital library collections and they discussed several improvements that can help users find related resources.

2.3 Lessons Learned

Based on the state-of-the-art, although there are several attempts regarding assessing and improving OER metadata, most of these efforts are either conceptual [17], or focusing only on a few dimensions [8, 16]. Furthermore, currently there is no scalable solutions [11] available, which limits the capability of existing approaches, when it comes to OER metadata quality assessment and improvement [5]. Therefore, it is clear that there is a significant need for automatic and intelligent metadata quality assessment in order to improve the discoverability, usability, and reusability of OERs [5]. Subsequently, a recently brief preliminary analysis was conducted on the current state of OER metadata in order to establish a quality prediction model [19]. As a result, we conclude that: (1) it is worthwhile and timely to consider analyzing OER metadata to improve OER-based services; and (2) there is a lack of intelligent prediction model that evaluates the quality of OERs based on their metadata to facilitate the quality control. For the above mentioned reasons, in this paper, we attempt to follow-up, extend and evaluate the OER metadata quality prediction model suggested by [19], by using a video content based OER dataset, consisting of educational videos from *Youtube*. This was done in order to show the scalability and the generalizability of the proposed approach. Accordingly, the main objectives of this paper are:

- (1) Conducting an exploratory data analysis on large amount of OER metadata.
- (2) Building a scoring model in a data-driven approach that helps OER repositories and OER authors to evaluate and improve the quality of their OER metadata.
- (3) Predicting the quality of OERs based on their metadata, which should guide automatic quality control processes and ultimately result in higher OER quality.
- (4) Evaluating our quality prediction model by applying it on educational videos retrieved from *Youtube*.

3 DATA COLLECTION AND RESEARCH METHOD

3.1 Data Collection

We have used two datasets to analyze the OERs metadata and evaluate our model. The *SkillsCommons* dataset was used to analyze and train our machine learning model and the *YouTube* dataset was used to evaluate our prediction model.

- 3.1.1 SkillsCommons. For analyzing the OERs metadata and building the quality prediction model, we built an OER metadata dataset after retrieving all search results for the terms *Information Technology* and *Health Care* via the SkillsCommons platform API [19]. The dataset contains 8,887 OERs metadata⁷. The OER metadata in our sample included the following fields: url, title, description, educational type, date of availability, date of issuing, subject list, target audience-level, time required to finish, accessibilities, language list, and quality control (i.e., a categorical value that shows if a particular OER went through a quality control or not). It should be mentioned that the *quality control* field means manual quality control, and it has been set to **with control** if an OER had at least one inspection regarding the Quality of Subject Matter, and at least one inspection regarding the Quality of Online/Hybrid Course Design, otherwise it is set to **without control**.
- 3.1.2 Youtube. To evaluate our proposed model, we selected 16 topics, which are defined by [21] as *Information Technology* related search keywords. Moreover, we randomly selected another 16

⁷Our SkillsCommons dataset is available on: https://github.com/rezatavakoli/ICALT2020 metadata

topics from [12] as *Health Care* related search terms. Afterwards, for each of the 32 selected topics in the areas of *Information Technology* and *Health Care*, top videos in Youtube search results were collected⁸ using *Pafy* python library⁹. In a Youtube search, the number of top videos appearing in search results depends on the search query topic, and therefore, we can be confronted by different number of videos as top results. However, we collected at least 10 videos per each search term. At the end, *884* Youtube educational videos were collected for our evaluation step¹⁰. The video metadata includes the following fields: url, title, description, number of dislikes, length, number of likes, rating, subject list, and number of views.

3.2 Exploratory Analysis of OER Metadata

As a point of departure, we used our Skillscommons dataset to explore the availability of different OER metadata elements (i.e., level, language, time required, accessibilities) based on their quality control categories ("with control" or "without control"). The results of the analysis are summarized in Figure 1:

- *Level* refers to the learners' expertise or educational level in relation to a specific OER. Figure 1a illustrates how the quality control increases the availability of level metadata.
- *Language* refers to the available language versions of an OER. Figure 1b illustrates the effect of quality control in increasing the availability of language metadata.
- *Time Required* refers to the expected duration needed to complete an OER. Figure 1c shows that it is more likely that OERs with quality control have this type of metadata.
- *Accessibilities* defines the accessibility guidelines supported by an OER. Figure 1d illustrates how quality control increases availability of the accessibility metadata.

To clarify, in each chart, bars on the left show the number of OERs including the particular metadata field, and bars on the right show the number of OERs missing that particular metadata field. Moreover, blue bars are related to the number of OERs with quality control, and orange bars show the number of OERs without quality control. For example, in the left chart of *Level* metadata, you can see more than 4,000 OERs have passed through quality control and also contain Level metadata. At the same time, around 3,000 OERs did not go through quality control, and also do not contain the Level metadata. The plots in Figure 1 show a clear increase in OER metadata quality (i.e., availability) in the quality controlled OERs, which can be interpreted as a result of OER quality control. However, Figure 2 shows that the proportion of manual OER quality control in our dataset has been decreasing over the last years. We believe that the growing number of OER providers and contents are among the main reasons for this negative change in the proportion of manual OER quality control.

As results of our exploratory data analysis, (1) we can use the OER metadata subset with already existing quality control to define quality benchmarks for metadata elements, and (2) it is necessary to define a method that facilitates the automatic assessment of OER metadata quality, and consequently the quality control of OERs. Therefore, as the next step in our analysis, we focused on OERs with quality control and screened the remaining metadata elements (i.e., title, description, and subjects) of these OERs:

• Title refers to the title given to an OER. Figure 3a shows the distribution of title length (as number of words).

 $^{^8}$ Our $\it Youtube$ dataset is available on: https://github.com/rezatavakoli/LAK21_metadata

⁹https://pypi.org/project/pafy/

¹⁰For the current version, we used openly available videos, but we disregarded the type of license for our analysis. Nevertheless, licensing will obviously play a role in future implementations.

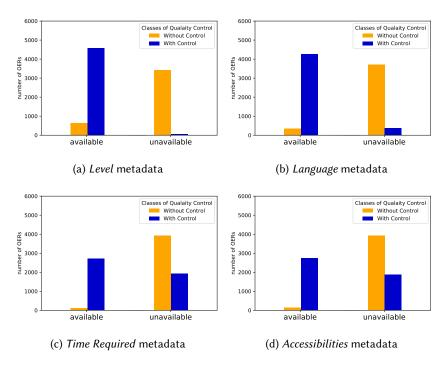


Fig. 1. Analyzing metadata availability with respect to manual quality control

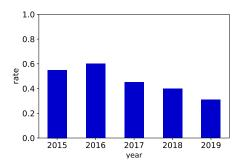


Fig. 2. Proportion of manual OER quality control

- Description refers to the content summary of an OER. Figure 3b illustrates the distribution of description length (as number of words).
- Subject refers to the subjects (topics) which an OER addresses. Figure 3c shows the distribution of subjects (as number of subjects).

The plots in Figure 3 show that these features have distributions similar to normal. Therefore, it is possible to fit a normal distribution on them and build a scoring model based on the distribution parameters.

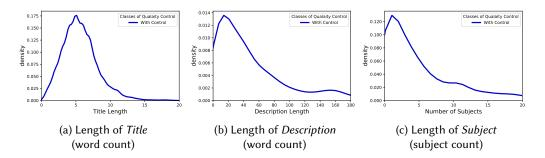


Fig. 3. Metadata analysis of quality controlled OER elements

3.3 OER Metadata Scoring Model

As the first step to build our scoring model, we defined the importance of each metadata field and a rating function based on those OERs, which went through quality control. For this purpose, we set the importance rate of each metadata field according to its availability rate (between 0 and 1) among quality controlled OERs. For instance, all quality controlled OERs have a title and therefore, we set the importance rate of title to 1, and for language, we set it to 0.92 since 92% of the controlled OERs have language metadata. Accordingly, we normalised the calculated importance rates as normalized importance rate. Afterwards, for each field, we created a rating function based on the OERs with quality control, in order to rate metadata values. The rating function of the fields (title, description, subjects) was devised by fitting a normal distribution on their value length as they have distributions similar to normal, as illustrated in Figure 3. We used the reverse of Z-score concept (as $\frac{1}{\lceil |x-\bar{x}|/s \rceil}$ where \bar{x} and s is the mean and standard deviation respectively of the field in the dataset) to rate the metadata values based on the properties of the controlled OERs. Thus, the closer an OER title/description/subject length to the mean of distributions, the higher is the rate 11. Moreover, we used a Boolean function for the four fields (level, length, language, accessibility) which assigns 1 when they have a value and assigns 0 otherwise. Table 1 shows the metadata fields, importance rates, normalized importance rates, and the rating functions.

Туре	Importance Rate [0-1]	Normalized Importance Rate [0-1]	Rating Function [0-1]
Title	1	0.17	$\frac{1}{[x-5.5 /2.5]}$
Description	1	0.17	$\frac{1}{[x-54.5 /40]}$
Subjects	0.86	0.145	$\frac{1}{[x-4.5 /3.5]}$
Level	0.98	0.165	If available: 1; else: 0
Language	0.92	0.155	If available: 1; else: 0
Time Required	0.58	0.098	If available: 1; else: 0
Accessibilities	0.59	0.099	If available: 1; else: 0

Table 1. OER metadata fields and importance

Finally, the following two scoring models were defined to cover the availability and adherence of the defined benchmarks:

¹¹It should be mentioned that when a field value is *equal to the mean* or *empty*, the rate will be 1 or 0, respectively.

Feature	Importance score [0-1]
Availability Score	0.32
Normal Score	0.25
Level Metadata Availability	0.23
Description Length	0.10
Title Length	0.05
Subjects Length	0.05

Table 2. OER quality prediction model features

3.3.1 Availability Model. We calculate the availability score of an OER as the following equation where $norm_import_rate(k)$ is $Normalized\ Importance\ Rate$ of metadata field k. This score shows how complete that metadata is in a weighted summation, in which the normalized important rates are the weights. Therefore, the more an OER contains important fields, the higher the availability score is. For instance, an OER which has title, description, and level (i.e., metadata with high importance rates), achieves a higher availability score than another one which has metadata for subjects, language, $time\ required$, and accessibilities.

$$avail_score(o) = \sum_{k=available fields} norm_import_rate(k) \tag{1}$$

3.3.2 Normal Model. We calculate the normal score of an OER o as the following equation, where $norm_import_rate(k)$ is the Normalized Importance Rate of metadata field k, and rating(o,k) is the assigned rating to OER o based on the rating function of metadata field k. This score shows how close metadata to the defined benchmark is (based on OERs metadata with quality control). With this scoring model, an OER which has the most similar metadata properties with the metadata of quality controlled OERs, achieves the highest normal score.

$$norm_score(o) = \sum_{k=fields} norm_import_rate(k) * rating(o, k)$$
 (2)

3.4 Predicting the quality of OERs based on their metadata

We trained a machine learning model to predict the quality of OERs based on their metadata and our scoring model. Therefore, we got the OERs with control as higher quality class (containing 4,651 OERs) and set the remaining as lower quality class (containing 4,236 OERs). As a classifier, a Random Forest model was trained on the *SkillsCommons* dataset to build a model that makes a binary decision: high-quality/low-quality. We used 80% of the data as a training set and the remaining 20% as test set. The classifier achieved an accuracy of 94.6%, where 95% of F1-score for with control class, and 94% of F1-score for without control class¹². Moreover, we extracted the importance value of each feature for the classification task. Table 2 represents the features of our model and their importance score (i.e. effect) in our model.

4 VALIDATION

In this section, we report the results of applying our scoring and prediction models on our *Youtube* dataset, including the metadata of *884* educational videos in *32* subjects in the areas of *Information Technology* and *Health Care*. First, we applied our scoring and prediction models on the dataset to classify the videos into two groups: *with control* (higher quality) and *without control* (lower

 $^{^{12}} The\ implementation\ steps\ and\ results\ in\ Python\ are\ available\ on:\ https://github.com/rezatavakoli/ICALT2020_metadata$

quality)¹³. After classification, we got 477 videos with control and 407 videos without control. Then, we needed to identify a metric in their metadata to compare the two groups in order to check whether our model detects the groups of videos with higher quality or not. Therefore, we decided to focus on video rating feature as a quality indicator from the users' perspective, which is calculated based on likes and dislikes, and one of the most commonly used metrics of quality assessment of videos [9]. Finally, for each of the 32 subjects, we calculated the average of video ratings for each of the predicted groups (with control as higher quality and without control as lower quality). Table 3 shows the subjects, the difference of the average rating between the groups, and the difference sign which specifies whether our model predicted correctly and the "with control" group has higher ratings (shows with +) or not (shows with -).

As per the results detected by our prediction model, the average rating in a group with higher quality has 0.05 higher video rating than the lower quality group. This is very reasonable considering the standard deviation of ratings in the dataset of 0.25. To further elaborate, the maximum difference between around 80% of the ratings is 0.25. Therefore, dividing them into two groups with a rating difference of 0.05, emphasizes that our classifier works well in this context. Additionally, in 27 out of 32 subjects (84.3%), where our model detected higher quality groups, they had higher ratings.

5 DISCUSSION

5.1 OER Metadata

Based on the exploratory analysis on our OER dataset, it is clear that there is a strong relationship between OER quality control and the metadata quality. Therefore, the more an OER passes the quality control process, the higher the chance of including high-quality metadata is. Accordingly, we can define benchmarks for metadata quality by analyzing the controlled OERs. On the other hand, using metadata quality as a proxy for OER content quality can be beneficial in developing automatic quality control processes for OERs. According to the analysis of quality controlled OERs, *Title* and *Description* metadata play a key role in publishing OERs, as all of the controlled OERs contain these two fields in their metadata. Moreover, more than 85% of the controlled OERs include metadata regarding *Language* and *Level*, and *Subject* which shows the importance of these three fields in defining OERs.

5.2 Metadata Scoring

Analyzing the importance values in our quality prediction model reveals the effectiveness of our proposed scores for metadata, as the *Random Forest* model assigns the highest value to our *Availability Score* and *Normal Score* features. Therefore, these two proposed indicators illustrate the quality of OER metadata well and can be applied not only for metadata scoring, but also for OER content quality prediction.

5.3 Quality Prediction Model

The F1-score of our proposed prediction model (94.6%) shows that we can accurately predict the quality of OERs in *SkillsCommons* repository. Our validation step on *Youtube* dataset also supports the generalizability of our model, which can be applied in different repositories and various types of educational resources (e.g. videos, text-based). Moreover, according to the result of our validation step, as our prediction model detected the higher quality groups in *14* (out of *16*) *Information Technology* topics and in *13* (out of *16*) *Health Care* topics, the proposed *Random Forest* prediction model works well in different topic areas.

 $^{^{13}}$ In order to apply our model, we set our required fields based on the video properties. For instance, we set *level availability* based on the videos title, and set *length availability* to "available" as all videos have length metadata.

6 CONCLUSION AND FUTURE WORK

In this study, we collected and analyzed the metadata of a large OER dataset to provide deeper insights into OER metadata quality, and proposed a scoring and a prediction model to evaluate the quality of OER metadata and as a consequence OER content quality. We deem that our proposed models not only help OER providers (e.g. repositories and authors) to revisit and think about the importance of the quality of their metadata, but also facilitate the quality control of OERs in general, which is essential in the light of rapidly growing number of OERs and OER providers. Applying our model on the *Skillscommons* dataset indicated that it can detect OERs with quality control with the accuracy of **94.6%**. We also validated our approach in another context, by applying our scoring

Table 3. Difference between videos rating of groups

Subject	Rating Difference	Difference Sign
bioethics	0.15	+
deep learning	-0.15	-
infectious disease	0.14	+
sleep disorder	-0.14	-
apache spark	0.13	+
data mining	0.10	+
allergies	0.09	+
vaccinations	0.08	+
women and nutrition	-0.08	-
data management	0.07	+
SQL language	-0.06	-
brain tumors	0.05	+
big data	0.05	+
cancer prevention	0.05	+
data cleaning	0.05	+
sun awareness	0.05	+
addiction	0.05	+
data visualization	0.04	+
psychology	0.03	+
neural network	0.03	+
apache hadoop	0.03	+
stress management	0.02	+
tensorflow	0.02	+
obesity care	0.02	+
python language	0.02	+
R language	0.02	+
statistics	0.02	+
text mining	0.02	+
machine learning	0.01	+
prostate cancer	0.01	+
eye care	0.01	+
smoking health risks	-0.01	-
Average	0.05	+

and prediction model to open educational videos on *Youtube*. The results show that our approach successfully detects videos with higher user rating values. The validation step indicates that our approach can be used on different OER repositories. We consider this study as one of the first important steps to propose intelligent models to improve OER metadata quality and consecutively OER content. In the future, we plan to further improve and validate our models by collecting more data from other repositories and consider more metadata features (e.g. text-based analysis of title and description).

REFERENCES

- $[1] \ \ DCMI \ Usage \ Board. \ 2020. \ Learning \ Resource \ Metadata \ Initiative. \ https://www.dublincore.org/specifications/lrmi/.$
- [2] Thomas R Bruce and Diane I Hillmann. 2004. The continuum of metadata quality: defining, expressing, exploiting. In *Metadata in Practice*. ALA editions.
- [3] Janneth Chicaiza, Nelson Piedra, Jorge Lopez-Vargas, and Edmundo Tovar-Caro. 2017. Recommendation of open educational resources. An approach based on linked open data. In *Global Engineering Education Conference*. IEEE, 1316–1321.
- [4] Mirette Elias, Allard Oelen, Mohammadreza Tavakoli, Gábor Kismihok, and Sören Auer. 2020. Quality Evaluation of Open Educational Resources. In *Proceedings of the 15th European Conference on Technology-Enhanced Learning (EC-TEL 2020)*. Springer.
- [5] Dimitris Gavrilis, Dimitra-Nefeli Makri, Leonidas Papachristopoulos, Stavros Angelis, Konstantinos Kravvaritis, Christos Papatheodorou, and Panos Constantopoulos. 2015. Measuring quality in metadata repositories. In *International Conference on Theory and Practice of Digital Libraries*. Springer, 56–67.
- [6] IEEE 1484.12. 1-2002. 2002. IEEE Standard for Learning Object Metadata. IEEE, New York (2002).
- [7] Péter Király and Marco Büchler. 2018. Measuring completeness as metadata quality metric in Europeana. In 2018 IEEE International Conference on Big Data (Big Data). IEEE, 2711–2720.
- [8] Merkourios Margaritopoulos, Thomas Margaritopoulos, Ioannis Mavridis, and Athanasios Manitsaris. 2012. Quantifying and measuring metadata completeness. Journal of the American Society for Information Science and Technology 63, 4 (2012), 724–737.
- [9] Arghir-Nicolae Moldovan, Ioana Ghergulescu, and Cristina Hava Muntean. 2016. VQAMap: A novel mechanism for mapping objective video quality metrics to subjective MOS scale. *IEEE Transactions on Broadcasting* 62, 3 (2016), 610–627.
- [10] Xavier Ochoa and Erik Duval. 2006. Quality Metrics for Learning Object Metadata. World Conference on Educational Multimedia, Hypermedia and Telecommunications 2004 (2006).
- [11] Xavier Ochoa and Erik Duval. 2009. Automatic evaluation of metadata quality in digital repositories. *International journal on digital libraries* 10, 2-3 (2009), 67–91.
- [12] The University of Arizona. 2020. Hot Topics in Health Care. https://opa.uahs.arizona.edu/outreach/speakers-bureautopics.
- [13] Nikolaos Palavitsinis, Nikos Manouselis, and Salvador Sanchez-Alonso. 2014. Metadata quality in learning object repositories: a case study. *The Electronic Library* (2014).
- [14] Audrey Romero Pelaez and Pedro P Alarcon. 2017. Metadata quality assessment metrics into OCW repositories. In *Proceedings of the 9th International Conference on Education Technology and Computers*. ACM, 253–257.
- [15] Mark E Phillips, Oksana L Zavalina, and Hannah Tarver. 2020. Using metadata record graphs to understand digital library metadata. In *International Conference on Dublin Core and Metadata Applications*. 49–58.
- [16] Audrey Romero-Pelaez, Veronica Segarra-Faggioni, and Pedro P Alarcon. 2018. Exploring the provenance and accuracy as metadata quality metrics in assessment resources of OCW repositories. In *Proceedings of the 10th International* Conference on Education Technology and Computers. ACM, 292–296.
- [17] Audrey Romero-Pelaez, Veronica Segarra-Faggioni, Nelson Piedra, and Edmundo Tovar. 2019. A Proposal of Quality Assessment of OER Based on Emergent Technology. In 2019 IEEE Global Engineering Education Conference (EDUCON). IEEE, 1114–1119.
- [18] Alice Tani, Leonardo Candela, and Donatella Castelli. 2013. Dealing with metadata quality: The legacy of digital library efforts. *Information Processing and Management* 49, 6 (2013), 1194–1205.
- [19] Mohammadreza Tavakoli, Mirette Elias, Gábor Kismihok, and Sören Auer. 2020. Quality Prediction of Open Educational Resources A Metadata-based Approach. *International Conference on Advanced Learning Technologies (ICALT)*.
- [20] Mohammadreza Tavakoli, Ali Faraji, Stefan T Mol, and Gábor Kismihók. 2020. OER Recommendations to Support Career Development. *IEEE Frontiers in Education (FIE)* (2020).

- [21] Mohammadreza Tavakoli, Sherzod Hakimov, Ralph Ewerth, and Gabor Kismihok. 2020. A Recommender System For Open Educational Videos Based On Skill Requirements. *International Conference on Advanced Learning Technologies (ICALT)*.
- [22] Mohammadreza Tavakoli, Gabor Kismihok, and Stefan T Mol. 2020. Labour Market Information Driven, Personalized, OER Recommendation System for Lifelong Learners. *International Conference on Computer Supported Education (CSEDU)*.
- [23] Thorsten Trippel, Daan Broeder, Matej Durco, and Oddrun Ohren. 2014. Towards automatic quality assessment of component metadata. Proceedings of the 9th International Conference on Language Resources and Evaluation, LREC 2014 (2014), 3851–3856.