E(3)-Equivariant Graph Neural Networks for Data-Efficient and Accurate Interatomic Potentials

Simon Batzner*, ¹ Albert Musaelian, ¹ Lixin Sun, ¹ Mario Geiger, ² Jonathan P. Mailoa, ³ Mordechai Kornbluth, ³ Nicola Molinari, ¹ Tess E. Smidt, ^{4,5} and Boris Kozinsky*, ^{1,3}

¹ John A. Paulson School of Engineering and Applied Sciences,

Harvard University, Cambridge, MA 02138, USA

² École Polytechnique Fédérale de Lausanne, 1015 Lausanne, Switzerland

³ Robert Bosch Research and Technology Center, Cambridge, MA 02139, USA

⁴ Computational Research Division and Center for Advanced Mathematics for Energy Research Applications,

Lawrence Berkeley National Laboratory, Berkeley, CA 94720, USA

⁵ Massachusetts Institute of Technology, Department of Electrical

Engineering and Computer Science, Cambridge, MA 02142, USA

This work presents Neural Equivariant Interatomic Potentials (NequIP), an E(3)-equivariant neural network approach for learning interatomic potentials from *ab-initio* calculations for molecular dynamics simulations. While most contemporary symmetry-aware models use invariant convolutions and only act on scalars, NequIP employs E(3)-equivariant convolutions for interactions of geometric tensors, resulting in a more information-rich and faithful representation of atomic environments. The method achieves state-of-the-art accuracy on a challenging and diverse set of molecules and materials while exhibiting remarkable data efficiency. NequIP outperforms existing models with up to three orders of magnitude fewer training data, challenging the widely held belief that deep neural networks require massive training sets. The high data efficiency of the method allows for the construction of accurate potentials using high-order quantum chemical level of theory as reference and enables high-fidelity molecular dynamics simulations over long time scales.

INTRODUCTION

Molecular dynamics (MD) simulations are indispensable tool for computational discovery in fields as diverse as energy storage, catalysis, and biological processes [1–3]. While the atomic forces required to integrate Newton's equations of motion can in principle be obtained with high fidelity from quantum-mechanical calculations such as density functional theory (DFT), in practice the unfavorable computational scaling of first-principles methods limits simulations to short time scales and small numbers of atoms. This prohibits the study of many interesting physical phenomena beyond the time and length scales that are currently accessible, even on the largest supercomputers. Owing to their simple functional form, classical models for the atomic potential energy can typically be evaluated orders of magnitude faster than first-principles methods, thereby enabling the study of large numbers of atoms over long time scales. However, due to their limited mathematical form, classical interatomic potentials, or force fields, are inherently limited in their predictive accuracy which has historically led to a fundamental trade-off between obtaining high computational efficiency while also predicting faithful dynamics of the system under study.

Corresponding authors

 $\begin{array}{lll} B.K., \ E\text{-mail: bkoz@seas.harvard} \\ S.B., \ E\text{-mail: batzner@g.harvard.edu} \end{array}$

The construction of flexible models of the interatomic potential energy based on Machine Learning (ML-IP), and in particular Neural Networks (NN-IP), has shown great promise in providing a way to move past this dilemma, promising to learn high-fidelity potentials from ab-initio reference calculations while retaining favorable computational efficiency [4–13]. One of the limiting factors of NN-IPs is that they typically require collection of large training sets of ab-initio calculations, often including thousands or even millions of reference structures [4, 9, 10, 14–16]. This computationally expensive process of training data collection has severely limited the adoption of NN-IPs as it quickly becomes a bottleneck in the development of force-fields for new systems.

In this work, we present the Neural Equivariant Interatomic Potential (NequIP), a highly data-efficient deep learning approach for learning interatomic potentials from reference first-principles calculations. We show that the proposed method obtains high accuracy compared to existing ML-IP methods across a wide variety of systems, including small molecules, water in different phases, an amorphous solid, a reaction at a solid/gas interface, and a Lithium superionic conductor. Furthermore, we find that NequIP exhibits exceptional data efficiency, enabling the construction of accurate interatomic potentials from limited data sets of fewer than 1,000 or even as little as 100 reference ab-initio calculations, where other methods require

orders of magnitude more. It is worth noting that on small molecular data sets, NequIP outperforms not only other neural networks, but is also competitive with kernel-based approaches, which typically obtain better predictive accuracy than NN-IPs on small data sets (although at significant additional cost scaling in training and prediction). We further demonstrate high data efficiency and accuracy with state-of-the-art results on a training set of molecular data obtained at the quantum chemical coupled-cluster level of theory. Finally, we validate the method through a series of simulations and demonstrate that we can reproduce with high fidelity structural and kinetic properties computed from NeguIP simulations in comparison to ab-initio molecular dynamics simulations (AIMD). We directly verify that the performance gains are connected with the unique E(3)-equivariant convolution architecture of the new NequIP model.

Related Work

The first applications of machine learning for the development of interatomic potentials were built on descriptor-based approaches combined with shallow neural networks or Gaussian Processes [4, 5], designed to exhibit invariance with respect to translation, permutation of atoms of the same chemical species, and rotation. Recently, rotationally invariant graph neural network interatomic potentials (GNN-IPs) have emerged as a powerful architecture for deep learning of interatomic potentials that eliminates the need for hand-crafted descriptors and allows to instead learn representations on graphs of atoms from invariant features of geometric data (e.g. radial distances or angles) [9–11, 13]. In GNN-IPs, atomic structures are represented by collections of nodes and edges, where nodes in the graph correspond to individual atoms and edges are typically defined by simply connecting every atom to all other atoms that are closer than some cutoff distance r_c . Every node/atom i is associated with a feature $\mathbf{h}_i \in \mathbb{R}^h$, consisting of scalar values, which is iteratively refined via a series of convolutions over neighboring atoms j based on both the distance to neighboring atoms r_{ij} and their features \mathbf{h}_{j} . This iterative process allows information to be propagated along the atomic graph through a series of convolutional layers and can be viewed as a message-passing scheme [17]. Operating only on interatomic distances allows GNN-IPs to be rotation- and translation-invariant, making both the output as well as features internal to the network invariant to rotations. In contrast, the method outlined in this work uses relative position vectors rather than simply distances (scalars) together with features comprised of not only scalars, but also

higher-order geometric tensors. This makes internal features instead equivariant to rotation and allows for angular information to be used by rotationally equivariant filters. Similar to other methods, we can restrict convolutions to only a local subset of all other atoms that lie closer to the central atom than a chosen cutoff distance r_c , see Figure 1, left.

A series of related methods have recently been proposed: DimeNet [11] expands on using pairwise interactions in a single convolution to include angular, three-body terms, but individual features are still comprised of scalars (distances and three-body angles are invariant to rotation), as opposed to vectors used in this work. Cormorant [18] uses an equivariant neural network for property prediction on small molecules. This method is demonstrated on potential energies of small molecules but not on atomic forces or systems with periodic boundary conditions. Townshend et al. [19] use the framework of Tensor-Field Networks [20] to directly predict atomic force vectors. The predicted forces are not guaranteed by construction to conserve energy since they are not obtained as gradients of the total potential energy. This may lead to problems in simulations of molecular dynamics over long times. None of these three works [11, 18, 19] demonstrates capability to perform molecular dynamics simulations.

After a first version of this manuscript appeared online [21], a series of other equivariant GNN-IPs have been proposed, such as PaiNN [22] and NewtonNet [23]. Both of these methods were proposed after NequIP and only make use of l=1 tensors. In addition, we also compare a series of other works that have since been proposed, including the GemNet [24], SpookyNet [25], and UNiTE approaches [26].

The contribution of the present work is the introduction of a deep learning energy-conserving interatomic potential for both molecules and materials built on E(3)-equivariant convolutions over geometric tensors that yields state-of-the-art accuracy, outstanding data-efficiency, and can with high fidelity reproduce structural and kinetic properties from molecular dynamics simulations.

RESULTS

Equivariance

The concept of equivariance arises naturally in machine learning of atomistic systems (see e.g. [27]): physical properties have well-defined transformation properties under translation, reflection, and rotation of a set of atoms. As a simple example, if a molecule is rotated

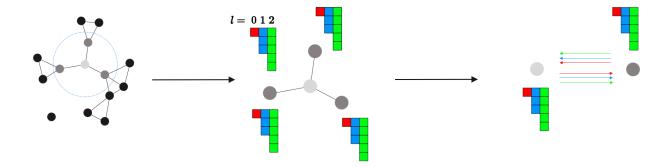


FIG. 1: Left: a set of atoms is interpreted as an atomic graph with local neighborhoods. Middle: every atom carries a set of scalar, vector, and higher-order tensor features with it. Right: atoms exchange information via filters, that are again geometric tensors of increasing order.

in space, the vectors of its atomic dipoles or forces also rotate accordingly, via an equivariant transformation. Equivariant neural networks are able to more generally represent tensor properties and tensor operations of physical systems (e.g. vector addition, dot products, and cross products). Equivariant neural networks are guaranteed to preserve the known transformation properties of physical systems under a change of coordinates because they are explicitly constructed from equivariant operations. Formally, a function $f: X \to Y$ is equivariant with respect to a group G that acts on X and Y if:

$$D_Y[q]f(x) = f(D_X[q]x) \quad \forall q \in G, \forall x \in X$$
 (1)

where $D_X[g]$ and $D_Y[g]$ are the representations of the group element g in the vector spaces X and Y, respectively. Here, we focus on equivariance with respect to E(3), i.e. the group of rotations, reflections, and translations in 3D space.

Neural Equivariant Interatomic Potentials

Given a set of atoms (a molecule or a material), we aim to find a mapping from atomic positions $\{\vec{r}_i\}$ and chemical species $\{Z_i\}$ to the total potential energy E_{pot} and the forces acting on the atoms $\{\vec{F}_i\}$. Following previous work [4], this total potential energy is obtained as a sum of atomic potential energies. Forces are then obtained as the gradients of this predicted total potential energy with respect to the atomic positions (thereby guaranteeing energy conservation):

$$E_{pot} = \sum_{i \in N_{atoms}} E_{i,atomic} \tag{2}$$

$$\vec{F_i} = -\nabla_i E_{pot} \tag{3}$$

The atomic local energies $E_{i,atomic}$ are the scalar node attributes predicted by the graph neural network. Even though the output of NequIP is the predicted potential energy E_{pot} , which is invariant under translations, reflection, and rotations, the network contains *internal features* that are geometric tensors which are equivariant to rotation and reflection. This constitutes the core difference between NequIP and existing scalar-valued invariant GNN-IPs.

A series of methods has been introduced to realize rotationally equivariant neural networks [13, 20, 28-Here, we build on the layers introduced in Tensor-Field Networks (TFN) [20], primitives for which are implemented in e3nn [31], which enable the construction of neural networks that exhibit equivariance to translation, parity, and rotation. Every atom in NequIP is associated with features comprised of tensors of different orders: scalars, vectors, and higher-order tensors. Formally, the feature vectors are geometric objects that comprise a direct sum of irreducible representations of the O(3) symmetry group. The feature vectors $V_{acm}^{(l,p)}$ are indexed by keys l, p, where the "rotation order" l = 0, 1, 2, ... is a non-negative integer and parity is one of $p \in (1,-1)$ which together label the irreducible representations of O(3). indices a, c, m, correspond to the atoms, the channels (elements of the feature vector), and the representation index which takes values $m \in [-l, l]$, respectively. The convolutions that operate on these geometric objects are equivariant functions instead of invariant ones, if a feature at layer k is transformed under a rotation or parity transformation, then the output of the convolution from layer $k \to k+1$ is transformed accordingly.

Convolution operations are naturally translation invariant, since their filters act on relative interatomic distance vectors. Moreover, they are permutation invariant since the sum over contributions from different atoms is invariant to permutations of those atoms. Note that while atomic features are equivariant to permutation of atom indices, globally, the total potential energy of the system is invariant to permutation. To achieve rotation equivariance, the convolution filters $F(\vec{r}_{ij})$ are constrained to be products of learnable radial functions and spherical harmonics, which are equivariant under SO(3) [20]:

$$F(\vec{r}_{ij}) = R(r_{ij})Y_m^{(l)}(\hat{r}_{ij}) \tag{4}$$

where if \vec{r}_{ij} denotes the relative position from central atom i to neighboring atom j, \hat{r}_{ij} and r_{ij} are the associated unit vector and interatomic distance, respectively, and $F(\vec{r}_{ij})$ denotes the corresponding convolutional filter. It should be noted that all learnable weights in the filter lie in the rotationally invariant radial function $R(r_{ij})$. This radial function is implemented as a small multi-layer perceptron that operates on interatomic distances expressed in a basis of choice, $R(r_{ij}): \mathbb{R} \to \mathbb{R}^h$, where h is the feature dimension:

$$R(r_{ij}) = W_n \sigma(...\sigma(W_2 \sigma(W_1 B(r_{ij})))) \tag{5}$$

where $B(r_{ij})$ is a basis embedding of the interatomic distance, W_i are weight matrices and $\sigma(x)$ denotes the nonlinear activation function, for which we use the SiLU activation function [32] in our experiments. Radial Bessel functions and a polynomial envelope function f_{env} [11] are used as the basis for the interatomic distances:

$$B(r_{ij}) = \frac{2}{r_c} \frac{\sin(\frac{n\pi}{r_c} r_{ij})}{r_{ij}} f_{env}(r_{ij}, r_c)$$
 (6)

where r_c is a local cutoff radius, restricting interactions to atoms closer than some cutoff distance and f_{env} is the polynomial defined in [11] with p=6 operating on the interatomic distances normalized by the cutoff radius

 $\frac{r_{ij}}{r_c}$. The use of cutoffs/local atomic environments allows the computational cost of evaluation to scale linearly with the number of atoms. Similar to [11], we initialize the Bessel functions with $n = [1, 2, ..., N_b]$, where N_b is the number of basis functions, and subsequently optimize $n\pi$ via backpropagation rather than keeping it constant. For systems with periodic boundary conditions, we use neighbor lists as implemented in the ASE code [33] to identify appropriate atomic neighbors.

Finally, in the convolution, the input atomic feature tensor and the filter have to again be combined in an equivariant manner, which is achieved via a geometric tensor product that yields an output feature that again is rotationally equivariant. A tensor product of two geometric tensors is computed via contraction with the Clebsch-Gordan coefficients, as outlined in [20]. A tensor product between an input feature of order l_i and a convolutional filter of order l_f yields irreducible representations of output orders $|l_i - l_f| \le l_o \le |l_i + l_f|$. In NequIP, we use a maximum rotation order l_{max} and discard all tensor product operations that would results in irreducibe representations with $l_o > l_{\text{max}}$. Omitting all higher-order interactions that go beyond the $0 \otimes 0 \rightarrow 0$ interaction will result in a conventional GNN-IP with invariant convolutions over scalar features. similar to e.g. SchNet [9].

The final symmetry the network needs to respect is that of parity: how the tensor transformations when the input is mirrored, i.e. $\vec{x} \to -\vec{x}$. A tensor has even parity (p=1) if it is invariant to such a transformation; it has odd parity (p=-1) if its sign flips under that transformation. Parity equivariance is achieved by only allowing contributions from a filter and an incoming tensor feature with parities p_f and p_i to contribute to an output feature if the following selection rule is satisfied:

$$p_o = p_i p_f \tag{7}$$

Finally, as outlined in [20], a full convolutional layer \mathcal{L} implementing an interaction with filter f acting on an input i producing output o: $l_i \otimes l_f \to l_o$ is given by:

$$\mathcal{L}_{acm_o}^{(l_o, p_o, l_f, l_i, p_f, p_i)}(\vec{r}_a, V_{acm_i}^{(l_i, p_i)}) = \sum_{m_f, m_i} C_{(l_i, m_i)(l_f, m_f)}^{(l_o, m_o)} \sum_{b \in S} \left(R_c^{(l_f, l_i, p_f, p_i)}(r_{ab}) \right) Y_{m_f}^{(l_f)}(\hat{r}_{ab}) V_{bcm_i}^{(l_i, p_i)}$$
(8)

where a and b index the central atom of the convolution and the neighboring atom $b \in S$, respectively, and Cindicates the Clebsch-Gordan coefficients. Note that the Clebsch-Gordan coefficients do not depend on the parity of the arguments. There can be multiple $\mathcal{L}_{acm_o}^{(l_o,p_o)}$ tensors for a given output rotation order and

parity (l_o, p_o) resulting from different combinations of (l_i, p_i) and (l_f, p_f) ; we take all such possible output tensors with $l_o \leq l_{\text{max}}$ and concatenate them. We also divide the output of the sum over neighbors by \sqrt{N} , where N denotes the average number of neighbors of an atom. To update the atomic features, the model also uses dense layers that are applied in an atom-wise fashion with weights shared across atoms, similar to the self-interaction layers in SchNet [9]. While different weights are used for different rotation orders, the same set of weights is applied for all representation indices m of a given tensor with rotation order l to maintain equivariance.

The NequIP network architecture, shown in Figure 2, is built on an atomic embedding, followed by a series of interaction blocks, and finally an output block:

- Embedding: following SchNet, the initial feature is generated using a trainable embedding that operates on the atomic number Z_i (represented via a one-hot encoding) alone, implemented via a trainable self-interaction layer.
- Interaction Block: interaction blocks encode interactions between neighboring atoms: the core of this block is the convolution function, outlined in equation 8. Features from different tensor product interactions that yield the same rotation and parity pair (l_0, p_0) are mixed by linear atom-wise selfinteraction layers. We equip interaction blocks with a ResNet-style update [34]: $\mathbf{x}^{k+1} = f(\mathbf{x}^k) +$ Self-Interaction($\mathbf{x}^{\mathbf{k}}$), where f is the series of selfinteraction, convolution, concatenation, and selfinteraction. The weights of the Self-Interaction in the preceding formula are learned separately for each species. Finally, the mixed features are processed by an equivariant SiLU-based gate nonlinearity [28, 32] (even and odd scalars are not gated, but instead are processed directly by SiLU and tanh nonlinearities, respectively).
- Output Block: the l=0 features of the final convolution are passed to an output block, which consists of a set of two atom-wise self-interaction layers.

For each atom the final layer outputs a single scalar, which is interpreted as the atomic potential energy. These are then summed to give the total predicted potential energy of the system (Equation 2). Forces are subsequently obtained as the negative gradient of the predicted total potential energy, thereby ensuring both energy conservation and rotation-equivariant forces (see equation 3).

Experiments

We validate the proposed method on a diverse series of challenging data sets: first we demonstrate that we improve upon state-of-the-art accuracy on MD-17, a data set of small, organic molecules that is widely used for benchmarking ML-IPs [9, 11, 35–37]. Next, we show that NeguIP can accurately learn forces obtained on small molecules at the quantum chemical CCSD(T) level of theory [37]. To broaden the applicability of the method beyond small isolated molecules, we finally explore a series of extended systems with periodic boundary conditions, consisting of both surfaces and bulk materials: water in different phases [15, 38], a chemical reaction at a solid/gas interface, an amorphous Lithium Phosphate [12], and a Lithium superionic conductor [13]. Details of the training procedure are provided in the Methods section.

MD-17 small molecule dynamics

We first evaluate NequIP on MD-17 [35–37], a data set of small organic molecules in which reference values of energy and forces are generated by ab-initio MD simulations with DFT. Recently, a recomputed version of the original MD-17 data with higher numerical accuracy has been released, termed the revised MD-17 data set [39] (an example histogram of potential energies and force components can be found in Appendix C). In order to be able to compare results to a wide variety of methods, we benchmark NequIP on both data sets. For training and validation, we use a combined N=1.000 configurations. The mean absolute error in the energies and force components is shown in Tables I and II. We compare results using NequIP with those from published leading MLIP models. We find that NequIP significantly outperforms invariant GNN-IPs (such as SchNet [9] and DimeNet [11]), shallow neural networks (such as ANI [40]), and kernel-based approaches (such as GAP [5], FCHL19/GPR [39, 41] and sGDML [37]). Finally, we compare to a series of other methods including ACE [42], SpookyNet [25], and GemNet [24] as well as other equivariant neural networks such as PaiNN [22], NewtonNet [23], and UNiTE [26]. Again, it should be stressed that PaiNN and NewtonNet are $l_{max} = 1$ -only versions of equivariant networks. The results for ACE, GAP, and ANI on the revised MD-17 data set are those reported in [43]. Importantly, we train and test separate NeguIP models on both the original and the revised MD-17 data set, and find that NequIP obtains significantly lower energy errors on the revised data set, while the force accuracy is similar on the two data sets. In line with previous work [39], this suggests that the noise floor on the original MD-17 data is higher on the energies and that only the results on the revised MD-17

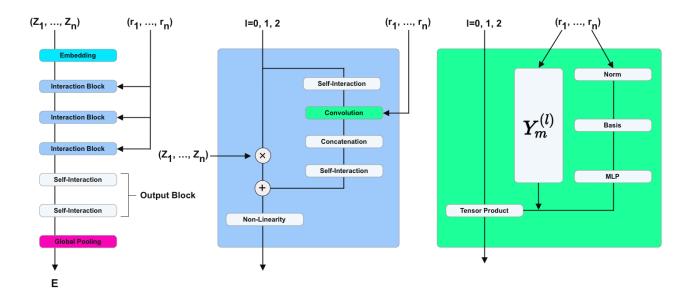


FIG. 2: The NequIP network architecture. Left: atomic numbers are embedded into l=0 features, which are refined through a series of interaction blocks, creating scalar and higher-order tensor features. An output block then generates atomic energies, which are pooled to give the total predicted energy. Middle: the interaction block, containing the convolution. Right: the convolution combines the radial function R(r) which operates only on interatomic distances with the spherical harmonic projection of the unit vector \hat{r}_{ij} via a tensor product.

data set should be used for comparing different methods.

Remarkably, we find that NequIP outperforms all other methods. The consistent improvements in accuracy compared to sGDML and FCHL19/GPR are particularly surprising, as these are based on kernel methods, which typically obtain better performance than deep neural networks on small training sets. We run a convergence scan on the rotation order $l \in \{0,1,2,3\}$ and find that increasing the tensor rank beyond l=1 gives a consistent improvement. The significant improvement from l=0 to l=1 highlights the crucial role of equivariance in obtaining improved accuracy on this task.

Force training at quantum chemical accuracy

The ability $_{
m to}$ achieve high accuracy \mathbf{a} on comparatively smalldata set facilitates easier development of Machine Learning Interatomic Potentials on expensive high-order ab-initio quantum chemical methods, such as e.g. the coupled cluster method CCSD(T). However, the high computational cost of CCSD(T) has thus far hindered the use of reference data structures at this level of theory, prohibited by the need for large data sets that are required by available NN-IPs. Leveraging the high data efficiency of NeguIP, we evaluate it on a set of molecules computed at quantum chemical accuracy (aspirin at CCSD, all others

at CCSD(T)) [37] and compare the results to those reported for sGDML [37] and GemNet [24] in table III.

Liquid Water and Ice Dynamics

To demonstrate the applicability of NequIP beyond small molecules, we evaluate the method on a series of extended systems with periodic boundary conditions. As a first example we use a joint data set consisting of liquid water and three ice structures [15, 38] computed at the PBE0-TS level of theory. This data set [15] contains: a) liquid water, P=1bar, T=300K, computed via pathintegral AIMD, b) ice Ih, P=1bar, T=273K, computed via path-integral AIMD c) ice Ih, P=1bar, T=330K, computed via classical AIMD d) ice Ih, P=2.13 kbar, T=238K, computed via classical AIMD. A DeepMD NN-IP model was previously trained [15] for water and ice using a joint training set containing 133,500 reference calculations of these four systems. To assess data efficiency of the NequIP architecture, we similarly train a model jointly on all four parts of the data set, but using only 133 structures for training, i.e. 1000x fewer data. The 133 structures were sampled randomly following a uniform distribution from the full data set available online which consists of water and ice structures and is made up of a total of 140,000 frames, coming from the same MD trajectories that were used in the earlier work [15]. Table IV compares the energy and force errors of

Molecule		SchNet	DimeNet	$_{ m sGDML}$	PaiNN	SpookyNet	GemNet-(T/Q)	NewtonNet	UNiTE	NequIP (l=3)
Aspirin	Energy	16.0	8.8	8.2	6.9	6.5	-	7.3	-	5.7
	Forces	58.5	21.6	29.5	14.7	11.2	9.4	15.1	6.8	8.2
Ethanol	Energy	3.5	2.8	3.0	2.7	2.3	-	2.6	-	2.2
Ethanoi	Forces	16.9	10.0	14.3	9.7	4.1	3.7	9.1	4.0	3.8
Malonaldehyde	Energy	5.6	4.5	4.3	3.9	3.4	-	4.2	-	3.3
	Forces	28.6	16.6	17.8	13.8	7.2	6.7	14.0	6.9	5.8
Naphthalene	Energy	6.9	5.3	5.2	5.0	5.0	-	5.1	-	4.9
Naphthaiene	Forces	25.2	9.3	4.8	3.3	3.9	2.2	3.6	2.8	1.6
Salicylic acid	Energy	8.7	5.8	5.2	4.9	4.9	-	5.0	-	4.6
Sancyne acid	Forces	36.9	16.2	12.1	8.5	7.8	5.4	8.5	4.2	3.9
Toluene	Energy	5.2	4.4	4.3	4.1	4.1	-	4.1	-	4.0
Toruene	Forces	24.7	9.4	6.1	4.1	3.8	2.6	3.8	3.1	2.0
Uracil	Energy	6.1	5.0	4.8	4.5	4.6	-	4.6	-	4.5
Uracii	Forces	24.3	13.1	10.4	6.0	5.2	4.2	6.5	4.2	3.3

TABLE I: Energy and Force MAE for molecules on the **original MD-17 data set**, reported in units of [meV] and [meV/Å], respectively, and a training budget of 1,000 reference configurations. For GemNet, the best result out of the T/Q versions is presented and for PaiNN the best between force-only and joint force and energy training. For UNiTE, we compare to the "direct-learning" results reported in [26]. Best results are marked in **bold**.

Molecule		FCHL19	UNiTE	GAP	ANI	ACE	GemNet-(T/Q)	NequIP (l=0)	NequIP (l=1)	NequIP (l=2)	NequIP (l=3)
	Energy	6.2	2.4	17.7	16.6	6.1	-	25.2	3.8	2.4	2.3
	Forces	20.9	7.6	44.9	40.6	17.9	9.5	41.9	12.9	8.7	8.5
Azobenzene En	Energy	2.8	1.1	8.5	15.9	3.6	-	20.3	1.1	0.8	0.7
Azobenzene	Forces	10.8	4.2	24.5	35.4	10.9	-	42.3	5.6	4.2	3.6
Benzene	Energy	0.3	0.07	0.75	3.3	0.04	-	3.2	0.09	0.06	0.04
Denzene	Forces	2.6	0.73	6.0	10.0	0.5	0.5	10.3	0.4	0.4	0.3
Ethanol	Energy	0.9	0.62	3.5	2.5	1.2	-	2.0	1.0	0.5	0.4
Ethanoi	Forces	6.2	3.7	18.1	13.4	7.3	3.6	13.7	7.6	4.2	3.4
Malonaldehyde	Energy	1.5	1.1	4.8	4.6	1.7	-	4.4	1.6	0.9	0.8
Maionaidenyde	Forces	10.2	6.6	26.4	24.5	11.1	6.6	23.4	10.4	6.0	5.2
Naphthalene	Energy	1.2	0.46	3.8	11.3	0.9	-	14.7	0.4	0.3	0.2
Naphthalene	Forces	6.5	2.6	16.5	29.2	5.1	1.9	20.1	2.0	1.3	1.2
Paracetamol	Energy	2.9	1.9	8.5	11.5	4.0	-	17.5	2.1	1.4	1.4
raracetamoi	Forces	12.2	7.1	28.9	30.4	12.7	-	37.6	10.8	6.9	6.9
Salicylic acid	Energy	1.8	0.73	5.6	9.2	1.8	-	11.4	1.0	0.8	0.7
Sancyne acid	Forces	9.5	3.8	24.7	29.7	9.3	5.3	28.7	5.7	4.2	4.0
Toluene	Energy	1.6	0.45	4.0	7.7	1.1	-	9.7	0.5	0.3	0.3
Toruene	Forces	8.8	2.5	17.8	24.3	6.5	2.2	27.2	2.7	1.8	1.6
Uracil	Energy	0.6	0.58	3.0	5.1	1.1	-	10.0	0.6	0.4	0.4
Oracii	Forces	4.2	3.8	17.6	21.4	6.6	3.8	25.8	4.1	3.0	3.2

TABLE II: Energy and Force MAE for molecules on the **revised MD-17 data set**, reported in units of [meV] and [meV/Å], respectively, and a training budget of 1,000 reference configurations. For GemNet, the best result out of the T/Q versions is presented. For FCHL19, the best results between energy-only, force-only and joint force and energy training are presented. For UNiTE, we compare to the "direct-learning" results reported in [26]. Best results are marked in **bold**.

Molecule		sGDML	GemNet-(T/Q)	NequIP (l=3)
Aspirin	Energy	6.9	-	2.0
Aspiriii	Forces	33.0	10.3	8.3
Benzene	Energy	0.17	-	0.05
Delizene	Forces	1.7	0.7	0.26
Ethanol	Energy	2.2	-	0.36
Editation	Forces	15.2	3.1	3.0
Malanaldahrida	Energy	2.6	-	0.72
Malonaldehyde	Forces	16.0	5.9	4.5
Toluene	Energy	1.3	-	0.27
Toruene	Forces	9.1	2.7	1.7

TABLE III: Energy and Force MAE for molecules at CCSD/CCSD(T) accuracy, reported in units of [meV] and [meV/Å], respectively, and a training budget of 1,000 reference configurations. For GemNet, the best result out of the T/Q versions is presented.

NequIP trained on the 133 structures vs DeepMD trained on 133,500 structures. We find that with 1000x fewer training data NequIP significantly outperforms DeepMD on all four parts of the data set in the error on the force components. We note that there are 3N force components for each training frame but only one energy target. Consequently, one would except that on energies

the much larger training set used for DeepMD would results in an even stronger difference. We find that while this is indeed the case, the NequIP results on the liquid phase are surprisingly competitive. Finally, we report results using three different weightings of energies and forces in the loss function and see that increasing the energy weighting results in significantly improved energy

System		NequIP, a)	NequIP, b)	NequIP, c)	DeepMD
Liquid Water	Energy	=	1.6	1.7	1.0
Liquid water	Forces	12.5	51.4	12.2	40.4
Ice Ih (b)	Energy	=	2.5	4.3	0.7
ice iii (b)	Forces	10.8	57.8	10.4	43.3
Ice Ih (c)	Energy	=	3.9	10.2	0.7
ice in (c)	Forces	12.5	29.1	12.2	26.8
Ice Ih (d)	Energy	=	2.6	12.7	0.8
ice iii (u)	Forces	10.3	24.1	10.1	25.4

TABLE IV: RMSE of energies and forces on liquid water and the three ices in units of [meV/molecule] and [meV/A], with energy errors normalized by the number of molecules in the system. Note that the NequIP models were trained on < 0.1% of the training data of DeepMD. NequIP model a) refers to loss function weighting $\lambda_F = 1, \lambda_E = 0$, model b) to $\lambda_F = 100, \lambda_E = 1$, and model c) to $\lambda_F = 100, 000, \lambda_E = 1$.

Element		MAE
С	Forces	19.9
O	Forces	73.1
Н	Forces	13.0
Cu	Forces	47.6
Total	Energy	0.50
Total	Forces	38.4

TABLE V: Nequip MAE of energies and force components for Formate on Cu system, per-element basis. The training set consists of 2,500 structures, units are [meV/atom] and [meV/A], respectively.

errors at the cost of a small increase in force error. We note that the version of DeepMD published in [15] is not smooth, and a smooth version has since been proposed [44]. However, [44] does not report results on the water/ice systems. It would be of interest to investigate the performance of the smooth DeepMD version as a function of training set size.

Heterogeneous catalysis of formate dehydrogenation

Next, we apply NequIP to a catalytic surface reaction. In particular, we investigate the dynamics of formate undergoing dehydrogenation decomposition $(HCOO^* \rightarrow H^* + CO_2)$ on a Cu < 110 > surface (see Figure 3). This system is highly heterogeneous: it has both metallic and covalent types of bonding as well as charge transfer between the metal and the molecule, making it a particularly challenging test system. Different states of the molecule also lead to dissimilar C-O bond lengths [45, 46]. Training structures consist of 48 Cu atoms and 4 atoms of the molecule (HCOO* or CO_2+H^*). The MAE of the predicted forces using a NequIP model trained on 2,500 structures is shown in Table V, demonstrating that NeguIP is able to accurately model the interatomic forces for this complex reactive system. A more detailed analysis of the

resulting dynamics will be the subject of a separate study.

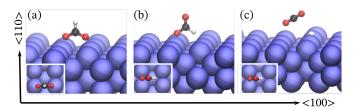


FIG. 3: Perspective view of atomic configurations of (a) bidentate HCOO (b) monodentate HCOO and (c) $\rm CO_2$ and a hydrogen adatom on a $\rm Cu(110)$ surface. The blue, red, black, and white spheres represent $\rm Cu$, O, C, and H atoms, respectively. The subset shown in each subplot is the corresponding top view along the < 110 > orientation.

Lithium Phosphate Amorphous Glass Formation

To examine the ability of the model to capture dynamical properties, we demonstrate that NeguIP can describe structural dynamics in amorphous lithium phosphate with composition Li₄P₂O₇. This material is a member of the promising family of solid electrolytes for Li-metal batteries [12, 47, 48], with non-trivial Liion transport and phase transformation behaviors. The data set consists of two 50ps-long AIMD simulations: one of the molten structure at T=3000 K and another of a quenched glass structure at T=600 K. We train NequIP on a subset of 1,000 structures from the molten Table VI shows the error in the force trajectory. components on both the test set from the AIMD molten trajectory and the full AIMD quenched glass trajectory. To then evaluate the physical fidelity of the trained model, we use it to run a set of ten MD simulations of length 50 ps at T=600 K in the NVT ensemble and compare the total radial distribution function (RDF) without element distinction as well as the angular

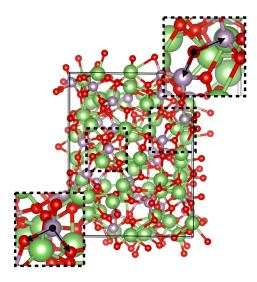


FIG. 4: Quenched glass structure of $\text{Li}_4\text{P}_2\text{O}_7$. The insets show the P-O-O tetrahedral bond angle (bottom left) as well as the O-P-P bridging angle between corner-sharing phosphate tetrahedra (top right).

distribution functions (ADF) of the P-O-O (P central atom) and O-P-P (O central atom) angles averaged over ten runs to the ab-inito trajectory at the same temperature. The P-O-O angle corresponds to the tetrahedral bond angle, while the O-P-P corresponds to a bridging angle between corner-sharing phosphate tetrahedra (Figure 4). Figure 5 shows that NeguIP can accurately reproduce the RDF and the two ADFs, in comparison with AIMD, after training on only 1,000 structures. This demonstrates that the model generates the glass state and recovers its dynamics and structure almost perfectly, despite having seen only the hightemperature molten training data. We also include results from a longer NeguIP-driven MD simulation of 500 ps, which can be found in Appendix A.

Lithium Thiophosphate Superionic Transport

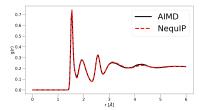
To show that NequIP can model kinetic transport properties from small training sets at high accuracy, we study Li-ion diffusivity in LiPS (Li_{6.75}P₃S₁₁) a crystalline superionic Li conductor, consisting of a simulation cell of 83 atoms [13]. MD is widely used to study diffusion; training a ML-IP to the accuracy required to predict kinetic properties, however, has in the past required large training set sizes ([49] e.g. uses a data set of 30,874 structures to study Li diffusion in Li₃PO₄). Here we demonstrate that not only does NequIP obtain small errors in the energies and force components, but it also accurately predicts the diffusivity after training on a data set obtained from an AIMD simulation. Again,

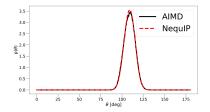
we find that very small training sets lead to highly accurate models, as shown in Table VI for training set sizes of 10, 100, 1,000 and 2,500 structures. We run a series of MD simulations with the NequIP potential trained on 2,500 structures in the NVT ensemble at the same temperature as the AIMD simulation for a total simulation time of 50 ps and a time step of 0.25 fs, which we found advantageous for the reliability and stability of long simulations. We measure the Li diffusivity in these NeguIP-driven MD simulations (computed via the slope of the mean square displacement) started from different initial velocities, randomly sampled from a Maxwell-Boltzmann distribution. We find a mean diffusivity of $1.25 \times 10^{-5} \,\mathrm{cm^2/s}$, in excellent agreement with the diffusivity of $1.37 \times 10^{-5} \text{ cm}^2/\text{s}$ computed from AIMD, thus achieving a relative error of as little as 9%. Figure 6 shows the mean square displacements of Li for an example run of NequIP in comparison to AIMD.

Data Efficiency

In the above experiments, NequIP exhibits exceptionally high data efficiency. It is interesting to consider the reasons for such high performance and verify that it is connected to the equivariant nature First, it is important to note that of the model. each training configuration contains multiple labels: in particular, for a training set of M first-principles calculations with structures consisting of N atoms, the energies and force components together give a total of M(3N+1) labels. In order to gain insight into the reasons behind increased accuracy and data efficiency, we perform a series of experiments with the goal of isolating the effect of using equivariant convolutions. In particular, we run a set of experiments in which we explicitly turn on or off interactions of higher order than l = 0. This defines two settings: first, we train the network with the full set of tensor features up to a given order l and the corresponding equivariant interactions. Second, we turn off all interactions involving l > 0, making the network a conventional invariant GNN-IP, involving only invariant convolutions over scalar features in a SchNet-style fashion.

As a first test system we choose bulk water: in particular we use the data set introduced in [50]. We train a series of networks with identical hyperparameters, but vary the training set sizes between 10 and 1,000 structures. As shown in Figure 7, we find that the equivariant networks with $l \in 1,2,3$ significantly outperform the invariant networks with l=0 for all data set sizes as measured by the MAE of force components. This suggests that it is indeed the use of tensor features and equivariant convolutions that enables the high sample efficiency of NequIP. In addition, it





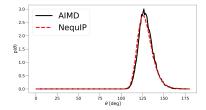


FIG. 5: Left: Radial Distribution Function, middle: Angular Distribution Function, tetrahedral bond angle, right: Angular Distribution Function, bridging oxygen. All are defined as probability density functions; NequIP results are averaged over 10 runs with different initial velocities.

System	Data set size		MAE	RMSE
LiPS	10	Energy	2.03	2.54
EH S	10	Forces	109.9	142.0
LiPS	100	Energy	0.44	0.56
EH 5	100	Forces	28.4	36.8
LiPS	1,000	Energy	0.12	.15
EH 5	1,000	Forces	8.3	11.2
LiPS	2,500	Energy	0.08	0.10
III D	2,500	Forces	4.9	6.6
Li ₄ P ₂ O ₇ , melt	1.000	Energy	0.4	0.8
Li ₄ F ₂ O ₇ , mert	1,000	Forces	38.6	62.7
Li ₄ P ₂ O ₇ , quench	1,000	Energy	0.5	0.5
Li4i 2O7, quench	1,000	Forces	24.8	38.1

TABLE VI: NequIP E/F MAE/RMSE for LiPS and Li₄P₂O₇ for different data set sizes in units of [meV/A] and [meV/atom]. The model for Li₄P₂O₇ was trained exclusively on structures from the melted trajectory. The reported test errors for the melt are computed on the remaining set of structures from the full melt trajectory; errors for the quench are computed on the full quench trajectory.

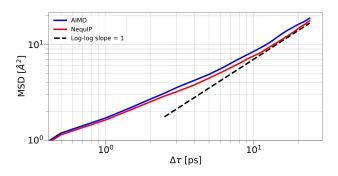


FIG. 6: Comparison of the Lithium mean square displacement of AIMD and an example NequIP trajectory.

is apparent that the learning curves of equivariant networks have a different slope in log-log space. It has been observed that learning curves typically follow a power-law of the form [51]: $\epsilon \propto aN^b$ where ϵ and N refer to the generalization error and the number of training points, respectively. The exponent of this power-law (or equivalently the slope in log-log space) determines how fast a learning algorithm learns as new data

become available. Empirical results have shown that this exponent typically remains fixed across different learning algorithms for a given data set, and different methods only *shift* the learning curve, leaving the log-log slope unaffected [51]. The same trend can also be observed for various methods on the aspirin molecule in the MD-17 data set (see Figure 8) where across a series of descriptors and regression models (sGDML, FCHL19, and PhysNet [10, 37, 41]) the learning curves show an approximately similar log-log slope (results obtained from http://quantum-machine.org/gdml/#datasets). To our surprise, we observe that the equivariant NequIP networks break this pattern. Instead they follow a log-log slope with larger magnitude, meaning that they learn faster as new data become available. An invariant l = 0 NequIP network, however, displays a similar log-log slope to other methods, suggesting that it is indeed the equivariant nature of NequIP that allows for the change in learning behavior. Further increasing the rotation order l beyond l = 1 again only shifts the learning curve and does not results in an additional change in log-log slope. To control for the different number of weights and features in orders of different rotation order l, we report weight- and feature-controlled data in Appendix B. Both

show qualitatively the same effect. The Appendix also contains results on the behavior of the energies, when trained jointly with forces. For details on the training setup and the control experiments, see the Methods section.

We further note, that in [50], a Behler-Parrinello Neural Network (BPNN) was trained on 1303 structures, yielding a RMSE of $\approx 120~\text{meV/Å}$ in forces when evaluated on the remaining 290 structures. We find that NequIP l=2 models trained with as little as 100 and 250 data points obtain RMSEs of 129.8 meV/Å and 103.4 meV/Å respectively (note that Figure 7 shows the MAE). This provides further evidence that NequIP exhibits significantly improved data efficiency in comparison with existing methods.

DISCUSSION

demonstrate that the Neural Equivariant We Interatomic Potential (NequIP), a new type of graph neural network built on E(3)-equivariant convolutions, exhibits state-of-the-art accuracy and exceptional data efficiency on data sets of small molecules and periodic materials. We isolate that the improvements are due to the introduction of equivariant representations in place of more widely used invariant representations. This raises questions about the optimal way to include symmetry in Machine Learning for molecules and materials. A better understanding of why equivariance enables improved sample efficiency and accuracy is likely to be a fruitful direction towards designing better ML algorithms for the construction of Potential Energy Surfaces. In addition to open questions around the effect of equivariance on accuracy and learning dynamics, a clear theoretical understanding of how the many-body character of interactions arises in Message Passing Interatomic Potentials remains elusive. expect the proposed method will enable researchers in computational chemistry, physics, biology, and materials science to conduct molecular dynamics simulations of complex reactions and phase transformations at increased accuracy and efficiency.

METHODS

Software. All experiments were run with the nequip software available at github.com/mir-group/nequip in version 0.3.3, git commit 50ddbfc31bd44e267b7bb7d2d36d76417b0885ec. In addition, the e3nn library [31] was used under version 0.3.5, PyTorch under version 1.9.0 [52], PyTorch Geometric under version 1.7.2 [53], and Python under

version 3.9.6.

Reference Data Sets.

original MD-17: MD-17 [35–37] is a data set of eight small organic molecules, obtained from MD simulations at T=500K and computed at the PBE+vdW-TS level of electronic structure theory, resulting in data set sizes between 133,770 and 993,237 structures. The data set was obtained from http://quantum-machine.org/gdml/#datasets. For each molecule, we use 950 configurations for training and 50 for validation, sampled uniformly from the full data set, and evaluate the test error on all remaining configurations in the data set.

revised MD-17: The revised MD-17 data set is a recomputed version of MD-17 obtained at the PBE/def2-SVP level of theory. Using a very tight SCF convergence as well as a very dense DFT integration grid, 100,000 structures [39] of the original MD-17 data set were recomputed. The data set can be downloaded at https://figshare.com/articles/dataset/Revised_MD17_dataset_rMD17_/12672038. For each molecule, we use 950 configurations for training and 50 for validation, sampled uniformly from the full data set, and evaluate the test error on all remaining configurations in the data set.

Molecules@CCSD/CCSD(T): The data of small molecules at CCSD and CCSD(T) accuracy [37] contains positions, energies, and forces for five different small molecules: Asprin (CCSD), Benzene, Malondaldehyde, Toluene, Ethanol (all CCSD(T)). Each data set consists of 1,500 structures with the exception of Ethanol, for which 2,000 structures are available. For more detailed information, we direct the reader to [37]. The data set was obtained from http://quantum-machine.org/gdml/#datasets. The training/validation set consists of a total of 1,000 molecular structures which we split into 950 for training and 50 for validation (sampled uniformly), and we test the accuracy on all remaining structures (we use the train/test split provided with the data set, but further split the training set into training and validation sets).

Liquid Water and Ice: The data set of liquid waters and ice structures [15, 38] was generated from classical AIMD and path-integral AIMD simulations at different temperatures and pressures, computed with a PBE0-TS functional [15]. The data set contains a total of 140,000 structures, of which 100,000 are liquid water and 20,000 are Ice Ih b),10,000 are Ice Ih c), and another 10,000 are Ice Ih d). The liquid water system consists of $64 \, \mathrm{H}_2\mathrm{O}$ molecules (192 atoms), while the ice structures consist of $96 \, \mathrm{H}_2\mathrm{O}$ molecules (288 atoms). We use a validation

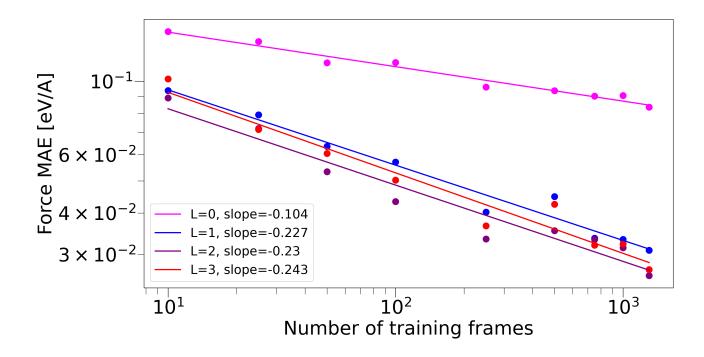


FIG. 7: Log-log plot of the predictive error on the water data set from [50] using NequIP with $l \in \{0, 1, 2, 3\}$ as a function of training set size, measured via the force MAE. The equivariant networks display a different scaling behavior than the invariant network.

set of 50 frames and report the test accuracy on all remaining structures in the data set.

Formate decomposition on Cu: The decomposition process of formate on Cu involves configurations corresponding to the cleavage of the C-H bond, initial and intermediate states (monodentate, bidentate formate on Cu < 110 >) and final states (H ad-atom with a desorbed CO₂ in the gas phase). Nudged elastic band (NEB) method was first used to generate an initial reaction path of the C-H bond breaking. ab initio molecular dynamics, starting from different NEB images, were run to collect a total of 6855 DFT structures. The CP2K [54] code was employed for the AIMD simulations. Each trajectory was generated with a time step of 0.5 fs and 500 total steps. We train NeguIP on 2,500 reference structures sampled uniformly from the full data set of 6,855 structures, use a validation set of 250 structures and evaluate the mean absolute error on all remaining structures. Due to the unbalanced nature of the data set (more atoms of Cu than in the molecule), we use a per-element weighed loss function in which atoms C, O₁, O₂, and H and the sum of all Cu atoms all receive equal weights. We weight the force term with $N_{atoms}^2 = 2{,}704$ and the energy term with 1.

 $Li_4P_2O_7$ glass: The $Li_4P_2O_7$ ab-initio data were

generated using an ab-initio melt-quench MD simulation, starting with a stoichiometric crystal of 208 atoms (space group P21/c) in a periodic box of $10.4 \times 14.0 \times 16.0$ A. The dynamics used the Vienna Ab-Initio Simulation Package (VASP) [55–57], with a generalized gradient PBE functional [58], projector augmented wave (PAW) pseudopotentials [59], a NVT ensemble and a Nosé-Hoover thermostat, a time step of 2 fs, a plane-wave cutoff of 400 eV, and a Γ -point reciprocal-space mesh. The crystal was melted at 3000 K for 50 ps, then immediately quenched to 600 K and run for another 50 ps. The resulting structure was confirmed to be amorphous by plotting the radial distribution function The training was performed only of P-P distances. on the molten portion, and the MD simulations for a quenched simulation. We sample the training sets uniformly from the full data set of 25,000 AIMD frames. We use a validation set of 100 structures, and evaluate the model on all remaining structures of the melt trajectory as well as on the full quench trajectory.

LiPS: Lithium phosphorus sulfide (LiPS) based materials are known to exhibit high lithium ion conductivity, making them attractive as solid-state electrolytes for lithium-ion batteries. Other examples of known materials in this family of superionic conductors are LiGePS and LiCuPS-based compounds. The training

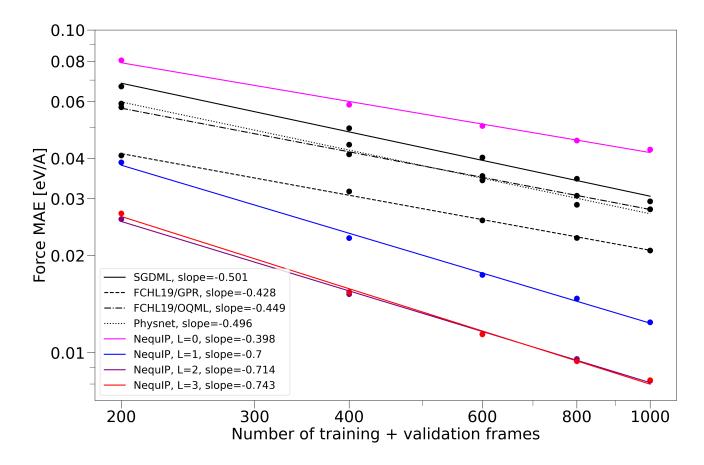


FIG. 8: Log-log plot of the predictive error on the aspirin molecule in MD-17 using NequIP with $l \in \{0, 1, 2, 3\}$ as a function of data set size used for training and validation, measured via the force MAE. The plot also shows errors of a series of other methods, including both kernel and deep-learning approaches.

data set is taken from a previous study on graph neural network force field [13], where the LiPS training data were generated using ab-initio MD of an LiPS structure with Li-vacancy ($\text{Li}_{6.75}\text{P}_3\text{S}_{11}$) consisting of 27 Li, 12 P, and 44 S atoms respectively. The structure was first equilibrated and then run at 520 K using the NVT ensemble for 50 ps with a 2.0 fs time step. The full data set contains 25,001 MD frames. We choose training set sizes of 10, 100, 1,000, and 2,500 frames with a fixed validation set size of 100.

Liquid Water, Cheng et al.: The training set used in the data efficiency experiments on water consists of 1,593 reference calculations of bulk liquid water at the revPBE0-D3 level of accuracy, with each structure containing 192 atoms, as given in [50]. Further information can be found in [50]. The data set was obtained from https://github.com/BingqingCheng/ab-initio-thermodynamics-of-water. We sample the training set uniformly from the full data set and for each experiment also use a validation set consisting of 100 structures. We then evaluate the error on a fixed

hold-out test set of 190 structures.

Molecular Dynamics Simulations. To run MD simulations, NequIP force outputs were integrated with the Atomic Simulation Environment (ASE) [33] in which we implement a custom version of the Nosé-Hoover thermostat. We use this in-house implementation for the both the $\text{Li}_4\text{P}_2\text{O}_7$ as well as the LiPS MD simulations. The thermostat parameter was chosen to match the temperature fluctuations observed in the AIMD run. The RDF and ADFs for $\text{Li}_4\text{P}_2\text{O}_7$ were computed with a maximum distance of 6 Å (RDF) and 2.5 Å (both ADFs). The $\text{Li}_4\text{P}_2\text{O}_7$ MD simulations were started from the first frame of the AIMD quench simulation and the LiPS simulation was started from the first frame of the reference AIMD simulation of the corresponding training data.

Training. Networks are trained using a loss function based on a weighted sum of energy and a force loss terms:

$$\mathcal{L} = \lambda_E ||\hat{E} - E||^2 + \lambda_F \frac{1}{3N} \sum_{i=1}^{N} \sum_{\alpha=1}^{3} || - \frac{\partial \hat{E}}{\partial r_{i,\alpha}} - F_{i,\alpha} ||^2$$
 (9)

where N is the number of atoms in the system, \hat{E} is the predicted potential energy, and λ_E and λ_F are the energy- and force-weightings, respectively. While it is helpful to optimize the weightings as a hyperparameter, we found a relative weighting of energies to forces of 1 to N_{atoms}^2 a suitable default choice. Here the N accounts for the fact that that potential energy is a global quantity, while the atomic forces are local quantities and the square accounts for the fact that we use a MSE loss. This also makes the loss function size invariant. A full set of the weightings used in this work can be found in table VII.

We normalize the target energies by subtracting the mean potential energy over the training set and scale both the target energies and target force components by the root mean square of the force components over the training set. The predicted atomic energies \hat{E}_i are scaled and shifted by two learnable per-species parameters before summing them for the total predicted potential energy \hat{E} :

$$\hat{E} = \sum_{i} \sigma_{s_i} \hat{E}_i + \lambda_{s_i} \tag{10}$$

where σ_{s_i} and λ_{s_i} are learnable per-species parameters indexed by s_i , the species of atom i. They are initialized to 1 and 0, respectively.

For the case of the joint training on water and ice, since the liquid water and ice structures have different numbers of atoms, we do not scale or shift the potential energy targets or force targets. Instead, we initialize the learnable per-species shift to the mean per-atom energy and initialize the learnable per-species scale to the average standard deviation over all force components in the training set.

Learning Curve Experiments For learning curve experiments on the aspirin molecule in MD-17, a series of NequIP models with increasing order $l \in \{0, 1, 2, 3\}$ were trained on varying data set sizes. In particular, experiments were performed with a budget for training and validation of 200, 400, 600, 800, 1000 configurations, of which 50 samples were used for validation while the remaining ones were used for training. The reported test error was computed on the entire remaining MD-17 trajectory for each given budget. The weight-controlled version of NequIP was set up by creating a l=0 network with increased feature size that matches the number of weights up to approx. 0.1% of the l=1 network. The feature-controlled version of NequIP

was set up by creating a l=0 network with the same number of features as the l=1 network, i.e. 4x more features than the original l=0 network (1 scalar and 3 vector features), in particular the l=1 network had a feature configuration of $64 \times 00 + 64 \times 00 + 64 \times 10 + 64 \times 10$ while the original l=0 network used 64×00 and feature-controlled l=0 network used 512×00 .

Hyperparameters. All models were trained on a NVIDIA Tesla V100 GPU in single-GPU training. For the small molecule systems, we use 5 interaction blocks, a learning rate of 0.01 and a batch size of 5. For the periodic systems, we use 6 interaction blocks, a learning rate of 0.005 and a batch size of 1. We decrease the initial learning rate by a decay factor of 0.8 whenever the validation loss in the forces has not seen an improvement for 50 epochs. We continuously save the model with the best validation loss in the forces and use the model with the overall best validation loss for evaluation on the test set and MD simulations. For validation and test error evaluation, we use an exponential moving average of the training weights with weight 0.99. Training is stopped if either of the following conditions is met: a) a maximum training time of of 7 days is reached; b) a maximum number 1,000,000 epochs is reached; c) the learning rate drops below 10^{-6} ; d) the validation loss does not improve for 1,000 epochs. We note that competitive results can typically be obtained within a matter of hours or often even minutes and most of the remaining training time is spent on only small improvements in the errors. We found the use of small batch sizes to be an important hyperparameter. We also found it important to choose the radial cutoff distance r_c appropriately for a given system. In addition, we observed the number of layers to not have a strong effect as long as they were set within a reasonable range. We use different numbers of l and feature dimensions for different systems and similarly also vary the cutoff radius for different systems. A full outline of the choices for l, feature size, cutoff radius as well as the weights for energies and forces in the loss function can be found in VII. All models were trained with both even and odd features. The weights were initialized according to a standard normal distribution (for details, see the e3nn software implementation [31]). The invariant radial networks act on a trainable Bessel basis of size 8 and were implemented with 3 hidden layers of 64 neurons with SiLU nonlinearities between them. The even scalars of the final interaction block are passed to the output block, which first reduces the feature dimension to 16 even scalars through a self-interaction layer. Finally, through another selfinteraction layer, the feature dimension is reduced to a single scalar output value associated with each atom which is then summed over to give the total potential energy. Forces are obtained as the negative gradient of this predicted total potential energy, computed via

automatic differentiation. All models were optimized with Adam with the AMSGrad variant in the PyTorch implementation [60–62] with $\beta_1=0.9,\ \beta_2=0.999,$ and $\epsilon=10^{-8}$ without weight decay. The average number of neighbors used for the $\frac{1}{\sqrt{N}}$ normalization of the convolution was computed over the full training set. For all molecular results, the average number of neighbors was computed once on the N=1000 case for revised MD-17 and used for all other experiments. For the water sample efficiency and the LiPS experiments it was computed once on the N=1000 and N=2500 cases, respectively and then used for all other experiments for that system. All input files for training of NequIP models will be shared upon publication.

DATA AVAILABILITY

An open-source software implementation of NequIP is available at https://github.com/mir-group/nequip. All data sets will be made available upon publication.

- [1] Richards, W. D. *et al.* Design and synthesis of the superionic conductor na 10 snp 2 s 12. *Nature communications* **7**, 1–8 (2016).
- [2] Boero, M., Parrinello, M. & Terakura, K. First principles molecular dynamics study of ziegler- natta heterogeneous catalysis. *Journal of the American Chemical Society* 120, 2746–2752 (1998).
- [3] Lindorff-Larsen, K., Piana, S., Dror, R. O. & Shaw, D. E. How fast-folding proteins fold. Science 334, 517–520 (2011).
- [4] Behler, J. & Parrinello, M. Generalized neuralnetwork representation of high-dimensional potentialenergy surfaces. *Physical review letters* 98, 146401 (2007).
- [5] Bartók, A. P., Payne, M. C., Kondor, R. & Csányi, G. Gaussian approximation potentials: The accuracy of quantum mechanics, without the electrons. *Physical* review letters 104, 136403 (2010).
- [6] Shapeev, A. V. Moment tensor potentials: A class of systematically improvable interatomic potentials. *Multiscale Modeling & Simulation* 14, 1153–1173 (2016).
- [7] Thompson, A. P., Swiler, L. P., Trott, C. R., Foiles, S. M. & Tucker, G. J. Spectral neighbor analysis method for automated generation of quantum-accurate interatomic potentials. *Journal of Computational Physics* 285, 316–330 (2015).
- [8] Vandermause, J. et al. On-the-fly active learning of interpretable bayesian force fields for atomistic rare events. npj Computational Materials 6, 1–11 (2020).
- [9] Schütt, K. et al. Schnet: A continuous-filter convolutional neural network for modeling quantum interactions. In Advances in neural information processing systems, 991–1001 (2017).
- [10] Unke, O. T. & Meuwly, M. Physnet: A neural network for predicting energies, forces, dipole moments, and partial

- charges. Journal of chemical theory and computation 15, 3678–3693 (2019).
- [11] Klicpera, J., Groß, J. & Günnemann, S. Directional message passing for molecular graphs. arXiv preprint arXiv:2003.03123 (2020).
- [12] Mailoa, J. P. et al. A fast neural network approach for direct covariant forces prediction in complex multielement extended systems. *Nature machine intelligence* 1, 471–479 (2019).
- [13] Park, C. W. et al. Accurate and scalable multielement graph neural network force field and molecular dynamics with direct force architecture. arXiv preprint arXiv:2007.14444 (2020).
- [14] Artrith, N. & Kolpak, A. M. Understanding the composition and activity of electrocatalytic nanoalloys in aqueous solvents: A combination of dft and accurate neural network potentials. *Nano letters* 14, 2670–2676 (2014).
- [15] Zhang, L., Han, J., Wang, H., Car, R. & Weinan, E. Deep potential molecular dynamics: a scalable model with the accuracy of quantum mechanics. *Physical review letters* 120, 143001 (2018).
- [16] Smith, J. S., Isayev, O. & Roitberg, A. E. Ani-1: an extensible neural network potential with dft accuracy at force field computational cost. *Chemical science* 8, 3192– 3203 (2017).
- [17] Gilmer, J., Schoenholz, S. S., Riley, P. F., Vinyals, O. & Dahl, G. E. Neural message passing for quantum chemistry. arXiv preprint arXiv:1704.01212 (2017).
- [18] Anderson, B., Hy, T. S. & Kondor, R. Cormorant: Covariant molecular neural networks. In Advances in Neural Information Processing Systems, 14537–14546 (2019).
- [19] Townshend, R. J., Townshend, B., Eismann, S. & Dror, R. O. Geometric prediction: Moving beyond scalars. arXiv preprint arXiv:2006.14163 (2020).
- [20] Thomas, N. et al. Tensor field networks: Rotationand translation-equivariant neural networks for 3d point clouds. arXiv preprint arXiv:1802.08219 (2018).
- [21] Batzner, S. et al. Se(3)-equivariant graph neural networks for data-efficient and accurate interatomic potentials. arXiv preprint arXiv:2101.03164v1 (2021).
- [22] Schütt, K. T., Unke, O. T. & Gastegger, M. Equivariant message passing for the prediction of tensorial properties and molecular spectra. arXiv preprint arXiv:2102.03150 (2021).
- [23] Haghighatlari, M. et al. Newtonnet: A newtonian message passing network for deep learning of interatomic potentials and forces. arXiv preprint arXiv:2108.02913 (2021).
- [24] Klicpera, J., Becker, F. & Günnemann, S. Gemnet: Universal directional graph neural networks for molecules. arXiv preprint arXiv:2106.08903 (2021).
- [25] Unke, O. T. et al. Spookynet: Learning force fields with electronic degrees of freedom and nonlocal effects. Nature Communications 12, 7273 (2021). URL https://doi. org/10.1038/s41467-021-27504-0.
- [26] Qiao, Z. et al. Unite: Unitary n-body tensor equivariant network with applications to quantum chemistry. arXiv preprint arXiv:2105.14655 (2021).
- [27] Grisafi, A., Wilkins, D. M., Willatt, M. J. & Ceriotti, M. Atomic-scale representation and statistical learning of tensorial properties. In *Machine Learning in Chemistry: Data-Driven Algorithms, Learning Systems*,

Data Set	Tensor rank l	# Features	r_c	λ_E	λ_F
MD-17	3	64	4.0	1	1,000
revMD-17	$\{0, 1, 2, 3\}$	64	4.0	1	1,000
CCSD/CCSD(T)	3	64	4.0	1	1,000
Water+Ices, DeepMD	2	32	6.0	see IV	see IV
Formate on Cu	2	32	5.0	1	2,704
$\mathrm{Li_4P_2O_7}$	2	32	5.0.	1	43,264
LiPS	2	32	5.0	1	6,889
Water, Cheng et al.	$\{0, 1, 2, 3\}$	32	4.5	1	36,864

TABLE VII: Tensor rank l, feature size, radial cutoff in units of [Å], as well as energy and force weights used in the joint loss function. All models were trained with even and odd features, i.e. a tensor rank of l = 1 and 32 features corresponds to 32x00 + 32x00 + 32x10 + 32x10. The force weightings for formate on Cu, LiPO, LiPS, and the water system for sample efficiency tests stem from N_{atoms}^2 .

- and Predictions, 1-21 (ACS Publications, 2019).
- [28] Weiler, M., Geiger, M., Welling, M., Boomsma, W. & Cohen, T. S. 3d steerable cnns: Learning rotationally equivariant features in volumetric data. In Advances in Neural Information Processing Systems, 10381–10392 (2018).
- [29] Kondor, R. N-body networks: a covariant hierarchical neural network architecture for learning atomic potentials. arXiv preprint arXiv:1803.01588 (2018).
- [30] Kondor, R., Lin, Z. & Trivedi, S. Clebsch-gordan nets: a fully fourier space spherical convolutional neural network. In Advances in Neural Information Processing Systems, 10117–10126 (2018).
- [31] Geiger, M. et al. e3nn/e3nn: 2021-05-04 (2021). URL https://doi.org/10.5281/zenodo.4735637.
- [32] Hendrycks, D. & Gimpel, K. Gaussian error linear units (gelus). arXiv preprint arXiv:1606.08415 (2016).
- [33] Larsen, A. H. et al. The atomic simulation environment—a python library for working with atoms. Journal of Physics: Condensed Matter 29, 273002 (2017). URL https://doi.org/10.1088%2F1361-648x% 2Faa680e.
- [34] He, K., Zhang, X., Ren, S. & Sun, J. Deep residual learning for image recognition. In Proceedings of the IEEE conference on computer vision and pattern recognition, 770–778 (2016).
- [35] Chmiela, S. et al. Machine learning of accurate energyconserving molecular force fields. Science advances 3, e1603015 (2017).
- [36] Schütt, K. T., Arbabzadah, F., Chmiela, S., Müller, K. R. & Tkatchenko, A. Quantum-chemical insights from deep tensor neural networks. *Nature Communications* 8, 13890 (2017). URL https://doi.org/10.1038/ ncomms13890.
- [37] Chmiela, S., Sauceda, H. E., Müller, K.-R. & Tkatchenko, A. Towards exact molecular dynamics simulations with machine-learned force fields. *Nature Communications* 9, 3887 (2018).
- [38] Ko, H.-Y. et al. Isotope effects in liquid water via deep potential molecular dynamics. Molecular Physics 117, 3269–3281 (2019).
- [39] Christensen, A. S. & von Lilienfeld, O. A. On the role of gradients for machine learning of molecular energies and forces. *Machine Learning: Science and Technology* 1, 045018 (2020).

- [40] Devereux, C. et al. Extending the applicability of the ani deep learning molecular potential to sulfur and halogens. Journal of Chemical Theory and Computation 16, 4192– 4202 (2020).
- [41] Christensen, A. S., Bratholm, L. A., Faber, F. A. & Anatole von Lilienfeld, O. Fchl revisited: Faster and more accurate quantum machine learning. *The Journal* of Chemical Physics 152, 044107 (2020).
- [42] Drautz, R. Atomic cluster expansion for accurate and transferable interatomic potentials. *Physical Review B* 99, 014104 (2019).
- [43] Kovács, D. P. et al. Linear atomic cluster expansion force fields for organic molecules: beyond rmse. Journal of Chemical Theory and Computation (2021).
- [44] Zhang, L. et al. End-to-end symmetry preserving interatomic potential energy model for finite and extended systems. Advances in Neural Information Processing Systems 31 (2018).
- [45] Sim, W. S., Gardner, P. & King, D. A. Multiple bonding configurations of adsorbed formate on ag111. The Journal of Physical Chemistry 100, 12509–12516 (1996), 00000.
- [46] Wang, G., Morikawa, Y., Matsumoto, T. & Nakamura, J. Why is formate synthesis insensitive to copper surface structures? The Journal of Physical Chemistry B 110, 9–11 (2006). 00050.
- [47] Yu, X., Bates, J. B., Jellison, G. E. & Hart, F. X. A stable thin-film lithium electrolyte: Lithium phosphorus oxynitride. *Journal of The Electrochemical Society* 144, 524-532 (1997). URL https://doi.org/10.1149/1. 1837443.
- [48] Westover, A. S. et al. Plasma synthesis of spherical crystalline and amorphous electrolyte nanopowders for solid-state batteries. ACS Applied Materials & Interfaces 12, 11570-11578 (2020). URL https://doi.org/10. 1021/acsami.9b20812.
- [49] Li, W., Ando, Y., Minamitani, E. & Watanabe, S. Study of li atom diffusion in amorphous li3po4 with neural network potential. *The Journal of chemical physics* 147, 214106 (2017).
- [50] Cheng, B., Engel, E. A., Behler, J., Dellago, C. & Ceriotti, M. Ab initio thermodynamics of liquid and solid water. *Proceedings of the National Academy of Sciences* 116, 1110–1115 (2019).
- [51] Hestness, J. et al. Deep learning scaling is predictable, empirically. arXiv preprint arXiv:1712.00409 (2017).

- [52] Paszke, A. et al. Pytorch: An imperative style, highperformance deep learning library. In Advances in neural information processing systems, 8026–8037 (2019).
- [53] Fey, M. & Lenssen, J. E. Fast graph representation learning with pytorch geometric. arXiv preprint arXiv:1903.02428 (2019).
- [54] Hutter, J., Iannuzzi, M., Schiffmann, F. & VandeVondele, J. cp2k: atomistic simulations of condensed matter systems. WIREs Computational Molecular Science 4, 15–25 (2014). 00000.
- [55] Kresse, G. & Hafner, J. Ab initiomolecular dynamics for liquid metals. *Physical Review B* 47, 558-561 (1993). URL https://doi.org/10.1103/physrevb.47.558.
- [56] Kresse, G. & Furthmüller, J. Efficiency of ab-initio total energy calculations for metals and semiconductors using a plane-wave basis set. *Computational Materials Science* 6, 15–50 (1996). URL https://doi.org/10. 1016/0927-0256(96)00008-0.
- [57] Kresse, G. & Furthmüller, J. Efficient iterative schemes forab initiototal-energy calculations using a plane-wave basis set. *Physical Review B* 54, 11169–11186 (1996). URL https://doi.org/10.1103/physrevb.54.11169.
- [58] Perdew, J. P., Burke, K. & Ernzerhof, M. Generalized gradient approximation made simple. *Physical Review Letters* 77, 3865-3868 (1996). URL https://doi.org/ 10.1103/physrevlett.77.3865.
- [59] Kresse, G. & Joubert, D. From ultrasoft pseudopotentials to the projector augmented-wave method. *Physical Review B* 59, 1758–1775 (1999). URL https://doi.org/10.1103/physrevb.59.1758.
- [60] Kingma, D. P. & Ba, J. Adam: A method for stochastic optimization. arXiv preprint arXiv:1412.6980 (2014).
- [61] Loshchilov, I. & Hutter, F. Decoupled weight decay regularization. arXiv preprint arXiv:1711.05101 (2017).
- [62] Reddi, S. J., Kale, S. & Kumar, S. On the convergence of adam and beyond. arXiv preprint arXiv:1904.09237 (2019).

ACKNOWLEDGEMENTS

We thank Jonathan Vandermause, Cheol Woo Park, David Clark, Kostiantyn Lapchevskyi, Joshua Rackers, and Benjamin Kurt Miller for helpful discussions.

Work at Harvard was supported by Bosch Research and the Integrated Mesoscale Architectures for Sustainable Catalysis (IMASC), an Energy Frontier Research Center funded by the US Department of Energy (DOE), Office of Science, Office of Basic Energy Sciences under Award No. DE-SC0012573 and by Award No. DE-SC0022199. N.M. and B.K. are supported by a Multidisciplinary University Research Initiative, sponsored by the Office of Naval Research, under Grant N00014-20-1-2418.

Work at Bosch Research was partially supported by ARPA-E Award No. DE-AR0000775 and used resources of the Oak Ridge Leadership Computing Facility at Oak Ridge National Laboratory, which is supported by the Office of Science of the Department of Energy under Contract DE-AC05-00OR22725.

T.E.S. was supported by the Laboratory Directed Research and Development Program of Lawrence Berkeley National Laboratory and the Center for Advanced Mathematics for Energy Research Applications, both under U.S. Department of Energy Contract No. DE-AC02-05CH11231.

A.M is supported by U.S. Department of Energy, Office of Science, Office of Advanced Scientific Computing Research, Computational Science Graduate Fellowship under Award Number(s) DE-SC0021110.

The authors acknowledge computing resources provided by the Harvard University FAS Division of Science Research Computing Group and by the Texas Advanced Computing Center (TACC) at The University of Texas at Austin under allocations DMR20009 and DMR20013.

AUTHOR CONTRIBUTIONS

S.B. initiated the project, conceived the NequIP model, implemented the software and conducted all software experiments under the guidance of B.K. A.M. contributed to the development of the model and the software implementation. L.S. created the data set and helped with MD simulations of formate/Cu, and contributed to the development of the model and its software implementation. M.G. contributed to the development of the model and the software implementation. J.P.M. contributed to analyzing the LiPS conductor results and implemented the thermostat for MD simulations together with S.B. M.K. generated the AIMD data set of Li₄P₂O₇, wrote software for the analysis of MD results and contributed to the benchmarking on this system. N.M. wrote software for the estimation of diffusion coefficients and contributed to the interpretation of results. T.E.S. contributed to the conception of the model, guidance of computational experiments and software implementation. supervised the project from conception to design of experiments, implementation, theory, as well as analysis of data. All authors contributed to writing the manuscript.

COMPETING INTERESTS

The authors declare no competing interests.

APPENDIX A: LONG MOLECULAR DYNAMICS SIMULATION OF $LI_4P_2O_7$

Figure 9 shows the Radial Distribution Function obtained from a MD simulation of simulation length 500ps compared to the AIMD simulation of 50ps. For both simulations, there first 10ps were not used in the computation of the RDF.

APPENDIX B: LEARNING CURVES

Figure 10 shows energy errors as a function of training set size on the data set from [50]. Figure 11 shows force

errors as a function of training set size on the apsirin molecule in the MD-17 data set, together with weight- and feature-controlled version of the l=0 network.

APPENDIX C: REVISED MD-17 DATA SET

Figures 12 and 13 show histograms of the energy and force labels on aspirin in the revised MD-17 data set, respectively.

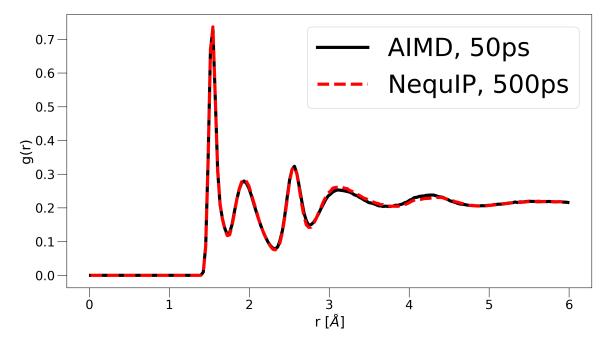


FIG. 9: Comparison of the Radial Distribution of a simulation of $\text{Li}_4\text{P}_2\text{O}_7$ of length 500 ps driven by NequIP in comparison to a 50 ps simulation driven by AIMD.

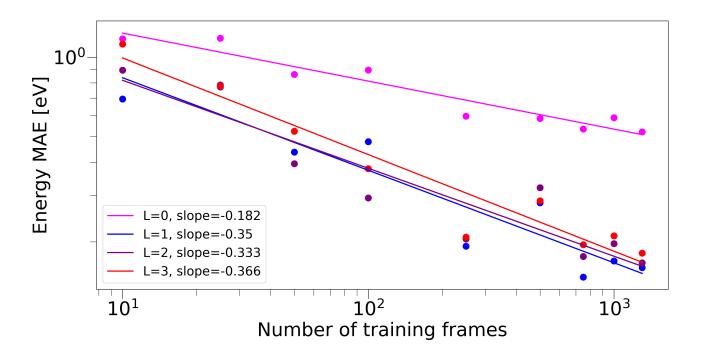


FIG. 10: Log-log plot of the predictive error on the water data set from [50] using NequIP with $l \in \{0, 1, 2, 3\}$ as a function of training set size, measured via the energy MAE.

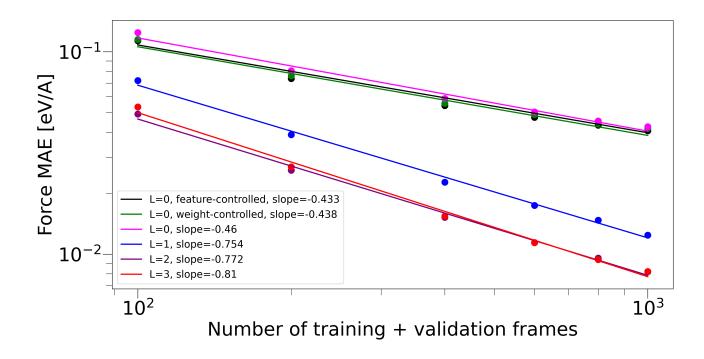


FIG. 11: Log-log plot of the predictive error on the aspirin molecule in MD-17 using NequIP with $l \in \{0, 1, 2, 3\}$ as a function of data set size, measured via the force MAE. The plots also shows the weight- and feature-controlled version of NequIP.

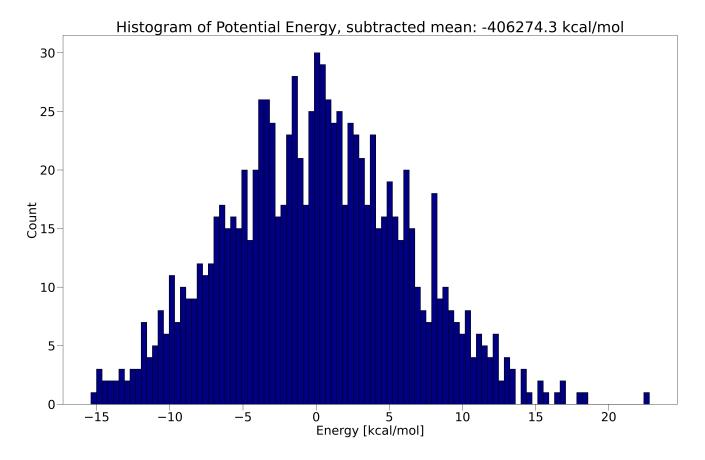


FIG. 12: Histogram of potential energies of all structures used for training and validation for the aspirin molecule in the revised MD-17 data set. The mean energy was subtracted before plotting.

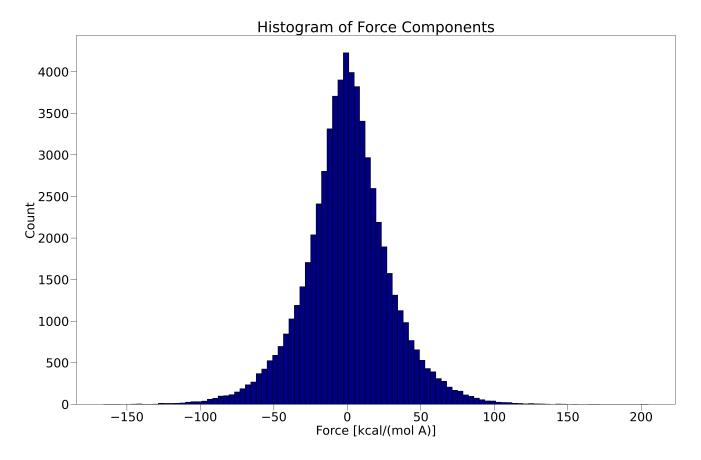


FIG. 13: Histogram of force components of all structures used for training and validation for the aspirin molecule in the revised MD-17 data set.