## Possible bump structure of cosmic ray electrons unveiled by AMS-02 data and its common origin along with the nuclei and positron

# Pei-pei Zhang,<sup>*a,b*</sup> Bing-qiang Qiao,<sup>*b*,1</sup> Wei Liu,<sup>*b*</sup> Shu-wang Cui,<sup>*a*,1</sup> Qiang Yuan<sup>*c,d*</sup> and Yi-qing Guo<sup>*b,e*</sup>

<sup>a</sup>Hebei Normal University, Shijiazhuang 050024 , Hebei, China

<sup>b</sup>Key Laboratory of Particle Astrophysics, Institute of High Energy Physics, Chinese Academy of Sciences, Beijing 100049, China

<sup>c</sup>Key Laboratory of Dark Matter and Space Astronomy, Purple Mountain Observatory, Chinese Academy of Sciences, Nanjing 210008, China

<sup>d</sup>School of Astronomy and Space Science, University of Science and Technology of China, Hefei 230026, China

<sup>e</sup>University of Chinese Academy of Sciences, Beijing 100049, China

E-mail: qiaobq@ihep.ac.cn, cuisw@hebtu.edu.cn

**Abstract.** The local pulsar and its progenitor, SNR, can together accelerate the positron, electron and nuclei to very high energy. The famous excesses of positron(nuclei) above 20(200) GeV possibly come from such kind of local source. This hints that the primary electron should also hold "excess" above 200 GeV, synchronously accelerated along with the nuclei. The recent precise measurement of sharp dropoff at 284 GeV of positron by AMS-02 experiment takes chance to study this expected electron excess. In this work, the spatially-dependent propagation with a local source is used to reproduce the spectrum of positron, electron and proton. When considering the dropoff at 284 GeV of positron, a sharp bump structure for primary electron above 284 GeV is required to fit the total spectrum of positron and electron. Then we systematically study the common origin of the excesses of positron, electron and nuclei from Geminga pulsar and SNR. Those excesses can be reproduced under this unified single-source model. Lastly, we hope that the fine bump structure can be observed to support our model by AMS-02 experiment in future.

<sup>&</sup>lt;sup>1</sup>Corresponding author.

### Contents

1	Introduction	1
<b>2</b>	Model Description	2
	2.1 Spatially-dependent propagation	2
	2.2 Supernova remnants	3
	2.3 Local source: Geminga	4
3	Results	5
<b>4</b>	Conclusion	9

#### Introduction 1

In recent decades, great progress has been made in development of advanced space-borne and ground-based experiments. With those new generation of experiments, comic rays (CRs) measurements are stepping into an era of high precision and revealing a series of new phenomena. A fine structure of spectral hardening above 200 GV for nuclei were observed by ATIC-2, CREAM and PAMELA experiments [1-5]. AMS-02 experiment confirmed this discovery with full accuracy [6, 7]. Just recently, more interesting was that the break-off at 14 TeV for proton was clearly observed by CREAM, NUCLEON and DAMPE experiment [4, 8–10]. Several kinds of models have been proposed to explain the origin of spectral hardening, which include the local source [11-14], the combined effects from different group sources and the spatiallydependent propagation [15-19]. Considering the break-off at 14 TeV in spectrum, it seems that the local single source model becomes natural and accessible. But where is the dominant source? Further clues of observation is necessary to support this view of point.

The anisotropy of CRs is an optimal choice to fulfill this role. Thanks to new generation of ground-based experiments, the measurements of anisotropy has made great progress from hundred of GeV to several PeV [20-24]. It is clear that the phase of anisotropy below 100 TeV roughly directs to galactic anticenter, which is totally paradoxical with the traditional propagation model (TPM). However, above 100 TeV, the phase directs to galactic center and is consistent with the expection of TPM. Correspondingly, the amplitude has experienced similar transition at the critical energy of 100 TeV. In addition, the most importance is that there exists a common transition energy scale between the structures of the energy spectra and the anisotropy. The local source possibly plays very important role to resolve the conjunct problems of spectra and anisotropy. Furthermore, the direction of anisotropy can roughly outline the position of such local source. In our recent work, we propose a local source under the spatially-dependent propagation (SDP) to reproduce the co-evolution of the spectra and anisotropy. In this model, the optimal candidate of local source is SNR at Geminga's birth place [13, 25]. If this standpoint is right, one question is that whether the electron has similar excess above 200 GeV, synchronally accelerated along with the nuclei. In addition, can the Geminga pulsar dominantly contribute the positron spectrum?

The famous spectral excess of positron above 20 GeV was discovered by PAMELA experiment [26, 27]. Then the AMS-02 experiment confirmed this remarkable result with unprecedented precision [28]. Just recently, a sharp dropoff at 284 GeV was observed by AMS-02 experiment with above  $4\sigma$  confidence level [28]. However, the dropoff around 1 TeV in the total spectrum of positron and electron was first reported by HESS collaboration [29–31] and validated by MAGIC [32], VERITAS [33] experiments. DAMPE experiment performed the first direct measurement to this feature and announced that the breakoff was at ~0.9 TeV [34]. At this erengy range, CALET experiment also gave the corresponding messurement [35]. It means that the total spectrum shows a single power-law from ~40 GeV to ~0.9 TeV without significant features [34, 36]. Considering the lower energy cutoff at 284 GeV, this deficit of positron spectrum above 284 GeV should be supplied by the primary electron, which indicates that an extra bump structure is required for the primary one above ~284 GeV. It's worth noting that similar origins are predicted in [37–41]. A number of alternatives have been proposed, which can be either astrophysical, such as local pulsars and the hadronic interactions inside SNRs, or even more exotic dark matter self-annihilation or decay [12, 42–54]. Among those models, the local pulsar source [51, 55–57], such as Geminga pulsar, is favourite candidate [58, 59], though there leaves some debates [60].

Based on above discussion, a sharp bump structure possibly exist in the spectrum of primary electron. Geminga SNR and pulsar are the optical candidate to supply those anomalous features in spectra and anisotropy. Therefore, in this work we firstly deduce the possible bump structure based on the different break-off of positron and electron. Then a common origin from Geminga pulsar and SNR was proposed to explain the positron excess and the spectral hardening of proton/electron starting from 20 and 200 GeV respectively. The paper is organized as follows. Sec.2 describes the SPD model and Geminga source briefly, Sec.3 presents the calculated results and Sec.4 gives the conclusion.

#### 2 Model Description

#### 2.1 Spatially-dependent propagation

The SDP of CRs has received a lot of attention in recent years. It was first introduced as a Two Halo model (THM) [61] to explain the spectral hardening of both proton and helium above 200 GeV [5]. Afterwards, it is further applied to secondary and heavier components [15, 18, 62–65], diffuse gamma-ray distribution [17] and large-scale anisotropy [13, 25]. For a comprehensive introduction, one can refer to [15] and [18].

In the SDP model, the whole diffusive halo is divided into two parts. The Galactic disk and its surrounding area are called the inner halo (IH) region, in which the diffusion coefficient is spatially-dependent and relevant to the radial distribution of background CR sources. The extensive diffusive region outside the IH is named as the outer halo (OH) region, where the diffusion is regarded as only rigidity dependent. The spatially-dependent diffusion coefficient  $D_{xx}$  is thus parameterized as:

$$D_{xx}(r, z, \mathcal{R}) = D_0 F(r, z) \beta^{\eta} \left(\frac{\mathcal{R}}{\mathcal{R}'_0}\right)^{\delta(r, z)} , \qquad (2.1)$$

For the parameterization of F(r, z) and  $\delta(r, z)$ , one can refer to [64]. The size of IH is represented by its half thickness  $\xi z_h$ , whereas the OH region's is  $(1 - \xi)z_h$ .

In this work, we adopt the common diffusion-reacceleration (DR) model, with the diffusive-reacceleration coefficient  $D_{pp}$  coupled to  $D_{xx}$  by  $D_{pp}D_{xx} = \frac{4p^2v_A^2}{3\delta(4-\delta^2)(4-\delta)}$ , in which  $v_A$  is the so-called Alfvén velocity [66]. The numerical package DRAGON is used to

solve the SDP equation to obtain the distribution of comic ray electrons (CREs). During the propagation, the energetic CREs still suffer from the energy loss from synchrotron radiation and inverse Compton scattering [67, 68]. A full-relativistic treatment of the inverse-Compton losses [69] has been implemented in the DRAGON package [70]. Less than tens of GeV, the CR fluxes are impacted by the solar modulation. The well-known force-field approximation [71, 72] is applied to describe such an effect, with a modulation potential  $\phi$  adjusted to fit the low energy data.

#### 2.2 Supernova remnants

The SNRs are regarded as the most likely sites for the acceleration of CRs by default, in which the charge particles are accelerated to a power-law distribution through the diffusive shock acceleration. The distribution of SNRs are approximated as an axisymmetric, which is usually parameterized as

$$f(r,z) = \left(\frac{r}{r_{\odot}}\right)^{\alpha} \exp\left[-\frac{\beta(r-r_{\odot})}{r_{\odot}}\right] \exp\left(-\frac{|z|}{z_s}\right) , \qquad (2.2)$$

where  $r_{\odot} \equiv 8.5$  kpc represents the solar distance to the Galactic center. The parameters  $\alpha$  and  $\beta$  are taken as 1.09 and 3.87 respectively in this work [73]. Perpendicular to the Galactic plane, the density of CR sources descends exponentially, with a mean value  $z_s = 100$  pc. The axisymmetric approximation is plausible as the diffusion length of CR nuclei is usually much longer than the characteristic spacing between the neighbouring spiral arms. However, subject to the energy loss from synchrotron radiation and inverse Compton scattering, the transport distance of the energetic electrons is much shorter so that the above approximation may no longer hold. Thus the inclusion of a more realistic description of the source distribution is expected to have striking impact on the observed spectrum of high-energy electrons.

As is well-known, our Milky Way is a spiral galaxy. In this work, the spiral distribution of SNRs follows the model established by [74]. The Galaxy consists of four major arms, with the locus of the *i*-th arm centroid expressed as a logarithmic curve:  $\theta(r) = k^i \ln(r/r_0^i) + \theta_0^i$ , where *r* is the distance to the Galactic center. For the values of  $k^i$ ,  $r_0^i$  and  $\theta_0^i$  for each arm, one can refer to [64]. Along each spiral arm, there is a spread in the normal direction which follows a Gaussian distribution, i.e.

$$f_i = \frac{1}{\sqrt{2\pi\sigma_i}} \exp\left[-\frac{(r-r_i)^2}{2\sigma_i^2}\right] , \quad i \in [1, 2, 3, 4] , \qquad (2.3)$$

where  $r_i$  is the inverse function of the *i*-th spiral arm's locus and  $\sigma_i$  is equal to  $0.07r_i$ . The number density of SNRs at different radii still conforms with the radial distribution in the axisymmetric case, i.e. Eq (2.2). The injection spectra of nuclei and electron are assumed to

have a broken power-law, i.e.

$$\mathcal{Q}(\mathcal{R}) = \mathcal{Q}_0 \begin{cases} \left(\frac{\mathcal{R}_{\rm br1}}{\mathcal{R}_0}\right)^{\nu_2} \left(\frac{\mathcal{R}}{\mathcal{R}_{\rm br1}}\right)^{\nu_1}, \, \mathcal{R} \leqslant \mathcal{R}_{\rm br1} \\ \left(\frac{\mathcal{R}}{\mathcal{R}_0}\right)^{\nu_2}, \, \mathcal{R}_{\rm br1} < \mathcal{R} \leqslant \mathcal{R}_{\rm br2} \\ \left(\frac{\mathcal{R}_{\rm br2}}{\mathcal{R}_0}\right)^{\nu_2} \left(\frac{\mathcal{R}}{\mathcal{R}_{\rm br2}}\right)^{\nu_3}, \, \mathcal{R} > \mathcal{R}_{\rm br2} \end{cases}$$
(2.4)

where  $Q_0$ ,  $\nu_{1/2/3}$ ,  $R_0$  and  $R_{br1/2}$  are the normalization, power index, reference rigidity and broken rigidity respectively.

#### 2.3 Local source: Geminga

The Geminga SNR locates at its birth place with the distance and age of r = 330 pc and  $t_{\rm inj} = 3.3 \times 10^5$  yrs [75]. Moreover, the observed direction is roughly consistent with the large scale anisotropy of CRs below 100 TeV. However some authors think that the large anisotroy was caused by the local magnetic field and has no relation to the direction of astrophysical sources [76–78]. The current Geminga pulsar is located at 250 pc to solar system [79]. In this work, we assume that Geminga pulsar accounts for the positron excess above ~ 20 GeV and Geminga SNR is responsible for the excesses of the electron and nuclei above 200 GeV.

The propagation of positrons, electrons and nuclei from Geminga SNR and pulsar is described by the time-dependent propagation equation, i.e.

$$\frac{\partial \varphi}{\partial t} - D_{xx} \Delta \varphi + \frac{\partial}{\partial E} (\dot{E}\varphi) = Q(E, t)\delta(\boldsymbol{r} - \boldsymbol{r}') . \qquad (2.5)$$

For the nuclei, the energy loss can be safely neglected, i.e.  $\dot{E} = 0$ . But the energy loss of the electrons and positrons is significant and has to be taken into account during their propagation. Here their energy loss rate  $\dot{E}$  is approximated as  $\dot{E} = -bE^2$  in the Thomson limit[80]. They are injected into the interstellar space as a power-law spectrum plus a high energy cutoff, i.e.

$$Q(\mathcal{R},t) = Q_0(t) \left(\frac{\mathcal{R}}{1 \text{ GV}}\right)^{-\gamma} \exp\left[-\frac{\mathcal{R}}{\mathcal{R}_c}\right] , \qquad (2.6)$$

with  $\mathcal{R}_{c}$  the cutoff rigidity. Compared with the Geminga SNR, whose injection is burst-like, a continuous injection process of electron-positron pairs is considered for the Geminga pulsar. Therefore the time-dependent injection rate  $Q_{0}(t)$  at 1 GV is written as

$$Q_{0}(t) = \begin{cases} q_{0}^{SNR} \delta(t + t_{\text{inj}}^{SNR}) , \text{ for SNR }, \\ \frac{q_{0}^{psr}}{[1 + (t + t_{\text{inj}}^{psr})/\tau_{0}]^{2}} , \text{ for pulsar }, \end{cases}$$
(2.7)

where  $t_{inj}^{SNR/psr}$  and  $\tau_0$  are the initial injection time and characteristic duration [81, 82]. The injected energy spectral index for SNR and pulsar, which are listed in Table 1, are different.

The solution of Green function  $G(\mathbf{r}, t, E)$  of the time-dependent propagation equation can be found in [83]. The propagated spectrum from Geminga SNR and pulsar is thus a convolution of Green function with time-dependent injection rate  $Q(\mathcal{R}, t)$  [81, 84], i.e.

$$\varphi(\boldsymbol{r}, \mathcal{R}, t) = \int_{t_{inj}}^{t} G(\boldsymbol{r} - \boldsymbol{r}', t - t', \mathcal{R}) Q(\mathcal{R}, t') dt'.$$
(2.8)

#### 3 Results

The propagation parameters used in this work refer to [64], which well fit the recent observations of proton, helium and B/C ratio. The diffusion coefficient parameters are  $\mathcal{D}_0 = 9.65 \times 10^{28} \text{ cm}^2 \cdot \text{s}^{-1}$  at  $\mathcal{R}'_0 = 4 \text{ GV}$ ,  $\delta_0 = 0.65$ ,  $N_m = 0.24$  and  $\xi = 0.12$ . The thickness of the propagation halo is  $z_h = 5$  kpc, and the Alfvén velocity is  $v_A = 6 \text{ km} \cdot \text{s}^{-1}$ . The corresponding injected spectra of proton and helium are applied to calculate the yields of secondary electrons and positrons during the transport, with the production cross section taken from the Fluka package [85]. The Geminga pulsar is assumed to be r = 0.25 kpc away from the solar system and  $t_{\text{inj}}^{psr} = 2 \times 10^5$  years old. At low energies the behavior of continuous injection from Geminga pulsar is similar to burstlike injection. However, at higher energies it is qualitatively different and the break-off due to the absortion is disppeared [80].

Fig. 1 illustrates the calculated spectra of positrons (top), electrons (middle) and total spectrum of positron and electron (bottom). For both electrons and positrons, the measurements by the AMS-02 experiment are taken. As for total spectrum of positron and electron, the latest observation of HESS is also included as blue data points. The blue and yellow solid lines are the primary electrons from SNRs and secondary electrons/positrons generated during the propagation respectively. The green solid lines are the electrons/positrons generated by the Geminga pulsar.

First of all, we attempt to account for the positron excess, which is shown in the left panel of Fig. 1. As can be seen that due to the SDP, the propagated background positron and electron spectra flatten above tens of GeV, compared with the conventional propagation model. This is similar to the spectral hardening of cosmic-ray nuclei during SDP. But unlike the CR nuclei, the energy loss of electrons shifts that excess to the lower energy, i.e. about tens of GeV. This is consistent with the hardening of electrons uncovered by the recent experiments. Meanwhile due to the FLUKA generation cross section as well as the SDP + spiral scenario, the background secondary positron flux also enhances overall greatly so that the positron spectrum above 10 GeV could be well accounted for. These features have been entensively discussed in the previous work [64].

The calculations show that to describe the positron break at ~ 284 GeV, as shown in the top left panel of Fig. 1, the cutoff rigidity  $R_c$  in the injection spectrum of the Geminga pulsar is 800 GV. However we notice that when adopting this value, both electron and total spectrum of positron and electron are inadequate to explain above ~ 200 GeV. This is particularly evident in the total spectrum of positron and electron when we allow for the HESS data above 1 TeV. The calculated total spectrum of positron and electron is far less than the measurements between ~ 200 GeV and 2 TeV.

We further change the cutoff rigidity  $R_c$  to fit the total spectrum of positron and electron and study its influence of the TeV break on the positron spectrum, as demonstrated in the right panel of Fig. 1. In this case,  $\mathcal{R}_c$  is 2300 GV in order to fit the total spectrum of positron and electron. But the positron flux continue rising above 200 GeV until ~ 600 GeV then drop

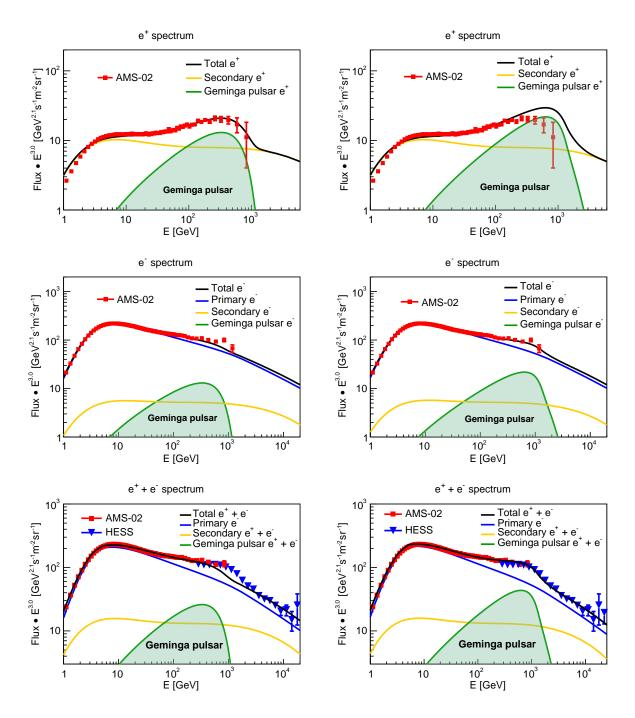


Figure 1: Calculated spectra of positrons(top), electrons(middle) and total spectrum of positron and electron(bottom). The red and blue data points are measured by AMS-02 and HESS experiments. In the left panel,  $\mathcal{R}_c$  of the injection spectrum of Geminga pulsar is 800 GV, while in the right panel,  $\mathcal{R}_c$  is 2300 GV. All of the propagated and injection parameters are listed in Table

off. Its flux significantly exceeds the lastest AMS-02 measurements above  $\sim 300$  GeV. This excess results from the higher energy cutoff of the positrons. Therefore it is obvious that if

the drop-off of positron flux measured by the AMS-02 experiment is correct, inevitably there are extra electrons.

It should be emphasized that this excess also holds for other measurements, e.g. DAMPE. Compared with AMS-02, the DAMPE experiment could observe CREs beyond TeV energies, from tens of GeV to 5 TeV, well covering the energy range of our concern. But the measured total spectrum of positron and electron is overall higher than that of AMS-02 when the energies exceed 70 GeV. Moreover, it has no measurements of electrons and positrons because it is incapable of separating positrons from electrons. Nevertheless, for the background component, the electron flux far exceeds the positron flux, therefore the background flux could be approximated as the electron contribution. The parameters of electron flux fitting DAMPE experiment are listed in Table 1. Since the measured total spectrum of positron and electron by DAMPE is harder than AMS-02, the background electron flux is harder, with power index is 2.55 less than 1100 GeV and 3.0 above that energy. It can be found that to explain the whole energy range of DAMPE experiment, the high energy cutoff of Geminga pulsar have to be 2300, i.e. model B, as shown in the right panel of Fig. 2. If the cutoff rigidity of model A are adopted, the similar absence also appears at around TeV energies, see the left panel of Fig. 2.

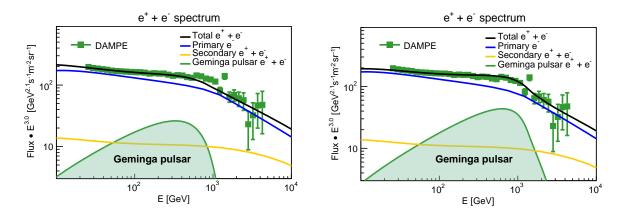


Figure 2: The same calculation for DAMPE.

The feature of excess in the total spectrum of positron and electron are further studied. After subtracting the theoretical model from the experimental data points, an additional bump of electrons appears, which is shown as circles in Fig. 3. The red circles are the residuals of AMS-02 minus model, whereas the blue circles are the residuals of HESS minus model. We can see both residual are consistent. The residual electrons for DAMPE measurement are shown in the right panel of Fig. 3. The blue solid lines shows the propagated electrons from Geminga SNR. As can be seen that both bumps of HESS and DAMPE are consistent and they can be well described by a time dependent propagation of local electrons. Above TeV energies, the spectrum falls off rapidly. However, the Klein Nishina effect of the inverse Compton scattering may also have some effect on regulating the electron spectrum [86–88]. The injected parameters used to fit HESS are also hold for DAMPE, which are listed in Table 1.

To make this work complete, the spectrum of proton is also calculated following the work [13, 25], as shown in Fig. 4. It is clear that the model calculation is consistent with the measurements. Here the shade one is from Geminga SNR, accelerated along with the

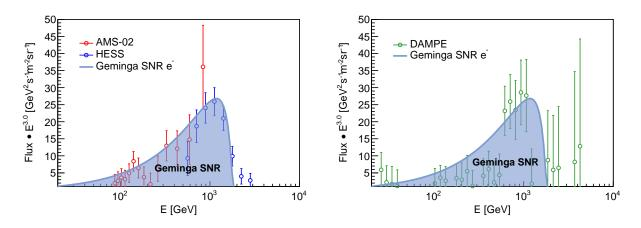


Figure 3: Calculation of electrons from a Geminga SNR to explain the electron excess above  $\sim 200$  GeV.

electron. The Geminga SNR injection spectrum is parameterized as a cutoff power-law form, with a power-law index of 2.1 and a cutoff rigidity of 14 TV. The normalization is determined through fitting proton spectrum, which results in a total energy of  $\sim 3.5 \times 10^{50}$  erg for protons. If 10% of kinetic energy is assumed to convert to accelerate CRs, the total energy of Geminga supernova explosion is estimated to  $\sim 3.5 \times 10^{51}$  erg.

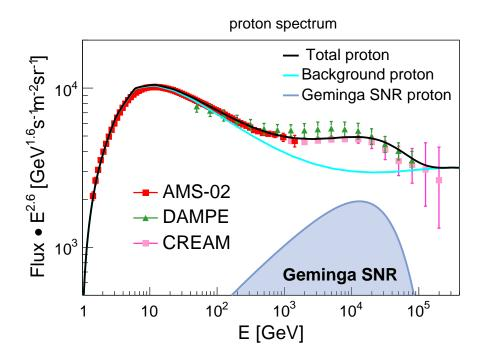


Figure 4: Calculated proton spectrum.

background	$Q_0 \; [\mathrm{m}^{-2} \mathrm{sr}^{-1} \mathrm{s}^{-1} \mathrm{GeV}^{-1}]^{\dagger}$	$\nu_1$	$\mathcal{R}_{\mathrm{br1}}$ [GV]	$\nu_2$	$\mathcal{R}_{\mathrm{br2}}$ [GV]	$\nu_3$
$e^-$ for HESS fitting	$1.23 \times 10^{-4}$	1.14	5	2.69	1500	2.8
$e^-$ for DAMPE fitting	$1.35 \times 10^{-4}$			2.55	1100	3.0
proton	$4.22 \times 10^{-2}$	1.9	5.5	2.39	$10^{6}$	3.0
Geminga pulsar	$r_{psr}$ [kpc]	$t_{\rm inj}^{psr}$ [yrs]	$q_0^{psr} \; [{\rm GeV^{-1}s^{-1}}]$	$\gamma_{psr}$	$\tau_0$ [yrs]	$\mathcal{R}_{c}^{e_{\pm}}$ [GV]
А	0.25	$2 \times 10^5$	$9.85\times10^{49}$	2.25	$10^{4}$	800
В	0.25	$2 \times 10^5$	$1.15\times10^{50}$	2.25	$5  imes 10^4$	2300
Geminga SNR	$r_{SNR}$ [kpc]	$t_{\rm inj}^{SNR}$ [yrs]	$q_0^{SNR} \; [{\rm GeV^{-1}}]$	$\gamma_{SNR}$	$\mathcal{R}_{c}$ [GV]	
electron	0.33	$3.3  imes 10^5$	$5 \times 10^{49}$	2.1	$1.4 \times 10^4$	
proton	0.33	$3.3 \times 10^5$	$2.2\times10^{52}$	2.1	$1.4 \times 10^4$	

<sup>†</sup>The normalization is set at reference rigidity  $\mathcal{R}_0 = 100$  GV.

Table 1: The injected parameters of spectra for positron, electron and proton.

#### 4 Conclusion

The precise measurements of CRs enable us to better reveal their origins. Recently, AMS-02 collaboration have upgraded their measurements of CR electrons and positrons. Compared with the previous observations, a new positron break-off above  $\sim 284$  GeV has been found. This is different from the electron spectrum, whose power-law spectrum extends to the higher energy and has a break at about TeV energies. In this work, we study the high energy cutoff of electron and positron spectra based on the SDP model. A conventional SNR background plus local pulsar model is applied. We find there is a tension in the high energy cutoff between the positron and total spectrum of positron and electron, which requires the cutoff rigidity of Geminga pulsar is 2300 GV, to well fit positron dropoff, the high energy cutoff of the Geminga pulsar is just 800 GV. Therefore if the observed cutoff of positron flux is correct, there are extra electrons from  $\sim 200$  GeV to 2 TeV which are not accounted for. This excess of electrons has not be been claimed as far as we know.

After subtracting the calculated electron and positron fluxes from the measured total spectrum of positron and electron, the excessive electrons has a bump-like structure. And we show this excess is common whatever AMS-02, HESS or DAMPE measurements. This feature indicates an origin of local sources. One of probable source is Geminga SNR. This source has been used to account for both spectral hardening of CR nuclei and large-scale anisotropy. Meanwhile the Geminga pulsar is widely believed to be source of the positron excess. We find that the extra component could be decently explained by the Geminga SNR. Therefore the observational features of Galactic cosmic rays could be accounted for in our unified picture with SNR background plus a local source, even this excess of electons. At present, the measurements of positrons above 200 GeV are still inaccurate, with quite large errors. We expect the coming precise measurements could testify our speculation.

#### Acknowledgments

This work is supported by the National Key R&D Program of China grant No. 2018YFA0404203, the National Natural Science Foundation of China (Nos. 11635011, 11875264, U1831129, 11722328, 11851305, U1738205, U2031110).

#### References

- A. D. Panov, Jr. Adams, J. H., H. S. Ahn, et al. Elemental energy spectra of cosmic rays from the data of the ATIC-2 experiment. *Bulletin of the Russian Academy of Sciences, Physics*, 71(4):494–497, April 2007.
- [2] A. D. Panov, J. H. Adams, H. S. Ahn, et al. Energy spectra of abundant nuclei of primary cosmic rays from the data of ATIC-2 experiment: Final results. *Bulletin of the Russian Academy of Sciences, Physics*, 73:564–567, June 2009.
- [3] H. S. Ahn, P. Allison, M. G. Bagliesi, et al. Discrepant Hardening Observed in Cosmic-ray Elemental Spectra. ApJ, 714:L89–L93, May 2010.
- [4] Y. S. Yoon, T. Anderson, A. Barrau, et al. Proton and Helium Spectra from the CREAM-III Flight. ApJ, 839:5, April 2017.
- [5] O. Adriani, G. C. Barbarino, G. A. Bazilevskaya, et al. PAMELA Measurements of Cosmic-Ray Proton and Helium Spectra. *Science*, 332:69–, April 2011.
- [6] M. Aguilar, D. Aisa, B. Alpat, et al. Precision Measurement of the Proton Flux in Primary Cosmic Rays from Rigidity 1 GV to 1.8 TV with the Alpha Magnetic Spectrometer on the International Space Station. *Physical Review Letters*, 114(17):171103, May 2015.
- [7] M. Aguilar, D. Aisa, B. Alpat, et al. Precision Measurement of the Helium Flux in Primary Cosmic Rays of Rigidities 1.9 GV to 3 TV with the Alpha Magnetic Spectrometer on the International Space Station. *Physical Review Letters*, 115(21):211101, November 2015.
- [8] E. Atkin, V. Bulatov, V. Dorokhov, et al. First results of the cosmic ray NUCLEON experiment. J. Cosmology Astropart. Phys., 7:020, July 2017.
- [9] E. Atkin, V. Bulatov, V. Dorokhov, et al. New Universal Cosmic-Ray Knee near a Magnetic Rigidity of 10 TV with the NUCLEON Space Observatory. Soviet Journal of Experimental and Theoretical Physics Letters, 108(1):5–12, July 2018.
- [10] Q. An, R. Asfandiyarov, P. Azzarello, et al. Measurement of the cosmic ray proton spectrum from 40 GeV to 100 TeV with the DAMPE satellite. *Science Advances*, 5(9):eaax3793, September 2019.
- [11] L. G. Sveshnikova, O. N. Strelnikova, and V. S. Ptuskin. Spectrum and anisotropy of cosmic rays at TeV-PeV-energies and contribution of nearby sources. *Astroparticle Physics*, 50:33–46, December 2013.
- [12] W. Liu, X.-J. Bi, S.-J. Lin, B.-B. Wang, and P.-F. Yin. Excesses of cosmic ray spectra from a single nearby source. Phys. Rev. D, 96(2):023006, July 2017.
- [13] Wei Liu, Yi-Qing Guo, and Qiang Yuan. Indication of nearby source signatures of cosmic rays from energy spectra and anisotropies. J. Cosmology Astropart. Phys., 2019(10):010, October 2019.
- [14] A. E. Vladimirov, G. Jóhannesson, I. V. Moskalenko, and T. A. Porter. Testing the Origin of High-energy Cosmic Rays. ApJ, 752:68, June 2012.
- [15] Y.-Q. Guo, Z. Tian, and C. Jin. Spatial-dependent Propagation of Cosmic Rays Results in the Spectrum of Proton, Ratios of P/P, and B/C, and Anisotropy of Nuclei. ApJ, 819:54, March 2016.

- [16] C. Jin, Y.-Q. Guo, and H.-B. Hu. Spatial dependent diffusion of cosmic rays and the excess of primary electrons derived from high precision measurements by AMS-02. *Chinese Physics C*, 40(1):015101, January 2016.
- [17] Y.-Q. Guo and Q. Yuan. Understanding the spectral hardenings and radial distribution of Galactic cosmic rays and Fermi diffuse  $\gamma$  rays with spatially-dependent propagation. Phys. Rev. D, 97(6):063008, March 2018.
- [18] Wei Liu, Yu-hua Yao, and Yi-Qing Guo. Revisiting the Spatially Dependent Propagation Model with the Latest Observations of Cosmic-Ray Nuclei. ApJ, 869(2):176, December 2018.
- [19] Mikhail A. Malkov and Igor V. Moskalenko. The TeV Cosmic Ray Bump: a Message from Epsilon Indi or Epsilon Eridani Star? *arXiv e-prints*, page arXiv:2010.02826, October 2020.
- [20] M. Amenomori, S. Ayabe, X. J. Bi, et al. Anisotropy and Corotation of Galactic Cosmic Rays. Science, 314(5798):439–443, October 2006.
- [21] M. Amenomori, X. J. Bi, D. Chen, et al. Northern Sky Galactic Cosmic Ray Anisotropy between 10 and 1000 TeV with the Tibet Air Shower Array. ApJ, 836(2):153, February 2017.
- [22] M. G. Aartsen, K. Abraham, M. Ackermann, et al. Anisotropy in Cosmic-Ray Arrival Directions in the Southern Hemisphere Based on Six Years of Data from the IceCube Detector. ApJ, 826(2):220, August 2016.
- [23] M. G. Aartsen, R. Abbasi, Y. Abdou, et al. Observation of Cosmic-Ray Anisotropy with the IceTop Air Shower Array. ApJ, 765:55, March 2013.
- [24] B. Bartoli, P. Bernardini, X. J. Bi, et al. ARGO-YBJ Observation of the Large-scale Cosmic Ray Anisotropy During the Solar Minimum between Cycles 23 and 24. ApJ, 809(1):90, August 2015.
- [25] Bing-Qiang Qiao, Wei Liu, Yi-Qing Guo, and Qiang Yuan. Anisotropies of different mass compositions of cosmic rays. J. Cosmology Astropart. Phys., 2019(12):007, December 2019.
- [26] O. Adriani, G. C. Barbarino, G. A. Bazilevskaya, et al. An anomalous positron abundance in cosmic rays with energies 1.5-100GeV. Nature, 458:607–609, April 2009.
- [27] L. Accardo, M. Aguilar, D. Aisa, et al. High Statistics Measurement of the Positron Fraction in Primary Cosmic Rays of 0.5-500 GeV with the Alpha Magnetic Spectrometer on the International Space Station. *Physical Review Letters*, 113(12):121101, September 2014.
- [28] M. Aguilar, L. Ali Cavasonza, G. Ambrosi, et al. Towards Understanding the Origin of Cosmic-Ray Positrons. Phys. Rev. Lett., 122(4):041102, February 2019.
- [29] F. Aharonian, A. G. Akhperjanian, U. Barres de Almeida, et al. Energy Spectrum of Cosmic-Ray Electrons at TeV Energies. *Physical Review Letters*, 101(26):261104, December 2008.
- [30] F. Aharonian, A. G. Akhperjanian, G. Anton, et al. Probing the ATIC peak in the cosmic-ray electron spectrum with H.E.S.S. A&A, 508:561–564, December 2009.
- [31] D. for the HESS collaboration Kerszberg. The cosmic-ray electron spectrum measured with H.E.S.S. 2017.
- [32] D. Borla Tridon. Measurement of the cosmic electron spectrum with the MAGIC telescopes. International Cosmic Ray Conference, 6:47, 2011.
- [33] D. Staszak, A. U. Abeysekara, S. Archambault, et al. Science Highlights from VERITAS. ArXiv e-prints, October 2015.
- [34] DAMPE Collaboration, G. Ambrosi, Q. An, et al. Direct detection of a break in the teraelectronvolt cosmic-ray spectrum of electrons and positrons. Nature, 552:63–66, December 2017.

- [35] O. Adriani, Y. Akaike, K. Asano, et al. Extended Measurement of the Cosmic-Ray Electron and Positron Spectrum from 11 GeV to 4.8 TeV with the Calorimetric Electron Telescope on the International Space Station. Phys. Rev. Lett., 120(26):261102, Jun 2018.
- [36] M. Aguilar, L. Ali Cavasonza, B. Alpat, et al. Towards Understanding the Origin of Cosmic-Ray Electrons. Phys. Rev. Lett., 122(10):101101, March 2019.
- [37] Q. Yuan and X.-J. Bi. Reconcile the AMS-02 positron fraction and Fermi-LAT/HESS total e spectra by the primary electron spectrum hardening. *Physics Letters B*, 727:1–7, November 2013.
- [38] C. Evoli, D. Gaggero, D. Grasso, and L. Maccione. Common Solution to the Cosmic Ray Anisotropy and Gradient Problems. *Physical Review Letters*, 108(21):211102, May 2012.
- [39] Ilias Cholis and Dan Hooper. Dark matter and pulsar origins of the rising cosmic ray positron fraction in light of new data from the AMS. Phys. Rev. D, 88(2):023013, July 2013.
- [40] X. Li, Z.-Q. Shen, B.-Q. Lu, et al. 'Excess' of primary cosmic ray electrons. *Physics Letters B*, 749:267–271, October 2015.
- [41] Ottavio Fornieri, Daniele Gaggero, Daniel Guberman, Loann Brahimi, and Alexandre Marcowith. Changes in cosmic-ray transport properties connect the high-energy features in the electron and proton data. arXiv e-prints, page arXiv:2007.15321, July 2020.
- [42] H. Yüksel, M. D. Kistler, and T. Stanev. TeV Gamma Rays from Geminga and the Origin of the GeV Positron Excess. *Physical Review Letters*, 103(5):051101, July 2009.
- [43] G. Vannoni, S. Gabici, and F. A. Aharonian. Diffusive shock acceleration in radiation-dominated environments. A&A, 497:17–26, April 2009.
- [44] Y. Fujita, K. Kohri, R. Yamazaki, and K. Ioka. Is the PAMELA anomaly caused by supernova explosions near the Earth? Phys. Rev. D, 80(6):063003, September 2009.
- [45] L. Bergström, J. Edsjö, and G. Zaharijas. Dark Matter Interpretation of Recent Electron and Positron Data. *Physical Review Letters*, 103(3):031103, July 2009.
- [46] P.-F. Yin, Q. Yuan, J. Liu, et al. PAMELA data and leptonically decaying dark matter. Phys. Rev. D, 79(2):023512, January 2009.
- [47] X.-G. He. Dark Matter Annihilation Explanation for e Excesses in Cosmic Ray. Modern Physics Letters A, 24:2139–2160, 2009.
- [48] Hong-Bo Hu, Qiang Yuan, Bo Wang, et al. On the e<sup>+</sup>e<sup>-</sup> Excesses and the Knee of the Cosmic Ray Spectra—Hints of Cosmic Ray Acceleration in Young Supernova Remnants. ApJ, 700(2):L170–L173, August 2009.
- [49] B. Wang, Q. Yuan, C. Fan, et al. A study on the sharp knee and fine structures of cosmic ray spectra. Science China Physics, Mechanics, and Astronomy, 53:842–847, May 2010.
- [50] Y.-Z. Fan, B. Zhang, and J. Chang. Electron/positron Excesses in the Cosmic Ray Spectrum and Possible Interpretations. *International Journal of Modern Physics D*, 19:2011–2058, November 2010.
- [51] P. D. Serpico. Astrophysical models for the origin of the positron "excess". Astroparticle Physics, 39:2–11, December 2012.
- [52] M. Cirelli. Indirect searches for dark matter. Pramana, 79:1021–1043, November 2012.
- [53] X.-J. Bi, P.-F. Yin, and Q. Yuan. Status of dark matter detection. Frontiers of Physics, 8:794–827, December 2013.
- [54] K. Kohri, K. Ioka, Y. Fujita, and R. Yamazaki. Can we explain AMS-02 antiproton and positron excesses simultaneously by nearby supernovae without pulsars or dark matter? *Progress of Theoretical and Experimental Physics*, 2016(2):021E01, February 2016.

- [55] P. Mertsch. Cosmic ray electrons and positrons from discrete stochastic sources. J. Cosmology Astropart. Phys., 2:31, February 2011.
- [56] G. Bernard, T. Delahaye, P. Salati, and R. Taillet. Variance of the Galactic nuclei cosmic ray flux. A&A, 544:A92, August 2012.
- [57] M. Di Mauro, F. Donato, N. Fornengo, R. Lineros, and A. Vittino. Interpretation of AMS-02 electrons and positrons data. J. Cosmology Astropart. Phys., 4:6, April 2014.
- [58] K. Fang, X.-J. Bi, P.-F. Yin, and Q. Yuan. Two-zone Diffusion of Electrons and Positrons from Geminga Explains the Positron Anomaly. ApJ, 863:30, August 2018.
- [59] X. Tang and T. Piran. Positron flux and γ-ray emission from Geminga pulsar and pulsar wind nebula. MNRAS, 484:3491–3501, April 2019.
- [60] A. U. Abeysekara, A. Albert, R. Alfaro, et al. Extended gamma-ray sources around pulsars constrain the origin of the positron flux at Earth. *Science*, 358(6365):911–914, November 2017.
- [61] N. Tomassetti. Origin of the Cosmic-Ray Spectral Hardening. ApJ, 752:L13, June 2012.
- [62] N. Tomassetti. Cosmic-ray protons, nuclei, electrons, and antiparticles under a two-halo scenario of diffusive propagation. Phys. Rev. D, 92(8):081301, October 2015.
- [63] J. Feng, N. Tomassetti, and A. Oliva. Bayesian analysis of spatial-dependent cosmic-ray propagation: Astrophysical background of antiprotons and positrons. Phys. Rev. D, 94(12):123007, December 2016.
- [64] Zhen Tian, Wei Liu, Bo Yang, et al. Electron and positron spectra in three-dimensional spatial-dependent propagation model. *Chinese Physics C*, 44(8):085102, August 2020.
- [65] Qiang Yuan, Bing-Qiang Qiao, Yi-Qing Guo, Yi-Zhong Fan, and Xiao-Jun Bi. Nearby source interpretation of differences among light and medium composition spectra in cosmic rays. arXiv e-prints, page arXiv:2007.01768, July 2020.
- [66] E. S. Seo and V. S. Ptuskin. Stochastic reacceleration of cosmic rays in the interstellar medium. ApJ, 431:705–714, August 1994.
- [67] A. W. Strong and I. V. Moskalenko. Propagation of Cosmic-Ray Nucleons in the Galaxy. ApJ, 509:212–228, December 1998.
- [68] I. V. Moskalenko and A. W. Strong. Production and Propagation of Cosmic-Ray Positrons and Electrons. ApJ, 493(2):694–707, Jan 1998.
- [69] T. Delahaye, J. Lavalle, R. Lineros, F. Donato, and N. Fornengo. Galactic electrons and positrons at the Earth: new estimate of the primary and secondary fluxes. A&A, 524:A51, December 2010.
- [70] C. Evoli, D. Gaggero, A. Vittino, et al. Cosmic-ray propagation with DRAGON2: I. numerical solver and astrophysical ingredients. J. Cosmology Astropart. Phys., 2:015, February 2017.
- [71] L. J. Gleeson and W. I. Axford. Solar Modulation of Galactic Cosmic Rays. ApJ, 154:1011, December 1968.
- [72] J. S. Perko. Solar modulation of galactic antiprotons. A&A, 184:119–121, October 1987.
- [73] D. A. Green. Constraints on the distribution of supernova remnants with Galactocentric radius. MNRAS, 454:1517–1524, December 2015.
- [74] C.-A. Faucher-Giguère and V. M. Kaspi. Birth and Evolution of Isolated Radio Pulsars. ApJ, 643:332–355, May 2006.
- [75] Verne V. Smith, Katia Cunha, and Bertrand Plez. Is Geminga a runaway member of the Orion association ? A&A, 281:L41–L44, January 1994.
- [76] Markus Ahlers. Deciphering the Dipole Anisotropy of Galactic Cosmic Rays. Phys. Rev. Lett., 117(15):151103, October 2016.

- [77] M. Kachelrieß. Anisotropic diffusion and the cosmic ray anisotropy. In Journal of Physics Conference Series, volume 1181 of Journal of Physics Conference Series, page 012039, February 2019.
- [78] Wei Liu, Su-jie Lin, Hong-bo Hu, Yi-qing Guo, and Ai-feng Li. Two Numerical Methods for the 3D Anisotropic Propagation of Galactic Cosmic Rays. ApJ, 892(1):6, March 2020.
- [79] Jacqueline Faherty, Frederick M. Walter, and Jay Anderson. The trigonometric parallax of the neutron star Geminga. Ap&SS, 308(1-4):225–230, April 2007.
- [80] A. M. Atoyan, F. A. Aharonian, and H. J. Völk. Electrons and positrons in the galactic cosmic rays. Phys. Rev. D, 52:3265–3275, September 1995.
- [81] Norita Kawanaka, Kunihito Ioka, and Mihoko M. Nojiri. Is Cosmic Ray Electron Excess from Pulsars Spiky or Smooth?: Continuous and Multiple Electron/Positron Injections. ApJ, 710(2):958–963, February 2010.
- [82] Peng-Fei Yin, Zhao-Huan Yu, Qiang Yuan, and Xiao-Jun Bi. Pulsar interpretation for the AMS-02 result. Phys. Rev. D, 88(2):023001, July 2013.
- [83] T. Kobayashi, Y. Komori, K. Yoshida, and J. Nishimura. The Most Likely Sources of High-Energy Cosmic-Ray Electrons in Supernova Remnants. ApJ, 601:340–351, January 2004.
- [84] S. Kisaka and N. Kawanaka. TeV cosmic-ray electrons from millisecond pulsars. MNRAS, 421:3543–3549, April 2012.
- [85] M. N. Mazziotta, F. Cerutti, A. Ferrari, et al. Production of secondary particles and nuclei in cosmic rays collisions with the interstellar gas using the FLUKA code. Astroparticle Physics, 81:21–38, August 2016.
- [86] Łukasz Stawarz, Vahé Petrosian, and Roger D. Blandford. On the Energy Spectra of GeV/TeV Cosmic Ray Leptons. ApJ, 710(1):236–247, February 2010.
- [87] Carmelo Evoli, Pasquale Blasi, Elena Amato, and Roberto Aloisio. Signature of Energy Losses on the Cosmic Ray Electron Spectrum. Phys. Rev. Lett., 125(5):051101, July 2020.
- [88] Kun Fang, Xiao-Jun Bi, Su-Jie Lin, and Qiang Yuan. Klein-Nishina effect and the cosmic ray electron spectrum. *arXiv e-prints*, page arXiv:2007.15601, July 2020.