# CIZSL++: Creativity Inspired Generative Zero-Shot Learning

Mohamed Elhoseiny, Kai Yi, Mohamed Elfeki

**Abstract**—Zero-shot learning (ZSL) aims at understanding unseen categories with no training examples from class-level descriptions. To improve the discriminative power of ZSL, we model the visual learning process of unseen categories with inspiration from the psychology of human creativity for producing novel art. First, we propose CIZSL-v1 as a creativity inspired model for generative ZSL. We relate ZSL to human creativity by observing that ZSL is about recognizing the unseen, and creativity is about creating a likable unseen. We introduce a learning signal inspired by creativity literature that explores the unseen space with hallucinated class-descriptions and encourages careful deviation of their visual feature generations from seen classes while allowing knowledge transfer from seen to unseen classes. Second, CIZSL-v2 is proposed as an improved version of CIZSL-v1 for generative zero-shot learning. CIZSL-v2 consists of an investigation of additional inductive losses for unseen classes along with a semantic guided discriminator. Empirically, we show consistently that CIZSL losses can improve generative ZSL models on the challenging task of generalized ZSL from a noisy text on CUB and NABirds datasets. We also show the advantage of our approach to Attribute-based ZSL on AwA2, aPY, and SUN datasets. We also show that CIZSL-v2 has an improved performance compared to CIZSL-v1.

Index Terms—Zero-shot learning, creativity, unseen classes understanding, generative models, attributes, Vision and Language

#### **1** INTRODUCTION

W ITH hundreds of thousands of object categories in the real world and countless undiscovered species, it becomes unfeasible to maintain hundreds of examples per class to fuel the training needs of most existing recognition systems. Zipf's law, named after George Zipf (1902–1950), suggests that for the vast majority of the world-scale classes, only a few examples are available for training, validated earlier in language (e.g., [1], [2]) and later in vision (e.g., [3]). This problem becomes even more severe when we target recognition at the fine-grained level. For example, there exist tens of thousands of bird and flower species, but the largest available benchmarks have only a few hundred classes motivating a lot of research on classifying instances of unseen classes, known as Zero-Shot Learning (ZSL).

People have a great capability to identify unseen visual classes from text descriptions like "The crested auklet is subspecies of birds with dark-gray bodies tails and wings and orange-yellow bill. It is known for its forehead crests, made of black forward-curving feathers."; see Fig 1 (bottom). We may *imagine* the appearance of "crested auklet" in different ways yet all are correct and may collectively help us understand it better. This *imagination* notion been modeled in recent ZSL approaches (e.g., [5], [6], [7], [8], [9]) successfully adopting deep generative models to synthesize visual examples of an unseen object given its semantic description. After training, the model generates imaginary data for each unseen class transforming ZSL into a standard classification task with the generated data.

However, these generative ZSL methods do not guarantee the discrimination between seen and unseen classes since the generations are not motivated with a learning signal to deviate from seen classes. For example, "Parakeet Auklet" as a seen class in Fig 1 (left) has a visual text

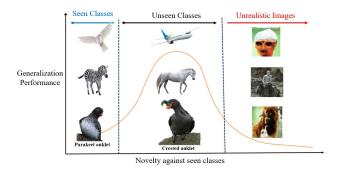


Fig. 1: Generalizing the learning of zero-shot models requires a deviation from seen classes to accommodate recognizing unseen classes. We carefully model a learning signal that inductively encourages deviation of unseen classes from seen classes, yet not pushed far that the generation falls in the negative hedonic unrealistic range on the right and loses knowledge transfer from seen classes. Interestingly, this curve is similar to the famous Wundt Curve in the Human Creativity literature (Martindale, 1990) [4].

description [10] that significantly overlaps with "Crested Auklet" description, yet one can identify "Crested Auklet"'s unique "'black forward-curving feathers" against "Parakeet Auklet" from the text. *The core of our work is to address the question of how to produce discriminative generations of unseen visual classes from text descriptions by explicitly learning to deviate from seen classes while allowing transfer to unseen classes*. Imagine conditional visual generations' space from class descriptions on an intensity map where light regions imply seen, and darker regions indicate unseen. These class descriptions are represented in a shared space between the unseen (dark) and the seen (light) classes, and hence the transfer is expected. This transfer signal is formulated in

Manuscript received date TBD.

existing methods by encouraging the generator to produce quality examples conditioned only on the descriptions of the seen classes (light regions only). In this inductive zeroshot learning, class descriptions of unseen classes are not available during training. They hence can not be used as a learning signal to encourage discrimination across unseen and seen classes explicitly. *Explicitly modeling an inductive and discriminative learning signal from the dark unseen space is at the heart of our work.* 

We propose to extend generative zero-shot learning with a discriminative learning signal inspired by the psychology of human creativity. Colin Marindale [4] proposes a psychological theory to explain the perception of human creativity. The definition relates the likability of an art piece to novelty by "the principle of least effort". The aesthetic appeal of artwork first increases when it deviates from existing work till some point, then decreases when the deviation goes too far. This means that it gets difficult to connect this art to what we are familiar with, hence deeming it hard to understand and appreciate. The Wundt Curve can visualize this principle. The X-axis represents novelty, and Y-axis represents likability like an inverted U-shape, similar to the curve in Fig 1. We relate the Wundt curve behavior in producing creative art to a desirable generalized ZSL model that has a better capability to distinguish the "crested auklet" unseen class from the "parakeet auklet" seen class given how similar they are as mentioned before; see Fig 1. A generative ZSL model that cannot deviate generations of unseen classes from instances of seen classes is expected to underperform in generalized zero-shot recognition due to confusion; see Fig 1(left). As the deviation capability increases, the performance is expected to get better but similarly would decrease when the deviation goes too far, producing unrealistic generation and reducing the needed knowledge transfer from seen classes; see Fig 1(middle and right). Our key question is how to properly formulate deviation from generating features similar to existing classes while balancing the desirable transfer learning signal.

**Contributions. 1)** We propose a zero-shot learning approach that explicitly models generating unseen classes by learning to deviate from seen classes carefully. We examine a parametrized entropy measure to facilitate learning how to deviate from seen classes. The psychology of human creativity inspires our approach; thus, we name it Creativity Inspired Zero-shot Learning (CIZSL), and we proposed two versions CIZSL-v1 and an improved version, CIZSL-v2.

**2)** CIZSL-v1 and CIZSL-v2 as creativity inspired models are unsupervised and orthogonal to any Generative ZSL approach. They can be integrated with any GZSL while neither adding extra parameters nor requiring any additional labels.

**3)** By means of extensive experiments on seven benchmarks encompassing Wikipedia-based and attribute-based descriptions, our proposed CIZSL-v1 and CIZSL-v2 can significantly improve the baseline performance.

The source code for CIZSL-v1 is available at https:// github.com/mhelhoseiny/CIZSL, and the source code for CIZSL-v2 is available at https://github.com/Vision-CAIR/ CIZSLv2.

# 2 RELATED WORK

**Early Zero-Shot Learning(ZSL) Approaches** A key idea to facilitate zero-shot learning is finding a common semantic representation that both seen and unseen classes can share. Attributes and text descriptions are shown to be effective shared semantic representations that allow transferring knowledge from seen to unseen classes. Lampert *et al.* [11] proposed a Direct Attribute Prediction (DAP) model that assumed independence of attributes and estimated the posterior of the test class by combining the attribute prediction probabilities. A parallelly developed, yet similar model was developed by Farhadi *et al.* [12].

Visual-Semantic Embedding ZSL. Relaxing the unrealistic independence assumption, Akata et al. [13] proposed an Attribute Label Embedding(ALE) approach that models zeroshot learning as a linear joint visual-semantic embedding. In principle, this model is similar to prior existing approaches that learn a mapping function from visual space to semantic space [14], [15]. This has been also investigated in the opposite direction [14], [15] as well as jointly learning a function for each space that map to a common space [16], [17], [18], [19], [20], [21], [22], [23], [24], [25], [26]. Besides, Shaoteng et al. [27] embedded the visual features into the hyperbolic space to better understand the hierarchical relationships among classes. Guo-Sen et al. [28] incorporated the regionbased relation reasoning part into ZSL to capture relationships between different local regions. Further, Wenjia et al. [29] proposed to learn discriminative global and local features by using class-level attributes.

Generative ZSL Approaches The notion of generating artificial examples has been recently proposed to model zeroshot learning reducing it to a conventional classification problem [5], [6], [7], [8]. Earlier approaches assumed a Gaussian distribution prior for visual space to every class, and the probability densities for unseen classes are modeled as a linear combination of seen class distributions [5]. Long et al. [6] instead proposed a one-to-one mapping approach where synthesized examples are restricted. Recently, Zhu et al. [8], Xian et al. [9], and Verma et al. [30] relaxed this assumption and built on top of generative adversarial networks (GANs) [31], [32] to generate examples from unseen class descriptions. Different from ACGAN [33], Zhu et al. added a visual pivot regularizer (VPG) that encourages generations of each class to be close to the average of its corresponding real features. Maunil et al. [34] investigated the relationship between seen classes and unseen classes to guide the generation of the generator.

Semantic Representations in ZSL (e.g., Attributes, Description). By definition, ZSL requires additional information (e.g., semantic description of unseen classes) to enable their recognition. A considerable progress has been made in studying attribute representation [11], [13], [14], [16], [17], [18], [19], [22], [35], [36]. Attributes are a collection of semantic characteristics that are filled to describe unseen classes uniquely. Another ZSL trend is to use online textual descriptions [17], [21], [37], [38], [39]. Textual descriptions can be easily extracted from online sources like Wikipedia with minimal overhead, avoiding the need to define hundreds of attributes and filling them for each class/image. Elhoseiny *et al.* [37] proposed an early approach for Wikipedia

based zero-shot learning that combines domain transfer and regression to predict visual classifiers from a TF-IDF textual representation [40]. Qiao *et al.* [38] proposed to suppress the noise in the Wikipedia articles by encouraging sparsity of the neural weights to the text terms. Recently, a partbased zero-shot learning model [21] was proposed with a capability to connect text terms to its relevant parts of objects without part-text annotations. More recently, Zhu *et al.* [8] showed that suppressing the non-visual information is possible by the predictive power of their model to synthesize visual features from the noisy Wikipedia text. Our work also focuses on the challenging task of recognizing objects based on Wikipedia articles and is also a generative model. Unlike existing, we explicitly model the careful deviation of unseen class generations from seen classes.

Visual Creativity. Computational Creativity studies building machines that generate original items with realistic and aesthetic characteristics [41], [42], [43]. Although GANs [31], [32], [44] is a powerful generative model, yet it is not explicitly trained to create novel content beyond the training data. For instance, a GAN model trained on artworks might generate the "Mona Lisa" again, but would not produce a novel content that it did not see. It is not different for some existing style transfer work [45], [46] since there is no incentive in these models to generate new content. More recent work adopts computational creativity literature to create novel art and fashion designs [47], [48]. Inspired by [4], Elgammal et.atl., [47] adapted GANs to generate unconditional creative content (paintings) by encouraging the model to deviate from existing painting styles. Fashion is a 2.5 trillion dollar industry and has an impact on our everyday life; this motivated [48] to develop a model that can, for example, create an unseen fashion shape "pants to extended arm sleeves". These models' key idea is to add novelty loss that encourages the model to explore image generation's creative space.

#### 3 BACKGROUND

GANs [31], [32] train the generator *G*, with parameters  $\theta_G$ , to produce samples that the Discriminator *D* believe they are real. On the other hand, the Discriminator *D*, with parameters  $\theta_D$ , is trained to classify samples from the real distribution  $p_{data}$  as real (1), and samples produced by the generator as fake (0); see Eq 2.

$$\min_{\theta_G} \mathcal{L}_G = \min_{\theta_G} \sum_{z_i \in \mathbb{R}^n} \log(1 - D(G(z_i)))$$
(1)

$$\min_{\theta_D} \mathcal{L}_D = \min_{\theta_D} \sum_{x_i \in \mathcal{D}, z_i \in \mathbb{R}^n} -\log D(x_i) - \log(1 - D(G(z_i))))$$
(2)

where  $z_i$  is a noise vector sampled from prior distribution  $p_z$  and x is a real sample from the data distribution  $p_{data}$ . In order to learn to deviate from seen painting styles or fashion shapes, [47], [48] proposed an additional head for the discriminator D that predicts the class of an image (painting style or shape class). During training, the Discriminator D is trained to predict the class of the real data through its additional head, apart from the original real/fake loss. The generator G is then trained to generate examples that are not only classified as real but more importantly are encouraged

to be hard to classify using the additional discriminator head. More concretely,

$$\mathcal{L}_G = \mathcal{L}_G \text{ real/fake} + \lambda \mathcal{L}_G \text{ creativity}$$
(3)

The common objective between [47] and [48] is to produce novel generations with high entropy distribution over existing classes but they are different in the loss function. In [47],  $\mathcal{L}_{G \text{ creativity}}$  is defined as the binary cross entropy (BCE) over each painting style produced by the discriminator additional head and the uniform distribution (i.e.,  $\frac{1}{K}$ , K is the number of classes). Hence, this loss is a summation of BCE losses over all the classes. In contrast, Sbai et al. [48] adopted the Multiclass Cross Entropy (MCE) between the distribution over existing classes and the uniform distribution. To our knowledge, creative generation has not been explored before conditioned on text and to also facilitate recognizing unseen classe, two key differences to our work. Relating computational creativity to zero-shot learning is one of the novel aspects in our work by encouraging the deviation of generative models from seen classes. However, proper design of the learning signal is critical to (1) hallucinate class text-descriptions whose visual generations can help the careful deviation, (2) allow discriminative generation while allowing transfer between seen and unseen classes to facilitate zero-shot learning.

## 4 CIZSL-v1

Problem Definition. We start by defining the zero-shot learning setting. We denote the semantic representations of unseen classes and seen classes as  $t_i^u = \phi(T_k^u) \in \mathcal{T}$ and  $t_i^s \in \mathcal{T}$  respectively, where  $\mathcal{T}$  is the semantic space (e.g., features  $\phi(\cdot)$  of a Wikipedia article  $T_k^u$ ). Let's denote the seen data as  $D^s = \{(x_i^s, y_i^s, t_i^s)\}_{i=1}^{N^s}$ , where  $N^s$  is the number of training(seen) image examples, where  $x_i^s \in \mathcal{X}$ denotes the visual features of the  $i^{th}$  image in the visual space  $\mathcal{X}$ ,  $y_i^s$  is the corresponding category label. We denote the number of unique seen class labels as  $K^s$ . We denote the set of seen and unseen class labels as S and U, where the aforementioned  $y_i^s \in S$ . Note that the seen and the unseen classes are disjointed, i.e.,  $S \cap U = \emptyset$ . For unseen classes, we are given their semantic representations, one per class,  $\{t_i^u\}_{i=1}^{K^u}$ , where  $K^u$  is the number of unseen classes. The zero-shot learning (ZSL) task is to predict the label  $y_u \in \mathcal{U}$ of an unseen class visual example  $x^u \in \mathcal{X}$ . In the more challenging Generalized ZSL (GZSL), the aim is to predict  $y \in \mathcal{U} \cup \mathcal{S}$  given x that may belong to seen or unseen classes. Approach Overview. Fig. 2 shows an overview of our Creativity Inspired Zero-Shot Learning model(CIZSL). Our method builds on top of GANs [31] while conditioning on semantic representation from raw Wikipedia text describing unseen classes. We denote the generator as  $G: \mathbb{R}^Z \times \mathbb{R}^T \xrightarrow{\theta_G}$  $\mathbb{R}^X$  and the discriminator as  $D: \mathbb{R}^X \xrightarrow{\theta_D} \{0, 1\} \times \mathbb{L}_{cls}$ , where  $\theta_G$  and  $\theta_D$  are parameters of the generator and the discriminator as respectively,  $\mathbb{L}_{cls}$  is the set of seen class labels (i.e.,  $S = \{1 \cdots K^s\}$ ). For the Generator G and as in [9], the text representation is then concatenated with a random vector  $z \in \mathbb{R}^Z$  sampled from Gaussian distribution  $\mathcal{N}(0,1)$ ; see Fig. 2. In the architecture of [8], the encoded text  $t_k$  is first fed to a fully connected layer to reduce the dimensionality and to suppress the noise before concatenation with z. In our

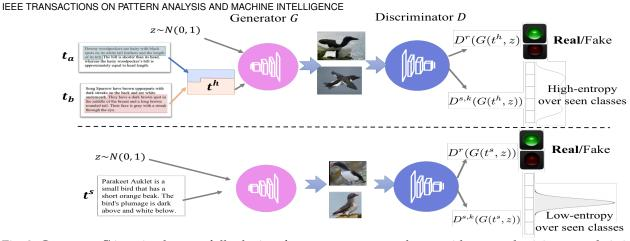


Fig. 2: Generator *G* is trained to carefully deviate from seen to unseen classes without synthesizing unrealstic images. Top part: *G* is provided with a hallucinated text  $t^h$  and trained to trick discriminator to believe it is real, yet it encourages to deviate learning from seen classes by maximizing entropy over seen classes given  $t^h$ . Bottom part: *G* is provided with text of a seen class  $t^s$  and is trained to trick discriminator to believe it is real velocity).

work, the discriminator D is trained not only to predict real for images from the training images and fake for generated ones but also to identify the input image category. We denote the real/fake probability produced by D for an input image as  $D^r(\cdot)$ , and the classification score of a seen class  $k \in S$  given the image as  $D^{s,k}(\cdot)$ . Hence, the features are generated from the encoded text description  $t_k$ , as follows  $\tilde{x}_k \leftarrow G(t_k, z)$ . The discriminator then has two heads. The first head is an FC layer for binary real/fake classification. The second head is a  $K^s$ -way classifier over the seen classes. Once our generator is trained, it is then used to hallucinate fake generations for unseen classes, where a conventional classifier could be trained as we detail later in Sec 4.3.

The generator G is the key imagination component that we aim to train to generalize to unseen classes guided by signals from the discriminator D. In Sec 4.1, we detail the definition of our Creativity Inspired Zero-shot Signal to augment and improve the learning capability of the generator G. In Sec 4.2, we show how our proposed loss can be easily integrated into adversarial generative training.

#### 4.1 Creativity Inspired Zero-Shot Loss (CIZSL)

We explicitly explore the unseen/creative space of the generator G with a hallucinated text  $(t^h \sim p_{text}^h)$ . We define  $p_{text}^h$ , as a probability distribution over hallucinated text description that is likely to be unseen and hard negatives to seen classes. To sample  $t^h \sim p_{text}^h$ , we first pick two seen text features at random  $t_a^s, t_b^s \in S$ . Then we sample  $t^h$  by interpolating between them as

$$t^{h} = \alpha t^{s}_{a} + (1 - \alpha) t^{s}_{b} \tag{4}$$

where  $\alpha$  is uniformally sampled between 0.2 and 0.8. We discard  $\alpha$  values close to 0 or 1 to avoid sampling a text feature very close to a seen one. We also tried different ways to sample  $\alpha$  which modifies  $p_{text}^h$  like fixed  $\alpha = 0.5$  or  $\alpha \sim \mathcal{N}(\mu = 0.5, \sigma = 0.5/3)$  but we found uniformally sampling from 0.2 to 0.8 is simple yet effective.

We define our *creativity inspired zero-shot loss*  $L_G^C$  based on  $G(t^h, z)$  as follows

$$L_G^C = -\mathbb{E}_{z \sim p_z, t^h \sim p_{text}^h} [D^r(G(t^h, z))]$$
  
+ $\lambda \mathbb{E}_{z \sim p_z, t^h \sim p_{text}^h} [L_e(\{D^{s,k}(G(t^h, z))\}_{k=1 \to K^s})]$ (5)

We encourage  $G(t^h, z)$  to be real (first term) yet hard to classify to any of the seen classes (second term) and hence achieve more discrimination against seen classes; see Fig. 2 (top). More concretely, the first term encourage the generations given  $t^h \sim p_{text}^h$  to trick the discriminator to believe it is real (i.e., maximize  $D^r(G(t^h, z))$ ). This loss encourages the generated examples to stay realistic while deviating from seen classes. In the second term, we quantify the classification difficulty by maximizing an entropy function  $L_e$  that we define later in this section. Minimizing  $L_G^C$  connects to the principle of least effort by Martindale et al. 1990, where exaggerated novelty would decrease the transferability from seen classes (see visualized in Fig. 1). Promoting the aforementioned high entropy distribution incents discriminative generation. However, it does not disable knowledge transfer from seen classes since the unseen generations are encouraged to be an entropic combination of seen classes. We did not model deviation from seen classes as an additional class with label  $K^{s} + 1$  that we always classify  $G(t^{h}, z)$  to, since this reduces the knowledge transfer from seen classes as we demonstrate in our results.

**Definition of**  $L_e$  :  $L_e$  is defined over the seen classes' probabilities, produced by the second discriminator head  ${D^{s,k}(\cdot)}_{k=1\to K^s}$  (i.e., the softmax output over the seen classes). We tried different entropy maximization losses. They are based on minimizing the divergence between the softmax distribution produced by the discriminator given the hallucinated text features and the uniform distribution. Concretely, the divergence, also known as relative entropy, is minimized between  $\{D^{s,k}(G(t^h,z))\}_{k=1\to K^s})$ and  $\{\frac{1}{K^s}\}_{k=1 \to K^s}$ ; see Eq 6. Note that similar losses have been studied in the context of the creative visual generation of art and fashion(e.g., [47], [48]). However, the focus there was mainly unconditional generation, and there was no need to hallucinate the input text  $t^h$  to the generator, which is necessary in our case; see Sec 3. In contrast, our work also relates two different modalities (i.e., Wikipedia text and

images).

$$L_{e}^{KL} = \sum_{k=1}^{K^{s}} \frac{1}{K^{s}} D^{s,k}(G(t^{h}, z))$$
$$L_{e}^{SM}(\gamma, \beta) = \frac{1}{\beta - 1} \left[ \sum_{k=1}^{K^{s}} (D^{s,k}(G(t^{h}, z)^{1 - \gamma} (\frac{1}{K^{s}})^{\gamma})^{\frac{1 - \beta}{1 - \gamma}} - 1 \right]_{(6)} (6)$$

Several divergence/entropy measures has been proposed in the information theory literature [49], [50], [51], [52], [53]. We adopted two divergence losses, the wellknown Kullback-Leibler(KL) divergence in  $L_e^{KL}$  and the two-parameter Sharma-Mittal(SM) [53] divergence in  $L_e^{SM}$ which is relatively less known; see Eq 6. It was shown in [52], that other divergence measures are special case of Sharma-Mittal(SM) divergence by setting its two parameters  $\gamma$  and  $\beta$ . It is equivalent to *Rényi* [49] when  $\beta \rightarrow 1$  (singleparameter), Tsallis divergence [50] when  $\gamma = \beta$  (singleparameter), Bhattacharyya divergence when  $\beta \rightarrow 0.5$  and  $\gamma \rightarrow 0.5$ , and *KL* divergence when  $\beta \rightarrow 1$  and  $\gamma \rightarrow 1$  (noparameter). So, when we implement SM loss, we can also minimize any of the aforementioned special-case measures; see details in Appendix A. Note that we also learn  $\gamma$  and  $\beta$ when we train our model with SM loss.

#### 4.2 Integrating CIZSL in Adversarial Training

The integration of our approach is simple that  $L_G^C$  defined in Eq 5 is just added to the generator loss; see Eq 7. Similar to existing methods, when the generator G is provided with text describing a seen class  $t^s$ , its is trained to trick the discriminator to believe it is real and to predict the corresponding class label (low-entropy for  $t^s$  versus higentropy for  $t^h$ ); see Fig 2(bottom). Note that the remaining terms, that we detail here for concreteness of our method, are simlar to existing generative ZSL approaches [8], [9]

**Generator Loss** The generator loss is an addition of four terms, defined as follows

$$L_{G} = L_{G}^{\circ} - \mathbb{E}_{z \sim p_{z}, (t^{s}, y^{s}) \sim p_{text}^{s}} [D'(G(t^{s}, z)) + \sum_{k=1}^{K^{s}} y_{k}^{s} log(D^{s,k}(G(t^{s}, z)))] + \frac{1}{K^{s}} \sum_{k=1}^{K^{s}} ||\mathbb{E}_{z \sim p_{z}}[G(t_{k}, z)] - \mathbb{E}_{x \sim p_{data}^{k}}[x]||^{2}$$

$$(7)$$

The first term is our creativity inspired zero-shot loss  $L_G^C$ , described in Sec 4.1. Note that seen class text descriptions  $\{t_k\}_{k=1\to K^s}$  are encouraged to predict a low entropy distribution since loss is minimized when the corresponding class is predicted with a high probability. Hence, the second term tricks the generator to classify visual generations from seen text  $t^s$  as real. The third term encourages the generator to be capable of generating visual features conditioned on a given seen text. The fourth term is an additional visual pivot regularizer that we adopted from [8], which encourages the centers of the generated (fake) examples for each class k (i.e., with  $G(t_k, z)$ ) to be close to the centers of real ones from sampled from  $p_{data}^k$  for the same class k. Similar to

existing methods, the loss for the discriminator is defined as:

$$L_{D} = \mathbb{E}_{z \sim p_{z}, (t^{s}, y^{s}) \sim p_{text}^{s}} [D^{r}(G(t^{s}, z))] - \mathbb{E}_{x \sim p_{data}}[D^{r}(x)] \\ + L_{Lip} - \frac{1}{2} \mathbb{E}_{x, y \sim p_{data}} [\sum_{k=1}^{K^{s}} y_{k} log(D^{s, k}(x))] \\ - \frac{1}{2} \mathbb{E}_{z \sim p_{z}, (t^{s}, y^{s}) \sim p_{text}^{s}} [\sum_{k=1}^{K^{s}} y_{k}^{s} log(D^{s, k}(G(t^{s}, z)))]$$
(8)

where y is a one-hot vector encoding of the seen class label for the sampled image x,  $t^s$  and  $y^s$  are features of a text description and the corresponding on-hot label sampled from seen classes  $p_{text}^s$ . The first two terms approximate Wasserstein distance of the distribution of real features and fake features. The third term is the gradient penalty to enforce the Lipschitz constraint:  $L_{Lip} = (|| \bigtriangledown_{\tilde{x}} D^r(\tilde{x}) ||_2 - 1)^2$ , where  $\tilde{x}$  is the linear interpolation of the real feature x and the fake feature  $\hat{x}$ ; see [54]. The last two terms are classification losses of the seen real features and fake features from text descriptions of seen category labels.

**Training.** We construct two minibatches for training the generator G, one from seen class  $t^s$  and from the halllucinated text  $t^h$  to minimize  $L_G$  (Eq. 7) and in particular  $L_G^C$  (Eq. 5). The generator is optimized to fool the discriminator into believing the generated features as real either from hallucinated text  $t^h$  or the seen text  $t^s$ . In the mean time, we maximize their entropy over the seen classes if the generated features comes from hallucinated text  $t^h \sim p_{text}^h$  or to the corresponding class if from a real text  $t^s$ . Training the discriminator is similar to existing works.

**Algorithm 1** Training procedure of our approach. We use default values of  $n_d = 5$ ,  $\alpha = 0.001$ ,  $\beta_1 = 0.5$ ,  $\beta_2 = 0.9$ 

- 1: **Input:** the maximal loops  $N_{step}$ , the batch size m, the iteration number of discriminator in a loop  $n_d$ , the balancing parameter  $\lambda_p$ , Adam hyperparameters  $\alpha_1$ ,  $\beta_1$ ,  $\beta_2$ .
- 2: for iter =  $1, ..., N_{step}$  do
- 3: Sample random text minibatches  $t_a, t_b$ , noise  $z^h$
- 4: Construct  $t^h$  using Eq.6 with different  $\alpha$  for each row in the minibatch
- 5:  $\tilde{x}^h \leftarrow G(t^h, z^h)$
- 6: **for**  $t = 1, ..., n_d$  **do**
- 7: Sample a minibatch of images *x*, matching texts *t*, random noise *z*
- 8:  $\tilde{x} \leftarrow G(t, z)$
- 9: Compute the discriminator loss  $L_D$  using Eq. 4
- 10:  $\theta_D \leftarrow \operatorname{Adam}(\nabla_{\theta_D} L_D, \theta_D, \alpha_1, \beta_1, \beta_2)$
- 11: **end for**
- 12: Sample a minibatch of class labels c, matching texts  $T_c$ , random noise z
- 13: Compute the generator loss  $L_G$  using Eq. 5
- 14:  $\theta_G \leftarrow \operatorname{Adam}(\bigtriangledown_{\theta_G} L_G, \theta, \alpha_1, \beta_1, \beta_2)$
- 15:  $\theta_E \leftarrow \operatorname{Adam}(\bigtriangledown_{\theta_E} L_G, \theta, \alpha_1, \beta_1, \beta_2)$
- 16: **end for**

To train our model, we consider visual-semantic feature pairs, images and text, as a joint observation. Visual features are produced either from real data or synthesized by our generator. We illustrate in algorithm 1 how G and D are

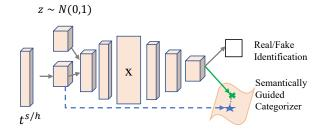


Fig. 3: The illustration of the semantic-guided categorizer.

alternatively optimized with an Adam optimizer. The algorithm summarizes the training procedure. In each iteration, the discriminator is optimized for  $n_d$  steps (lines 6 - 11), and the generator is optimized for 1 step (lines 12 - 14). It is important to mention that when  $L_e$  has parameters parameters like  $\gamma$  and  $\beta$  for Sharma-Mittal(SM) divergence, in Eq. 7, that we update these parameters as well by an Adam optimizer and we perform min-max normalization for  $L_e$  within each batch to keep the scale of the loss function the same. We denote the parameters of the entropy function as  $\theta_E$  (lines 15). Also, we perform min-max normalization at the batch level for the entropy loss in equation 5

#### 4.3 Zero-Shot Recognition Test

After training, the visual features of unseen classes can be synthesized by the generator conditioned on a given unseen text description  $t_u$ , as  $x_u = G(t_u, z)$ . We can generate an arbitrary number of generated visual features by sampling different z for the same text  $t_u$ . With this synthesized data of unseen classes, the zero-shot recognition becomes a conventional classification problem. We used nearest neighbor prediction, which we found simple and effective.

# 5 CIZSL-v2 WITH SEMANTIC GUIDED CATEGO-RIZER

#### 5.1 Semantic-Guided Categorizer

To have a better semantic representation of the generated features, we propose the semantically guided categorizer (SeGC), optimized by the semantic softmax loss. We illustrate our setting at Fig. 3. We replace the original classification head of the discriminator with the SeGC, which is computed by the discriminator's final output feature and the reduced dim text feature. We choose the reduced dim text feature instead of the original text feature is because the latter may contain lots of noise, and the features learned by the generator may be more representative.

The proposed SeGC first compute the extracted visual features to the semantic space and get the compatibility score of the image feature  $x^l$  and semantic text feature  $t^c$  as follows:

$$S_c = \langle x^l W, t_c \rangle \tag{9}$$

After instantiating the intput of softmax as the compatibility scores, we obtain the following semantic softmax loss:

$$L_{Cat} = -\mathbb{E}_{x \sim p_g} [\log p(c \mid x; C)]$$
  
=  $-\mathbb{E}_{x \sim p_g} \left[ \log \frac{\exp(S_c)}{\sum_{j \in \mathcal{Y}_s} \exp(S_j)} \right]$  (10)

To minimize the semantic-guided categorical loss, the generator is encouraged to synthesize more semantic discriminative features. As we show later, semantic guided discriminator helps improve the ZSL performance in most benchmarks. We think this is the feature spaces that guide the classification decision is driven by the same conditioning signal, making the feature embedding of seen and unseen classes more semantically consistent.

#### 5.2 Interpolation and Extrapolation of Hallucinated Text of Unseen Classes

According to CIZSL-v1, the hallucinated text  $t^h \sim p_{text}^h$  is generated by interpolating between two seen text features  $t_a^s, t_b^s \in S$  randomly by the following equations:

$$t^{h} = \alpha t'_{a} + (1 - \alpha)t^{*}_{b} \tag{11}$$

Previously, we've tried  $\alpha$  uniformly sampled between 0.2 and 0.8, discarding  $\alpha$  values close to 0 or 1 to avoid sampling a text feature very close to a seen one. In contrast to CIZSLv1, we explore extrapolation strategies, which means we sample  $\alpha$  less than -1 or greater than +1 and different combinations. Similar to interpolation, to prevent sampling closer to text features from seen classes, we ignore the values near -1 and +1. We generate hallucinated text in different ways to evaluate whether extrapolation strategy may help. This goes beyond the semantic space that is covered by convex combinations of existing seen classes.

#### 6 **EXPERIMENTS**

We investigate the performance of our approach on two class-level semantic settings: textual and attribute descriptions. Since the textual based ZSL is a harder problem, we used it to run an ablation study for zero-shot retrieval and generalized ZSL. Then, we conducted experiments for both settings to validate the generality of our work.

**Cross-Validation** The weight  $\lambda$  of our loss in Eq 5 is a hyperparameter that we found easy to tune on all of our experiments. We start by splitting the data into training and validation split with nearly 80-20% ratio for all settings. Training and validation classes are selected randomly prior to the training. Then, we compute validation performance when training the model on the 80% split every 100 iterations out of 3000 iterations. We investigate a wide range of values for  $\lambda$ , and the value that scores highest validation performance is selected to be used at the inference time. Finally, we combine training and validation data and evaluate the performance on testing data.

Zer-Shot Performance Metrics. We use two metrics widely used in in evaluating ZSL recognition performance: Standard Zero-shot recognition with the Top-1 unseen class

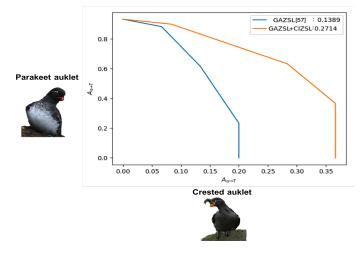


Fig. 4: Seen Unseen Curve for Parakeet Auklet (Seen, yaxis) vs Crested Auklet (Unseen, x-axis) for GAZSL[57] and GAZSL[57]+ CIZSL-v1.

accuracy and Seen-Unseen Generalized Zero-shot performance with Area under Seen-Unseen curve [55]. The Top-1 accuracy is the average percentage of images from unseen classes classifying correctly to one of unseen class labels. However, this might be incomplete measure since it is more realistic at inference time to encounter also seen classes. Therefore, We also report a generalized zero-shot recognition metric with respect to the seen-unseen curve, proposed by Chao *et al.* [55]. This metric classifies images of both seen S and unseen classes U at test time. Then, the performance of a ZSL model is assessed by classifying these images to the label space that covers both seen classes and unseen labels  $\mathcal{T} = \mathcal{S} \cup \mathcal{U}$ . A balancing parameter is used sample seen and unseen class test accuracy-pair. This pair is plotted as the (x, y) co-ordinate to form the Seen-Unseen Curve(SUC). We follow [8] in using the Area Under SUC to evaluate the generalization capability of class-level text zero-shot recognition, and the haromnic mean of SUC for attribute-based zero-shot recognition. In our model, we use the trained GAN to synthesize the visual features for both training and testing classes.

#### 6.1 Wikipedia based ZSL Results (4 benchmarks)

**Text Representation.** Textual features for each class are extracted from corresponding raw Wikipedia articles collected by [21], [37]. We used Term Frequency-Inverse Document Frequency (TF-IDF) [40] feature vector of dimensionality 7551 for CUB and 13217 for NAB.

**Visual Representation.** We use features of the part-based FC layer in VPDE-net [14]. The image are fed forward to the VPDE-net after resizing to  $224 \times 224$ , and the feature activation for each detected part is extracted which is of 512 dimensionality. The dimensionalities of visual features for CUB and NAB are 3583 and 3072 respectively. There are six semantic parts shared in CUB and NAB:"head", "back", "belly", "breast", "leg", "wing", "tail". Additionally, CUB has an extra part which is "leg" which makes its feature representation 512D longer compared to NAB (3583 vs 3072). Zhang *et al.* [56] showed that fine-grained recognition of

bird species can be improved by detecting objects parts and learning a part-based learning representations on top. More specifically, ROI pooling is performed on the detected bird parts (e.g., wing, head) then semantic features are extracted for each part as a representation. They named their network Visual Part Detector/Encoder network (VPDE-net) which has VGG [57] as backbone architecture. We use the VPDEnet as our feature extractor of images for all our experiments on fine-grained bird recognition data sets, so are all the baselines.

**Datasets.** We use two common fine-grained recognition datasets for textual descriptions: *Caltech UCSD Birds-2011* (CUB) [58] and *North America Birds* (NAB) [59]. CUB dataset contains 200 classes of bird species and their Wikipedia textual description constituting a total of 11,788 images. Compared to CUB, NAB is a larger dataset of birds, containing a 1011 classes and 48,562 images.

Splits. For both datasets, there are two schemes to split the classes into training/testing (in total four benchmarks): Super-Category-Shared (SCS) or easy split and Super-Category-Exclusive Splitting (SCE) or hard split, proposed in [21]. Those splits represents the similarity of the seen to unseen classes, such that the former represents a higher similarity than the latter. For SCS (easy), unseen classes are deliberately picked such that for every unseen class, there is at least one seen class with the same super-category. Hence, the relevance between seen and unseen classes is very high, deeming the zero-shot recognition and retrieval problems relatively easier. On the other end of the spectrum, SCE (hard) scheme, the unseen classes do not share the super-categories with the seen classes. Hence, there is lower similarity between the seen and unseen classes making the problem harder to solve. Note that the easy split is more common in literature since it is more Natural yet the deliberately designed hard-split shows the progress when the super category is not seen that we also may expect.

Ablation Study (Table 1). Our loss is composed of two terms shown that encourage the careful deviation in Eq 5. The first term encourages that the generated visual features from the hallucinated text  $t^h$  to deceive the discriminator believing it is real, which restricts synthesized visual features to be realistic. The second term maximizes the entropy using a deviation measure. In our work, Shama-Mittal(SM) entropy parameters  $\gamma$  and  $\beta$  are learnt and hence adapt the corresponding data and split mode to a matching divergence function, leading to the best results especially in the generalized SUAUC metric; see first row in Table 1. We first investigate the effect of deviating the hallucinated text by classifying it t a new class  $K^s + 1$ , where  $K^s$  is the number of the seen classes. We found the performance is significantly worse since the loss would significantly increase indecencies against seen classes and hence reduces seen knowledge transfer to unseen classes; see row 2 in Table 1. When we remove the first term (realistic constraints), the performance degrades especially under the generalized Seen-Unseen AUC metric because generated visual features became unrealistic; see row 3 in Table 1 (e.g., 39.2% to 35.0% AUC drop for CUB Easy and 11.9%-8.2% drop for CUB Hard). Alternatively, when we remove the second term (entropy), we also observe a significant drop in performance showing that both losses are complementary

IEEE TRANSACTIONS ON PATTERN ANALYSIS AND MACHINE INTELLIGENCE

Metric	Г	Top-1 Acc	curacy (	%)	See	n-Unsee	n AUC (	%)
Dataset	CUB		NAB		CUB		NAB	
Split-Mode	Easy	Hard	Easy	Hard	Easy	Hard	Easy	Hard
CIZSL SM-Entropy (ours final)	44.6	14.4	36.5	9.3	39.2	11.9	24.5	6.4
CIZSL SM-Entropy (replace $2^{nd}$ term in Eq 5 by Classifying $t^h$ as new class)	43.2	11.31	35.6	8.5	38.3	9.5	21.6	5.6
CIZSL SM-Entropy (minus $1^{st}$ term in Eq 5)	43.4	10.1	35.2	8.3	35.0	8.2	20.1	5.4
CIZSL SM-Entropy: (minus $2^{nd}$ term in Eq 5)	41.7	11.2	33.4	8.1	33.3	10.1	21.3	5.1
CIZSL Bachatera-Entropy ( $\gamma = 0.5, \beta = 0.5$ )	44.1	13.7	35.9	8.9	38.9	10.3	24.3	6.2
CIZSL Renyi-Entropy ( $\beta \rightarrow 1$ )	44.1	13.3	35.8	8.8	38.6	10.3	23.7	6.3
CIZSL KL-Entropy ( $\gamma \rightarrow 1, \beta \rightarrow 1$ )	44.5	14.2	36.3	8.9	38.9	11.6	24.3	6.2
CIZSL Tsallis-Entropy ( $\beta = \gamma$ )	44.1	13.8	36.7	8.9	38.9	11.3	24.5	6.3
CIZSL SM-Entropy: (minus $1^{st}$ and $2^{nd}$ terms in Eq 5)= GAZSL [8]	43.7	10.3	35.6	8.6	35.4	8.7	20.4	5.8

TABLE 1: CIZSL-v1 Ablation Study using Zero-Shot recognition on CUB & NAB datasets with two split settings each. CIZSL is GAZSL [8]+ our loss

Metric		Top-1 Acc	uracy (%)		Seen-Unseen AUC					
Dataset	CI	UB	NA	AB	CUB			В		
Split-Mode	Easy	Hard	Easy	Hard	Easy	Hard	Easy	Hard		
WAC-Linear [37]	27.0	5.0	_	_	23.9	4.9	23.5	_		
WAC-Kernel [60]	33.5	7.7	11.4	6.0	14.7	4.4	9.3	2.3		
ESZSL [19]	28.5	7.4	24.3	6.3	18.5	4.5	9.2	2.9		
ZSLNS [38]	29.1	7.3	24.5	6.8	14.7	4.4	9.3	2.3		
$SynC_{fast}$ [61]	28.0	8.6	18.4	3.8	13.1	4.0	2.7	3.5		
ZSLPP [21]	37.2	9.7	30.3	8.1	30.4	6.1	12.6	3.5		
FeatGen [9]	43.9	9.8	36.2	8.7	34.1	7.4	21.3	5.6		
FeatGen [9]+ CIZSL-v1	44.2 <sup>+0.3</sup>	12.1 <b>+2</b> .3	36.3 <b>+0</b> .1	9.8 <sup>+1.1</sup>	37.4 + <b>2</b> .7	9.8 <b>+2</b> .4	24.7 <sup>+3.4</sup>	6.2 +0.6		
GAZSL [8]	43.7	10.3	35.6	8.6	35.4	8.7	20.4	5.8		
GAZSL [8] + CIZSL-v1	44.6 <sup>+0.9</sup>	14.4 <sup>+4.1</sup>	36.6 <sup>+1.0</sup>	9.3 <b>+0.7</b>	39.2 <sup>+3.8</sup>	11.9 <sup>+3.2</sup>	24.5 <sup>+4.1</sup>	6.4 <sup>+0.6</sup>		

TABLE 2: Zero-Shot Recognition on class-level textual description from CUB and NAB datasets with two-split setting.

to each other; see row 4 in Table 1 (e.g., 39.2% to 33.5% AUC drop for CUB Easy and 11.9%-10.1% drop for CUB Hard). In our ablation, applying our approach without both terms (our loss) is equivalent to [8], shown is the last row in Table 1 as one of the least performing baselines. Note that our loss is applicable to other generative ZSL methods as we show in our state-of-the-art comparisons later in this section.

We also compare different entropy measures to encourage the deviation from the seen classes: *Kullback-Leibler* (*KL*), *Rényi* [49], *Tsallis* [50], *Bhattacharyya* [51]; see rows 5-8 in Table 1. All these divergences measure are special cases of the two parameter ( $\gamma$ ,  $\beta$ ) Sharma-Mittal(SM) [53] divergence that we implemented. For instance, Renyi [49] and Tsallis [50] on the other hand only learns one parameter and achieves comparable yet lower performance. Bhattacharyya [51] and KL have no learnable parameters an achieves lower performance compared to SM.

Zero-Shot Recognition and Generality on [9] and [8]. Fig 4 shows the key advantage of our CIZSL loss, doubling the capability of [57] from 0.13 AUC to 0.27 AUC to distinguish between two very similar birds: Parakeet Auklet (Seen class) and Crested Auklet (unseen class), in 200way classification. Table 2 shows state-of-the-art comparison on CUB and NAB datasets for both their SCS(easy) and SCE(hard) splits (total of four benchmarks). Our method shows a significant advantage compared to the state of the art especially in generalized Seen-Unseen AUC metric ranging from 1.0-4.5% improvement. Fig 5 visualizes Seen-Unseen curves for our four benchmarks CUB (east and hard splits) and NABirds (easy and hard splits) where ours

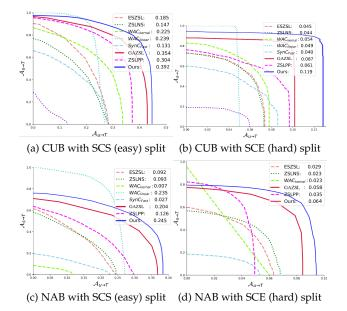


Fig. 5: Seen-Unseen accuracy Curve with two splits: SCS(easy) and SCE(hard). Ours indicates GAZSL+ CIZSL-v1

has a significant advantage compared to state-of-the-art on recognizing unseen classes; see our area under SU curve gain in Fig 5 against the runner-up GAZSL. The average relative SU-AUC improvement on the easy splits is 15.4% and 23.56% on the hard split. Meaning, the advantage of our loss becomes more clear as splits get harder, showing

	Toj	p-1 Accuracy	(%)	Se	en-Unseen H	I
	AwA2	aPY	SUN	AwA2	aPY	SUN
DAP [35]	46.1	33.8	39.9	_	9.0	7.2
SSE [62]	61.0	34.0	51.5	14.8	0.4	4.0
SJE [18]	61.9	35.2	53.7	14.4	6.9	19.8
LATEM [63]	55.8	35.2	55.3	20.0	0.2	19.5
ESZSL [19]	58.6	38.3	54.5	11.0	4.6	15.8
ALE [13]	62.5	39.7	58.1	23.9	8.7	26.3
CONSE [64]	44.5	26.9	38.8	1.0	-	11.6
SYNC [61]	46.6	23.9	56.3	18.0	13.3	13.4
SAE [65]	54.1	8.3	40.3	2.2	0.9	11.8
DEM [14]	67.1	35.0	61.9	25.1	19.4	25.6
DEVISE [36]	59.7	39.8	56.5	27.8	9.2	20.9
GAZSL [8]	58.9	41.1	61.3	15.4	24.0	26.7
GAZSL [8] + CIZSL-v1	67.8 <sup>+8.9</sup>	42.1 +1.0	63.7 <sup>+2.4</sup>	24.6 <sup>+9.2</sup>	25.7 <sup>+1.7</sup>	27.8 <sup>+1.1</sup>
FeatGen [9]	54.3	42.6	60.8	17.6	21.4	24.9
FeatGen [9] + CIZSL-v1	60.1 <sup>+5.8</sup>	43.8 <sup>+1.2</sup>	59.4 <sup>-0.6</sup>	$19.1^{+1.5}$	24.0 <sup>+2.6</sup>	26.5 <sup>+1.6</sup>
cycle-(U)WGAN [66]	56.2	44.6	60.3	19.2	23.6	24.4
cycle-(U)WGAN [66] + CIZSL-v1	63.6 <sup>+7.4</sup>	45.1 <sup>+0.5</sup>	64.2 <sup>+3.9</sup>	$23.9^{+4.7}$	26.2 <sup>+2.6</sup>	27.6 <sup>+3.2</sup>

TABLE 3: Zero-Shot Recognition on class-level attributes of AwA2, aPY and SUN datasets.

a better capability of discriminative knowledge transfer. We show the generality of our method by embedding it with another feature generation method, FeatGen [9], causing a consistent improvement. All the methods are using same text and visual representation. Zero-Shot Retrieval. We investigate our model's performance for zero-shot retrieval task given the Wikipedia article of the class using mean Average Precision (mAP), the common retrieval metric. In table 4, we report the performance of different settings: retrieving 25%, 50%, 100% of the images at each class. We follow [8] to obtain the visual center of unseen classes by generating 60 examples for the given text then computing the average. Thus, given the visual center, the aim is to retrieve images based on the nearest neighbor strategy in the visual features space. Our model is the best performing and improves the MAP (100%) over the runner-up ([8]) by 14.64% and 9.61% on CUB and NAB respectively. Even when the model fails to retrieve the exact unseen class, it tends to retrieve visually similar images.

#### 6.2 Attribute-based Zero-Shot Learning

**Datasets.** Although it is not our focus, we also investigate the performance of our model's zero-shot recognition ability using different semantic representation. We follow the GBU setting [67], where images are described by their attributes instead of textual describtion deeming the problem to be relatively easier than textual-description zero-shot learning. We evaluated our approach on the following datasets: Animals with Attributes (AwA2) [11], aPascal/aYahoo objects(aPY) [12] and the SUN scene attributes dataset [68]. They consist of images covering a variety of categories in different scopes: animals, objects and scenes respectively. AwA contains attribute-labelled classes but aPY and SUN datasets have their attribute signature calculated as the average of the instances belonging to each class.

**Zero-Shot Recognition.** On AwA2, APY, and SUN datasets, we show in Table 3 that our CIZSL loss improves three generative zero-shot learning models including GAZSL [8], FeatGen [9], and cycle-(U)WGAN [66]. The table also shows our comparison to the state-of-the-art where we mostly

obtain a superior performance. Even when obtaining a slightly lower score than state-of-the-art on AWA2, our loss adds a 9.2% Seen-Unseen H absolute improvement to the non-creative GAZSL [8]. We also evaluated our loss on *CUB-T1(Attributes) benchmark* [67], where the Seen-Unseen H for GAZSL [8]] and GAZSL [8]+CIZSL are 55.8 and 57.4, respectively.

#### 7 ANALYSIS

In Fig. 6, we show the t-SNE visualization of the embedding of 13 randomly selected unseen classes with and without CIZSL loss. The results shows that CIZSL loss encouraged the embeddings of different unseen classes to be more distinguishable from each others which improves the zeroshot classification performance. In the rest of this section, we perform more analysis and share some negative results that better explain our architecture and loss design choices of CIZSL.

#### 7.1 Deeper Network Architectures

Generally, there are three different input settings for the original network architecture. For real image features  $x_{i}$ we feed them into the discriminator, which has one identification head and one classification head. Identification head is used to judge whether the input features of the discriminator is real or fake while the classification head is to classify the image. For the input of text feature  $t^s$ , we concatenate the features reduced dimensions with a random noize z sampled from gaussian distribution. Then the generator outputs the synthetic image feature  $G(t^s, z)$ . For hallucinated text feature  $t^h$ , which is generated by an interpolation from two text features from seen classes, the pipeline is the same as that for  $t^s$  and then we get the synthesized image feature  $G(t^h, z)$ . The difference is that for  $G(t^h, z)$ , we have a high-entropy setting, which expects the discriminator doesn't give a very high confidence on a particular class for  $t^h$ . But for  $G(t^s, z)$ , on the contrary, we have the low-entropy over seen classes expectation.

		CUB			NAB				
	25%	50%	100%	25%	50%	100%			
ESZSL [19]	27.9	27.3	22.7	28.9	27.8	20.9			
ZSLNS [38]	29.2	29.5	23.9	28.8	27.3	22.1			
ZSLPP [21]	42.3	42.0	36.3	36.9	35.7	31.3			
GAZSL [8]	49.7	48.3	40.3	41.6	37.8	31.0			
GAZSL [8]+ CIZSL-v1	50.3 <sup>+0.6</sup>	48.9 +0.6	46.2 <sup>+5.9</sup>	41.0 <sup>-0.6</sup>	$40.2^{+2.4}$	34.2 <sup>+3.2</sup>			

TABLE 4: Zero-Shot Retrieval using mean Average Precision(mAP) (%) on CUB and NAB with SCS(easy) splits.

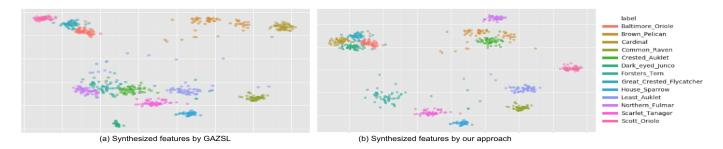


Fig. 6: t-SNE visualization of features of randomly selected unseen classes. Compared to GAZSL [8], our method preserves more inter-class discrimination.

We've tried several different architectures to make our network more powerful in the zero-shot learning task. As our inputs for the generator are text features  $t^s$  or  $t^h$ , a convolutional layer may not be a natural choice. We select two results at Tab. 5. Note that the presented CIZSL-v2 is an updated version of the previous one. We've chosen an improved set of cross-validated hyper-parameters. Our further experiments are based on the new setting. In DoubleNet, we double the number of hidden layers both for the generator and the discriminator compared to the original architecture [69]. Considering the fact that doubled hidden layers may largely increase the number of training parameters, we also show the results of reduced dims version of DoubleNet.

The results at Tab. 5 are validated with three trials with different creativity weight selected from 0.0001, 0.001, 0.01, 0.1, 1. Our original shallower model seems to be better than DoubleNet architecture. We performed experiments with deeper architecture but the experiments failed, suggesting that maybe simpler architecture works better as they are less vulnerable to overfitting.

#### 7.2 Interpolation and Extrapolation of Hallucinated Text of Unseen Classes

We show the results of different interpolation and extrapolation strategies at Fig. 6. By comparing *interpolation only*  $(\alpha \in \mathcal{U}(0.2, 0.8))$  with *extrapolations*  $(\alpha \in \mathcal{U}(-0.5, -0.2) \cup (0.2, 0.8) \cup (1.2, 1.5))$ , we can see the extrapolating strategies tend to have better top-1 accuracy on easy tasks while interpolating tends to have better top-1 accuracy on hard ones. As for seen-unseen AUC, there isn't a very huge difference. Besides, we can also find the combination of positive extrapolation and negative extrapolation can lead to better results compared with adopt one only. Further, the combination of all settings will trade-off the performance of interpolation and extrapolation. But in general, there is no huge difference among different hallucination strategies.

#### 7.3 Adding Creativity Entropy Loss for Hallucinated Text to both Discriminator and Generator

In the original discriminator loss, we've only considered about the discriminative ability with real x and generated features given text features of seen classes. However, what's missing here is the discriminative loss of visual generations of halllucinated text of unseen classes. In other words, there is no motivation for the discriminator to learn from hallucinated text. Therefore, we firstly integrate the creativity loss term for the generator to our discriminator hoping our discriminator to not give a very high confidence of a particular class if the input is hallucinated text  $t^h$ . We show the results at Table. 7. The validated hyperparameters for CUB&NAB easy&hard are 1, 0.0001, 0.1, 0.1, respectively.

From the results at Tab. 7, adding our creativity inspired loss to the discriminator harms the performance. We think this since adding the generative deviation signal makes more sense to add only to the generator. Adding the creativity inspired deviation signal to the discriminator

Metric	Т	op-1 Acc	uracy (	%)	See	n-Unseer	n AUC (	%) -	Metric	Te
Dataset Split-Mode	C Easy	UB Hard	N Easy	AB Hard	C Easy	UB Hard	NA Easy	AB Hard	Dataset Split-Mode	CU Easy
GAZSL [8] + CIZSL-v2	41.9	15.5	35.0	9.6	39.2	12.6	23.6	6.9	GAZSL [8] + CIZSL-v2	
DoubleNet	41.4	14.3	33.4	9.1	38.5	13.1	22.0	6.6	$\mathcal{U}(0.2, 0.8)$	41.9 43.4
DoubleNet-ReducedDims	41.5	14.7	33.1	8.9	38.3	12.9	21.2	6.2	$\mathcal{U}(-0.5, -0.2)$ $\mathcal{U}(1.2, 1.5)$ $\mathcal{U}(-0.5, -0.2) \cup (1.2, 1.5)$	43.4 43.5 43.9

Seen-Unseen AUC (%) Top-1 Accuracy (%) CUB CUB NAB NAB Easy Hard Hard Easy Hard Easy Hard **6.9** 6.7 6.8 15.5 35.0 39.2 12.6 23.6 9.4 9.5 9.7 9.5 38.9 39.2 23.2 23.4 15.2 35.3 12.7 14.835.0 12.6 12.7 6.8 6.7 15.3 35.3 39.0 23.4  $\mathcal{U}(-0.5, -0.2) \cup (0.2, 0.8) \cup (1.2, 1.5)$ 43.5 15.6 35.2 39.4 12.5 23.4

TABLE 5: Zero-Shot Recognition on class-level textual description from **CUB** and **NAB** datasets with two-split setting with different architectures.

TABLE 6: Interpolation and extrapolation of hallucinated text.

IEEE TRANSACTIONS ON PATTERN ANALYSIS AND MACHINE INTELLIGENCE

	Metric	Т	op-1 Acc	curacy (%	%)	See	Seen-Unseen AUC (%)				
Dataset		CUB		NAB		CUB		NAB			
Split-Mode		Easy Hard		Easy Hard		Easy Hard		Easy Hard			
	GAZSL [8] + CIZSL-v2 on G	41.9	15.5	35.0	9.6	39.2	12.6	23.6	6.9		
	GAZSL [8] + CIZSL-v2 on G and D	39.6	10.3	28.0	6.8	35.2	9.8	12.4	4.8		

TABLE 7: Comparative study of adding identification and entropy loss to the generator.

destabilizing the feature learning process which leads to poor generalization.

#### 7.4 Zero-Shot Retrieval Qualitative Samples

We show in Fig. 7 several examples of the retrieval on CUB dataset using SCS split setting. Given a query semantic representation of an unseen class, the task is to retrieve images from this class. Each row is an unseen class. We show three correct retrievals as well as one incorrect retrieval, randomly picked. We note that, even when the method fails to retrieve the correct class, it tends to retrieve visually similar images. For instance, in the Red bellied Woodpecker example (last row in the first subfigure). Our algorithm mistakenly retrieves an image of the red headed woodpecker. It is easy to notice the level of similarity between the two classes, given that both of them are woodpeckers and contain significant red colors on their bodies.

# 8 SEMANTIC GUIDED CIZSL-v2 RESULTS

## 8.1 Semantic-Guided Categorizer

Metric	Т	Top-1 Accuracy (%)					Seen-Unseen AUC (%)					
Dataset	C	UB	N	AB		C	UB	NA	AB			
Split-Mode	Easy	Hard	Easy	Hard		Easy	Hard	Easy	Hard			
CIZSL-v2	41.9	15.5	35.0	9.6		39.2	12.6	23.6	6.9			
CIZSL-v2+SeGC	<b>42.4</b>	<b>16.4</b>	<b>35.2</b>	<b>10.6</b>		<b>39.3</b>	<b>14.9</b>	23.8	7.5			

TABLE 8: Semantic guided categorizer.

We show the results of our proposed SeGC at Tab. 10. As we can see, CIZSL-v2+SeGC is the semantic-guided categorizer, which means based on CIZSL-v2, we add the SeGC head and remove the original classification head. From the results, we can see the proposed SeGC can help improve the performance, especially on hard splits.

#### 8.2 Normalization Scale of Semantic-Guided Categorizer

Metric	Т	op-1 Acc	curacy (	%)	See	n-Unseer	n AUC (%)		
Dataset	CUB		NAB		C	CUB		AB	
Split-Mode	Easy	Hard	Easy	Hard	Easy	Hard	Easy	Hard	
CIZSL-v2+SeGC									
Standard (SD)	42.4	16.4	35.2	10.6	39.3	14.9	23.8	7.5	
$SD+Norm(\eta = 1)$	42.4	15.5	35.4	10.0	39.0	13.1	22.8	7.0	
$SD+Norm(\eta = 3)$	42.4	15.0	34.5	9.2	39.1	13.2	23.3	6.7	
$SD+Norm(\eta = 5)$	42.5	15.1	33.7	10.3	39.1	13.6	22.3	7.4	
$SD+Norm(\eta = 10)$	42.1	15.4	33.9	9.9	39.2	13.3	22.3	6.8	
$SD+Norm(\eta = 20)$	42.0	15.3	34.0	10.4	38.9	13.2	22.9	7.3	

TABLE 9: Semantic guided categorizer with normalize-scale.

To investigate whether the normalization of SeGC can affect the performance, we did performed experiments to explore the difference among difference normalization scale factors. More concretely, in contrast to Eq. 9, we L2- normalize  $x^l W$  and  $t_c$  and multiply each by a scale  $\eta$  inspired by [70], [71]; see Eq. 12.

$$S_{c} = \eta^{2} \frac{\langle x^{l} W, t_{c} \rangle}{\|x^{l} W\| \|t_{c}\|}$$
(12)

We show the results at Table. 9. According to our current results, it seems the weighted normalization strategy did not improve for our semantically guided categorizer. It performed similarly to SeGC without Normalization and Scaling. We think this is since the semantic descriptors are already normalized and they are guiding the norm of  $||x^lW||$  in the case of using SeGC in the discriminator.

# 8.3 Semantically Guided Categorized along with the Real/Fake loss of Hallucinated Text

There is no motivation for the discriminator to learn much from hallucinated text based on the current losses does not integrate  $t_h$ . This is since entropy loss hurts the performance as we showed earlier in Sec 7.3. Here, we decided to incorporate  $t^h$  differently by adding hallucinated real-fake loss to the discriminator as follows.

$$L_h = \mathcal{E}_{z \sim p_z, t_h \sim p^h} \left[ D^r \left( G \left( t_h, z \right) \right) \right]$$
(13)

We show the comparative results at Table. 10. The first two rows shows the results without the semantic guided categorizer. The added hallucinated real-fake loss for the discriminator can improve both the top-1 accuracy and the seen-unseen AUC in this case. In the third and the fourth row of Table. 10, we show results of the semantic guided version with and without the real/fake loss intergrated with the discriminator, denoted as CIZSL+SeGC and CIZSL+SeGC+R/F. All results were shown based on hyperparameters of CIZSL+SeGC version, 3 trials for CIZSL+SeGC+R/F loss In this case, SeGC plus R/F loss strategy is not as helpful compared with the SeGC only version. This shows that semantic guided of the discriminator alleviates the need of the real/fake loss. In other words, the embedding space is more semantically enriched in this case which is a key for improving zero-shot learning models. The validated hyperparameters for CUB&NAB easy&hard are 1, 0.0001, 0.1, 0.1, respectively.

Metric	Т	Top-1 Accuracy (%)				Seen-Unseen AUC (%)					
Dataset	CUB		NAB		CUB		NAB				
Split-Mode	Easy	Hard	Easy	Hard	Easy	Hard	Easy	Hard			
CIZSL-v2	41.9	15.5	35.0	9.6	39.2	12.6	23.6	6.9			
CIZSL-v2+R/F Loss for th	42.8	15.9	35.5	10.6	39.0	13.4	23.2	7.3			
CIZSL-v2+SeGC	42.4	16.4	35.2	10.6	39.3	14.9	23.8	7.5			
CIZSL-v2+SeGC+R/F loss	42.1	15.7	34.8	10.3	39.1	13.6	22.9	7.1			

TABLE 10: Semantic guided categorizer plus the real/fake loss.

#### 8.4 Categorization Loss on Hallucinated Visual Features of Hallucinated Text in a Semantically Guided Way

Here, we show the categorization of hallucinated visual features in a semantically guided way. Concretely, we add



Fig. 7: Qualitative results of zero-shot retrieval on CUB dataset using SCS setting.

IEEE TRANSACTIONS ON PATTERN ANALYSIS AND MACHINE INTELLIGENCE

Metric	Т	op-1 Acc	curacy (	%)	Seen-Unseen AUC (%)					
Dataset	CUB		N	AB	C	UB	NAB			
Split-Mode	Easy	Hard	Easy	Hard	Easy	Hard	Easy	Hard		
$\overline{K^u = 100(w/o)}$	42.3	14.8	33.5	9.8	38.6	12.4	21.7	7.2		
$K^u = 100(w/)$	41.8	15.2	33.7	9.5	38.5	12.9	21.3	7.3		

TABLE 11: Comparative results of adding categorization loss on hallucinated visual features of hallucinated text in a semantically guided way.

to the following loss to the generator.

$$L_{G}^{u} = -\mathbb{E}_{z \sim p_{z}, (t^{s}, y^{s}) \sim p_{text}^{s}} [\sum_{k=1}^{K^{u}} y_{k}^{u} log(D^{u, k}(G(t_{k}^{u}, z)))]$$
(14)

where  $K^u$  is the number of halluncinated unseen classes in the current mini-batch.  $D^{u,k}(\cdot, \cdot)$  is semantically guided discriminator on these  $K^u$  hallucinated unseen classes. Note that this is different from the semantically guided classification head on seen classes. Since both classification heads are semantically guided, there is no additional weights introduced by having this additional head to integrate this loss. Table. 11 show the experiments where  $K^u = 100$ with and without having the loss added. The results shows that this additional loss does not add a significant gain to the performance but it offers a slight improvement in the hard split where unseen classes are more different than seen classes compared to the easy split.

#### 9 CONCLUSION

We draw an inspiration from the psychology of human creativity to improve the capability of unseen class imagination for zero-shot recognition. We adopted GANs to discrimnatively imagine visual features given a hallucinated text describing an unseen visual class. Thus, our generator learns to synthesize unseen classes from hallucinated texts. Our loss encourages deviating generations of unseen from seen classes by enforcing a high entropy on seen class classification while being realistic. Nonetheless, we ensure the realism of hallucinated text by synthesizing visual features similar to the seen classes to preserve knowledge transfer to unseen classes. Comprehensive evaluation on seven benchmarks shows consistently that CIZSL losses can improve generative zero shot learning models on zero-shot learning and retrieval with class description defined by Wikipedia articles and attributes.

#### REFERENCES

- George Kingsley Zipf. The psycho biology of language an introduction to dynamic philology. 1935.
- [2] George Kingsley Zipf. Human behavior and the principle of least effort. 1949.
- [3] Ruslan Salakhutdinov, Antonio Torralba, and Josh Tenenbaum. Learning to share visual appearance for multiclass object detection. In CVPR, 2011.
- [4] Colin Martindale. *The clockwork muse: The predictability of artistic change.* Basic Books, 1990.
- [5] Yuchen Guo, Guiguang Ding, Jungong Han, and Yue Gao. Synthesizing samples for zero-shot learning. In IJCAI, 2017.
- [6] Yang Long, Li Liu, Ling Shao, Fumin Shen, Guiguang Ding, and Jungong Han. From zero-shot learning to conventional supervised classification: Unseen visual data synthesis. In CVPR, 2017.

- [7] Yuchen Guo, Guiguang Ding, Jungong Han, and Yue Gao. Zeroshot learning with transferred samples. *IEEE Transactions on Image Processing*, 2017.
- [8] Yizhe Zhu, Mohamed Elhoseiny, Bingchen Liu, Xi Peng, and Ahmed Elgammal. A generative adversarial approach for zeroshot learning from noisy texts. In CVPR, 2018.
- [9] Yongqin Xian, Tobias Lorenz, Bernt Schiele, and Zeynep Akata. Feature generating networks for zero-shot learning. In *Proceedings* of the IEEE conference on computer vision and pattern recognition, pages 5542–5551, 2018.
- [10] Wikipedia. Crested auklet. https://en.wikipedia.org/wiki/ \Crested\_auklet, 2009. [Online; accessed 19-March-2019].
- [11] Christoph H Lampert, Hannes Nickisch, and Stefan Harmeling. Learning to detect unseen object classes by between-class attribute transfer. In CVPR, pages 951–958. IEEE, 2009.
- [12] Ali Farhadi, Ian Endres, Derek Hoiem, and David Forsyth. Describing objects by their attributes. In CVPR 2009., pages 1778– 1785. IEEE, 2009.
- [13] Zeynep Akata, Florent Perronnin, Zaid Harchaoui, and Cordelia Schmid. Label-embedding for image classification. *PAMI*, 38(7):1425–1438, 2016.
- [14] Li Zhang, Tao Xiang, and Shaogang Gong. Learning a deep embedding model for zero-shot learning. In CVPR, 2016.
- [15] Yutaro Shigeto, Ikumi Suzuki, Kazuo Hara, Masashi Shimbo, and Yuji Matsumoto. Ridge regression, hubness, and zero-shot learning. In *Joint European Conference on Machine Learning and Knowledge Discovery in Databases*, pages 135–151. Springer, 2015.
- [16] Yongxin Yang and Timothy M Hospedales. A unified perspective on multi-domain and multi-task learning. In *ICLR*, 2015.
- [17] Jimmy Lei Ba, Kevin Swersky, Sanja Fidler, et al. Predicting deep zero-shot convolutional neural networks using textual descriptions. In *ICCV*, 2015.
- [18] Zeynep Akata, Scott Reed, Daniel Walter, Honglak Lee, and Bernt Schiele. Evaluation of output embeddings for fine-grained image classification. In CVPR, 2015.
- [19] Bernardino Romera-Paredes and Philip Torr. An embarrassingly simple approach to zero-shot learning. In *ICML*, pages 2152–2161, 2015.
- [20] Richard Socher, Milind Ganjoo, Christopher D Manning, and Andrew Ng. Zero-shot learning through cross-modal transfer. In *NIPS*, pages 935–943, 2013.
- [21] Mohamed Elhoseiny, Yizhe Zhu, Han Zhang, and Ahmed Elgammal. Link the head to the "beak": Zero shot learning from noisy text description at part precision. In CVPR, July 2017.
- [22] Zeynep Akata, Mateusz Malinowski, Mario Fritz, and Bernt Schiele. Multi-cue zero-shot learning with strong supervision. In *CVPR*, 2016.
- [23] Yang Long and Ling Shao. Learning to recognise unseen classes by a few similes. In *Proceedings of the 25th ACM international conference* on Multimedia, pages 636–644. ACM, 2017.
- [24] Yang Long and Ling Shao. Describing unseen classes by exemplars: Zero-shot learning using grouped simile ensemble. In 2017 IEEE Winter Conference on Applications of Computer Vision (WACV), pages 907–915. IEEE, 2017.
- [25] Yao-Hung Hubert Tsai, Liang-Kang Huang, and Ruslan Salakhutdinov. Learning robust visual-semantic embeddings. In *ICCV*, 2017.
- [26] Sanath Narayan, Akshita Gupta, Fahad Shahbaz Khan, Cees GM Snoek, and Ling Shao. Latent embedding feedback and discriminative features for zero-shot classification. arXiv preprint arXiv:2003.07833, 2020.
- [27] Shaoteng Liu, Jingjing Chen, Liangming Pan, Chong-Wah Ngo, Tat-Seng Chua, and Yu-Gang Jiang. Hyperbolic visual embedding learning for zero-shot recognition. In *Proceedings of the IEEE/CVF Conference on Computer Vision and Pattern Recognition*, pages 9273– 9281, 2020.
- [28] Guo-Sen Xie, Li Liu, Fan Zhu, Fang Zhao, Zheng Zhang, Yazhou Yao, Jie Qin, and Ling Shao. Region graph embedding network for zero-shot learning. In *European Conference on Computer Vision*, pages 562–580. Springer, 2020.
- [29] Wenjia Xu, Yongqin Xian, Jiuniu Wang, Bernt Schiele, and Zeynep Akata. Attribute prototype network for zero-shot learning. Advances in Neural Information Processing Systems, 33, 2020.
- [30] Vinay Kumar Verma, Gundeep Arora, Ashish Mishra, and Piyush Rai. Generalized zero-shot learning via synthesized examples. In *CVPR*, 2018.

- [31] Ian Goodfellow, Jean Pouget-Abadie, Mehdi Mirza, Bing Xu, David Warde-Farley, Sherjil Ozair, Aaron Courville, and Yoshua Bengio. Generative adversarial nets. In *NIPS*, pages 2672–2680, 2014.
- [32] Alec Radford, Luke Metz, and Soumith Chintala. Unsupervised representation learning with deep convolutional generative adversarial networks. *ICLR*, 2016.
- [33] Augustus Odena, Christopher Olah, and Jonathon Shlens. Conditional image synthesis with auxiliary classifier gans. In *ICML*, 2017.
- [34] Maunil R Vyas, Hemanth Venkateswara, and Sethuraman Panchanathan. Leveraging seen and unseen semantic relationships for generative zero-shot learning. In *European Conference on Computer Vision*, pages 70–86. Springer, 2020.
- [35] C. H. Lampert, H. Nickisch, and S. Harmeling. Attribute-based classification for zero-shot visual object categorization. *PAMI*, 36(3):453–465, March 2014.
- [36] Andrea Frome, Greg S Corrado, Jon Shlens, Samy Bengio, Jeff Dean, Tomas Mikolov, et al. Devise: A deep visual-semantic embedding model. In *NIPS*, pages 2121–2129, 2013.
- [37] Mohamed Elhoseiny, Babak Saleh, and Ahmed Elgammal. Write a classifier: Zero-shot learning using purely textual descriptions. In *Proceedings of the IEEE International Conference on Computer Vision*, pages 2584–2591, 2013.
- [38] R. Qiao, L. Liu, C. Shen, and A. v. d. Hengel. Less is more: Zero-shot learning from online textual documents with noise suppression. In CVPR, June 2016.
- [39] Scott Reed, Zeynep Akata, Bernt Schiele, and Honglak Lee. Learning deep representations of fine-grained visual descriptions. In *CVPR*, 2016.
- [40] Gerard Salton and Christopher Buckley. Term-weighting approaches in automatic text retrieval. *Information processing & management*, 24(5):513–523, 1988.
- [41] Penousal Machado and Amílcar Cardoso. Nevar-the assessment of an evolutionary art tool. In Proc. of the AISB00 Symposium on Creative & Cultural Aspects and Applications of AI & Cognitive Science, volume 456, 2000.
- [42] Alexander Mordvintsev, Christopher Olah, and Mike Tyka. Inceptionism: Going deeper into neural networks. *Google Research Blog. Retrieved June*, 2015.
- [43] Steve DiPaola and Liane Gabora. Incorporating characteristics of human creativity into an evolutionary art algorithm. *Genetic Programming and Evolvable Machines*, 10(2):97–110, 2009.
- [44] David Ha and Douglas Eck. A neural representation of sketch drawings. *ICLR*, 2018.
- [45] Leon A. Gatys, Alexander S. Ecker, and Matthias Bethge. Image style transfer using convolutional neural networks. In CVPR, 2016.
- [46] Vincent Dumoulin, Jonathon Shlens, Manjunath Kudlur, Arash Behboodi, Filip Lemic, Adam Wolisz, Marco Molinaro, Christoph Hirche, Masahito Hayashi, Emilio Bagan, et al. A learned representation for artistic style. *ICLR*, 2017.
- [47] Ahmed Elgammal, Bingchen Liu, Mohamed Elhoseiny, and Marian Mazzone. Can: Creative adversarial networks, generating" art" by learning about styles and deviating from style norms. In *International Conference on Computational Creativity*, 2017.
- [48] Othman Sbai, Mohamed Elhoseiny, Antoine Bordes, Yann LeCun, and Camille Couprie. Design: Design inspiration from generative networks. In ECCV workshop, 2018.
- [49] Alfréd Rényi. On Measures Of Entropy And Information. In Berkeley Symposium on Mathematics, Statistics and Probability, 1960.
- [50] Constantino Tsallis. Possible generalization of Boltzmann-Gibbs statistics. J. Statist. Phys., 1988.
- [51] Thomas Kailath. The divergence and bhattacharyya distance measures in signal selection. *IEEE transactions on communication technology*, 15(1):52–60, 1967.
- [52] Ethem Akturk, GB Bagci, and Ramazan Sever. Is sharma-mittal entropy really a step beyond tsallis and rényi entropies? arXiv preprint cond-mat/0703277, 2007.
- [53] HC Gupta and Bhu Dev Sharma. On non-additive measures of inaccuracy. Czechoslovak Mathematical Journal, 26(4):584–595, 1976.
- [54] Ishaan Gulrajani, Faruk Ahmed, Martin Arjovsky, Vincent Dumoulin, and Aaron Courville. Improved training of wasserstein gans. arXiv preprint arXiv:1704.00028, 2017.
- [55] Wei-Lun Chao, Soravit Changpinyo, Boqing Gong, and Fei Sha. An empirical study and analysis of generalized zero-shot learning for object recognition in the wild. In *ECCV*, pages 52–68. Springer, 2016.

- [56] Han Zhang, Tao Xu, Mohamed Elhoseiny, Xiaolei Huang, Shaoting Zhang, Ahmed Elgammal, and Dimitris Metaxas. Spda-cnn: Unifying semantic part detection and abstraction for fine-grained recognition. In CVPR, pages 1143–1152, 2016.
- [57] Karen Simonyan and Andrew Zisserman. Very deep convolutional networks for large-scale image recognition. In *ICLR*, 2015.
- [58] Catherine Wah, Steve Branson, Peter Welinder, Pietro Perona, and Serge Belongie. The caltech-ucsd birds-200-2011 dataset. 2011.
- [59] Grant Van Horn, Steve Branson, Ryan Farrell, Scott Haber, Jessie Barry, Panos Ipeirotis, Pietro Perona, and Serge Belongie. Building a bird recognition app and large scale dataset with citizen scientists: The fine print in fine-grained dataset collection. In CVPR, 2015.
- [60] Mohamed Elhoseiny, Ahmed Elgammal, and Babak Saleh. Write a classifier: Predicting visual classifiers from unstructured text. *PAMI*, 2016.
- [61] Soravit Changpinyo, Wei-Lun Chao, Boqing Gong, and Fei Sha. Synthesized classifiers for zero-shot learning. In Proceedings of the IEEE conference on computer vision and pattern recognition, pages 5327–5336, 2016.
- [62] Ziming Zhang and Venkatesh Saligrama. Zero-shot learning via semantic similarity embedding. In *ICCV*, pages 4166–4174, 2015.
- [63] Yongqin Xian, Zeynep Akata, Gaurav Sharma, Quynh Nguyen, Matthias Hein, and Bernt Schiele. Latent embeddings for zeroshot classification. In CVPR, pages 69–77, 2016.
- [64] Mohammad Norouzi, Tomas Mikolov, Samy Bengio, Yoram Singer, Jonathon Shlens, Andrea Frome, Greg S Corrado, and Jeffrey Dean. Zero-shot learning by convex combination of semantic embeddings. arXiv preprint arXiv:1312.5650, 2013.
- [65] Elyor Kodirov, Tao Xiang, and Shaogang Gong. Semantic autoencoder for zero-shot learning. arXiv preprint arXiv:1704.08345, 2017.
- [66] Rafael Felix, Vijay BG Kumar, Ian Reid, and Gustavo Carneiro. Multi-modal cycle-consistent generalized zero-shot learning. In ECCV, pages 21–37, 2018.
- [67] Yongqin Xian, Christoph H Lampert, Bernt Schiele, and Zeynep Akata. Zero-shot learning-a comprehensive evaluation of the good, the bad and the ugly. *PAMI*, 2018.
- [68] Genevieve Patterson and James Hays. Sun attribute database: Discovering, annotating, and recognizing scene attributes. In *Computer Vision and Pattern Recognition (CVPR)*, 2012 IEEE Conference on, pages 2751–2758. IEEE, 2012.
- [69] Moĥamed Elhoseiny and Mohamed Elfeki. Creativity inspired zero-shot learning. In Proceedings of the IEEE International Conference on Computer Vision, pages 5784–5793, 2019.
- [70] Sean Bell, C. Lawrence Zitnick, Kavita Bala, and Ross Girshick. Inside-outside net: Detecting objects in context with skip pooling and recurrent neural networks. In *Proceedings of the IEEE Conference* on Computer Vision and Pattern Recognition (CVPR), June 2016.
- [71] Ji Zhang, Yannis Kalantidis, Marcus Rohrbach, Manohar Paluri, Ahmed Elgammal, and Mohamed Elhoseiny. Large-scale visual relationship understanding. In *Proceedings of the AAAI Conference* on Artificial Intelligence, volume 33, pages 9185–9194, 2019.
- [72] Bhudev D Sharma and Dharam P Mittal. New nonadditive measures of entropy for discrete probability distributions. J. Math. Sci, 10:28–40, 1975.
- [73] Thomas Kailath. The divergence and bhattacharyya distance measures in signal selection. *IEEE transactions on communication* technology, 15(1):52–60, 1967.



Mohamed Elhoseiny is a professor of Computer Science at KAUST. Researcher at Facebook Research. Previously, he was a visiting Faculty at Stanford Computer Science department (2019-2020), Visiting Faculty at Baidu Research Silicon Valley Lab (2019), Postdoc researcher at Facebook AI Research (2016-2019). Dr. Elhoseiny did his Ph.D. in 2016 at Rutgers University during which he spent times at Adobe Research (2015-2016) for more than a year and at SRI International in 2014 (a best

intern award). Dr. Elhoseiny received an NSF Fellowship in 2014 for the Write-a-Classifier project (ICCV13) and the Doctoral Consortium award at CVPR 2016. Dr. Elhoseiny was also a Stanford Igniter as a venture idea generator; Stanford Ignite is an entrepreneurship program at Stanford Graduate School of Business. His primary research interest is in computer vision and especially in efficient multimodal learnning with limited data in areas like zero/few-shot learning, Vision & Language, language guided visual-perception. He is also interested in Affective AI and especially to produce novel art and fashion with AI. His creative AI work was featured in MIT Tech Review, New Scientist Magazine, and HBO Silicon Valley.

> Kai Yi is a MS/PhD student at the computer Science Department at KAUST supervised by Prof. Elhoseiny. Kai received his B.Eng with honor from Department of Software Engineering, Xi'an Jiaotong University in June 2019. His current research interests are computer vision, zero-/fewshot lerning, and computational biology. Before joining KAUST, he interned at CMU under Prof. Min Xu and NUS supervised by Prof. Angela Yao. Previously, He was a research intern at Sensetime at Wentao Liu's group. Before that,

He was fortunate to be an intern with Prof. Nanning Zheng at IAIR (Institute of Artificial Intelligence and Robotics), Prof. Liang Zhao and Prof. Feng Yu at Moral Psycholoy Lab, and Senior Engineer Jing Tao at NEKEY lab (Ministry of Education Key Lab for Intelligent Networks and Network Security.)

# APPENDIX A Divergence Measures

We generalize the expression of the creativity term to a broader family of divergences, unlocking new way of enforcing deviation from seen classes.

In [52], Sharma-Mittal divergence was studied, originally introduced [72]. Given two parameters ( $\alpha$  and  $\beta$ ), the Sharma-Mittal (SM) divergence  $SM_{\alpha,\beta}(p||q)$ , between two distributions p and q is defined  $\forall \alpha > 0$ ,  $\alpha \neq 1$ ,  $\beta \neq 1$  as

$$SM(\alpha,\beta)(p||q) = \frac{1}{\beta - 1} \left[ \sum_{i} (p_i^{1-\alpha} q_i^{\alpha})^{\frac{1-\beta}{1-\alpha}} - 1 \right]$$
(15)

It was shown in [52] that most of the widely used divergence measures are special cases of SM divergence. For instance, each of the Rényi, Tsallis and Kullback-Leibler (KL) divergences can be defined as limiting cases of SM divergence as follows:

$$R_{\alpha}(p||q) = \lim_{\beta \to 1} SM_{\alpha,\beta}(p||q) = \frac{1}{\alpha - 1} \ln(\sum_{i} p_{i}^{\alpha} q_{i}^{1-\alpha})),$$
  

$$T_{\alpha}(p||q) = \lim_{\beta \to \alpha} SM_{\alpha,\beta}(p||q) = \frac{1}{\alpha - 1} (\sum_{i} p_{i}^{\alpha} q_{i}^{1-\alpha}) - 1), \quad (16)$$
  

$$KL(p||q) = \lim_{\beta \to 1, \alpha \to 1} SM_{\alpha,\beta}(p||q) = \sum_{i} p_{i} \ln(\frac{p_{i}}{q_{i}}).$$

In particular, the Bhattacharyya divergence [73], denoted by B(p||q) is a limit case of SM and Rényi divergences as follows as  $\beta \rightarrow 1, \alpha \rightarrow 0.5$ 

$$B(p||q) = 2 \lim_{\beta \to 1, \alpha \to 0.5} SM_{\alpha,\beta}(p||q) = -\ln\left(\sum_{i} p_i^{0.5} q_i^{0.5}\right).$$
(17)

Since the notion of creativity in our work is grounded to maximizing the deviation from existing shapes and textures through KL divergence, we can generalize our MCE creativity loss by minimizing Sharma Mittal (SM) divergence between a uniform distribution and the softmax output  $\hat{D}$  as follows

$$\mathcal{L}_{SM} = SM(\alpha, \beta)(\hat{D}||u) = SM(\alpha, \beta)(\hat{D}||u)$$
$$= \frac{1}{\beta - 1} \sum_{i} (\frac{1}{K}^{1 - \alpha} \hat{D}_{i}^{\alpha})^{\frac{1 - \beta}{1 - \alpha}} - 1$$
(18)



**Mohamed Elfeki** is a PhD Student in Computer Science department at The University of central Florida. Before Joining UCF, he recieved his bachelor degree from Alexandia University in 2016. He also has spent time as an intern at Facebook AI Research, Amazon Science, and Microsoft Research. Elfeki is interested in mitigating the fundamental problems of training deep networks on noisy physical-world data and applying them to large-scale real-world problems.