kōan: A Corrected CBOW Implementation

Ozan İrsoy Bloomberg LP oirsoy@bloomberg.net Adrian Benton Bloomberg LP abenton10@bloomberg.net

Karl Stratos Rutgers University karl.stratos@rutgers.edu

Abstract

It is a common belief in the NLP community that continuous bag-of-words (CBOW) word embeddings tend to underperform skip-gram (SG) embeddings. We find that this belief is founded less on theoretical differences in their training objectives but more on faulty CBOW implementations in standard software libraries such as the official implementation word2vec.c [Mikolov et al., 2013b] and Gensim [Řehůřek and Sojka, 2010]. We show that our correct implementation of CBOW yields word embeddings that are fully competitive with SG on various intrinsic and extrinsic tasks while being more than three times as fast to train. We release our implementation, $k\bar{o}an^1$, at https://github.com/bloomberg/koan.

1 Introduction

Pre-trained word embeddings are a standard way to boost performance on many tasks of interest such as named-entity recognition (NER), where contextual word embeddings such as BERT [Devlin et al., 2019] are computationally expensive and may only yield marginal gains. Word2vec [Mikolov et al., 2013a] is a popular method for learning word embeddings because of its scalability and robust performance. Word2vec offers two training objectives: (1) continuous bag-of-words (CBOW) that predicts the center word by averaging context embeddings, and (2) skip-gram (SG) that predicts context words from the center word.²

A common belief in the NLP community is that while CBOW is fast to train, it lags behind SG in performance.³ This observation is made by the inventors of Word2vec themselves [Mikolov, 2013] and also independently by other works such as Stratos et al. [2015]. This is strange since the two objectives lead to very similar weight updates. This is also strange given the enormous success of contextual word embeddings based on masked language modeling (MLM), as CBOW follows a rudimentary form of MLM (i.e., predicting a masked target word from a context window without any perturbation of the masked word). In fact, direct extensions of CBOW such as fastText [Bojanowski et al., 2017] and Sent2vec [Pagliardini et al., 2018] have been quite successful.

In this work, we find that the performance discrepancy between CBOW and SG embeddings is founded less on theoretical differences in their training objectives but more on faulty CBOW implementations in standard software libraries such as the official implementation word2vec.c [Mikolov et al., 2013b] and Gensim [Řehůřek and Sojka, 2010]. Specifically, we find that in these

¹A story which is used in Zen practice to provoke "great doubt".

²In this work, we always use the negative sampling formulations of Word2vec objectives which are consistently more efficient and effective than the hierarchical softmax formulations.

³SG requires sampling negative examples from every word in context, while CBOW requires sampling negative examples only for the target word.

implementations, the gradient for source embeddings is incorrectly multiplied by the context window size, resulting in incorrect weight updates and inferior performance.

We make the following contributions. First, we show that our correct implementation of CBOW indeed yields word embeddings that are fully competitive with SG while being trained in less than a third of the time (e.g., it takes less than 73 minutes to train strong CBOW embeddings on the entire Wikipedia corpus). We present experiments on intrinsic word similarity and analogy tasks, as well as extrinsic evaluations on the SST-2, QNLI, and MNLI tasks from the GLUE benchmark [Wang et al., 2018], and the CoNLL03 English named entity recognition task [Sang and De Meulder, 2003]. Second, we make our implementation, kōan, publicly available at https://github.com/bloomberg/koan. In addition to including a correct CBOW implementation, kōan features other software improvements such as a constant time, linear space negative sampling routine based on the alias method [Walker, 1974] along with multi-threaded support.

2 Implementation

The parameters of CBOW are two sets of word embeddings: "source-side" and "target-side" vectors $v_w, v'_w \in \mathbb{R}^d$ for every word type $w \in V$ in the vocabulary. A window of text in a corpus consists of a center word w_O and context words $w_1 \dots w_C$. For instance, in the window the dog laughed, we have $w_O = \text{dog and } w_1 = \text{the and } w_2 = \text{laughed}$. Given a window of text, the CBOW loss is defined as:

$$v_c = \frac{1}{C} \sum_{j=1}^{C} v_{w_j}$$
$$\mathcal{L} = -\log \sigma(v_{w_o}'^{\top} v_c) - \sum_{i=1}^{k} \log \sigma(-v_{n_i}'^{\top} v_c)$$

where $n_1 \dots n_k \in V$ are negative examples drawn iid from some noise distribution P_n over V. The gradients of \mathcal{L} with respect to the target (v'_{w_o}) , negative target (v'_{n_i}) , and average context source (v_c) embeddings are:

$$\frac{\partial \mathcal{L}}{\partial v'_{w_{O}}} = (\sigma(v'_{w_{O}}^{\top} v_{c}) - 1)v_{c}$$

$$\frac{\partial \mathcal{L}}{\partial v'_{n_{i}}} = \sigma(v'_{n_{i}}^{\top} v_{c})v_{c}$$

$$\frac{\partial \mathcal{L}}{\partial v_{c}} = (\sigma(v'_{w_{O}}^{\top} v_{c}) - 1)v'_{w_{O}} + \sum_{i=1}^{k} \sigma(v'_{n_{i}}^{\top} v_{c})v'_{n_{i}}$$
(1)

and by the chain rule with respect to a source context embedding:

$$\frac{\partial \mathcal{L}}{\partial v_{w_j}} = \frac{1}{C} [(\sigma(v'_{w_o}{}^{\top}v_c) - 1)v'_{w_o} + \sum_{i=1}^k \sigma(v'_{n_i}{}^{\top}v_c)v'_{n_i}]$$

However, the CBOW negative sampling implementations in word2vec.c⁴ and Gensim⁵ incorrectly update each context vector by Eq. (1), without normalizing by the number of context words. In fact, this error has been pointed out in several Gensim issues.⁶

Why does this matter? Aside from being incorrect, this update matters because:

⁴https://github.com/tmikolov/word2vec/blob/20c129af10659f7c50e86e3be406df663beff438/ word2vec.c#L483

⁵In fact, it appears that normalization by number of context words is only done for the "sum variant" of CBOW: https://github.com/RaRe-Technologies/gensim/blob/master/gensim/models/word2vec_inner.pyx#L455-L456.

⁶https://github.com/RaRe-Technologies/gensim/issues/1873, https: //github.com/RaRe-Technologies/gensim/issues/697.

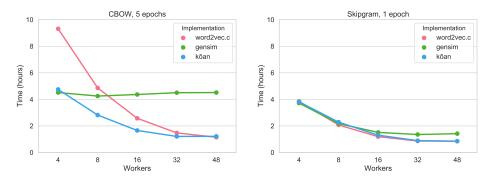


Figure 1: Hours to train CBOW (left) and SG (right) embeddings as a function of number of worker threads for different Word2vec implementations.

- 1. In both Gensim and word2vec.c, the width of the context window is randomly sampled from 1,..., C_{\max} for every target word. This means that context embeddings which were averaged over wider context windows will experience a larger update than their contribution, relative to context embeddings averaged over narrower windows. As a consequence, the norm of the source embeddings increases with the context size (Appendix B).
- 2. One might think that scaling of the source vector updates will have little effect on the resulting embeddings, as this stochastic scaling can be folded into the learning rate. However, recall that the set of parameters for the CBOW model is $\theta = [v; v']$. Now it is clear that by scaling the update for source and not target embeddings, we are no longer taking a step in the direction of the negative stochastic gradient, and our computation of the stochastic gradient is no longer an unbiased estimate of the true gradient. See Appendix C for an analysis of how the incorrect gradient update relates to the correct one as a function of CBOW hyperparameters.

In addition to implementing the correct gradient for CBOW training, we also use the alias method for constant time, linear memory negative sampling (Appendix D).

3 Experiments

We evaluated CBOW and SG embeddings as well as recorded the time it took to train them under Gensim and our implementations. Unless otherwise noted, we learn word embeddings on the entire Wikipedia corpus. The corpus was tokenized using the PTB tokenizer with default settings, and words occurring fewer than ten times were dropped. Training hyperparameters were held fixed for each set of embeddings: negative sampling rate 5, maximum context window of 5 words, number of training epochs 5, and embedding dimensionality 300.

We found that the default initial learning rate in Gensim, 0.025, learned strong SG embeddings. However, we swept separately for CBOW initial learning rate for Gensim and our implementation. We swept over initial learning rate in $\{0.025, 0.05, 0.075, 0.1\}$ selecting 0.025 to learn Gensim CBOW embeddings and 0.075 for kōan. We selected learning rate to maximize average performance on the intrinsic evaluation tasks. We believe that Gensim requires a smaller learning rate for CBOW, because a smaller learning rate is more likely to reduce the stochastic loss, since the incorrect update is still a descent direction, although not following the negative stochastic gradient (Appendix C).

3.1 Training time

Figure 1 shows the time to train each set of embeddings as a function of number of worker threads on the tokenized Wikipedia corpus. All implementations were benchmarked on an Amazon EC2 c5.metal instance (96 logical processors, 196GB memory) using time, and embeddings were trained with a minimum token frequency of 10 and downsampling frequency threshold of 10^{-3} . We benchmark kōan with a buffer of 100,000 sentences. We trained CBOW for five epochs and SG for a single epoch, as it is much slower. Gensim seems to have trouble exploiting more worker threads when training CBOW, and both *word2vec.c* and koan learn embeddings faster. *word2vec.c* achieves slightly better scaling than koan during CBOW training (68m46s vs. 72m57s for 48 threads), although koan is faster with fewer workers (e.g., 559m0s vs. 284m58s for 4 threads and 88m28s vs. 72m29s for 32 threads). Although we did not comprehensively benchmark SG training for 5 epochs, we found that training SG embeddings for 5 epochs with 48 threads took koan 3.31 times as long as training CBOW.

3.2 Evaluation

We evaluated CBOW and SG embeddings from kōan and Gensim on several tasks. We first evaluated each intrinsically on a battery of similarity and analogy tasks. We also evaluated them downstream on a handful of GLUE tasks as well as using them in CoNLL03 English named entity recognition (NER) sequence tagger.

Intrinsic Evaluation We evaluated embeddings intrinsically using the MEN, WS353, MIXED, and SYNT word similarity and analogy tasks as described in Levy and Goldberg [2014]. We also evaluate on the Stanford rare words analogy task, RW [Luong et al., 2013]. We evaluated analogy tasks according to top-1 accuracy and similarity tasks using Spearman's rank correlation coefficient. Table 1 shows that CBOW embeddings trained with our package achieve similar intrinsic performance to SG embeddings, surpassing SG embeddings for the *rw* and *syn* tasks. On the other hand, CBOW embeddings trained by Gensim achieve much worse performance than SG.

Gensim	SG	0.722	0.721	0.468	0.728	0.825	0.693
							0.075
Genshin	CBOW	0.615	0.692	0.432	0.699	0.791	0.646
1	SG	0.728	0.727	0.449	0.736	0.830	0.694
kōan	CBOW	0.723	0.727	0.480	0.770	0.834	0.707

Table 1: Intrinsic evaluation of Wikipedia-trained word2vec embeddings. Spearman's rank correlation coefficient is reported for the word similarity tasks: wordsim353, men, and rw, and accuracy is reported for the analogy tasks: syn and mixed. AVG is the average across all five tasks.

GLUE Evaluation We also evaluated embeddings extrinsically on three GLUE tasks: SST-2, QNLI, and MNLI. We evaluate a given set of embeddings at these tasks similar to what is done in Wang et al. [2018], by using the frozen pre-trained word embeddings in a neural classifier. Words that were out of vocabulary are represented with a zero embedding vector. We use a two layer BiLSTM with 1024 hidden layer width, and a final projection layer. For the NLI tasks, we encode each sequence with an independent BiLSTM encoder. If the embeddings of sequence 1 and 2 are v and w, respectively, then a prediction is made using a multilayer perceptron over $[v; w; v - w; v \odot w]$ with a single 512 unit hidden layer. This is identical to the NLI classifier described in Wang et al. [2018]. We performed a random search over dropout rate $\in [0.0, 0.7]$ and learning rate $\in [10^{-6}, 10^{-2}]$ with a budget of ten runs. All models are trained for up to 100 epochs with a patience of 2 epochs for early stopping. The sampled hyperparameters were shared across all word embeddings. Development and test set performance for each set of embeddings is reported in Table 2. We also compare performance against 300-dimensional GloVe embeddings [Pennington et al., 2014] pre-trained on Wikipedia and Gigaword 5 and random embeddings sampled from a standard normal distribution as baselines.

Package	Objective	SST-2	QNLI	MNLI-m	MNLI-mm
Baselines	Random $\mathcal{N}(0,1)$	83.49/81.4	63.88/63.9	61.41/60.3	61.41/59.6
	GloVe	85.09/83.6	66.37/67.7	66.93/66.7	66.93/66.1
Gensim	SG	86.93/85.6	69.39/67.9	68.02/67.3	68.02/67.9
	CBOW	88.07/86.7	69.06/70.7	68.15/68.2	68.15/66.9
kōan	SG	86.24/84.5	69.06/68.2	68.20/67.4	68.20/67.7
	CBOW	88.42/85.3	68.17/68.6	69.22/68.4	69.22/68.6

Table 2: Table 2: Percent accuracy of word embeddings on the dev/test sets of the SST, QNLI, and MNLI GLUE tasks. In the case of MNLI, development accuracy is averaged over the matched and mismatched development sets, which is also used for model selection. Test performance is reported separately for matched and mismatched domains.

NER Evaluation Finally, we also evaluated CBOW embeddings on the English section of the CoNLL 2003 NER task. For this task we considered a single-layer BiLSTM with a 256-dimensional hidden layer as the sequence tagger. We evaluated embeddings under two settings: one setting where word embeddings were frozen, and one where they were finetuned during tagger training. We used the same set of hyperparameters sampled in the GLUE evaluation for model selection. Models were selected based on development F1 as computed by the CoNLL evaluation script. Table 3 contains NER performance for each set of word embeddings.

		Frozen	Finetuned		
Package	Objective	Development	Test	Development	Test
	Random	83.6	75.4	83.0	74.3
Gensim	SG	92.5	88.4	92.9	88.2
Gensiin	CBOW	90.1	84.4	90.0	85.3
1	SG	92.5	88.2	92.9	88.0
kōan	CBOW	92.3	87.8	92.3	87.4

Table 3: Percent F1 on the CoNLL 2003 English NER heldout sets for each set of word embeddings.

4 Discussion

The Gensim-trained CBOW embeddings achieve better test accuracy on SST-2 despite achieving similar performance on the development set as $k\bar{o}an$ -trained CBOW embeddings. Gensim CBOW embeddings also outperform $k\bar{o}an$ on QNLI. However, performance on MultiNLI is slightly different. In this case, $k\bar{o}an$ CBOW embeddings are almost 2% more accurate than Gensim embeddings when evaluated on the out of domain test set. For these GLUE tasks, it is unclear whether CBOW embeddings learned by $k\bar{o}an$ are universally more performant than those learned by Gensim. We hypothesize this may be due to the susceptibility of models overfitting to the development set (especially since our classifier has 1024 dimensional hidden layers).

The relative performance of Gensim and $k\bar{o}an$ -trained CBOW embeddings is clearer at the NER task. In this case, test performance of $k\bar{o}an$ CBOW embeddings is within 1% F1 to SG embeddings, while Gensim CBOW embeddings suffer up to 4% F1 test performance relative to SG.

We find that, when trained with the correct update, CBOW can learn embeddings that are as performant as SG in less than a third of the training time. We hope others will consider training CBOW instead of SG when learning Word2vec embeddings. kōan can be found at https: //github.com/bloomberg/koan.

References

- Piotr Bojanowski, Edouard Grave, Armand Joulin, and Tomas Mikolov. Enriching word vectors with subword information. *Transactions of the Association for Computational Linguistics*, 5:135–146, 2017.
- Stephen P Boyd and Lieven Vandenberghe. Convex optimization. Cambridge university press, 2004.
- Jacob Devlin, Ming-Wei Chang, Kenton Lee, and Kristina Toutanova. Bert: Pre-training of deep bidirectional transformers for language understanding. In Proceedings of the 2019 Conference of the North American Chapter of the Association for Computational Linguistics: Human Language Technologies, Volume 1 (Long and Short Papers), pages 4171–4186, 2019.
- Omer Levy and Yoav Goldberg. Neural word embedding as implicit matrix factorization. In Advances in neural information processing systems, pages 2177–2185, 2014.
- Minh-Thang Luong, Richard Socher, and Christopher D Manning. Better word representations with recursive neural networks for morphology. In *Proceedings of the Seventeenth Conference on Computational Natural Language Learning*, pages 104–113, 2013.
- Mikolov. Google Code Archive: word2vec, 2013. https://code.google.com/archive/ p/word2vec/.
- Tomas Mikolov, Kai Chen, Greg Corrado, and Jeffrey Dean. Efficient estimation of word representations in vector space. *arXiv preprint arXiv:1301.3781*, 2013a.

- Tomas Mikolov, Ilya Sutskever, Kai Chen, Greg S Corrado, and Jeff Dean. Distributed representations of words and phrases and their compositionality. In *Advances in neural information processing systems*, pages 3111–3119, 2013b.
- Matteo Pagliardini, Prakhar Gupta, and Martin Jaggi. Unsupervised learning of sentence embeddings using compositional n-gram features. In *Proceedings of the 2018 Conference of the North American Chapter of the Association for Computational Linguistics: Human Language Technologies, Volume 1 (Long Papers)*, pages 528–540, New Orleans, Louisiana, June 2018. Association for Computational Linguistics. doi: 10.18653/v1/N18-1049. URL https://www.aclweb.org/anthology/N18-1049.
- Jeffrey Pennington, Richard Socher, and Christopher D Manning. Glove: Global vectors for word representation. In *Proceedings of the 2014 conference on empirical methods in natural language processing (EMNLP)*, pages 1532–1543, 2014.
- Radim Rehůřek and Petr Sojka. Software Framework for Topic Modelling with Large Corpora. In *Proceedings of the LREC 2010 Workshop on New Challenges for NLP Frameworks*, pages 45–50, Valletta, Malta, May 2010. ELRA. http://is.muni.cz/publication/884893/en.
- Erik F Sang and Fien De Meulder. Introduction to the conll-2003 shared task: Languageindependent named entity recognition. arXiv preprint cs/0306050, 2003.
- Karl Stratos, Michael Collins, and Daniel Hsu. Model-based word embeddings from decompositions of count matrices. In Proceedings of the 53rd Annual Meeting of the Association for Computational Linguistics and the 7th International Joint Conference on Natural Language Processing (Volume 1: Long Papers), pages 1282–1291, 2015.
- Michael D Vose. A linear algorithm for generating random numbers with a given distribution. *IEEE Transactions on software engineering*, 17(9):972–975, 1991.
- Alastair J Walker. New fast method for generating discrete random numbers with arbitrary frequency distributions. *Electronics Letters*, 10(8):127–128, 1974.
- Alex Wang, Amanpreet Singh, Julian Michael, Felix Hill, Omer Levy, and Samuel Bowman. Glue: A multi-task benchmark and analysis platform for natural language understanding. In Proceedings of the 2018 EMNLP Workshop BlackboxNLP: Analyzing and Interpreting Neural Networks for NLP, pages 353–355, 2018.

A Versions of Gensim and word2vec.c

We compare against the Gensim implementation ⁷ at commit

```
27bbb7015dc6bbe02e00bb1853e7952ac13e7fe0
```

and the word2vec.c implementation⁸ at commit

e092540633572b883e25b367938b0cca2cf3c0e7

which are the most recent commits at the time of writing.

B CBOW Embedding Norm

If we train embeddings using the correct implementation of CBOW, the l_2 norms of target and source vectors are unaffected by the width of the context window (Table 4). With the faulty implementation Equation (1), the source vector norms increase as a function of the maximum context window width. Growing source norms can be a problem during learning, as larger embedding norms can easily lead to saturated sigmoid activations, effectively halting learning. This problem is further exacerbated by fast implementations of CBOW and SG that approximate the sigmoid activation function by a piecewise linear function. In these approximations, when the logit is above or below some threshold (e.g., 6 and -6 for word2vec.c) and the prediction agrees with ground truth, the gradient for this example is not back-propagated at all.

	Corre	ct (avg)	Incorrect (sum)		
Context width	Mean target norm	Mean source norm	Mean target norm	Mean source norm	
2	2.83	1.99	3.24	3.36	
5	2.81	1.77	3.53	4.26	
10	2.80	1.61	3.55	5.17	
20	2.80	1.47	3.43	6.20	
40	2.80	1.38	3.29	7.22	

Table 4: Average target and source vector norms as a function of context width for the correct and incorrect implementations of CBOW. All embeddings were trained for five epochs over a one million sentence sample of the Wikipedia corpus.

C Analysis of the Incorrect CBOW Gradient

Relationship to correct CBOW update Although the incorrect CBOW update for source and target embeddings points in a different direction than the SGD update, this is still a descent direction for the CBOW loss. In other words, taking a sufficiently small step in this direction will reduce the stochastic loss. This can be easily seen by:

$$D = \left(\frac{CI_{dC}}{0} | \frac{0}{I_{d(k+1)}}\right)$$

$$\delta v = \left[\frac{\partial \mathcal{L}}{\partial v_{w_1}}; \dots; \frac{\partial \mathcal{L}}{\partial v_{w_C}}\right]$$

$$\delta v' = \left[\frac{\partial \mathcal{L}}{\partial v'_{n_1}}; \dots; \frac{\partial \mathcal{L}}{\partial v'_{n_k}}; \frac{\partial \mathcal{L}}{\partial v'_{w_O}}\right]$$

$$\delta \theta = \left[\frac{\partial \mathcal{L}}{\partial v}; \frac{\partial \mathcal{L}}{\partial v'}\right]$$

$$\delta \tilde{\theta} = D \left(\delta \theta\right)$$
(2)

⁷https://github.com/RaRe-Technologies/gensim/blob/develop/gensim/ models/word2vec.py

⁸https://github.com/tmikolov/word2vec/

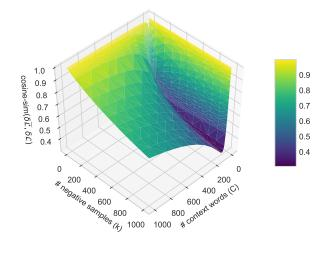


Figure 2: Cosine similarity of incorrect to correct stochastic gradient as a function of C and k assuming that the norm of the gradient with respect to each embedding is fixed to a shared constant. The minimum cosine similarity displayed in this plot is 0.303.

where d is the word embedding dimensionality, D is a diagonal matrix that scales the gradient with respect to each context word by C, and leaves the gradient with respect to the negative sampled target words and true target word unchanged. $\delta\theta$ and $\delta\tilde{\theta}$ denote the correct and incorrect gradients of the loss, respectively, with respect to source and target embeddings. Since all diagonal entries on D are strictly positive, D is positive definite. Therefore, if $\|\delta\theta\| > 0$ then $(-\delta\tilde{\theta})^T \delta\theta < 0$ and $-\delta\tilde{\theta}$ is a descent direction for the stochastic loss [Boyd and Vandenberghe, 2004].

Even though the incorrect negative gradient is guaranteed to be a descent direction, the angle between this descent direction and the negative gradient can be influenced by the number of negative samples and the number of context words to average over. For the sake of simplicity, suppose that the gradient of the loss with respect to each source and target embedding has the same norm: $\forall j \in \{1, \ldots, C\}, i \in \{1, \ldots, k\} : \|\frac{\partial L}{\partial v_{w_j}}\|_2^2 = \|\frac{\partial L}{\partial v'_{n_i}}\|_2^2 = \alpha$. Then the cosine similarity between the incorrect and correct gradient can be written as:

$$\operatorname{cosine-sim}(\widetilde{\delta\theta}, \delta\theta) = \frac{(\widetilde{\delta\theta})^T \delta\theta}{\|\widetilde{\delta\theta}\|_2 \|\delta\theta\|_2}$$
$$= \frac{(C^2 + k + 1)\alpha}{\sqrt{(C^3 + k + 1)\alpha}\sqrt{(C + k + 1)\alpha}}$$
$$= \frac{(C^2 + k + 1)}{\sqrt{(C^3 + k + 1)(C + k + 1)}}$$
(3)

We can better understand how the angle between the incorrect and correct gradient varies as a function of number of context words and negative samples by looking at a plot of this function (Figure 2). What this plot makes clear is that for a moderate number of context words (around 10, which corresponds to a maximum context window of 5), the incorrect stochastic gradient can differ significantly from the true gradient as the number of negative samples increases. However, for sensible settings of $C, k \leq 20$, the minimum cosine similarity is 0.68, achieved by C = 9 and k = 20, with 0.82 cosine similarity with C = 5 and k = 5 (typical for word2vec training). Because of this, the CBOW update bug may have gone unnoticed. If one were to sample a large number of negatives, then the bug may have been more apparent.

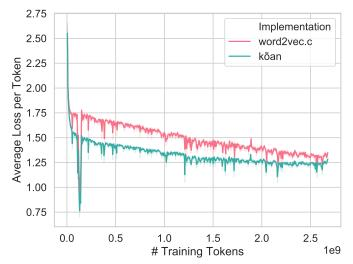


Figure 3: Average negative sampling loss per token for every batch of 5 million tokens for a single epoch of CBOW training on Wikipedia. The shaded region corresponds to the 95% bootstrapped confidence interval over average token loss computed on 100K token batches.

Nevertheless, we find that koan tends to push training loss down more quickly than word2vec.c, even with the realistic setting of sampling 5 negative samples per token and using a context size of 5 (Figure 3).

D Alias Method for Negative Sampling

For the sake of computational efficiency, we chose to implement the negative sampler using Vose's alias method for constant time sampling from a discrete distribution Vose [1991]. Standard implementations of discrete sampling rely on binary search of a sorted probability vector which has logarithmic complexity with respect to the vocabulary size. With Vose's alias method, the probability mass over the vocabulary is partitioned into V equally probable buckets, where V is the size of the vocabulary, and each bucket is itself partitioned into two sub-buckets which need not be equally probable. Sampling using this data structure then boils down to selecting one of the buckets at random – a constant time operation given that they are all equally likely – followed by selecting which word in the two sub-buckets to return – also constant time. Figure 4 displays the time taken by our alias sampler against GCC's *std::discrete_distribution* to sample ten million words as a function of vocabulary size. Although alias sampling takes slightly longer as the size of the vocabulary increases, this is likely driven by cache misses, and pales against the penalty for sampling with the standard sampler when vocabulary size is at least 10^6 . For a large training corpus with a large vocabulary, (such as the Wikipedia corpus, which contains over three billion tokens from millions of token types), the choice in sampler can measurably reduce training time.

It is worth noting that word2vec.c also uses constant time sampling. It does so by constructing a 100 million entry table of word indices, where each word fills a number of entries proportional to its probability under the noise distribution. Sampling is a matter of selecting one of these 100 million entries uniformly at random. Although this is an efficient data structure for sampling negatives, it is unclear how well this approach would scale to large vocabulary sizes with a power law frequency distribution. For instance, the probability of rare words would be distorted more than frequent words. Alias sampling, on the other hand, faithfully preserves the noise distribution.

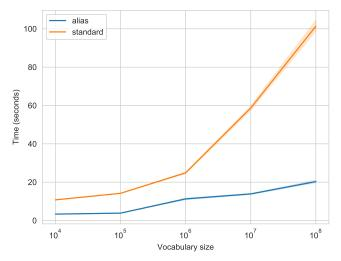


Figure 4: Number of seconds to sample 10M words as a function of vocabulary size. Timings are averaged over five runs. Distribution over words for each vocabulary size was randomly generated, where the unnormalized probability of each word was drawn from $0, \ldots, 9999$.