ROS for Human-Robot Interaction

Youssef Mohamed University of the West of England Bristol Robotics Laboratory Bristol, UK os19105@bristol.ac.uk Séverin Lemaignan University of the West of England Bristol Robotics Laboratory Bristol, UK severin.lemaignan@brl.ac.uk

Abstract—Integrating real-time, complex social signal processing into robotic systems - especially in real-world, multi-party interaction situations - is a challenge faced by many in the Human-Robot Interaction (HRI) community. The difficulty is compounded by the lack of any standard model for human representation that would facilitate the development and interoperability of social perception components and pipelines. We introduce in this paper a set of conventions and standard interfaces for HRI scenarios, designed to be used with the Robot Operating System (ROS). It directly aims at promoting interoperability and re-usability of core functionality between the many HRI-related software tools, from skeleton tracking, to face recognition, to natural language processing. Importantly, these interfaces are designed to be relevant to a broad range of HRI applications, from high-level crowd simulation, to grouplevel social interaction modelling, to detailed modelling of human kinematics. We demonstrate these interface by providing a reference pipeline implementation, packaged to be easily downloaded and evaluated by the community.

Index Terms—Human-robot interaction, ROS, Social Signal Processing

I. INTRODUCTION

Social signal processing (both signal detection, and signal interpretation) is a fundamental task in Human-Robot Interaction (HRI). Traditionally, this task is approached through social signal processing *pipelines*: a combination of software modules, that each implement a stage of signal processing, and feed their output to the next module. This pipelinebased approach is common in robotics, for instance for 2D navigation¹, or 3D image processing². The Robotic Operating System (ROS) [18] has played an instrumental roles in enabling quick and iterative design and implementation of such processing pipelines, by standardizing loosely coupled data streams (ROS's topics) and corresponding datatypes (ROS's messages). And indeed, ROS is today used pervasively in the academic and industrial robotic communities, as the goto solution to create real-time data processing pipelines for complex, real-world sensory information.

Surprisingly, no single effort has been successful creating a similar, broadly accepted interfaces and pipelines for the HRI domain. As a result, many different implementations of common tasks (skeleton tracking, face recognition, speech processing, etc.) cohabit, with their own set of interfaces and conventions. More concerning for the development of decisional architectures for interactive autonomous robots, the existing software modules are not designed to work together: a skeleton tracker would typically estimate 3D poses of bones, without offering any interface for, eg a facial expression recognizer, to access the face's pixels. A common consequence is that *matching* a 3D body pose to its corresponding face requires a third-party module, whose role is to *track* detected skeletons, detected faces (also in case of temporary occlusions), and associate them. How this 'association' is then published and shared with the rest of the architecture is effectively implementation-dependent. Note that we take here the example of matching bodies to facial expression, but the same could be said of voice processing, speech, gaze estimation, head poses, etc.

The lack of a ROS standard for HRI can be explained both by the relative lack of maturity of some of the underlying detection and processing algorithms (for instance, 3D skeleton tracking is a less mature technology than SLAM algorithms used in 2D navigation pipelines), but also by the sheer complexity of HRI pipelines. Besides the body/face matching issue mentioned above, we can also mention the highly variable scale (or granularity) at which humans are required to be modeled, depending on the application: from simple, abstract 3D positions in high-level crowd simulation, to group-level social interaction modelling (that would for instance require accurate gaze modelling), to accurate modelling of human kinematics, for eg kinaesthetic teleoperation or Learning for Demonstration. Also, contrary to most of the objects and situations traditionally encountered in robotics, humans are bodies that are typically not known prior to runtime, and are highly dynamic: it is commonly expected that they will appear and disappear from the robot sensory space multiple times during a typical interaction. This transient nature causes various issues, including a need for robust tracking, re-identification, managing a history of known people, etc.

In order to provide robust, complete foundations on which to address these issues, we present in this article the *ROS4HRI* framework, aiming at:

 Identifying, designing and implementing an appropriate, ROS-based *representation system* for humans, both appropriate for a broad range of HRI applications (from a single individual to crowds), and practical with respect to available tools for social signal processing;

¹http://wiki.ros.org/navigation

²http://wiki.ros.org/ecto

• The specification of a reference processing pipeline, that effectively implement a modular, loosely-coupled framework for social signal processing, able to integrate multiple modalities when available, and scalable from a single user to large groups.

Alongside these two specifications, we also present an open-source implementation of the ROS4HRI framework, that currently covers a subset of the specifications, namely the 3D tracking and matching of skeletons and faces in groups of up to about 10 people. The main open-source code repository can be found here: github.com/ros4hri/ros4hri.

Achieving these goals will allow much better collaboration between projects and allow a reduction in duplicate efforts to implement the same functionality.

The remaining of the article is structured in the following way: we review next previous work pertaining to ROS and HRI; we then introduce our human model (made of four components: the body, the face, the voice and the person); we present next the ROS implementation of our model, a combination of a limited set of new, HRI ROS messages, and a particular topic structure; we then present a specification of the HRI pipeline, and finally introduce a reference implementation, validated on a small dataset of naturalistic social interactions.

II. RELATED WORK

Social signal processing in robotics is a broad topic, and we do not review here specific algorithms (we can refer the interested reader to [4] as an introduction to social signal processing, and to the numerous surveys already published on specific social signals processing techniques).

We look hereafter first into some significant *non-ROS* social signal processing approaches, then we cover the (limited) early attempts at creating ROS interfaces for HRI, and finally, we discuss a few ad-hoc projects which used ROS for HRI, without attempting to build a generic, application-agnostic framework out of it.

A. Approaches to social signal processing in HRI

Several frameworks have been developed over the years for HRI; for example, [8] introduced the human-robot interaction operating system (HRI/OS). HRI/OS is an architecture that allows cooperation between humans and robots. The HRI/OS supported peer-to-peer dialogue, and the architecture introduced a way to assign tasks to the agents. The agent is able to ask for help if needed from the human, based on the information programmed into the robot about the human. HRI/OS lacked a higher level of autonomy, as it does not collect information about humans. Nonetheless, it introduced the idea of creating a framework for HRI.

The LAAS architecture for social autonomy [15] is another framework featuring real-time modelling of human interactors. SHARY, their architecture controller, aimed to enhance the collaboration between humans and robots by introducing a layered architecture for decision planning. Nonetheless, the framework also considered the human's position and gaze direction, which had a direct effect on the decision planning process that the robot had to compute.

All the discussed frameworks focused mainly on developing the decision planning architecture with little focus on the human's social signals (i.e. body language, emotional speech, facial expressions) and underlying behaviour. Therefore, The Social Signal Interpretation (SSI) framework [21] has introduced an approach, that social signals can be recorded, analyzed and classified in real-time. The patch-based design of the SSI allows numerous types of sensors to be integrated with the ability for all of them to work in parallel and synchronize the input signals. Furthermore, SSI supports the use of machine learning models, as it has a graphical user interface which aids in the process of annotating the data and then integrating the models created in the data extraction process.

B. ROS and HRI

Only a few attempts have been made in the literature to utilize ROS as a social signal extraction method, often focusing in one type of social signals, ignoring the others due to their complexity.

To the best of our knowledge, only two ROS projects have attempted to create a stand-alone toolset for HRI: the people³ package, originally developed by Panto-faru in 2010-2012 (last code commit in 2015), and the $cob_people_perception^4$ package [3], developed in 2012-2014 in the frame of the EU project ACCOMPANY (and still maintained).

Neither of these two attempts is however generic in the sense that they propose a complete, multi-modality, technology-agnostic approach: the people package had a narrow scope (leg tracking and face tracking), and the cob_people_perception stack is mainly built around the Kinect hardware and NITE software library. However, some of the HRI ROS messages we introduce hereafter have roots in these two early attempts.

On the matter of representing the human body using ROS conventions, we draw our naming conventions from the work done in humanoid robots. Specifically, the ROS REP-120⁵ partially defines a naming convention for humanoid robots that we follow here to a large extend.

The Human-Robot Interaction toolkit [13] (HRItk) is another ROS package for speech processing. This is done by integrating several natural language modules, like speech detection and recognition, natural language understanding and dialogue state analysis. HRItk also has two basic models for gesture recognition and gaze tracking, both of which were basic concepts and are not maintained in the toolkit. Nonetheless, the toolkit provided an efficient architecture for NLP using ROS, and was the bases of other architectures in the literature [22] [16]. On the other hand, it does not cover

³https://wiki.ros.org/people

⁴http://wiki.ros.org/cob_people_detection

⁵https://www.ros.org/reps/rep-0120.html

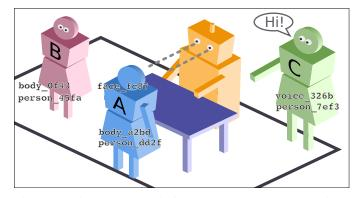


Fig. 1: In this situation: A is facing the robot: A gets a unique faceID, a unique bodyID, and a unique personID; B's body is visible to the robot, but not the face: B only gets a bodyID and personID; C is not seen, but heard: C gets a voiceID and a personID.

the uses of other social signals, like body language and facial expressions.

C. Ad-hoc ROS-based pipelines for HRI

There are several projects that are being discussed in the literature that are trying to achieve an integration between the spatio-tempo awareness of a robot and the social understanding of social situations. For example, STRANDS has been covering a range of issues in the HRI field, from world mapping to human activity recognition. Nonetheless, in their paper [10], attempt has been made to integrate a robot in physical therapy sessions for older adults with dementia. The approach was successful and the robot was able to have some positive effects on the patients while being partially controlled by the therapist through using cards with instructions for the robot. Nonetheless, the approach concluded that, a better understanding of the patients was needed when they were trying to interact with the robot, as most of them found it hard to use a touch screen for communication. Hence, the use of better understanding of group dynamics and the relationship between the therapist and the patient would make the interaction significantly easier than the robot being highly dependant on the cards shown to it by the therapist. Similarly, the POETICON++ project aims to achieve similar aims and covers several aspect of HRI, but mainly focusing on natural language processing [1], [20]. However, several publications also focused on discussing cognitive abilities for social interactions [7], [17]. The project shows the significance of having an understanding of social situations and the uses for such cognitive abilities in HRI.

III. THE ROS4HRI HUMAN MODEL

A. The four human identifiers

To accommodate existing tools and technique used to detect and recognize humans, the representation of a person is built on a combination of 4 unique identifiers: a face identifier, a body identifier, a voice identifier and a person identifier. These four identifiers are not mutually exclusive, and depending on the requirements of the application, the available sensing capabilities, and the position/behaviour of the humans, only some might be available for a given person, at a given time (see Figure 1).

a) Face identifier: The face identifier is a unique ID (UUID) that identifies a detected face. This UUID is typically generated by the face detector/head pose estimator upon face detection. There is a one-to-one relationship between this face ID and the estimated 6D pose of the head, represented as a ROS TF frame named $face_<faceID>$ (cf below for details regarding the face frame conventions). Importantly, this ID is **not persistent**: once a face is lost (for instance, the person goes out of frame), its ID is not valid nor meaningful any more. In particular, there is no expectation that the face detector will attempt to recognise the face, to re-assign the same face ID if the person re-appears.

At any given time, the list of tracked faces is published under the humans/faces/tracked topic.

b) Body identifier: The body identifier is similar to the face ID, but for a person's skeleton. It is typically created by the skeleton tracker upon detection of a skeleton. Like the face ID, the body ID is **not persistent** and is valid only as long as the specific skeleton is tracked by skeleton tracker which initially detected it. The corresponding TF frame is body_
bodyID>, and TF frames associated to each of the body parts of the person are suffixed with the same ID (cf below).

The list of tracked skeletons is published under the humans/bodies/tracked topic.

c) Voice identifier: Likewise, a voice separation module should assign a unique, non-persistent, ID for each detected voice.

The list of tracked skeletons is published under the humans/voices/tracked topic.

d) Person identifier: Finally, the person identifier is a unique ID **permanently** associated with a unique person. This agent ID should assigned by a module able to perform person identification (face recognition module, voice recognition module, sound source localization + name, identification based on physical features like height/age/gender, person identification based on pre-defined features like the colour of the clothes, etc.) This ID is meant to be persistent so that the robot can recognize people across encounters/sessions.

When meaningful, a TF frame must be associated with the agent ID, named person_<personID>. Due to the importance of the head in human-robot interaction, the person_<personID> frame is expected to be placed as close as possible to the head of the human. If neither the face nor the skeleton is tracked, the person_<personID> frame might be located to the last known position of the human or removed altogether if no meaningful estimate of the human location is available. We detail below the rules associated to the person_<personID> frame.

e) Interactions between the different identifiers: Table I presents examples of the various possible combination of identifiers, with the corresponding interpretation.

TABLE I: Interpretation of different identifiers combinations (note that	, for brevity, not all	possible combinations a	are presented)
--	------------------------	-------------------------	----------------

Face ID	Body ID	Voice ID	Person ID	Interpretation
24ac	Ø	Ø	Ø	Face detected - random id 24ac assigned - corresponding TF frame face_24ac is published.
d73b	Ø	Ø	Ø	Face detected (possibly a re-detection of a previous one) - random id d73b assigned + frame published.
ø	37ef	Ø	Ø	Skeleton detected - id 37ef assigned + frame body_37ef published.
d73b	37ef	Ø	Ø	A face/body matcher associated the face and the skeleton together.
Ø	Ø	Ø	9d8a	Person 9d8a is known, but not associated with any face, body or voice. Note that TF frame person_9d8a might nevertheless exist (for instance, the last known position of the human).
d73b	Ø	Ø	9d8a	Face d73b is associated to person 9d8a. Typical result of successful face recognition.
96f1	Ø	Ø	9d8a	Person 9d8a is now associated to face 96f1: this new association might come from the face tracker losing track of a previous face, thus re-assigning a different id to the face. The newly assigned face is however recognized by the face recognition module as being person_9d8a.
96f1	37ef	Ø	9d8a	The human 9d8a is fully tracked: both the head and the body are detected.
ø	Ø	ab7f	baf0	A voice has been isolated, and assigned to a new (likely unseen) person baf0
ø	Ø	Ø	Ø	This is not permitted: at least one identifier must exist.

IV. ROS IMPLEMENTATION

A. Topics structure

Our implementation exposes social signals using a specific structure of ROS topics, and introduce a limited number of new ROS messages.

We propose the following rules to present human perceptions in a ROS system:

- all topics are grouped under the global namespace /humans
- 2) five sub-namespaces are available:
 - /humans/faces
 - /humans/bodies
 - /humans/voices
 - /humans/persons
 - /humans/interactions
- 3) the first four (/faces, /bodies, /voices, /persons) expose one sub-namespace per face, body, voice, person detected, named after the corresponding id: for instance, /humans/faces/<faceID>/. In addition, they expose a topic /tracked where the list of currently tracked faces/bodies/voices/persons is published.

The structure of each sub-namespace is presented in Table II.

B. The hri_msgs ROS messages

Table III lists the newly introduced ROS messages for HRI. They are regrouped in the hri_msgs ROS package.

C. Human kinematic model

URDF⁶ is the XML-based language used by ROS to represent kinematic models. Besides visualization, URDF models are used by several ROS tools to reason about the kinematic of



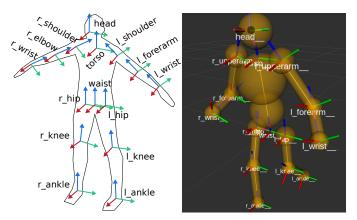


Fig. 2: Left: the 15 links defined on the human body. Frames orientations and naming are based on REP-103 and REP-120. Right: the URDF kinematic model, viewed in RViz.

systems (for instance, for motion planning or grasp planning). In order to leverage these tools, we adopt a URDF-centric approach to human kinematics.

However, unlike robots (whose kinematic models are usually fixed, and known beforehand), humans anatomies do vary, and in principle, each person would require a unique kinematic model, reflecting her/his individual height, weight, etc.

We model individual difference by generating on-the-fly custom URDF models every time a person is detected, using the person's observed height as the main parameter, from which other dimensions (like the shoulder-to-shoulder width, the waist width, and the length of the limbs) are derived, based on standard models of anthropometry.

The generated URDF model is then published on the ROS parameter server (using the bodyID unique identifier), making it available to the rest of the ROS network.

The URDF model is used in combination with the computed joint state of each tracked body to then generate a

TABLE II: Topic structure for human-related signals (the newly introduced hri_msgs message types are visible in the *Message type* column)

/humans/faces/ <faceid> (for instance, /humans/faces/bf3d)</faceid>			
Name	Message type	Description	
/roi /landmarks /facs /expression	sensor_msgs/RegionOfInterest hri_msgs/FacialLandmarks hri_msgs/FacialActionUnits hri_msgs/Expression	Region of the face in the source image The 2D facial landmarks extracted from the face The presence and intensity of facial action units found in the face The expression recognised from the face	

/humans/bodies/<bodyID>

Name	Message type	Description
/roi	sensor_msgs/RegionOfInterest	Region of the whole body in the source image
/skeleton2d	hri_msgs/Skeleton2D	The 2D points of the detected skeleton
/attitude	hri_msgs/BodyAttitude	Recognised body attitude or gesture

(see below for 3D skeletons and poses, which are represented through TF frames)

/humans/voices/<voiceID>

Name	Message type	Description
/audio	audio_msgs/AudioData	Separated audio stream for this voice
/features	hri_msgs/AudioFeatures	INTERSPEECH'09 Emotion challenge [19] low-level audio features.
/is_speaking	std_msgs/Bool	Whether or not speech is recognised from this voice
/speech	std_msgs/String	The live stream of speech recognized via an ASR engine

/humans/persons/<personID>

Name	Message type	Description
/face_id	std_msgs/String (latched)	Face matched to that person (if any)
/body_id	std_msgs/String (latched)	Body matched to that person (if any)
/voice_id	std_msgs/String (latched)	Voice matched to that person (if any)
/location_confiden	cestd_msgs/Float32	Location confidence; 1 means 'person current seen', 0 means 'perso location unknown'
/demographics	hri_msgs/AgeAndGender	Detected age and gender of the person
/name	std msgs/String	Name, if known
/native_language	std_msgs/String	IETF language codes like EN_qb, if known

Name	Message type	Description	
/groups	hri_msgs/GroupsStamped	Estimated social groups	
/gaze	hri_msgs/GazesStamped	Estimated gazing behaviours	

kinematically-sound, real-time 3D model of the person (Figure 2).

D. Frame conventions

The ROS4HRI specifies several TF frames to spatially represent a human.

Where meaningful, the HRI frames follow the conventions set out in the *REP-103* – *Standard Units of Measure and Coordinate Conventions*⁷, and where relevant, *REP-120* – *Coordinate Frames for Humanoid Robots*⁸.

1) Body frames: Figure 2 shows the 15 frames defined on the human skeleton. The waist_<bodyID> is collocated with the body's root frame, body_<bodyID> (where <bodyID> stands for the unique body identifier). The origin of this frame is located at the midpoint between the two hips, and the parent of this frame would typically be the sensor frame used to estimate the body pose. All skeleton points published as TF frames are suffixed with the same <bodyID>, thus enabling several unique skeletons to be tracked and visible in TF simultaneously (not visible on Fig. 2 for clarity).

Following the REP-103, the x-axis of the frames points forward (i.e., out of the body), while the z-axis points toward the head (i.e. up when the person is standing vertically, with arm resting along the body).

The 15 links are connected through 18 joints: 3 degrees of freedom (DoF) for the head, 3 DoFs for each shoulder, 1 DoF for elbows and knees, 2 DoFs for the hips, and 1 DoF for the waist. In the current version, the wrists and ankles are not articulated (due to the lack of support for tracking hands and feet in 3D pose estimators), but this could be easily added in future revisions.

2) Face frame: Head pose estimation modules are requested to publish the 6D head pose as a TF frame named $face_<faceID>$ where <faceID> stands for the unique face identifier of this face.

The parent of this frame is the sensor frame used to estimate the face pose. The origin of the frame must be the

⁷https://www.ros.org/reps/rep-0103.html

⁸https://www.ros.org/reps/rep-0120.html

TABLE III: List of newly introduced ROS messages for HRI

Message name	Motivation
AgeAndGender	As mentioned in [12], age and gender are key demongraphic factors when it comes to user ac- ceptance of robots. The message encode both age and gender, with associated levels of confidence.
AudioFeatures	Encodes 16 low-level audio features, based on the INTERSPEECH'09 Emotion recognition challenge [19].
BodyAttitude	Body posture recognition is essential when de- signing cooperative robots [9]. The message en- codes three such categorical body postures (hands on face, arms crossed, hands raised), and could be easily extended in the future.
Expression	Expressions and basic emotions are extensively discussed in the literature due to the amount of information they infer about human behaviour. The Expression message encode facial ex- pression, either in a categorical manner (Ekman's model [5]), or using the Valence/Arousal contin- uous plane.
FacialAction Units	Encodes the intensity and confidence level of de- tected Facial Action Units, following the coding scheme and nomenclature proposed in [6].
FacialLandmarks	Encodes the 2D coordinates in image space (and confidence) of 67 facial landmarks (including mouth, nose, eyes, and face silhouette).
Group	List of person IDs being detected as forming a social group. The list of all groups is published as a GroupsStamped message.
GazeSender Receiver	Encodes one person being observed as gazing at another, as a pair of person IDs. The list of all such gazing behaviour at a given time is published as a GazesStamped message.
Skeleton2D	The message encodes the 3D coordinates of 18 skeletal key points.

sellion (defined as the deepest midline point of the angle formed between the nose and forehead. It can generally be approximated to the midpoint of the line connecting the two eyes).

The x-axis is expected to point forward (i.e., out of the face), the z-axis is expected to point toward the scalp (i.e., up when the person is standing vertically).

Head vs face frames If the skeleton tracker provides an estimate of the head pose, it might publish a frame named head_<bodyID>, located at the sellion (mid-point between the two eyes). It is the joint responsibility of the face tracker and skeleton tracker to ensure that face_<faceID> head_<bodyID> are consistent with each other, e.g. collocated.

Gaze In addition to the face, a head pose estimator might publish a TF frame representing the gaze direction, $gaze_<faceID>$. The gaze frame is normally collocated with the face frame. However, it follows the convention of cameras' optical frames: the z-axis points forward, the y-axis points down.

3) Person frame: The person_<personID> frame has a slightly more complex semantic and needs to be interpreted

in conjunction with the value published on the topic /humans/persons/¡personID¿/location_confidence.

We can distinguish four cases:

- The person has not yet been identified; no personID has been assigned yet. In that case, no TF frame is published. In other words, the TF frame person_<personID> can only exist once the person has been identified (and, as such, can be later re-identified).
- The human is currently being tracked (i.e. personID is set, and at least one of faceID, bodyID or voiceID is set). In this case, location_confidence should be 1, and:
 - if a face is associated to the person, the person_<personID> frame must be collocated with the face_<faceID> frame.
 - 2) else, if a body is associated to the person, the person_<personID> frame must be collocated with the skeleton frame the closest to the head.
 - else, the best available approximation of the person's position (for instance, based on sound source localization) should be used.
- The human is not currently seen/heard, but a prior localization is known. In this case, location_confidence must be set to a value < 1 and a person person_<personID> TF frame must be published as long as location_confidence > 0. Simple implementations might choose to publish location confidence = 0.5 as soon as the person is not actively seen anymore, while continuously broadcasting the last known location. More advanced implementations might slowly decrease location_confidence over time (to represent the fact that the human might have walked away, for instance), eventually stopping to publish the person_<personID frame.
- The system knows about the person (for instance, from dialogue with another person), but has no location information. In this case, location_confidence must be set to 0, and no TF frame should be broadcast.

V. REFERENCE PIPELINE

A. Generic pipeline specification

So far, we have presented a generic model for human representation, targeted to HRI, and we have shown how this model could be implemented using ROS conventions and tools.

This section presents a reference pipeline that could be implemented and deployed to acquire and process social signals in real-time, making use of the proposed model. We then present a partial implementation of this generic reference pipeline, that focuses on face and bodies.

Figure 3 represents our reference pipeline. Importantly, this is *not* a normative reference: its purpose is rather to illustrate how a set of ROS nodes can be organized into a social

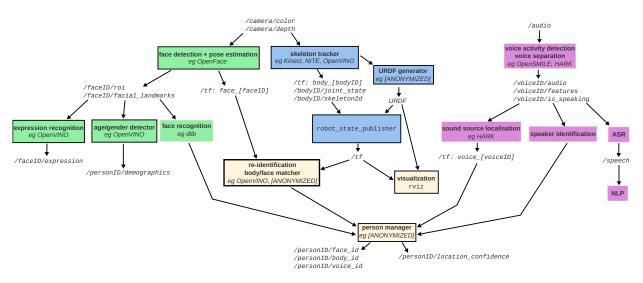


Fig. 3: Reference signal processing pipeline. Green nodes (left) process facial signals, blue nodes (middle) deal with the body tracking, while purple nodes (right) implement the audio processing part. Light yellow nodes, at the bottom, deal with modalities fusion, and manage the permanent personIDs. Only nodes with a strong border are present in our reference pipeline implementation.

signal processing framework which makes full use of the ROS4HRI models. In particular, the node implementations are not specified (even though we suggest implementations for some of them).

Also, the split between nodes as pictured in Figure 3 is somewhat arbitrary: depending on a given implementation, several functionalities might be offered together or not: while a module like OpenFace [2] provides face detection, head pose estimation, facial landmark detection, and facial action units extraction in one package, alternatives are possible, using for instance dlib [11] for landmark detection and face recognition, and gazr [14] for head pose estimation.

The possibility of flexibly shaping the processing pipeline is a key aspect of the ROS4HRI project, making it possible to tailor the pipeline to the need of the target application, or to the availability (or not) of specific sensors and compute capabilities. By relying on well-defined interfaces, the ROS4HRI project also enables modular design, where one can iteratively improve (or replace for better implementations) some parts of the system without impacting the rest.

B. Reference implementation

Our reference pipeline extracts and represents the following features:

- Facial landmarks: facial landmarks are used to determine the action units and can be useful in so many other ways depending on the application needed, hence, OpenFace is used to detect the facial landmarks.
- Action units: as action units depend on the landmarks detected, they can infer the emotions of the person and has multiple other uses.
- Face 3D position: The face position in real-life units can be the most crucial feature, as it utilizes the head size to

estimate the 3D position without the depth information. This can infer proximity between people and gaze direction.

- **Gaze direction**: The gaze is detected using the transformed frames produced by the 3D position of each of the heads and can detect which head is looking at the other.
- Age and Gender: OpenVino is used to detect the age and gender.
- 2D and 3D skeletal key-points: 18 body key-points are detected using OpenVINO, both in 2D and in 3D, and also supporting multiple people. The 3D keypoints are used to generate on-the-fly URDF models of the detected persons, as well as computing their joint state (using the ikpy inverse kinematics library⁹). Automatically-spawned instances of ROS's robot_state_publisher are then responsible for publishing a kinematically consistent TF tree for each person.
- **Body pose**: the upper body pose is detected by using the distances between the first 7 points detected by the OpenPose COCO model and can classify: hands-on face, hands raised and arms crossed. All three classifications can infer the degree of engagement of the person in the interaction.

C. Evaluation

To be able to evaluate the pipeline created, an environment that is rich in social signals had to be created. Therefore, a data set of 3 people playing the deception based role-playing game, mafia, has been recorded. The reference pipeline was able to extract the features discussed. Nonetheless, pipeline

⁹https://github.com/Phylliade/ikpy

showed significant CPU contention as several models were running in parallel. The models ran in 4 FPS, on an *Intel Core i7-6700HQ CPU* @ *2.60GHz* CPU. Only CPU was used as most models did not have GPU support. Furthermore, the gaze direction algorithm has been evaluated by comparing the annotated gaze of the players with the detected gaze instances by the algorithm. The gaze detection algorithm was able to detect 78% of the gaze instances.

VI. DISCUSSION AND FUTURE WORK

A. Integration into the ROS ecosystem

We aim at submitting a *ROS Enhancement Proposal* (REP) to formally specify the ROS4HRI proposal once a 'sufficiently large' amount of HRI practitioners will have read the proposal, and provided feedback. As such, this article also aims at engaging the community with this design effort. We will use the project's public issue tracker to record the feedback, and further discuss and refine the proposal with the community.

In terms of ROS integration, we have decided to elect ROS1 instead of ROS2, mostly due to the familiarity of the authors with ROS1, and the extensive amount of code and algorithms available within the ROS1 ecosystem. Once the ROS4HRI design is fully stabilised (eg, after engaging with the community), we will certainly consider porting it to ROS2. In particular, the messages and topics structure should be straightforwardly transferable.

B. Reference pipeline

As some of the social signals are dependant on each other, some relationships have already been made in the pipeline. Nonetheless, a connection between the gaze detection and the action units can be useful in the future. Action units can detect the movements of specific muscles in the face, and action unit 45 is associated with blinking. Hence, integrating the action of blinking (or eyes closed) can lead to better detections in the gaze algorithm. As when the eyes are closed the algorithm in its current state would still falsely detect that the person is looking to the other person in the direction of gaze. In the case of which the action units are integrated, the detection would only be made if the person has there eyes open. Adding this feature to the system would increase the accuracy significantly, especially in the case of playing MAFIA, as the participants are required to close their eyes during the night phase of the game.

In addition, CPU contention was one of the main issues that have been faced during the testing of the system, hence, making the toolkits used compatible with the machine's GPU would increase the performance significantly. Also, it would ensure that the pipeline is working as it should be without bottlenecks or performance issues.

VII. CONCLUSION

The article presents the *ROS4HRI* framework. ROS4HRI consists into two part: a model to flexibly represent humans for HRI applications, and a transcription of this model into the ROS ecosystem.

Our human model has three important features: (1) it takes into account the different requirements of different HRI applications by modularizing the model into four parts (human body, human face, human voice and human 'person') that can be used independently or together; (2) it takes into account the practicalities of social signal acquisition (like the importance of re-identification) by introducing a system based on unique, transient IDs, that enables a clean separation of concerns between (face, body, voice) detection on one hand, and tracking and fusion on the other hand; (3) it does not make any assumption regarding specific tools or package that could be used in an implementation.

Our ROS implementation introduces a small set of new ROS messages (re-using existing ones when sensible); set out a set of conventions regarding the structure of HRI-related topics, tightly integrating the unique human IDs into the naming scheme; introduce a kinematic model of the human that implements existing ROS conventions, using dynamically generated URDF models to match the different dimensions of each person, while leveraging existing ROS tools for eg visualization.

Finally, the article introduces a ROS reference pipeline for HRI, as well as a partial open-source implementation of the pipeline (including faces, bodies and persons processing). The pipeline consists in new ROS wrappers around existing software packages like OpenFace or OpenVINO, as well as entirely new nodes, like the dynamic URDF generator or the 'person' manager.

Together, these tree contributions (human model, ROS specification, and reference implementation) will significantly contribute to close the 'HRI gap' in the ROS ecosystem. This article also aims at engaging the HRI community with this specification effort, and, at the term of this process, we intend to submit a new ROS REP to formally specify our model and conventions.

REFERENCES

- BADINO, L., CANEVARI, C., FADIGA, L., AND METTA, G. Integrating articulatory data in deep neural network-based acoustic modeling. *Computer Speech & Language 36* (2016), 173–195.
- [2] BALTRUSAITIS, T., ROBINSON, P., AND MORENCY, L.-P. Openface: An open source facial behavior analysis toolkit. pp. 1–10.
- [3] BORMANN, R., ZWÖLFER, T., FISCHER, J., HAMPP, J., AND HÄGELE, M. Person recognition for service robotics applications. In 2013 13th IEEE-RAS International Conference on Humanoid Robots (Humanoids) (2013), IEEE, pp. 260–267.
- [4] BURGOON, J. K., MAGNENAT-THALMANN, N., PANTIC, M., AND VINCIARELLI, A. Social signal processing. Cambridge University Press, 2017.
- [5] EKMAN, P. An argument for basic emotions. Cognition & emotion 6, 3-4 (1992), 169–200.
- [6] EKMAN, P., AND FRIESEN, W. Facial action coding system: A technique for the measurement of facial movement.
- [7] ESPOSITO, A., AND JAIN, L. Toward Robotic Socially Believable Behaving Systems Volume II - "Modeling Social Signals", vol. 106. 06 2016.
- [8] FONG, T., KUNZ, C., HIATT, L. M., AND BUGAJSKA, M. The human-robot interaction operating system. In *Proceedings of the 1st* ACM SIGCHI/SIGART conference on Human-robot interaction (2006), pp. 41–48.

- [9] GASCHLER, A., JENTZSCH, S., GIULIANI, M., HUTH, K., DE RUITER, J., AND KNOLL, A. Social behavior recognition using body posture and head pose for human-robot interaction. In 2012 IEEE/RSJ International Conference on Intelligent Robots and Systems (2012), IEEE, pp. 2128– 2133.
- [10] HEBESBERGER, D., DONDRUP, C., KOERTNER, T., GISINGER, C., AND PRIPFL, J. Lessons learned from the deployment of a long-term autonomous robot as companion in physical therapy for older adults with dementia: A mixed methods study. In *The Eleventh ACM/IEEE International Conference on Human Robot Interaction* (2016), HRI '16, IEEE Press, p. 27–34.
- [11] KING, D. E. Dlib-ml: A machine learning toolkit. The Journal of Machine Learning Research 10 (2009), 1755–1758.
- [12] KUO, I. H., RABINDRAN, J. M., BROADBENT, E., LEE, Y. I., KERSE, N., STAFFORD, R., AND MACDONALD, B. A. Age and gender factors in user acceptance of healthcare robots. In *RO-MAN 2009-The* 18th IEEE International Symposium on Robot and Human Interactive Communication (2009), IEEE, pp. 214–219.
- [13] LANE, I., PRASAD, V., SINHA, G., UMUHOZA, A., LUO, S., CHAN-DRASHEKARAN, A., AND RAUX, A. HRItk: The human-robot interaction ToolKit rapid development of speech-centric interactive systems in ROS. In NAACL-HLT Workshop on Future directions and needs in the Spoken Dialog Community: Tools and Data (SDCTD 2012) (Montréal, Canada, June 2012), Association for Computational Linguistics, pp. 41– 44.
- [14] LEMAIGNAN, S., GARCIA, F., JACQ, A., AND DILLENBOURG, P. From real-time attention assessment to "with-me-ness" in human-robot interaction. In *Proceedings of the 2016 ACM/IEEE Human-Robot Interaction Conference* (2016).
- [15] LEMAIGNAN, S., WARNIER, M., SISBOT, E. A., CLODIC, A., AND ALAMI, R. Artificial cognition for social human-robot interaction: An implementation. *Artificial Intelligence* (2017).
- [16] LI, R., OSKOEI, M. A., AND HU, H. Towards ros based multi-robot architecture for ambient assisted living. In 2013 IEEE International Conference on Systems, Man, and Cybernetics (2013), IEEE, pp. 3458– 3463.
- [17] MICHAEL, J., AND D'AUSILIO, A. Domain-specific and domaingeneral processes in social perception-a complementary approach. *Consciousness and cognition 36* (2015), 434–437.
- [18] QUIGLEY, M., CONLEY, K., GERKEY, B., FAUST, J., FOOTE, T., LEIBS, J., WHEELER, R., AND NG, A. Y. Ros: an open-source robot operating system. In *ICRA workshop on open source software* (2009), vol. 3, Kobe, Japan, p. 5.
- [19] SCHULLER, B., STEIDL, S., AND BATLINER, A. The interspeech 2009 emotion challenge. In *Tenth Annual Conference of the International* Speech Communication Association (2009).
- [20] TWOMEY, K. E., MORSE, A. F., CANGELOSI, A., AND HORST, J. S. Children's referent selection and word learning. *Interaction Studies 17*, 1 (Sep 2016), 101–127.
- [21] WAGNER, J., LINGENFELSER, F., BAUR, T., DAMIAN, I., KISTLER, F., AND ANDRÉ, E. The social signal interpretation (ssi) framework: multimodal signal processing and recognition in real-time. In *Proceed*ings of the 21st ACM international conference on Multimedia (2013), pp. 831–834.
- [22] ZHANG, Y., AND XU, S. C. Ros based voice-control navigation of intelligent wheelchair. In *Applied Mechanics and Materials* (2015), vol. 733, Trans Tech Publ, pp. 740–744.