Knowledge-Driven Machine Learning: Concept, Model and Case Study on Channel Estimation

Daofeng Li*, Kaihe Deng*, Ming Zhao*, Sihai Zhang*, Jinkang Zhu[†]

*Key Laboratory of Wireless-Optical Communications,

University of Science & Technology of China, Hefei, Anhui, P.R. China

[†] PCNSS, University of Science & Technology of China, Hefei, Anhui, P.R. China

Email: {df007,dengkh}@mail.ustc.edu.cn, {zhaoming, shzhang, jkzhu}@ustc.edu.cn

Abstract—The power of big data and machine learning has been drastically demonstrated in many fields during the past twenty years which somehow leads to the vague even false understanding that the huge amount of precious human knowledge accumulated to date no longer seems to matter. In this paper, we are pioneering to propose the knowledge-driven machine learning(KDML) model to exhibit that knowledge can play an important role in machine learning tasks. KDML takes advantage of domain knowledge to processes the input data by space transforming without any training which enable the space of input and the output data of the neural networks to be identical, so that we can simplify the machine learning network structure and reduce training costs significantly. Channel estimation problems considering the time selective and frequency selective fading in wireless communications are taken as a case study, where we choose least square(LS) and minimum meansquare error(MMSE) as knowledge module and Long Short Term Memory(LSTM) as learning module. The performance obtained by KDML channel estimator obviously outperforms that of knowledge processing or conventional machine learning, respectively. Our work sheds light on the new area of machine learning and knowledge processing.

Index Terms—Knowledge-Driven, Machine Learning, Channel estimator, LSTM, Fine-tune

I. INTRODUCTION

The prosperity of big data and machine learning may gush out of many researcher's expectations in the past decade. The data storage and computing capacity keep yet improving which can accommodate and utilize the explosively growing data traffic. Emerging technologies, such as cloud computing, the Internet of Things(IoT), artificial intelligence(AI) have been changing the whole life of human society. Machine learning (ML) has been already successfully applied into many fields, such as data mining [1], natural language processing [2], computer vision [3], even wireless big data(WBD) in wireless communications [4] [5].

However, ML still faces lots of challenges when combined with wireless communications. First of all, although machine learning models have strong nonlinear fitting ability, its performance will significantly decrease over different testing datasets due to over-fitting [6], which makes it difficult to adapt to rapid changing wireless communication environments. Besides, with the increasing complexity of ML, the requirements of data amount and computing ability also grow rapidly, which brings huge overhead of storage and computing. Furthermore, wireless communication systems often require high reliability, which is also agnostic because deep neural networks obtain high fitting power at the cost of low interpretability of their black-box representations at present [7].

Confronted with the above challenges, many researchers have put forward new ML approaches to implement the combination of ML and wireless communications. To enhance the generalization ability, transfer learning is proposed which focuses on the need for lifelong machine learning methods that retain and reuse previously learned knowledge [8]. Likewise, meta-learning refers to the process of improving a learning algorithm over multiple learning episodes [9]. As for the interpretability, the concept of wireless knowledge and knowledge entropy are addressed and wireless knowledge learning(WKL) is presented to improve the interpretability [10]. Nevertheless, neither transfer learning nor WKL has a clear interaction mechanism between wireless domain knowledge and neural networks. Besides, these methods often need a huge training dataset and much higher complexity than traditional algorithms. Therefore, in this paper we propose the wireless knowledge-driven machine learning(KDML) model to combine wireless knowledge with ML. We treat traditional algorithms and models as knowledge and process the input data to ensure that the input space of learning module is the same as its output space. Thus, we can use a simpler learning structure to refine the performance of traditional algorithms with no obvious cost increase in terms of time complexity.

When it comes to the case study of channel estimation, there are two categories of methods to apply ML algorithms. One is constructing an end-to-end system to simulate the wireless communication link by a specific machine learning network. The auto-encoder simulates one communication system over an AWGN channel, whose design is regarded as an end-to-end reconstruction that seeks to jointly optimize transmitter and receiver components together [11]. Similarly, [12] proposes a fine-tuned auto-encoder with a two-phase training strategy, which adopts transfer learning to overcome the channel gradient missing issue. The other takes advantages of the block structures of wireless communication system and constructs an independent channel estimator implemented by ML. Multiple Layers Perceptron(MLP) is used to assist channel estimation and the channel estimator combines learning techniques with training symbols in preambles and pilots, and thus can track channel variations on-line [13]. [14] takes advantage of the sliding bidirectional recurrent neural network to estimate the time selective fading channel without any prior knowledge about the channel model. Yet, most ML based channel estimators completely ignore well-established traditional algorithms, such as LS and MMSE, which are well studied and summarized as domain knowledge in wireless communications. Such domain knowledge can play an important role in ML, thus we design a two-steps fine-tuning channel estimator as the implementation of KDML to utilize domain knowledge. The estimation by traditional algorithms will be regarded as a time series and then put into the Long Short Term Memory(LSTM) network to extract the correlation hidden in the CSI.

The major contributions of this paper are as follows:

- Knowledge-driven machine learning(KDML) is proposed which combines the knowledge processing with machine learning. KDML, to the best of our knowledge, is the pioneering work in the machine learning field. It uses domain knowledge to make sure the input space of ML is the same as its output space without any training which makes KDML more reliable than conventional ML. The network structure can be simplified and the training costs can be reduced.
- Channel estimation problem considering the time selective and frequency selective fading is adopted as case study. Least square(LS) and minimum mean-square error(MMSE) are chosen as knowledge and Long Short Term Memory(LSTM) as learning module. Extensive experiments verify that KDML channel estimator has much better performance than traditional algorithms or conventional ML while its time complexity is much lower than MMSE.

II. KNOWLEDGE-DRIVEN MACHINE LEARNING

In this section, we introduce the data-driven ML at first. Then, we propose the model of the knowledge-driven machine learning and discuss the differences between KDML, transfer learning and model-driven ML.

A. Data-Driven Machine Learning

Pure or traditional data-driven ML model is shown in Fig.1(a). Let x, y, θ denote the features, labels of dataset and parameters of the neural network, respectively. The set of all possible values for the input, output and parameters is called the input space(X), the output space(Y) and the parameters space(Θ), respectively. The tasks of data-driven models are to map instances of dataset from X to Y and find the global optimum solution in Θ at the same time. It is not difficult to find that X is often completely disjoint with Y in most wireless communication cases. Therefore, pure data-driven ML network is supposed to be optimized over a huge dataset without a mathematical model, which implies complex network structures and huge training costs.

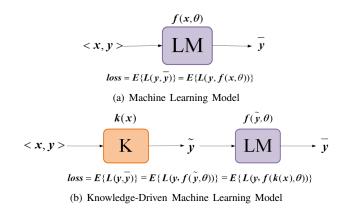


Fig. 1: Model Illustration of ML and KDML

B. Knowledge-Driven Machine Learning(KDML)

Considering the defects of data-driven ML, we propose the knowledge driven machine learning model which aims at taking advantage of wireless knowledge to simplify the ML network structure and reduce the training costs. It is worth noting that KDML is based on the data-driven method but emphasizes the importance of knowledge. Here, knowledge is the general term of the description, understanding, and cognition for all issues involved in a wide variety of domains [10].

The basic model of KDML is shown in Fig.1(b). Compared with data-driven models, a knowledge module denoted by k is added, whose functionality is to mine the commonalities over dataset based on knowledge. More specifically, it maps instances of dataset from \mathbb{X} directly into \mathbb{Y} as \tilde{y} without any training. And then, the learning module will further explore more specific and accurate information based on \tilde{y} . The objective function of KDML is given as :

$$\underset{\boldsymbol{\theta} \in \boldsymbol{\Theta}}{\arg\min} \|\boldsymbol{y} - f(\boldsymbol{k}(\boldsymbol{x}), \boldsymbol{\theta})\|$$
(1)

The most important characteristics of KDML is using domain knowledge to rebuild learning tasks and make sure that the input space of ML is the same as the output space. So, the number of input features of the neural network will decrease obviously and the training costs will be reduced correspondingly. Moreover, the interaction mechanism of the knowledge module and learning module is to treat the output of the former as the input of the latter, so that the learning module only considers searching for a global optimal solution without space transformation.

C. KDML versus Transfer Learning and MDML

There have already been some works on how to use domain knowledge to design an ML network for wireless communications, which can be broadly divided into two categories: transfer learning and model-driven ML(MDML). Both methods have significant differences with KDML, as shown in TABLE I.

The goal of transfer learning is to choose a better initialization state for the ML network. It trains the ML network

TABLE I: KDML versus other methods

Methods	Objective Function	Additional operations	
Data-driven			
Transfer Learning	$\underset{\boldsymbol{\theta}\in\boldsymbol{\Theta}}{\arg\min}\left\ \boldsymbol{y}-f(\boldsymbol{x},\boldsymbol{\theta})\right\ $	Extend X ; Reduce Θ	
Model-driven		NN Structure mimics	
wiouei-unven	060	traditional algorithms	
KDML	$\underset{\boldsymbol{\theta}\in\boldsymbol{\Theta}}{\arg\min} \left\ \boldsymbol{y} - f(\boldsymbol{k}(\boldsymbol{x}), \boldsymbol{\theta}) \right\ $	$k:\mathbb{X}\to\mathbb{Y}$	

over a huge dataset generated by domain knowledge at the first step. Then the parameters obtained above will be used as initialization parameters for the new learning task. Transfer learning uses knowledge to extend X and then reduce Θ , thus accelerates the speed of searching optimal solution. Therefore, transfer learning inevitably increases the cost of training. Meanwhile, KDML lets the learning module no longer care about space transformation which may effectively reduce training costs.

As for MDML, the main characteristics are the learning structure being constructed based on domain knowledge rather than huge volume of labeled data [15]. The learning structure will mimic the process of traditional approach with several learnable parameters. In many cases, such structure is constructed by unfolding an iterative algorithm into a signal flow graph. In other words, MDML focus on how to construct a learning structure or neural network with a similar process of traditional approaches to reduce the complexity of modeling. Therefore, its has the advantage of reducing the complexity of modeling learning structures. On the contrary, the learning module in KDML is designed to fine-tune the outcome of traditional approaches. Therefore, the network structure of learning module will be simplified which can be easily applied with no or less modifications to existing algorithms.

III. CASE STUDY: CHANNEL ESTIMATION

In this section, a channel estimator considering both time and frequency selective fading is taken as the implementation of KDML. We introduce the system model at first and present the model implementation.

A. Channel Model

We consider both time and frequency selective fading effects, which have been rarely investigated in existing works. The difficulty for this scenario is how to estimate the channel accurately without complex neural network structure. With Jakes fading model, in which T plane waves are assumed to arrive in the uniform directions, the time selective fading can be given as [16]

$$g(t) = \frac{E_0}{\sqrt{2M+1}} \{ g_I(t) + j g_Q(t) \},$$
(2)

where M = (T/2 - 1)/2, E_0 is the average of the fading channels, and g_I and g_Q are defined as

$$g_I(t) = 2 \sum_{m=1}^{M} (\cos \phi_m \cos \omega_m t) + \sqrt{2} (\cos \phi_T \cos \omega_d t),$$

$$g_Q(t) = 2 \sum_{m=1}^{M} (\sin \phi_m \cos \omega_m t) + \sqrt{2} (\sin \phi_T \cos \omega_d t),$$
(3)

where ω_d stands for the maximum Doppler shift and $\omega_m = \omega_d \cos(\frac{2\pi m}{T})$ for $m \in \{1, 2, ..., M\}$. We set the initial phases as $\phi_T = 0$ and $\phi_m = \frac{\pi m}{M+1}$.

The frequency selective fading can be expressed with the delay line model as [17]

$$h(t) = \sum_{i=1}^{I} \sqrt{P_i} g_i(t) \delta(t - \tau_i)$$
(4)

where I is the number of distinguishable multi-paths, P_i and τ_i stand for the power and time delay of the *i*th path and the multi-path component $g_i(t)$ is generated by the Jakes fading model.

B. Transmission Model

OFDM is an effective multiplexing technology to eliminate inter-symbol interference (ISI) and inter-carrier interference (ICI). Meanwhile, it can also effectively resist frequency selective fading. At the transmitter, the transmitted data firstly passes a serial-to-parallel converter and is divided into blocks of size N thereafter. Then the data blocks go through a modulator and are further allocated to subcarriers by an Npoint IFFT. So the original data is seen as a frequency domain signal and becomes a time-domain signal after passing a parallel-to-serial converter. Before transmitting, a guard interval (GI) is added between adjacent OFDM symbols to minimize ISI and ICI. The cyclic prefix is used as the guard interval, which is the same as tail data of an OFDM symbol. By digital-to-analog conversion, OFDM symbols will pass through an aforementioned multi-path fading channel. After these operations, the received data is given as

$$y_{\rm s} = h_{\rm s} \cdot x_{\rm s} + w \tag{5}$$

where y_s, x_s, h_s, w stand for the receive data, transmitted data, FFT of h(t) and AWGN, respectively.

C. Model Implementation

1) Knowledge Module: Based on the knowledge of prior estimation, channel estimation can be performed by using pilots and there are two traditional algorithms for channel estimation, LS and MMSE. By simply ignoring the Gaussian white noise, LS gives the channel estimation as

$$\hat{h}_{\rm LS} = \frac{y_{\rm s}}{x_{\rm s}}.\tag{6}$$

MMSE takes advantage of the autocorrelation of the channel to estimate the CSI [18] and aims at minimizing the mean square error between transmitted and received data as

$$\underset{W}{\operatorname{arg\,min}} E\{(\boldsymbol{y}_{\mathbf{s}} - W\boldsymbol{x}_{\mathbf{s}})(\boldsymbol{y}_{\mathbf{s}} - W\boldsymbol{x}_{\mathbf{s}})^{H}\}.$$
 (7)

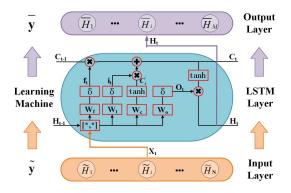


Fig. 2: Structure of Learning Module

The solution can be given as

$$\hat{\boldsymbol{h}}_{\text{MMSE}} = R_{\boldsymbol{h}_{s}\boldsymbol{h}_{s}} (R_{\boldsymbol{h}_{s}\boldsymbol{h}_{s}} + \frac{\sigma_{\boldsymbol{w}}^{2}}{\sigma_{\boldsymbol{x}_{s}}^{2}}\boldsymbol{I})^{-1} \hat{\boldsymbol{h}}_{\text{LS}}$$
(8)

where I denotes unity matrix, $(\cdot)^H$ means the Hermitian and $R_{h_sh_s} = E\{h_sh_s^H\}$ stands for autocorrelation of channel. Due to the lack of real CSI, it is approximately calculated as $R_{h_sh_s} \approx E\{\hat{h}_{\rm LS}\hat{h}_{\rm LS}^H\}$ For pilots, CSI can be calculated by these two algorithms directly. And for other data, CSI is obtained by linear interpolation. Suppose two adjacent pilot positions are l_1 and l_2 ($l_1 \leq l_2$), for any data located in $i \in [l_1, l_2]$, the interpolation is

$$\hat{\boldsymbol{h}}_{i} = \hat{\boldsymbol{h}}_{l_{1},est} + \frac{\hat{\boldsymbol{h}}_{l_{2},est} - \hat{\boldsymbol{h}}_{l_{1},est}}{l_{2} - l_{1}} \cdot (i - l_{1}).$$
(9)

2) Learning Module: Let \widehat{H} and \overline{H} denote the channel estimation of traditional algorithms and outcome of learning module, respectively. After obtaining \widetilde{H} , the learning module is designed to fine-tune \widetilde{H} by mining the hidden information in the time domain. The whole structure of the learning module is shown in Fig.2. At the input layer, \widetilde{H} is firstly transformed into a dataset of supervised learning. For this dataset, features are composed of rough estimations at different moments, and N stands for time-steps, which indicates how many previous CSI are used to fine-tune the channel estimation. Labels include M estimations at different moments. The instance in the dataset is given as: $x = [\widetilde{H}_{t-N}, ..., \widetilde{H}_{t-1}, \widetilde{H}_t] \in \mathbb{C}^{1*N}$; $y = [\widetilde{H}_{t+1}, \widetilde{H}_{t+2}, ..., \widetilde{H}_{t+M}] \in \mathbb{C}^{1*M}$, where \widetilde{H}_t denotes the channel estimation based on traditional algorithms at time t. Because the neural network only accepts real numbers, \widetilde{H}_t will be split into real and imaginary two parts.

The second layer consists of LSTM, which is a variation of RNN. Although there is only one LSTM cell presented in Fig.2, it will be recycled many times during the training process. To avoid gradient vanishing or exploding, there are three essential components in the LSTM cell, i.e, Forget Gate, Input Gate, and Output Gate. As Fig. 2 presents, the LSTM cell will perform following operations

Forget Gate:
$$f_t = \delta([X_t, H_{t-1}] \cdot W_f + b_f)$$
 (10a)

Input Gate:
$$\begin{cases} i_t = \delta([X_t, H_{t-1}] \cdot W_i + b_i) \\ C'_t = \tanh([X_t, H_{t-1}] \cdot W_c + b_c) \\ C_t = f_t \times C_{t-1} + i_t \times C'_t \end{cases}$$
(10b)

Output Gate:
$$\begin{cases} O_t &= \delta([X_t, H_{t-1}] \cdot W_o + b_o) \\ H_t &= O_t \times \tanh(C_t) \end{cases}$$
(10c)

where $\delta(\cdot)$ is the Sigmod function, $S(x) = \frac{1}{1+e^{-x}}$ and $tanh(\cdot)$ is hyperbolic tangent function. X_t, H_t and C_t stand for the input data, hidden state and cell state of LSTM at time t, respectively. Forget Gate combines the input data and previous hidden state, which decides what information to be retained and what to be discarded. Input Gate is used to update the cell state. It calculates what percentage of information to be updated at first. Then, the cell state will be updated by mixing the previous and candidate cell state. Output Gate designated to decide what is to be output and H_t is both the new hidden state and output of the LSTM cell.

The output layer is made of the fully connected layer whose function can be seen as:

$$g(\boldsymbol{x}) = W_g \boldsymbol{x} + b \tag{11}$$

After the above operations, the final output of LSTM network is $\overline{H} = {\overline{H}_{t+1}, ..., \overline{H}_{t+M}}$. Then the loss function is defined as:

$$Loss = \frac{1}{M} \sum_{i=1}^{M} \left\| \overline{H}_{t+i} - \widetilde{H}_{t+i} \right\|^2$$
(12)

To improve the feasibility, even during the training process, only \widetilde{H} is utilized rather than the real CSI. All parameters will be updated by the optimization algorithm, Adam [19].

D. Time Complexity Analysis

There are two kinds of complexity about neural network, space and time complexity. The former describes the capacity of a certain model which is considered as the number of parameters. The latter is closely connected to hardware run time, which is often represented by the number of Floating Point Operations (FLOPs). Considering that the communication system is strict with time-delay, it is necessary to analyze the time complexity of the proposed estimator.

According to Eq.(10), it is obvious that the number of FLOPs is mainly affected by four group parameters. More specifically, the number of parameters of the four groups is the same. Denote the size of input data, hidden size and the size of output as i, m, and l. Then we have $H_t \in \mathbb{R}^{1*m}, W_f \in \mathbb{R}^{(i+m)*m}, W_g \in \mathbb{R}^{m*l}$. And all weight matrices in LSTM layer have the same size. Therefore, the required FLOPs of LSTM layer is 4*(i*m+m*m+m), and m*l for output layer. Assume the length of transmitted data is n, then the total required FLOPs is n*4*(i*m+m*m+m)+n*m*l. Without loss of generality, $m \gg i$ and $m \gg l$. Thus, the time complexity of LSTM is given as,

$$T_{LSTM}(n) = O(n * m^2) \tag{13}$$

TABLE II: Communication system parameters

Sub-carrier interval	15KHz			
Sampling rate	15.36MHz			
IFFT Size	1024			
Modulate	QPSK			
Traditional Algorithm	LS		MMSE	
NPS	2	4	8	16

TABLE III: Learning module parameters

Net architecture	LSTM+Full Connected Layer
Activation function	Relu & Tanh
Loss function	MSE
Optimizer	Adam
Hidden size	128
Learning rate	0.01
Batch size	500
Training number	27000
Test number	3000
Epoches	100

Meanwhile, it is easy to figure out that the time complexity of the LS algorithm is O(n). And for the MMSE algorithm, the most complex operations are matrix inversion, whose time complexity is $O(n^3)$. The complexity of the LS, LSTM is proportional to n, which is far less than MMSE.

IV. EXPERIMENTS DESIGN AND RESULTS

The OFDM system parameters and the major parameters for LSTM are listed in TABLE II and III, respectively. For brevity, we denote the reciprocal of the pilot density as number of pilot spacing(NPS) in the following experiments. In the simulation, the bit sequence is randomly generated and the number of multi-paths is three with each having a random and independent different delay and maximum Doppler shift. The channel estimation dataset has a training set of 27,000 examples and a testing set of 3,000 examples, a total of 30,000 examples in 5 types which contains data with a certain SNR.

Moreover, it is worth noting that both the theoretical and simulation results of the MMSE estimation are considered, which are represented by MMSE and MMSE-Sim, respectively. And we use estimations of LS, MMSE, and real CSI to construct three channel estimators, which are named as KDML(LS), KDML(MMSE), and KDML(H), respectively. Besides, we also train a Multilayer Perceptron(MLP) network as the performance baseline of ML, which contains six full connected layers with ReLu activation function and has the same dataset as KDML.

A. Performance Comparison with Other Algorithms

Fig.3 presents the MSE performance of all five methods when NPS = 2.

Firstly, LS has the worst performance due to ignoring noise and there is a significant gap between MMSE-Sim and LS, which meets our common understandings. Meanwhile, the theoretical performance of MMSE is one order of magnitude better than that of LS. For the low $SNR(\leq 20dB)$ interval, the MSE improvement of the proposed estimator can achieve over two orders of magnitude than that of LS, which is even better

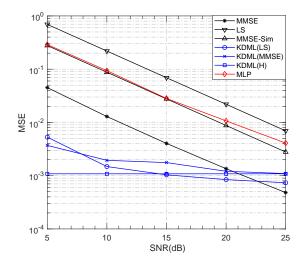


Fig. 3: The mean square error of channel estimation(LS, MMSE, MLP, KDML) (Pilot density = 50%).

than that of MMSE. But the gap between KDML estimator and LS diminishes gradually. A possible reason is that as the SNR increases, there are less and less noise hidden in the estimation of LS. When it comes to the high SNR interval, MMSE has better performance than KDML instead. KDML(H), which takes the real CSI as knowledge is simulated to explain this phenomenon. Because the real CSI is not affected by SNR, its MSE performance basically does not change with the SNR, which can be regarded as inherent error of the learning module we used. We speculate that this error may gradually become the dominant factor affecting the performance of KDML with increasing SNR. So that, KDML estimator will lose its performance advantage when SNR is greater than 20dB. Even so, how to improve the performance during low SNR interval is an important issue for ML based estimator. The proposed KDML estimator gives a preliminary solution of this issue. In general, such results prove the feasibility of KDML when SNR in $5 \sim 25$ dB.

Secondly, the performance of MLP is better than that of LS, but there is still a significant gap between MLP and KDML. The reason we choose MLP as traditional machine learning model as benchmark is that, MLP is one of the most widely used structures, which has already been used for channel estimation. Although MLP can not stands for the most advanced ML algorithms, there are still reasons to believe that the addition of knowledge module brings certain performance gain compared to pure machine learning solutions.

Finally, whether better knowledge module output can bring better KDML performance is a crucial issue. To address this issue, experiments with different rough channel estimations are also shown in Fig.3. Here, the performance of KDML(LS), KDML(MMSE) and KDML(H) reveals one possible interesting insight: better input of learning module doesn't necessarily lead to better performance in KDML. KDML(H) is designed as the baseline of KDML with different knowledge, how-

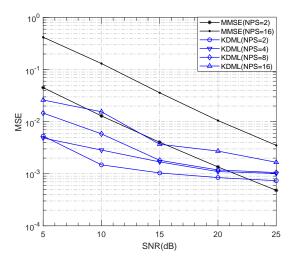


Fig. 4: The mean square error with different pilot density.

ever, counter-intuitively, as the SNR increases, KDML(LS) performs better than KDML(H) instead. Such phenomenon implies that there may also exist inherent error between the learning model output and the real LS channel estimation when training KDML(LS). Eq.(12) means that the learning module in KDML is supposed to recover CSI from the noisy channel estimations, while the inherent error may be able to offset the noise information, thus KDML(LS) can perform better than KDML(H). Similarly, although the channel estimation of MMSE is better than that of LS, KDML(MMSE) perform worse than KDML(LS) when the SNR is greater than 10dB. Here how to apply the channel auto-correlation is quite different. On the one hand, for the KDML(LS), the channel auto-correlation is only mined by the LSTM network as a kind of time-series correlation. On the other hand, for the KDML(MMSE), the channel auto-correlation is firstly calculated in the MMSE algorithm, thereafter mined by the LSTM network. Thus, the difficulty of extracting correlations by the LSTM network increase when using the estimation of MMSE as the input of LSTM. And it may eventually causes the performance of KDML(LS) is better than KDML(MMSE).

B. Performance Comparison with Different Pilot Density

Fig.4 demonstrates the performance of KDML with different pilot density. At first, as NPS increases from 2 to 16, the performance of the proposed estimator slightly decreases. Compared with MMSE, the proposed KDML estimator is less affected by the pilot density. This phenomenon demonstrates the robustness of the proposed estimator, which can be applied with different pilot density with little performance loss. Furthermore, when the SNR is lower than 20dB, the performance of KDML(LS) is not only higher than that of MMSE(NPS=16) but also very close to that of MMSE(NPS=2). In other words, under the same performance, the proposed estimator can save nearly 75% pilot resources comparing with the MMSE estimator. This characteristic indicates that the proposed estimator has great potential in the massive MIMO scene.

V. CONCLUSION

In this paper, we proposed the knowledge-driven machine learning model which combines the power of knowledge and machine learning. KDML can significantly reduce training costs and simplify network structure. Experiment results demonstrate the efficiency of the proposed estimator, which outperforms the traditional algorithms or conventional ML and exhibits robustness with pilot density and potential for saving pilot resources.

ACKNOWLEDGMENT

This work was partially supported by Key Program of Natural Science Foundation of China under Grant(61631018), Huawei Technology Innovative Research(YBN2018095087).

REFERENCES

- P. Wlodarczak, J. Soar, and M. Ally, "Multimedia data mining using deep learning," 2015.
- [2] L. Deng, "Deep learning for natural language processing and related applications (tutorial at icassp)," 2014.
- [3] A. Krizhevsky, I. Sutskever, and G. Hinton, "Imagenet classification with deep convolutional neural networks," Advances in neural information processing systems, vol. 25, no. 2, 2012.
- [4] L. Qian, J. Zhu, and S. Zhang, "Survey of wireless big data," *Journal of Communications & Information Networks*, vol. 2, no. 1, pp. 1–18.
- [5] J. Zhu, M. Zhao, and S. Zhou, "An optimization design of ultra dense networks balancing mobility and densification," *IEEE Access*, vol. 6, pp. 32 339–32 348, 2018.
- [6] S. Lawrence and C. L. Giles, "Overfitting and neural networks: Conjugate gradient and backpropagation," in *Neural Networks*, 2000. IJCNN 2000, Proceedings of the IEEE-INNS-ENNS International Joint Conference on, 2000.
- [7] Q. S. Zhang and S. C. Zhu, "Visual interpretability for deep learning: a survey," *Frontiers of Information Technology & Electronic Engineering*, vol. v.19, no. 01, pp. 30–42, 2018.
- [8] S. J. Pan and Q. Yang, "A survey on transfer learning," *IEEE Transactions on Knowledge & Data Engineering*, vol. 22, no. 10, pp. 1345–1359, 2010.
- [9] T. Hospedales, A. Antoniou, P. Micaelli, and A. Storkey, "Meta-learning in neural networks: A survey," 2020.
- [10] J. Zhu, C. Gong, S. Zhang, M. Zhao, and W. Zhou, "Foundation study on wireless big data: Concept, mining, learning and practices," *China Communications*, vol. 15, no. 12, pp. 1–15, 2018.
- [11] T. O'Shea and J. Hoydis, "An introduction to deep learning for the physical layer," *IEEE Transactions on Cognitive Communications and Networking*, vol. 3, no. 4, pp. 563–575, 2017.
- [12] S. Dörner, S. Cammerer, J. Hoydis, and S. t. Brink, "Deep learning based communication over the air," *IEEE Journal of Selected Topics in Signal Processing*, vol. 12, no. 1, pp. 132–143, 2018.
- [13] X. Ma, H. Ye, and Y. Li, "Learning assisted estimation for timevarying channels," in 2018 15th International Symposium on Wireless Communication Systems (ISWCS), 2018, pp. 1–5.
- [14] Q. Bai, J. Wang, Y. Zhang, and J. Song, "Deep learning based channel estimation algorithm over time selective fading channels," *IEEE Transactions on Cognitive Communications and Networking*, pp. 1–1, 2019.
- [15] H. He, S. Jin, C. Wen, F. Gao, G. Y. Li, and Z. Xu, "Modeldriven deep learning for physical layer communications," *IEEE Wireless Communications*, vol. 26, no. 5, pp. 77–83, 2019.
- [16] Y. R. Zheng and Chengshan Xiao, "Improved models for the generation of multiple uncorrelated rayleigh fading waveforms," *IEEE Communications Letters*, vol. 6, no. 6, pp. 256–258, 2002.
- [17] S. J. Papantoniou, "A multipath channel model for mobile-radio communications," in [1992 Proceedings] The Third IEEE International Symposium on Personal, Indoor and Mobile Radio Communications, 1992, pp. 92–97.
- [18] D. V. Charles, "Minimum mean squared error estimation," Bulletin of the Australian Mathematical Society, vol. 30, no. 2, pp. 317–318.
- [19] D. P. Kingma and J. Ba, "Adam: A method for stochastic optimization," *Computer Science*, 2014.