# Confused Modulo Projection based Somewhat Homomorphic Encryption - Cryptosystem, Library and Applications on Secure Smart Cities

Xin Jin, Hongyu Zhang, Xiaodong Li\*, Haoyang Yu, Beisheng Liu, Shujiang Xie, Amit Kumar Singh, *Member, IEEE*, and Yujie Li

Abstract—With the development of cloud computing, the storage and processing of massive visual media data has gradually transferred to the cloud server. For example, if the intelligent video monitoring system cannot process a large amount of data locally, the data will be uploaded to the cloud. Therefore, how to process data in the cloud without exposing the original data has become an important research topic. We propose a single-server version of somewhat homomorphic encryption cryptosystem based on confused modulo projection theorem named CMP-SWHE, which allows the server to complete blind data processing without seeing the effective information of user data. On the client side, the original data is encrypted by amplification, randomization, and setting confusing redundancy. Operating on the encrypted data on the server side is equivalent to operating on the original data. As an extension, we designed and implemented a blind computing scheme of accelerated version based on batch processing technology to improve efficiency. To make this algorithm easy to use, we also designed and implemented an efficient general blind computing library based on CMP-SWHE. We have applied this library to foreground extraction, optical flow tracking and object detection with satisfactory results, which are helpful for building smart cities. We also discuss how to extend the algorithm to deep learning applications. Compared with other homomorphic encryption cryptosystems and libraries, the results show that our method has obvious advantages in computing efficiency. Although our algorithm has some tiny errors  $(10^{-6})$ when the data is too large, it is very efficient and practical, especially suitable for blind image and video processing.

Index Terms—Smart Cities, Security and Privacy, Cloud Services, Blind Computing, Privacy Preserving, Confused Modulo Projection, Somewhat Homomorphic Encryption, Blind Vision.

#### I. INTRODUCTION

With the wide application of cloud computing technology, more and more people become used to reling on the powerful

Hongyu Zhang, Xiaodong Li and Beisheng Liu are with Department of Cyber Security, Beijing Electronic Science and Technology Institute, Beijing 100070, China. \*Corresponding author, E-mail: lxdbesti@163.com.

Haoyang Yu is with Department of Cyber Security, Beijing Electronic Science and Technology Institute, Beijing 100070, China and Beijing University of Posts and Telecommunications, China.

Shujiang Xie is with School of Economics, Minzu University of China.

Amit Kumar Singh is with the Computer Science and Engineering Department, NIT Patna, Bihar, India.

Yujie Li is with Kyushu Institute of Technology 1-1 Sensui-cho Kitakyushu, 804-8550 Japan

Copyright (c) 2020 IEEE. Personal use of this material is permitted. However, permission to use this material for any other purposes must be obtained from the IEEE by sending a request to pubs-permissions@ieee.org. computing power and unique algorithm of cloud to process their image and video information. Although image and video intelligent cloud service brings great convenience to users, it also give rise to the security issues of users' privacy information. Once the attacker successfully attacks the cloud storage server, the attacker misuses these image data carrying a large amount of user privacy for illegal behavior.

1

Blind computing is a method and technology for processing the original content of the data without touching it. Visual blind computing is a kind of blind computing. It includes not only simple visual data processing such as target detection and target recognition, but also can be applied to various complex visual data processing, such as semantic segmentation [1], [2]. As early as 2006, Avidan et al. [3] proposed the concept of blind vision and a blind computing version of the classic Viola & Jones target detection algorithm using standard cryptographic tools. The server performs remote facial blind detection without leaking the parameters of the target detector. But the effectiveness of cryptographic algorithm is low, it takes several hours to scan an ordinary image. In 2009, Upmanyu et al. proposed a framework [4] to carry out privacy-preserving surveillance based on secure multi-party computation [5]. It splits each frame into a set of random images and sends them to different servers. Each image by itself does not convey any meaningful information about the original frame, while collectively, it retains all the information. This solution is derived from a secret sharing scheme based on the Chinese Remainder Theorem (CRT) [6], suitably adapted to image data. But the method leads to satisfactory results only in controlled environments. It can become problematic in practical applications [7]. The conditions of use are harsh. This solution requires multiple servers to work at the same time to get the results, and if the data of multiple servers is leaked, the attacker can recover the data to get the original data. In 2010, Osadchy et al. proposed a privacy-protected face recognition protocol [8]. This protocol realizes face recognition with privacy protection by computing Hamming distance between compact representation of face image and privacy protection. In 2013, Chu et al. proposed a real-time detection method for video moving targets with privacy protection in a cloud environment [9]. In this method video frames are encrypted by color flipping, pixel rearrangement, matrix multiplication, and quantization. This process does not change the Gaussian statistical properties of the video frame, so the server can still get the moving object detection results of encrypted frames

Xin Jin is with Department of Cyber Security, Beijing Electronic Science and Technology Institute, Beijing 100070, China and State Key Laboratory of Cryptology, P.O. Box 5159, Beijing, 100878, China.

through the video moving object detection method based on Gaussian mixture model. In 2014, Chu et al. proposed a privacy preserving multi camera target tracking method [10]. The distance calculation method based on garbled circuit arranges more computation to a single monitoring terminal, which reduces the cooperative calculation of multiple monitoring terminals. Under the condition that the accuracy rate of target tracking is approximate or higher than that of traditional non privacy preserving tracking algorithm, the overall time cost is only a few seconds higher than that of non-privacy preserving tracking algorithm. In 2015, Bost et al. proposed a machine learning classification protocol for encrypted domain data, which can be applied to face detection of user video images [11]. In this work, three privacy preserving classifiers are constructed: hyperplane decision, naive Bayes and decision tree, which can be combined by AdaBoost. In 2017, Jin et al. proposed a privacy preserving face image detection protocol based on random base image representation in typical cloud computing environments, and implemented a privacy preserving face image detection algorithm on OpenCV [12]. In recent years, with the rise of deep learning research, visual blind computing for deep learning has become a new research direction.

In order to improve the performance of blind computing, based on multi-party computing, homomorphic cryptography, functional encryption, security sharing and other types of cryptography method are continuously applied to blind calculations. The research of secure multi-party computing is mainly about how to calculate a contract function safely without a trusted third party, and ensure that the input of each participant is secret. Secure multiparty computing was first proposed by Yao [13] in 1982. In recent years, there have been some new research developments in secure multiparty computing [14]–[17]. The operating efficiency of secure multi-party computing is still significantly lower than that of computing using a trusted third party. For this reason, using other cryptographic or mathematical tools to construct secure multi-party computing protocols for specific problems is also a research direction. Functional encryption was first proposed by Dan et al. [18] in 2011, that is, under the premise of authorized key, the specific function of plaintext can be calculated through ciphertext, but plaintext cannot be obtained. In recent years, function encryption has made some theoretical progress, although there is still a big gap in efficiency from the practical [19], [20].

The concept of homomorphic encryption was first proposed in 1978 [21]. The emergence of homomorphic encryption technology allows users to make a meaningful calculation on cipher text directly, and the result is still a cipher text. At present, homomorphic encryption has no unified classification standard, but it can be divided into partial homomorphic encryption (PHE), somewhat homomorphic encryption (SWHE) and full homomorphic encryption (FHE) according to its development stage, types and times of ciphertext operation. PHE only supports a single type of ciphertext field homomorphism (additive homomorphic properties or multiplicative homomorphic properties). Paillier encryption scheme [22] proposed in 1999 is the most widely used PHE scheme. It satisfies the additive homomorphic properties and scalar multiplicative homomorphic properties. Partial homomorphic encryption schemes are relatively mature in application due to their simple structure and high efficiency. However, its application scope is still limited because it only supports a single type of homomorphic operation in ciphertext field. SWHE scheme can support both additive homomorphic properties and multiplicative homomorphic properties, but it can only do limited times of addition or multiplication operations. In 2005, Boneh et al. Proposed a BGN scheme [23] with semantic security, which is constructed by using the structural characteristics of algebraic rings. This is the first scheme that can support both unlimited times of ciphertext addition and one-time multiplicative homomorphism operation. FHE scheme can realize the additive homomorphic properties and multiplicative homomorphic properties, and can do any times of addition and multiplication operations. In 2009, Gentry constructed a FHE scheme [24] based on ideal lattice for the first time. A SWHE scheme is constructed firstly in this scheme which can only evaluate low depth circuits. To ensure security, "noise" is added to the ciphertext. However, this noise will increase with each operation until it leads to decryption error. Therefore, it is necessary to simplify the decryption circuit so that it can homomorphically calculate its own decryption circuit. Finally, SWHE can be transformed into FHE scheme which can homomorphically calculate any circuit by bootstrap. Since then, many scholars have optimized and simplified Gentry's scheme. In 2012, Brackerski et al. manage the noise level by modulus switching and construct a leveled fully homomorphic encryption schemes (capable of evaluating arbitrary polynomial-size circuits), without Gentry's bootstrapping procedure(BGV) [25]. In the following years, many scholars have improved the BGV scheme, in which Halevi et al. implemented BGV scheme with bootstrapping [26] and then greatly improved the efficiency of the scheme [27]. In 2012, Fan et al. ported Brakerski's FHE scheme(BFV) from the LWE to the RLWE setting and provided a detailed analysis of all subroutines involved such as multiplication, relinearisation and bootstrapping [28]. In 2016, Bajard et al. suggested a way to entirely eliminate the need for multi-precision arithmetic, and presents techniques to enable a full RNS implementation of FV-like schemes [29]. In 2016, Cheon et al. proposed a method to construct an approximate homomorphic encryption scheme (CKKS) [30]. It supports floating-point homomorphism operation, and can approximate add and multiply encrypted messages. A follow up work in 2018 by Cheon et al. proposed a method to refresh ciphertexts of CKKS scheme and make it bootstrappable for the evaluation of an arbitrary circuit [31]. Soon after, Chen et al. improved the bootstrapping result in Cheon's work by replacing the Taylor approximation of the sine function with a more accurate and numerically stable Chebyshev approximation and designing a modified version of the Paterson-Stockmeyer algorithm for fast evaluation of Chebyshev polynomials over encrypted data [32]. In recent years, some homomorphic encryption libraries based on these schemes have also been developed, such as Microsoft SEAL Library (support both BFV scheme and CKKS scheme) [33], IBM helib Library (support both BGV scheme and CKKS

scheme), etc. At present, the performance of fully homomorphic encryption is still far from practical application, and partial homomorphic encryption combined with specific visual application scenarios is more widely used in practical.

In this paper, we propose a single-server version of blind processing method-CMP-SWHE: Confused Modulo Projection based Somewhat Homomorphic Encryption algorithm. CMP-SWHE algorithm is based on the modulo projection theorem, the equivalence properties of congruences and the Chinese Remainder Theorem (CRT). This algorithm belongs to somewhat homomorphic encryption algorithm. On the client side, the original data is encrypted by amplification, randomization, and setting confusing redundancy. Operating on the ciphertext on the server side is equivalent to operating on the original data. As an extension, we designed and implemented a blind computing scheme of accelerated version based on batch processing technology to improve efficiency. We did a lot of experiments to test our scheme and applied it to blind foreground extraction, blind optical flow tracking and blind face detection. We also extend the algorithm to applications of deep learning. Experimental results show that although our algorithm has some tiny errors  $(10^{-6})$ , it is very efficient and practical, especially suitable for image and video processing, which does not require high accuracy.

The main contributions of this paper:

1. We propose a single-server version of Confused Modulo Projection based Somewhat Homomorphic Encryption algorithm (CMP-SWHE), which is based on the modulo projection theorem, the equivalence properties of congruences and the Chinese Remainder Theorem (CRT);

2. We design and implement a blind computing scheme of accelerated version based on batch processing technology to improve efficiency;

3. We design and implement a practical general library based on this CMP-SWHE algorithm, and experiments show that our library has great efficiency advantages in application;

4. We apply our scheme to various blind vision problems such as blind foreground extraction, blind optical flow tracking and blind object detection;

5. We discuss how to extend the algorithm to applications of deep learning.

# II. CMP-SWHE CRYPTOSYSTEM

#### A. Concept introduction

1) Modulo Projection: In geometry, any point in ndimensional space has a projection on each coordinate axis, and the projection on three axes can also determine the unique point in space. The modulo operation can be analogized here. The n two mutually prime modulo bases can be regarded as n coordinate axes, and an integer can be regarded as a point in the coordinate system. The result of modulo operation of this integer on a modulo base can be considered as a modulo projection on the coordinate axis. As shown in the figure 1, 31 is a point on the three-dimensional coordinate axis (7,11,13). Its projection on the "7 axis" is 3, the projection on the "11 axis" is 9, and the projection on the "13 axis" is 5. We can also call these three axes as modulo bases.

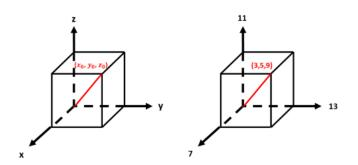


Fig. 1. Schematic diagram of modulo projection

TABLE I NOTATION TABLE

Notation	Meaning
a	Amplification factor
$\eta$	Random number
B	Modulo bases
$b_i$	The i-th module base
S	Position template
$s_i$	Correct modulo projection index of the i-th module base
P	Original data
p	Correct modulo projections
r	Confusing redundant modulo projections
e	Encrypted original data

2) Notation Table: To improve the understanding of the paper, we list all the notations and their meanings in Table I.

# B. Algorithm

CMP-SWHE algorithm consists of four parts: generating public key and private key, encryption, blind computing, decryption. In the first part, public key and private key will be generated at the client. In the second part, the original data will be encrypted at the client by amplifying, randomizing, calculating modulo projection, and setting confusing redundant modulo projections. In the third part, the server performs addition, subtraction, multiplication and other operations on the encrypted data, which is equivalent to the operation on the original data. In the last part, the client takes out the correct model projection according to the key, and decrypts the results according to CRT.

1) Generation of public key and private key: In CMP-SWHE, the public-private key mechanism is used to protect privacy. The former includes amplification factor (a) and modulo bases (B). The latter includes these two keys and position template (S), which contains the correct position of modulo projection of each modulo base. The maximum value of the random number  $\eta$  is also set in the private key. Every user can use their unique user key (U) to generate public and private key on the client side. Users keep their private keys, while the server only has public keys. In this way, we can ensure that only the user can get the correct answer and others cannot get original data through the server. The specific process is shown in Algorithm 1.

Since both modulo base group B and position template S are generated by the user key U, the length of the user key

U determines the maximum amount of redundancy and the maximum amount of modulo bases.

Algorithm 1 Generation of public key and private key

### **Require:**

User Key (U)

Ensure:

Public key and private key

- 1: We note that the time stamp when the client applies for this service is T.
- 2: Select *n* prime modulo bases to form a modulo base pool  $B_n = \{b_1, b_2, \cdots, b_n\} \cdot b_i$  is prime number.
- Befine the number of modulo bases N(n > N) and the number of confusing redundant modulo projections M−1, that is, there are M modulo projections in total.
- 4: Encrypt the timestamp T by AES (ECB mode) with U as the key to obtain a ciphertext ( $C_1$ ). After  $C_1$  is converted to binary, every 6 bits corresponds to an index  $(s_i)$  for position of correct modulo projections. We make up the position template S with N position indexes.  $S = \{s_1, s_2, \dots, s_N\}, \quad 0 \le s_i \le M 1, \quad i = 1, 2, \dots, N.$
- 5: Encrypt ciphertext  $C_1$  by AES (ECB mode) with U as the key to obtain a ciphertext  $(C_2)$ . After  $C_2$  is converted to binary, every 6 bits corresponds to an index  $(b_i)$  for number of modulo base. We make up the modulo base group B with N modulo base indexes. The elements  $b_1, b_2, \dots, b_N$  corresponds to the index in modulo base pool  $B_n$ .  $B = \{b_1, b_2, \dots, b_N\}, i = 1, 2, \dots, N$ .

# 2) Encryption:

In section II-B1, we get public key and private key. Now, we can use these keys to encrypt the original data on the client side. Suppose there are 20 modulo bases and 63 confused redundancies. First, the original data modulo each corresponding modulo base, and get 20 modulo projections. Then, for each modulo base, we add 63 confusing redundant modulo projections. After these two operations, we will get a  $20 \times 64$  ciphertext. For each modulo base, the location of the correct modulo projection in these 64 projections is determined by the location template (S) in the private key.

In reality, not only the client has the privacy to be protected, but also the server. For example, the training model, parameters or algorithms are provided by the server as business secrets, and the server does not want them to be disclosed. However, the server can't hold the private key in CMP-SWHE, so that the server can't insert the real modulo projection into confused redundant modulo projections according to the private key like the client. To solve this problem, we provide different encryption interfaces for the client side and the server side. The client encrypts according to the private key, and the server encrypts according to the public key. When encrypting according to the public key, redundant projections should also be set, but they are only for the unity of the cipher structure, rather than to confuse the real modulo projection. It is not necessary to protect the location of the real modulo projection, so we store the real modulo projection in each location (64).

Take encrypting original data P to ciphertext e as an example. The specific process is shown in Algorithm 2.

# Algorithm 2 Encryption

# **Require:**

Original data (P)

Ensure:

- Encrypted original data (Ciphertext C)
- 1: Generate a random integer array  $R = \{R_1, R_2, \dots, R_M\}$  as confusing redundant data.
- 2: Scale up and randomize original data P.

$$P' = aP + \eta \tag{1}$$

3: Scale up and randomize confusing redundant data R. This step is not required for encryption based on public key on the server side.

$$R'_{i} = aR_{i} + \eta, R' = \left\{ R'_{1}, R'_{2}, \dots, R'_{M-1} \right\}$$
  
$$i = 1, 2, \dots, M-1$$

4: Calculate the correct modulo projections p.

$$p = \{p_1, p_2, \cdots, p_N\}, p_i = P' \mod b_i, \quad i = 1, 2, \dots, N$$

5: Calculate confusing redundant modulo projections r. (1) For encryption based on private key on the client side:

$$r_{i} = \{r_{i_{1}}, r_{i_{2}}, \dots, r_{i_{M}}\}, i = 1, 2, \dots, N$$
$$r_{i_{j}} = R'_{i} \mod b_{i}, j = 1, 2, \cdots, M$$
$$r = \{r_{1}, r_{2}, \cdots, r_{N}\}$$

(2) For encryption based on public key on the server side:

$$r_{i} = \{r_{i_{1}}, r_{i_{2}}, \dots, r_{i_{M}}\}, \quad i = 1, 2, \dots, N$$
$$r_{i_{j}} = P' \mod b_{i}, \quad j = 1, 2, \cdots, M$$
$$r = \{r_{1}, r_{2}, \quad \cdots, \quad r_{N}\}$$

- 6: Insert the correct modulo projections p into confusing redundant modulo projections r according to position template S and then obtain the M × N ciphertext e.
  (1) Equation for a second second
  - (1) For encryption based on private key on the client side:

$$e_{ij} = \text{encrypt}(P) = \begin{cases} r_{ij}, j \neq S_i \\ p_i, j = S_i \end{cases}$$
$$i = 1, 2, \dots, N, \quad j = 1, 2, \dots, M$$

(2) For encryption based on public key on the server side:

$$e_{ij} = \operatorname{encrypt}(P) = p_i, j = S_i, i = 1, 2, \dots, N$$

#### 3) Blind Operation:

In this part, we will add, subtract or multiply the ciphertext obtained in section II-B2 on the server side. Because of the homomorphism of modulo operation, the operation of ciphertext is equivalent to the operation of plaintext. At the end of this part, we will get the blind calculation results of the ciphertext. In this process, the server does not have the location template (S) in the private key, it will not know which are correct modulo projections. The specific process is shown in Algorithm 3.

#### *4) Decryption:*

In this part, we will decrypt the blind calculation results of ciphertext obtained in section II-B3 on the server side. First,

# **Require:**

Encrypted original data (Ciphertext e) **Ensure:** 

Result of e(f(e))

- 1: Make the expression homogeneous by multiply items with low order by amplification a. The concept of order is described in detail in section III-A1.
- 2: According to Congruent equivalence property and its extension theorem bellow, we can add, subtract, multiply and power (Collectively referred to as f) ciphertext at the server.

 $(x + y) \mod b = ((x \mod b) + (y \mod b)) \mod b$  $(x-y) \mod b = ((x \mod b) - (y \mod b) + b) \mod b$  $(x * y) \bmod b = ((x \bmod b) * (y \bmod b)) \bmod b$  $x^y \mod b = (x \mod b)^y \mod b$ 

Suppose that ciphertext x, y, z are obtained by encrypting plaintext X, Y, Z. x = encrypt(X), y = encrypt(Y), z = encrypt(Z). A series of blind operations are performed on these three ciphertexts to obtain a result f(x, y, z) of size  $M \times N$ . By decrypting it, we can get the calculation result of the original data x, y, z. f(X, Y, Z) = decrypt(f(x, y, z))

extract blind operation results of correct modulo projections (20) from blind operation results of all the module projections  $(20 \times 64)$ . Then, the blind calculation results of the original data will be obtained through the Chinese Remainder Theorem. The specific process is shown in Algorithm 4.

# Algorithm 4 Decryption

# **Require:**

Result of e(f(e))

# **Ensure:**

Result of  $P(\mathbf{f}(P))$ 

- 1: Takes out the correct modulo projections of calculation results  $p = \{p_1, p_2, \cdots, p_N\}$  according to the position template S.
- 2: Decrypt the results of original data f(X, Y, Z) according to CRT.

$$f(X, Y, Z) = \frac{\left(\sum_{i=1}^{i=N} p_i B_i B_i^{-1}\right) \mod B_s}{a^t}$$

where t is the order of the polynomial,  $B_s = \prod_{i=1}^{i=N} b_i$ ,  $B_i = B_s/b_i$ ,  $B_i B_i^{-1} = 1 \mod b_i$ .

#### 5) Parameter setting:

1. Every modulo base  $b_i$  in modulo base group is prime number. This is the requirement of Chinese Remainder Theorem.

2. The random number  $\eta$  corresponding to each original data is different. In addition,  $\eta_{max} > \max(b_i)$ , so that original data can be cover up after modulo operation. The reason for this setting is discussed in detail in section II-C.

3.  $a >> \eta$ . Only in this way can the random number and its derived noise be eliminated after CRT. The reason for this setting is discussed in detail in section II-D. 4.  $w * (a * \max(P))^t < \prod_{i=1}^{i=N} b_i$ , where w is the number of terms of the polynomial and t is the order of the polynomial. 6) Examples:

In Figure 2, We give an example to describe the whole process of blind adding two pixels in detail. Consider these two pixels with value x = 68 and y = 78. Let the amplification factor a be 33, the number of modulo bases N be 3, the modulo base  $B = \{b_1, b_2, b_3\}$ , where  $b_1 = 19$ ,  $b_2 = 29$ ,  $b_3 = 29$ ,  $b_3 = 10$ 31 and the number of redundancies M be 2. The parameters set here are just for the convenience of display. In the actual process, the parameters will be different.

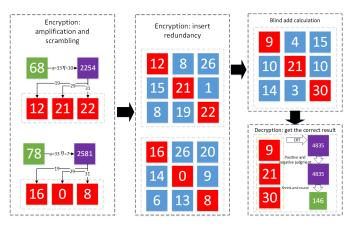


Fig. 2. Example of blind addition of two numbers

In the encryption stage, suppose the random numbers are 10 and 7, then the resulting of Equation 1 is  $68 \times$ 33 + 10 = 2254 and  $78 \times 33 + 7 = 2581$ . After encryption, the plain data x becomes encrypt(x) = $\{[12, 8, 26], [15, 21, 1], [8, 19, 22]\}$ , and the plain data y becomes encrypt $(y) = \{ [16, 26, 20], [14, 0, 9], [6, 13, 8] \},$ the client sends encrypt(x) and encrypt(y) to the server.

In the blind calculation stage, the server performs addition operation on the encrypted data, and performs modulo operation according to the modulo base B, and finally obtains the calculation result as encrypt(x + y) = $\{[9, 4, 15], [10, 21, 10], [14, 3, 30]\}$ , and sends the calculation result to the client.

In the decryption stage, the correct modulo projections of calculation results  $d = \{d_1, d_2, d_3\} = \{9, 21, 30\}$ . Using the Chinese remainder theorem, we get 4835. Then, we reduce the result by 33 times and get 146.515152. Finally, we remove the decimal and keep the integer part, and get 146(68+78 = 146). The reason why there is a decimal is that we add random numbers to cover the real data during encryption.

#### C. Analysis of Privacy

The original data protection mechanism of first enlarging the original data by a certain multiple a and then adding a small random number  $\eta$  (Formula 1) has been used in Upmanyu's work [4]. Here is a brief introduction to its principle: As can be seen from Figure 3, if we only do modulo operation on the original data, when the modulo base is not small enough,




Fig. 3. The different effect of the size of modulo base on encryption

due to the values of adjacent pixels are correlated, the server can still see the general appearance of the original image. Therefore, we add a different random number to each pixel in the original image to achieve the purpose of scrambling. But with different random numbers, it is difficult to recover the original data after decryption. Therefore, we first multiply the original data by a huge amplification a, and then add a small random number. As can be seen from Figure 4(c), after this processing, the server cannot distinguish the original image. After decryption, we divide the original data by this amplification a. The error caused by the added random number can be ignored after dividing by the huge amplification a. However, if there are too many times of multiplication, or the multiplier is too large, this error will accumulate to a point that cannot be ignored. In section II-D, we analyze the factors that influence this error.




Fig. 4. The different effect of range of random number on encryption

We now analytically show that it is difficult to make statistical attacks on the frames after amplification and randomization under an optimum parameters selection. If the random number  $\eta$  follows the uniform distribution,  $U(0, r_{max} - 1)$ , the distribution of  $\eta' = \eta \% b_i$  would be:

$$\Pr\left(\eta'=x\right) = \begin{cases} \frac{l+1}{\eta_{\max}}, x < \eta_{\max}\%b_i\\ \frac{l}{\eta_{\max}}, x \ge \eta_{\max}\%b_i \end{cases}$$

, where  $x \in [0, b_i)$ ,  $l = \left\lfloor \frac{\eta_{max}}{b_i} \right\rfloor$ .  $\eta_{max}$  is set in the private key and known only to the client. In the ideal state, if  $\eta_{max}$  is the common multiple of each modulo base  $b_i$ , then  $\eta'$  completely follows the uniform distribution. That is, after the frame is enlarged and randomized, pixel values will be uniformly distributed and information in the original frame will not be revealed. But if  $\eta_{max}$  is not multiple of  $b_i$ , for the modulo

projection x' of pixel x, which is amplified and randomized,  $\Pr(x \in [0, \eta_{\max}\% b_i)) > \Pr(x \in [\eta_{\max}\% b_i, b_i))$ . That is, x' is slightly more likely to be in a particular region. Although the probability difference is only  $\frac{1}{\eta \max}$ , in some extreme cases, hackers may find the rule. Figure 4 shows the effect of random numbers of different sizes on encryption. In 4(b) and 4(e), we set  $\eta_{max} < 20$ , while in 4(c) and 4(f)  $\eta_{max} > \max(b_i)$ . Perhaps in some normal images, like Figure 4(a), the random number size has little effect on the encryption results. But in some extreme cases, such as in Figure 4(d), if the random number is too small, we can still see the black-and-white division line of the original image in the ciphertext image 4(e). Therefore, on the basis of Upmanyu's paper [4], we have made a more strict limit on the range of random numbers as  $U(0, \eta_{\max})$ ,  $\max(b_i) < \eta_{\max} << a$  in Section II-B5. Further,  $\eta_{max}$  should be as large as possible in this range. Because the larger the  $\eta_{max}$ , the larger the *l* and the smaller the  $\frac{1}{\eta \max}$ . When the  $\frac{1}{\eta \max}$  is small enough, the distribution can be regarded as approximately uniform. In Figure 5, we show the gray histogram of the original frame and the encrypted frame, which can reflect the relationship between the frequency of gray pixels and the gray level. It can be seen that the encrypted histogram is flat, which makes hackers unable to attack by analyzing its statistical characteristics. In other words, our scheme has a strong ability to resist statistical attacks.

Upmanyu's work [4] split each frame after amplification and randomization into a set of random images and send to several servers to ensure the information security. In our scheme, we send this set of random images to the same server for processing. So, how can we prevent privacy information leakage that may result from this change? We add a certain number of confusing redundant modulo projections for each modulo base after calculating the correct modulo projection. Suppose we have N modulo bases and M-1 confusing redundancies. Because the server does not hold private key, the probability of getting N correct modulo projections without location template is  $\frac{1}{M^N}$ . When M and N are larger, the attack is more difficult and the security is higher. Ideally, when Mand N are set to be large enough, the attacker will not be able to carry out exhaustive attacks. However, if M and N are very large, the computing cost will also be large. Therefore, users need to find a balance between security and efficiency according to their own needs. How the modulo bases and confusing redundancies influence the efficiency is analyzed in detail in Section III-B1.

In order to verify the sensitivity of the key more intuitively, we use the correct private key to encrypt Figure 4(a), and then use the wrong private key to decrypt. The decryption result is shown in Figure 6. In Figure 6(a), we change only one module base in the private key, and in Figure 6(b), we change only one module base's location template. It can be seen that although the slight change of the private key has a huge impact on the decryption result, which can prove that our scheme is safe.

In conclusion, based on the idea of frame splitting proposed in Upmanyu's work [4], we changed the multi-server version into a single-server version. In order to avoid the security problems caused by this change, we add the confused redundancy mechanism and the corresponding public-private key

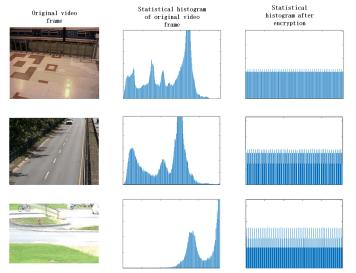


Fig. 5. Gray histogram comparison between plain video frames and encrypted video frames.

mechanism. To further prevent leakage of privacy information in some extreme cases, we also standardize the range of random numbers. In addition, in order to prove that our single server version is consistent with the function in Upmanyu's work [4], we reproduce all its applications in Section IV.



error

Fig. 6. Key sensitivity.

#### D. Error Analysis

There is a limitation in CMP-SWHE algorithm, that is, random numbers are added in encryption, which cannot be eliminated without decryption.

For example, if we want to add plaintext X and Y, we first encrypt the plaintext to get ciphertext  $(aX + \eta_1) \mod B$  and  $(aY + \eta_2) \mod B$ , where a is the amplification factor,  $\eta_1$  and  $\eta_2$  are random numbers, and B is the modulo group. The result of blind addition is  $(aX + \eta_1 + aY + \eta_2) \mod B$ . After decryption, we get the addition result of plaintext X and Y:  $\frac{aX+\eta_1+aY+\eta_2}{a} = X + Y + \frac{\eta_1+\eta_2}{a}$ . This result has an additional error term  $\frac{\eta_1+\eta_2}{a}$  than the real addition result X+Y. When a is large enough, the error term can be rounded to 0. But if the ciphertext is added infinitely, the error may increase continuously until it cannot be ignored (> 1).

Blind multiplication is more complex. If we want to add plaintext X and Y, we first encrypt the plaintext to get ciphertext  $(aX + \eta_1) \mod B$  and  $(aY + \eta_2) \mod B$ . The result

TABLE II Amplification factor a (take 4000 \* 2500 = 10000000 as an example)

amplification factor	result	error(quantity)	error ratio(proportion)
1000000	overflow		
1000000	1000004	4	$4 \times 10^{-6}$
100000	10000030	30	$3 \times 10^{-5}$
10000	10000415	415	$4.15 \times 10^{-4}$

TABLE III Times of multiplication (take the actual result as 10000000 for example)

Polynomial (Multiplication times)	result	Error	Error ratio
10*10*10*10*10*10*10 (6)	overflow		
100*10*10*10*10*10 (5)	10003534	3534	0.03534%
1000*10*10*10*10 (4)	10002093	2093	0.02093%
10000*10*10*10 (3)	10002025	2025	0.02025%
100000*10*10 (2)	10001158	1158	0.01158%
1000000*10 (1)	10000424	424	0.00424%

TABLE IV Size of multipliers (take the real result as 10000000 for example)

multiplier	result	error	Error ratio
10000*1000	1000006	6	$6 \times 10^{-7}$
20000*500	1000007	7	$7 \times 10^{-7}$
50000*200	10000020	20	$2 \times 10^{-6}$
100000*100	10000049	49	$4.9 \times 10^{-6}$
200000*50	10000114	114	$1.14 \times 10^{-5}$

of blind multiplication is  $(aX + \eta_1)(aY + \eta_2) \mod B$ . After decryption, we get the multiplication result of plaintext X and Y:  $\frac{(aX+\eta_1)(aY+\eta_2)}{a^2} = XY + (\frac{\eta_1}{a}Y + \frac{\eta_2}{a}X + \frac{\eta_1\eta_2}{a^2})$ . This result has three additional error terms  $\frac{\eta_1}{a}Y + \frac{\eta_2}{a}X + \frac{\eta_1\eta_2}{a^2}$  than the real addition result XY. If ciphertext is multiplied continuously, which means that "X" and "Y" will keep increasing, the error term will keep accumulating rapidly until it will not be ignored. In addition, with the increase of times of multiplication, the error will increase faster.

Due to the accumulation of errors, CMP-SWHE algorithm cannot support blind calculation of any number of times without errors. That is, CMP-SWHE is not a FHE scheme, but a SWHE scheme. We do not recommend users who require high accuracy to calculate ciphertext too many times without decryption.

An important question is, are these errors acceptable? The influence factors of error and their specific effects are quantified and analyzed as follows: We can draw a conclusion from Table II that within a limited range, the larger the amplification factor a, the smaller the error. Therefore, on the premise of no overflow, we try to maximize the amplification a. We can draw a conclusion from Table III that the more times of multiplication, the larger the error. We can draw a conclusion from Table IV that with the same product, the larger the difference between multipliers, the larger the error.

In fact, times of multiplication and size of multipliers do not affect the error independently. No matter how many times the multiplication is carried out, each multiplication is carried out in turn. When one multiplication operation is finished, the result will become the multiplier of the next multiplication.

It can also be seen from Table II, III and IV that the error and error ratio are very small in the case of limited times of calculation in ciphertext, which can be accepted in applications, especially in the fields of video and image processing that require limited and acceptable accuracy.

#### E. Accelerated version based on batch processing

In practical applications, it will take much time to separately perform a series of blind operations on large scale data. For example, in image and video processing, to process each pixels in a  $700 \times 500$  figure, this series of operations needs to be done 350,000 times. To shorten the calculation time, we propose a batch processing version of CMP-SWHE based on the ciphertext packaging technology, which allows multiple elements to be operated at the same time. The specific operation flow of batch processing *n* elements  $(x_1, \dots, x_n)$  is:

Take *n* primes as a new modulo base group (or coordinate axis of the modulo)  $B_{new} = \{B_{new1}, \dots, B_{newn}\}$  and combine these *n* elements into a "large number" X according to the Chinese remaining theorem (CRT): X mod  $B_{newi} = x_i, i = 1, 2, \dots, n$ . It should be noted that this modulo base group  $B_{new}$  is only owned by the client side and cannot be obtained by the server side.

After that, a series of operations in section II-B can be performed on X. After the blind computation result Y is obtained, we just need to do the following to obtain corresponding operation results  $(y_1, \dots, y_n)$  of each element of the original data:  $Y \mod B_{newi} = y_i, i = 1, 2, \dots, n$ . In this process, the security of our algorithm will not be reduced. On the contrary, because the server doesn't know the modulo base group  $B_{new}$ , so it doesn't know how to synthesize the large number. As a result, it makes the attacker more unable to get the original data.

In order to verify the performance of batch processing scheme, we have carried out foreground extraction processing mentioned in section IV-A on many  $576 \times 720$  images. Table V shows the average time spent on encryption, blind calculation and decryption of each image under different levels of parallelism.

It can be seen from Table V that the time of encryption(including time of packing ciphertext), blind calculation (blind subtraction) and decryption(including time of decomposing ciphertext) decreases in a corresponding multiple with the increase of bitch size. For example, when the batch size is 4, the encryption time is 5.014 seconds, and when the batch size is 8, the encryption time is 2.543 seconds. The former is about twice (8/4=2) as long as the latter. The reason why there is no strict multiple decrement is that, in addition to the accidental factors, there is another reason: It will take a little extra time to package the ciphertext into a batch or decompose the ciphertext of a batch. In fact, the process of package 16 elements into 1 element or decomposing 1 element into 16 elements also requires a little extra computing time. If we don't do batch processing, we don't need to spend this extra time. But this sacrifice is cost-effective, because it takes much less time to encrypt 1 element than to encrypt 16 elements.

 TABLE V

 PROCESSING TIME REQUIRED FOR DIFFERENT BATCH SIZES

batch size	Encryption	Blind computing	Decryption
1	30.884s	18.343s	60.381s
4	5.014s	4.658s	14.498s
8	2.543s	2.341s	7.164s
12	1.709s	1.547s	4.907s
16	1.298s	1.307s	3.664s
20	1.042s	0.927s	2.912s

In conclusion, experimental results show that batch processing version of CMP-SWHE greatly improves the efficiency. In addition, as the batch size increases, it takes less time.

However, there are some limitations in this batch processing scheme: All intermediate results of all blind computing operations on each element must be smaller than its corresponding modulo base, otherwise the results obtained are not unique.

### III. CMP-SWHE SOFTWARE LIBRARY

In order to facilitate users to use this algorithm directly in various application scenarios without realizing specific algorithm details. We have integrated CMP-SWHE algorithm into a General algorithm library based on C ++ language.

### A. Design of the Library

There are many issues need to be considered when integrating CMP-SWHE algorithm into a general algorithm library.

1) Automatic Homogeneous Processing:

A critical issue is that the addition, subtraction, multiplication, and other operations in CMP-SWHE algorithm require the operands on both sides of the operator have the same "order". The "order" here refers to the number of times of plaintexts are encrypted. For example, in polynomial xy + z, x, y, and z here are ciphertexts, the order on the left side of the addition operator is 2, and the order of right side is 1. At this time, according to the algorithm, the right term needs to be multiplied by the amplification a to be directly added. This operation is to ensure that the real result can be restored after dividing by  $a^2$  during decryption. But if the user doesn't know a, he can't make it up by himself. And even if users know it, it's too complicated for them to make up. Therefore, by storing order in the ciphertext structure, our library realizes the function of automatically complementing order before operation.

#### 2) Semi-blind Computation:

Sometimes users not only need to add, subtract and multiply two ciphertexts, but also need to add, subtract and multiply one ciphertext and one plaintext. Therefore, our library also supports "Semi-blind" computing, providing users with corresponding interfaces. We first encrypt the plaintext operand, and then blind calculate this ciphertext with the other ciphertext operand. If the plaintext operand comes from the server and the client is not allowed to know or unnecessary to know, the server can encrypt according to the public key instead of the private key.

### B. Library Performance

1) Algorithm performance:

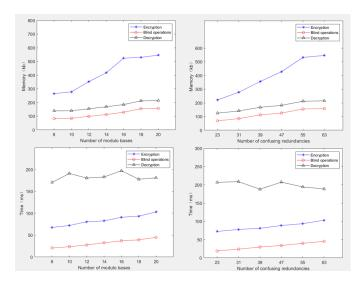


Fig. 7. The influence of modulo bases and confused redundancies on time and memory consumption.

We do a series of blind calculations on 24 sets of integers with different modulo bases and confused redundancies to test performance, including addition, subtraction, multiplication and negation. Figure 7 shows the influence of confused redundancies and modulo bases on time and memory consumption. For encryption and blind calculation, more module bases and confused redundancies will undoubtedly increase time and memory consumption. On the contrary, since only the extracted correct modulo projections need to be decrypted, the effect of confused redundancies on decryption time is not in positive proportion.

In CWP-SWHE, encryption and decryption are completed on the client side, while blind operations are carried out on the server side. Taking 20 modulo bases and 64 confused redundancies as an example, it takes 103 ms & 546 kb for encryption, 46 ms & 158 kb for the series of blind operations, and 188 ms & 215 kb for decryption. In other words, the computation cost of the client side and server side are 291 ms & 761 kb and 46 ms & 158 kb, respectively. In addition, as the client side is only responsible for data encryption and decryption, as long as the original data is the same, the computing cost of the client will not change, no matter how complex blind calculations become.

2) Comparison with other homomorphic encryption algorithms: We compared the performance of CMP-SWHE with four widely used fully homomorphic algorithms described in Section I: faster BGV scheme with bootstrapping [27](implemented by IBM HElib library),a full RNS variant of BFV scheme with [29](implemented by Microsoft SEAL library), CKKS scheme with bootstrapping [31](implemented by HEAAN v1.1 library), improved CKKS scheme with bootstrapping [32](implemented by HEAAN v2.1 library). We performed the same series of operations on 24 sets of integers, including addition, subtraction, multiplication, and negation. The experimental results with the setting of 20 modulo bases and 63 confusing redundancies in CMP-SWHE are shown in Table VI and VII. The encryption here includes the process of parameter and key generation. Obviously, our library takes less time and memory than the other two Fully homomorphic encryption libraries. In other words, we have a huge advantage in efficiency.

TABLE VI TIME COMPARISON (MILLISECONDS)

	Ours	[29]	[27]	[31]	[32]
Enc.	140	4909	25439	2771	2720
Cal	52	9575	2980	2022	1729
Dec.	243	1813	1480	437	387

TABLE VIIMemory comparison (kilobytes)

	Ours	[29]	[27]	[31]	[32]
Enc.	553	13566	210032	185076	198520
Cal	1581	40071	219772	221988	227256
Dec.	2155	40702	219772	221988	227320

We also compare CMP-SWHE with other partial homomorphism encryption and somewhat homomorphism encryption algorithms. Since most of the latest PHE and SWHE algorithms are combined with specific application scenarios, which makes it difficult for us to compare their performance under the same conditions, we choose two classical PHE and SWHE algorithms as reference: Paillier encryption scheme [22] and BGN scheme [23].

We encrypt, blind add and decrypt two integers several times, and average the time and memory consumption. The time and memory consumption results are shown in Table VIII- IX. It can be seen that compared with the other two schemes, our scheme greatly reduces the operation time and memory consumption.

Compared with PHE schemes, our scheme has both additive homomorphic properties and multiplicative homomorphic properties. Compared with the classical SWHE scheme BGN, our additive homomorphic operation can be done many times, not only once. Compared with FHE schemes, our efficiency has a great advantage and is more suitable for application, especially for the image and video fields which does not need such high accuracy and precision. Based on these comparisons, although our scheme has errors, it is still more suitable for application. In addition, we provide users with detailed error analysis in section II-D for reference and evaluation.

 TABLE VIII

 TIME COMPARISON ON 3 SCHEMES

	Ours(ms)	Paillier(ms)	BGN(ms)
Encryption	0.8	11	91
Blind addition	0.1	32	70
Decryption	0.1	15	69

TABLE IX					
Memory	COMPARISON	on 3	SCHEMES		

	Ours(kb)	Paillier(kb)	BGN(kb)
Encryption	9	1008	12583
Blind addition	20	5034	7340
Decryption	9	0	6814

#### IV. APPLICATIONS ON BLIND VISION

In this section, we show how our CMP-SWHE is applied on blind vision problems, such as blind foreground extraction, blind optical flow tracking and blind object detection. These applications are very helpful for building a smart city.

#### A. Blind Foreground Extraction

Foreground extraction is a technology for extracting foreground objects from images or videos [34]. In reality, pixel level foreground extraction, such as extracting moving people from a surveillance video, sometimes has to be calculated on the cloud server because of the high computational overhead. But in order to protect our privacy, we don't want to expose the original video information to the server. CMP-SWHE can make the server process encrypted data without contacting the original data, which can effectively solve this problem. Common foreground extraction algorithms are: Background-Difference algorithm [35] and Frame-Difference algorithm [36], Vibe algorithm [37], etc.

Frame-Difference Algorithm subtract the pixels of a frame from those of its next frame to obtain a gray-scale difference image. Then, the difference image is thresholded to extract the moving region. If the frame number of two frames is k and k + 1 and their frame image is  $f_k(x, y), f_{k+1}(x, y)$ . The threshold of difference image is T, and the difference image is represented by D(x, y).  $D(x, y) = \begin{cases} 1, |f_{k+1}(x, y) - f_k(x, y)| > T \\ 0, \text{ others} \end{cases}$ . Background-Difference algorithm,

bilierence algorithm is similar to Frame-Difference algorithm, but it makes the difference operation between current image frame and the background image instead of the next frame. In order to avoid the influence of the change of the ambient light, the background image will be updated according to the current image frame.

The experimental results of Foreground extraction are shown in figure 8.(a) is the first frame of a surveillance video in a subway station. (b) and (c) are two adjacent video frames. (d) is the result of blind foreground extraction on (b) with Background-Difference algorithm. (e) is the result of blind foreground extraction on (b) with Frame-Difference algorithm.

#### B. Blind Optical Flow Tracking

In simple terms, optical flow is the instantaneous speed and direction of each point in the image [38]. Sometimes, we need to track the moving trail of a moving object from a surveillance video. This requires us to find positions of each moving pixels in the adjacent two frames. The general optical flow algorithm needs to find the feature points first, and then perform optical flow analysis on the feature points. We take moving points obtained in section IV-A as feature points here.

# Algorithm 5 Blind Object Detection

# Require:

An image

Ensure:

- The location of the specific object in the image without leakage of the image content.
- 1: Assuming that there are m modulo bases, the client performs corresponding modulo operations on the mmodulo bases respectively to obtain m modulo projection subgraphs and set confusing redundancy;
- 2: Calculate the integral graph for each subgraph and pass it to the server;
- 3: For each detection window:

(1) For each weak classifier in each strong classifier, calculate the relevant haar feature value of corresponding window area of each subgraphs, and pass them to an additional server;

(2) The additional server synthesizes the feature value of the original image in this window through CRT and compares it with the threshold value of the weak classifier. Then, the additional server returns the comparison results to the computing server;

(3) The computing server adds the comparison result of each weak classifiers in the strong classifier to obtain the "strong classification figure value" and transmits it to the additional server;

(4) The additional server compares the "strong classification figure value" with the threshold of the strong classifier, and returns the result to the computing server;
(5) As long as the classification result value of a strong classifier does not reach the threshold, it is recognized that no face exists in the window. If a window passes all the strong classifiers, it can be considered that there is a face in the window.

The classical optical flow method, such as LK optical flow method [39], assumes that the motion of two adjacent frames is relatively small. Therefore, Therefore, if we assume that the position of a motion point in the current frame is  $(x_1, y_1)$ , the position of this point in the previous frame  $(x_0, y_0)$  is among the eight points around  $(x_1, y_1)$ . We call these 9 points a "window".

By comparing the difference between the pixel values of these 8 points and the center point  $(x_1, y_1)$ , we can determine which point is more likely to be  $(x_0, y_0)$ . To reduce the accidental error, we compare the "total" pixel value of a  $3 \times 3$ window centered on  $(x_1, y_1)$  and other eight  $3 \times 3$  windows centered on points around  $(x_1, y_1)$ . The "total" pixel values of a  $3 \times 3$  window are compared. These operations consist of four actions: addition, subtraction, squaring, and comparison. Our algorithm can blind the first three operations. The similarity of windows needs to be compared, which requires an additional server to be performed in plaintext.

The experimental results of blind optical flow tracing are shown in figure 8 (f). It can be seen that the noise points without motion in (e) are eliminated in (f).




Fig. 8. Bind Forground extraction and Optical flow tracing results shown in plain videos

#### C. Blind Object Detection

We implemented blind face detection by combining the Viola-Jones algorithm [40] and CMP-SWHE. The VJ algorithm introduces the concept of the integral graph to quickly calculate the haar-like features of each windows of the image. Through the AdaBoost method, multiple weak classifiers are combined into a strong classifier, which improves efficiency and ensures the accuracy of judgment. Calculating the integral graph and haar features only use the operations of addition, subtraction, and multiplication. Similarly, an additional server will be used for threshold comparison.

The specific process is shown Algorithm 5.

An example result of blind object detection is shown in figure 9. (a) is the original image to be detected, (b) is detection result on the server side and (c) results superimposed on original image.




Fig. 9. Blind object detection results.

An example result of blind object detection is shown in figure 9. (a) is the original image to be detected, (b) is detection result on the server side and (c) results superimposed on original image.

# V. DISCUSSION ON EXTENDING CMP-SWHE TO DEEP LEARNING

After reproducing three traditional vision applications in Upmanyu's work [4], we try to extend CMP-SWHE to the field of deep learning. In neural network, except for the activation function, all the other calculations can be regarded as polynomial computation composed of addition, subtraction and multiplication, which can be blind processed by CMP-SWHE.

There is no doubt that handwritten digits recognition is a good entry point. In order to change it into a blind computing version, the model trained with plain MNIST dataset is encrypted on the server side and the plain test set is encrypted on the client side. Then, input the encrypted test set and encrypted model into the neural network for blind test. Finally, we can get the probability that the handwritten digit in the test image is 0 - 9 after decrypting the output layer  $(1 \times 10)$  nodes.

However, how to deal with nonlinear activation function such as ReLU function? Polynomial approximation is a good solution. We use Chebyshev polynomial fitting method to find a polynomial by Chebyshev polynomials which is closest to the ReLU function to replace it. The recognition accuracy obtained by using the closest polynomial as the activation function should have the smallest difference with that obtained by using the ReLU function as activation function.

Another important problem is that there are many floatingpoint numbers in coefficients of the approximate polynomial and model, but our algorithm only supports blind calculation of integers. Therefore, it is necessary to convert all floating-point numbers in the model and activation function into integers before encryption. All floating-point numbers are uniformly rounned up to n decimal places, and then multiplied by  $10^n$ . For example, "314" is obtained by round up "3.1415" to two decimal places and multiplying it by 100.

Take a simple two-hidden-layers (100 neurons) neural network with ReLU activation function as an example. The specific process is shown Algorithm 6.

However, uniformly round up all floating-point numbers to n decimal places will inevitably cause some significant digits of high-precision floating-point numbers to be omitted. On the other hand, the approximate polynomial cannot be completely equivalent to the ReLU function. Therefore, we are committed to adjusting the precision of floating point to integer and improving the approximation of polynomial to reduce errors and improve recognition accuracy.

#### VI. CONCLUSIONS

In this paper, we propose a single-server version of somewhat homomorphic encryption method based on the modulo projection theorem named CMP-SWHE. CMP-SWHE algorithm is based on the modulo projection theorem, the equivalence properties of congruences and the Chinese Remainder

# Algorithm 6 Blind handwritten digits recognition

# **Require:**

The test image and the model trained with plain MNIST dataset( $28 \times 28$  images)

#### **Ensure:**

Predicted digit

1: In the original neural network, the input layer converts the test image into layer[0] (28 × 28 = 784), that is, the floating-point array after each pixel value in the test graph is divided by 255. The output of layer *i* is also the input of layer *i* + 1:

$$layer[i+1] = \operatorname{ReLU}(product[i]),$$

where

$$product[i] = weights[i] \times layer[i],$$

2: Replace ReLU(x) with an approximate polynomial:

$$R(x) = k_0 x^m + k_1 x^{m-1} + \dots + k_m x^0$$

Then, the polynomial is processed homogeneously:

$$R_h(x) = k_0 x^m c^0 + k_1 x^{m-1} c^1 + \dots + k_m x^0 c^m$$

where  $c = 10^n$ ,  $k_i$  are floating-point numbers.

3: The coefficients of  $R_h(x)$ , weights[i] in the model, and layer[0] are all floating-point numbers. Round up the floating-point number f to n decimal places and enlarge it by  $10^n$  times to convert it into an integer:

$$f_{\rm int} = \lfloor 10^n \times f \rfloor$$

- 4: Encrypts the plain test data (layer[0]) with private key on the client side and encrypt the plain model (weights[i])and  $k_i$  in  $R_h(x)$  with public key on the server side according to Algorithm 2.
- 5: Import encrypted test data and encrypted model into the modified neural network for testing.
- 6: If the output of each layer is magnified by the corresponding multiple, the input of the next layer will be affected. Therefore, it is necessary to modify the output of each layer as follows:

$$layer[i+1] = \frac{layer[i+1]}{(10^n \times 10^{n \times l}i)} = \frac{layer[i+1]}{10^{n(1+l_i)}},$$

where  $l_i$  is the magnification of layer[i]. Since SMP-SWHE does not support division, this step is performed by additional servers.

- 7: In the output layer, the server gets an encrypted onedimensional array  $(1 \times 10)$ , that is, the probability that the handwritten digit in the test image is 0-9, and transmits it to the client side.
- 8: Decrypt the result according to private key on client side and select index of the largest number as the predicted digit.

Theorem (CRT). As an extension, we also designed and implemented a batch processing version for this algorithm, which greatly improves the efficiency.

To make this algorithm easy to use, we designed and implemented a practical general blind computing library based on CMP-SWHE. We did a lot of experiments to test the library and applied it to blind vision applications such as blind foreground extraction, blind optical flow tracking and blind face detection, which are very useful for building smart citiles. Experimental results show that although there will be errors in some cases, they are very small and acceptable, and we provide error analysis for users. In addition, our algorithm has a huge efficiency advantage, especially suitable for image and video processing and other areas with relatively low accuracy requirements.

In the future, we will apply CMP-SWHE to more deep learning applications.

#### ACKNOWLEDGMENT

Parts of the results and figures presented in this paper have previously appeared in our previous work [41]. We add more technical details and experimental results in this version.

This work is partially supported by the National Natural Science Foundation of China (grant numbers 61772047), the Open Project Program of State Key Laboratory of Cryptology (grant number MMKFKT201804), the Beijing Natural Science Foundation (grant number 19L2040), the Open Project Program of State Key Laboratory of Virtual Reality Technology and Systems, Beihang University (grant number VRLAB2019C03) and the Fundamental Research Funds for the Central Universities (grant number 328201907).

#### REFERENCES

- Q. Zhou, Y. Wang, J. Liu, X. Jin, and L. J. Latecki, "An opensource project for real-time image semantic segmentation," *Sciece China*. *Information Sciences*, vol. 62, no. 12, 2019.
- [2] Q. Zhou, W. Yang, G. Gao, W. Ou, H. Lu, J. Chen, and L. J. Latecki, "Multi-scale deep context convolutional neural networks for semantic segmentation," *World Wide Web*, 2019.
- [3] S. Avidan and M. Butman, "Blind vision," in European conference on computer vision. Springer, 2006, pp. 1–13.
- [4] M. Upmanyu, A. M. Namboodiri, K. Srinathan, and C. Jawahar, "Efficient privacy preserving video surveillance," in 2009 IEEE 12th international conference on computer vision. IEEE, 2009, pp. 1639– 1646.
- [5] T. Rabin and M. Ben-Or, "Verifiable secret sharing and multiparty protocols with honest majority," in *Proceedings of the twenty-first annual ACM symposium on Theory of computing*. ACM, 1989, pp. 73–85.
- [6] O. Ore, Number theory and its history. Courier Corporation, 1988.
- [7] X. Jin, Y. Wu, X. Li, Y. Li, G. Zhao, and K. Guo, "Ppvibe: privacy preserving background extractor via secret sharing in multiple cloud servers," in 2016 8th International Conference on Wireless Communications & Signal Processing (WCSP). IEEE, 2016, pp. 1–5.
- [8] M. Osadchy, B. Pinkas, A. Jarrous, and B. Moskovich, "Scifi-a system for secure face identification," in 2010 IEEE Symposium on Security and Privacy. IEEE, 2010, pp. 239–254.
- [9] K.-Y. Chu, Y.-H. Kuo, and W. H. Hsu, "Real-time privacy-preserving moving object detection in the cloud," in *Proceedings of the 21st ACM International Conference on Multimedia*, ser. MM '13. New York, NY, USA: Association for Computing Machinery, 2013, p. 597–600. [Online]. Available: https://doi.org/10.1145/2502081.2502157
- [10] C.-T. Chu, J. Jung, Z. Liu, and R. Mahajan, "Strack: Secure tracking in community surveillance," in *Proceedings of the 22nd ACM International Conference on Multimedia*, ser. MM '14. New York, NY, USA: Association for Computing Machinery, 2014, p. 837–840. [Online]. Available: https://doi.org/10.1145/2647868.2655010

- [11] R. Bost, R. A. Popa, S. Tu, and S. Goldwasser, "Machine learning classification over encrypted data," in *Network and Distributed System Security Symposium*, 2015.
- [12] J. Xin, Y. Peng, X. Li, C. Song, and Y. Chen, "Efficient privacy preserving viola-jones type object detection via random base image representation," 2017.
- [13] A. C. Yao, "Protocols for secure computations," in 23rd annual symposium on foundations of computer science (sfcs 1982). IEEE, 1982, pp. 160–164.
- [14] M. Hirt, U. Maurer, and C. Lucas, "A dynamic tradeoff between active and passive corruptions in secure multi-party computation," 2013.
- [15] E. J. Lee and E. Abbe, "Two shannon-type problems on secure multi-party computations," 2014 52nd Annual Allerton Conference on Communication, Control, and Computing (Allerton), Sep 2014. [Online]. Available: http://dx.doi.org/10.1109/allerton.2014.7028604
- [16] C. Z. a b, S. Z. c, M. Z. d, Z. C. a b, C.-Z. G. e, H. L. f, and Y. an Tan g, "Secure multi-party computation: Theory, practice and applications," *Information ences*, vol. 476, pp. 357–372, 2019.
- [17] E. Kim, H.-S. Lee, and J. Park, "Towards round-optimal secure multiparty computations: Multikey fhe without a crs," *International Journal* of Foundations of Computer ence, vol. 31, no. 02, pp. 157–174, 2020.
- [18] D. Boneh, A. Sahai, and B. Waters, "Functional encryption: Definitions and challenges," in *Theory of Cryptography Conference*. Springer, 2011, pp. 253–273.
- [19] S. Goldwasser, Y. Kalai, R. A. Popa, V. Vaikuntanathan, and N. Zeldovich, "Reusable garbled circuits and succinct functional encryption," in *Proceedings of the forty-fifth annual ACM symposium on Theory of computing*, 2013, pp. 555–564.
- [20] J. Tomida and K. Takashima, "Unbounded inner product functional encryption from bilinear maps," *Japan Journal of Industrial and Applied Mathematics*, no. 2, 2020.
- [21] R. L. Rivest, L. Adleman, M. L. Dertouzos *et al.*, "On data banks and privacy homomorphisms," *Foundations of secure computation*, vol. 4, no. 11, pp. 169–180, 1978.
- [22] P. Paillier, "Public-key cryptosystems based on composite degree residuosity classes," in *International conference on the theory and applications* of cryptographic techniques. Springer, 1999, pp. 223–238.
- [23] D. Boneh, E.-J. Goh, and K. Nissim, "Evaluating 2-dnf formulas on ciphertexts," in *Theory of Cryptography Conference*. Springer, 2005, pp. 325–341.
- [24] C. Gentry and D. Boneh, A fully homomorphic encryption scheme. Stanford university Stanford, 2009, vol. 20, no. 9.
- [25] Z. Brakerski, C. Gentry, and V. Vaikuntanathan, "[acm press the 3rd innovations in theoretical computer science conference - cambridge, massachusetts (2012.01.08-2012.01.10)] proceedings of the 3rd innovations in theoretical computer science conference on - itcs ï2 - (leveled) fully homomorphic encrypt," pp. 309–325, 2012.
- [26] S. Halevi and V. Shoup, "Bootstrapping for helib," in Annual International conference on the theory and applications of cryptographic techniques. Springer, 2015, pp. 641–670.
- [27] —, "Faster homomorphic linear transformations in helib," in Annual International Cryptology Conference. Springer, 2018, pp. 93–120.
- [28] J. Fan and F. Vercauteren, "Somewhat practical fully homomorphic encryption." *IACR Cryptol. ePrint Arch.*, vol. 2012, p. 144, 2012.
- [29] J.-C. Bajard, J. Eynard, M. A. Hasan, and V. Zucca, "A full rns variant of fv like somewhat homomorphic encryption schemes," in *International Conference on Selected Areas in Cryptography.* Springer, 2016, pp. 423–442.
- [30] J. H. Cheon, A. Kim, M. Kim, and Y. Song, "Homomorphic encryption for arithmetic of approximate numbers," in *International Conference on the Theory and Application of Cryptology and Information Security*. Springer, 2017, pp. 409–437.
- [31] J. H. Cheon, K. Han, A. Kim, M. Kim, and Y. Song, "Bootstrapping for approximate homomorphic encryption," in *Annual International Conference on the Theory and Applications of Cryptographic Techniques*. Springer, 2018, pp. 360–384.
- [32] H. Chen, I. Chillotti, and Y. Song, "Improved bootstrapping for approximate homomorphic encryption," in *Annual International Conference on the Theory and Applications of Cryptographic Techniques*. Springer, 2019, pp. 34–54.
- [33] "Microsoft SEAL (release 3.5)," https://github.com/Microsoft/SEAL, Apr. 2020, microsoft Research, Redmond, WA.
- [34] L. S. Smoot, "Background extraction in a video picture," Aug. 17 1999, uS Patent 5,940,139.
- [35] S.-Y. Chien, S.-Y. Ma, and L.-G. Chen, "Efficient moving object segmentation algorithm using background registration technique," *IEEE*

Transactions on Circuits and Systems for Video Technology, vol. 12, no. 7, pp. 577–586, 2002.

- [36] C. Zhan, X. Duan, S. Xu, Z. Song, and M. Luo, "An improved moving object detection algorithm based on frame difference and edge detection," in *Fourth International Conference on Image and Graphics* (*ICIG 2007*). IEEE, 2007, pp. 519–523.
- [37] O. Barnich and M. Van Droogenbroeck, "Vibe: A universal background subtraction algorithm for video sequences," *IEEE Transactions on Image* processing, vol. 20, no. 6, pp. 1709–1724, 2010.
- [38] B. K. Horn and B. G. Schunck, "Determining optical flow," Artificial intelligence, vol. 17, no. 1-3, pp. 185–203, 1981.
- [39] A. Bruhn, J. Weickert, and C. Schnörr, "Lucas/kanade meets horn/schunck: Combining local and global optic flow methods," *International journal of computer vision*, vol. 61, no. 3, pp. 211–231, 2005.
- [40] P. Viola and M. J. Jones, "Robust real-time face detection," *International journal of computer vision*, vol. 57, no. 2, pp. 137–154, 2004.
- [41] X. Li, H. Zhang, X. Jin, H. Yu, B. Liu, and M. Yu, "Somewhat homomorphic encryption based blind visual media processing," *The 5th International Symposium on Artificial Intelligence and Robotics (ISAIR)*, pp. 8–10, 2020.