arXiv:2012.09677v2 [cond-mat.quant-gas] 21 May 2021

Floquet Gauge Pumps as Sensors for Spectral Degeneracies Protected by Symmetry or Topology

Abhishek Kumar,¹ Gerardo Ortiz,^{1,2} Philip Richerme,^{1,2} and Babak Seradjeh^{1,2,3}

¹Department of Physics, Indiana University, Bloomington, Indiana 47405, USA

²Quantum Science and Engineering Center, Indiana University, Bloomington, Indiana 47405, USA

³IU Center for Spacetime Symmetries, Indiana University, Bloomington, Indiana 47405, USA

(Dated: May 25, 2021)

We introduce the concept of a Floquet gauge pump whereby a dynamically engineered Floquet Hamiltonian is employed to reveal the inherent degeneracy of the ground state in interacting systems. We demonstrate this concept in a one-dimensional XY model with periodically driven couplings and transverse field. In the high-frequency limit, we obtain the Floquet Hamiltonian consisting of the static XY and dynamically generated Dzyaloshinsky-Moriya interaction (DMI) terms. The dynamically generated magnetization current depends on the phases of complex coupling terms, with the XY interaction as the real and DMI as the imaginary part. As these phases are cycled, the current reveals the ground-state degeneracies that distinguish the ordered and disordered phases. We discuss experimental requirements needed to realize the Floquet gauge pump in a synthetic quantum spin system of interacting trapped ions.

Introduction.—The nontrivial topology of gapped phases of matter is often manifested in states or modes localized at the boundary or defects of the system protected by symmetries and the bulk topological gap. This bulkboundary correspondence has been rigorously proven in certain cases, especially in non-interacting systems [1–7]. Thus, the presence and properties of boundary modes is used as a telltale experimental signature of bulk topology [8]. However, boundary modes can arise in many other, topologically trivial cases as well [9]. Moreover, the structure of boundary modes is far from clear in generic interacting many-body systems [10–13]. Therefore, more robust probes of bulk topology are highly sought after [14–19].

An example is provided by the fractional Josephson current, J_s , between topological superconductors supporting Majorana bound states as the phase difference $\Delta \phi$ between the superconductors is cycled by changing the magnetic flux enclosed by the system [20–23]. Unlike the Cooper-pair-mediated conventional Josephson current between trivial superconductors $J_s \propto \sin \Delta \phi$, the fractional Josephson current is dominated by quasiparticle tunneling through the Majorana bound states, $J_s \propto \sin(\Delta \phi/2)$. In the presence of interactions, the fractional Josephson current probes the topological degeneracy of the interacting ground state in a given fermion parity sector [11].

In this Letter, we consider a general spatially resolved probe provided by the variations in the current flowing through the bridge between two gapped phases as a relevant gauge field is varied in a cycle. Ground-state degeneracies through this cycle produce an anomalous periodicity of the corresponding current on the cycle parameters [24, 25]. As energy is pumped through the junction, we call such probes "gauge pumps." In a topological phase, degeneracies are produced by topological boundary modes localized at the bridge. However, it is important to note that the role of bulk topology here is to guarantee the existence of degeneracies in the manybody spectrum. While the notion of topology depends on the choice of the local basis, or language, the existence of a many-body degeneracy is independent of this representation. Thus, depending on the local basis, gauge pumps can detect ground-state degeneracies of bulk topological or spontaneous symmetry broken phases.

We extend the notion of gauge pumps to periodically driven systems. We introduce the "Floquet gauge pump" realized by a periodic drive protocol that both imprints and controls the bridge geometry. As a concrete demonstration, we study the driven XY model in transverse field and show how Dzyaloshinsky-Moriva interaction (DMI) terms can be dynamically generated and tuned by the periodic drive. Upon Jordan-Wigner transformation [26], the DMI and exchange couplings map to complex fermion hopping and pairing amplitudes that realize trivial and topological superconducting phases of fermions corresponding, respectively, to disordered and ordered phases of the original spins. The spatial profile of the drive can be used both to create the bridge geometry of a gauge pump and to cycle its gauge parameters [27]. In the original spin model, the gauge current corresponds to the rate of change of magnetization. Thus, many-body degeneracies are revealed by an anomalous dependence of magnetization current on drive parameters. The gauge pump and its Floquet realization proposed in this work offer a powerful and widely useful probe of symmetryprotected degeneracies of topological and ordered phases of quantum matter.

Floquet gauge pump.—A gauge pump is realized by a cyclic Hamiltonian $H(\phi)$ in the gauge parameters ϕ [28]. A constant ϕ can be gauged away as $U_g^{\dagger}(\phi)H(\phi)U_g(\phi) = H(0)$ with a unitary gauge transformation $U_g(\phi)$. The gauge pump is constructed by "bridging" two such Hamiltonians, H_L and H_R , to form $H_{\rm gp} = H_L(\phi_L) \otimes \mathbb{1}_R + H_{LR} +$ $\mathbb{1}_L \otimes H_R(\phi_R)$, where $\mathbb{1}_{L(R)}$ is the identity operator on the left (right) side of the bridge given by H_{LR} . After a gauge transformation $U_g = U_{gL}(\phi_L) \otimes U_{gR}(\phi_R)$, we have the gauge-equivalent Hamiltonian $U_g^{\dagger}H_{gp}U_g = H_L(0) \otimes$ $\mathbb{1}_R + H_b(\phi_h, \phi_p) + \mathbb{1}_L \otimes H_R(0)$, where $\phi_h \equiv \phi_L - \phi_R$, $\phi_p \equiv \phi_L + \phi_R$, and $H_b = U_g^{\dagger}H_{LR}U_g$. Then, the gauge currents on each side are [29]

$$j_L := \left\langle \frac{\partial H_{\rm gp}}{\partial \phi_L} \right\rangle = \left\langle \frac{\partial H_b}{\partial \phi_p} \right\rangle_q + \left\langle \frac{\partial H_b}{\partial \phi_h} \right\rangle_q, \qquad (1)$$

$$j_R := \left\langle \frac{\partial H_{\rm gp}}{\partial \phi_R} \right\rangle = \left\langle \frac{\partial H_b}{\partial \phi_p} \right\rangle_g - \left\langle \frac{\partial H_b}{\partial \phi_h} \right\rangle_g, \qquad (2)$$

where the expectation values $\langle \cdots \rangle_g = \langle U_g \cdots U_g^{\dagger} \rangle$. Note that the current flow is set with respect to the bridge, so the positive values have opposite directions on each side. If the bridge Hamiltonian H_b is a function of ϕ_h only, the two currents $j_L = -j_R$ and no gauge charge is accumulated in the bridge itself. However, if the bridge Hamiltonian also depends on ϕ_p , then $j_b := j_L + j_R =$ $2 \langle \partial H_b / \partial \phi_p \rangle_g$ must be carried by the bridge itself. If the bridge is "grounded," e.g. in a transport geometry of a mesoscopic device, this can flow through the bridge. Otherwise, the gauge charge will accumulate in the bridge.

The Floquet gauge pump provides two complementary functions. First, as we show, periodic drive protocols with spatial variations may be used both to engineer the gauge parameters and to imprint the gauge pump geometry [30–32]. Second, drive parameters can be tuned to engineer Floquet topological phases of the system [33–45]. The signatures of both equilibrium and Floquet topological phases can then be probed by the dependence of the gauge current pumped through the system on tunable gauge parameters. To illustrate this, note that the stroboscopic dynamics of the driven Hamiltonian $H_{\rm gp}(t) =$ $H_L(t) \otimes \mathbb{1}_R + H_{LR}(t) + \mathbb{1}_L \otimes H_R(t) = H_{gp}(t + 2\pi/\Omega)$ with drive frequency Ω is governed by the Floquet Hamiltonian [46–48] $H_{\rm gp}^{\rm F} = i(\Omega/2\pi) \ln \operatorname{Texp}[-i \oint H_{\rm gp}(t) dt] \equiv$ $H_L^{\rm F} \otimes \mathbb{1}_R + H_{LR}^{\rm F} + \mathbb{1}_L \otimes H_R^{\rm F}$, where the time-ordered exponential is over a full cycle of the drive and we have set Planck's constant $\hbar = 1$. At high frequency up to $\mathcal{O}(\Omega^{-2})$, we may expand [49, 50] $H_a^{\mathrm{F}} = H_a^{(0)} + \sum_{n \in \mathbb{N}} [H_a^{(-n)}, H_a^{(n)}]/(n\Omega)$ for a = L, R and

$$H_{LR}^{\rm F} = H_{LR}^{(0)} + \sum_{n \in \mathbb{N}} \left\{ \frac{[H_{LR}^{(-n)}, H_{LR}^{(n)}]}{n\Omega} + \sum_{a} \left(\frac{[H_{LR}^{(-n)}, H_{a}^{(n)}]}{n\Omega} + \text{H.c.} \right) \right\}, \quad (3)$$

where $O^{(n)} = (\Omega/2\pi) \oint O(t)e^{in\Omega t} dt$ are the Fourier components of operator O and H.c. is the Hermitian conjugate. We denote the gauge parameters in this Floquet Hamiltonian as $\phi_L(\lambda)$ and $\phi_R(\lambda)$ with λ denoting the drive parameters, such as frequency, harmonic amplitudes, and phases. The two-fold function of the Floquet

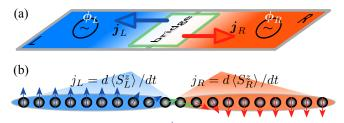


FIG. 1. Sketch of the Floquet gauge pump and its ion-trap realization. (a) By periodically driving the left (L) and right (R) sides of the system with different gauge parameters ϕ_L and ϕ_R , the pump geometry and currents j_L and j_R can be engineered and controlled. (b) Trapped ions can realize a Floquet gauge pump with effective spin degrees of freedom, in which magnetization currents $d\langle S_{L,R}^z\rangle/dt$ can be pumped by controlling the drive protocols on each side.

gauge pump is then to provide independent realizations and tuning of ϕ_L and ϕ_R . Figure 1 sketches our setup.

The gauge currents $j_a(t) = \langle \partial H_{\rm gp}(t) / \partial \phi_a \rangle$ are now time dependent. We show in the Supplemental Material [29] that if the expectation value is calculated in Floquet modes $|\Psi(t)\rangle = e^{-i\epsilon t} |\Phi(t)\rangle$, where ϵ is the quasienergy and $|\Phi(t + 2\pi/\Omega)\rangle = |\Phi(t)\rangle$ is the periodic eigenstate satisfying $[H_{\rm gp}(t) - i\partial/\partial t] |\Phi(t)\rangle = \epsilon |\Phi(t)\rangle$, then the average gauge current is

$$j_a^{(0)} = \frac{\partial \epsilon}{\partial \phi_a}.$$
 (4)

The choice of physical state of the driven system requires care. Generic driven systems would, at infinitely long times, settle into a uniform mixed state by absorbing energy from the drive without bound [51, 52],with the exception of integrable or many-body localized systems [53–57]. However, at intermediate times that can be extremely long for sufficiently large systems, the Floquet state describes the dynamics of the system rather well [58–62]. At high enough frequency, in particular, an initial equilibrium state of the average Hamiltonian $H_{\rm gp}^{(0)}$ is nearly the same as the Floquet state. In the following, we will assume that this is indeed the case and calculate gauge currents from the Floquet spectrum.

$$H_a^{\rm F} = \overline{H}_a + \sum_{j \in a} \zeta_a \left(S_j^x S_{j+1}^y + S_j^y S_{j+1}^x \right) \tag{5}$$

$$H_{LR}^{\rm F} = \overline{H}_{LR} + \zeta_{LR} \left(S_{\ell}^x S_{r}^y + S_{\ell}^y S_{r}^x \right) + \xi_{LR} \left(S_{\ell}^x S_{r}^y - S_{\ell}^y S_{r}^x \right), \qquad (6)$$

Here H_a is the average Hamiltonian on side a and $\zeta_a = -\delta J_a^- \delta h_a^z \sin(\theta_a^h - \theta^J)/\Omega$ with $\delta J_a^\pm = (\delta J_a^x \pm \delta J_a^y)/2$. At the junction connecting the sites $\ell \in L$ and $r \in R$, \overline{H}_{LR} is the contribution from the averaged Hamiltonian, $\zeta_{LR} = -\delta J_L^- [\sin(\theta_R^h - \theta^J) \delta h_R^z + \sin(\theta_L^h - \theta^J) \delta h_L^z]/(2\Omega)$, and $\xi_{LR} = \delta J_L^+ [\sin(\theta_R^h - \theta^J) \delta h_R^z - \sin(\theta_L^h - \theta^J) \delta h_L^z]/(2\Omega)$ is the DMI term dynamically generated by the drive. The z component of the magnetization current on side a is defined as $j_a = d \langle S_a^z \rangle / dt$, where $S_a^z = \sum_{j \in a} S_j^z$.

It is mathematically convenient to analyze the spin gauge pump in the dual fermionic language. To this end, we employ the Jordan-Wigner transformation [26] $S_j^x + iS_j^y = P_j c_j^{\dagger}, S_j^z = n_j - \frac{1}{2}$, with number operator $n_j = c_j^{\dagger}c_j \ (c_j, c_j^{\dagger} \text{ are fermionic operators})$ at site j, and $P_j = \prod_{l < j} e^{i\pi n_l}$ as the fermion parity to the left of site j. This is followed by the gauge transformation $e^{i\phi_a}c_j^{\dagger} \rightarrow c_j^{\dagger}$ for $j \in a$, to find, up to a constant, the equivalent fermion Hamiltonian $\widetilde{H}_L^F + H_b + \widetilde{H}_R^F$,

$$\widetilde{H}_{a}^{\mathrm{F}} = \sum_{j \in a} \left[w_{a} c_{j}^{\dagger} c_{j+1} + \Delta_{a} c_{j}^{\dagger} c_{j+1}^{\dagger} + \mu_{a} n_{j} \right] + \mathrm{H.c.} \quad (7)$$

$$H_b = w_b e^{i\phi_h} c_\ell^{\dagger} c_r + \Delta_b e^{i\phi_p} c_\ell^{\dagger} c_r^{\dagger} + \text{H.c.}, \qquad (8)$$

where chemical potential $\mu_a = \frac{1}{2}h_a^z$, hopping amplitudes $w_a = \frac{1}{2}J_a^+$ and $w_b = \frac{1}{2}|(J_L^+ + i\xi_{LR})|$, and pairing amplitudes $\Delta_a = \frac{1}{2}|(J_a^- + i\zeta_a)|$ and $\Delta_b = \frac{1}{2}|(J_L^- + i\zeta_{LR})|$, $J_a^{\pm} = (\overline{J}_a^x \pm \overline{J}_a^y)/2$ are all real, and

$$\phi_h = \phi_{hb} + (\phi_L - \phi_R), \tag{9}$$

$$\phi_p = \phi_{pb} + (\phi_L + \phi_R), \tag{10}$$

with $\phi_a = \frac{1}{2} \arg(J_a^- + i\zeta_a)$ half of the pairing phase on each side, $\phi_{hb} = \arg(J_L^+ + i\xi_{LR})$ and $\phi_{pb} = \arg(J_L^- + i\zeta_{LR})$. This fermionic Hamiltonian is composed of a Kitaev chain [20] on each side and a bridge Hamiltonian with both hopping and pairing terms at the junction, thus realizing an unconventional Josephson junction that can be controlled by the original drive parameters. In terms of fermions, the currents $j_a = d \langle N_a \rangle / dt$, where $N_a = \sum_{i \in a} n_i$ is the fermion number operator on side a.

The Kitaev chain has two phases. For $|\mu_a| < 2w_a$, there are unpaired Majorana bound states at the junction and the spectrum is doubly degenerate. In terms of spins, this corresponds to the ordered phase of the XY model. By contrast, when $|\mu_a| > 2w_a$, the spectrum is nondegenerate and corresponds to a disordered spin chain. The presence or absence of Majorana fermions at the junction affects the current across the junction.

Floquet gauge current—The average Floquet gauge current is given by Eq. (S8), which requires the calculation of the quasienergies of H_{XY}^{F} . We will do so perturbatively in the bridge Hamiltonian, where the unperturbed system (without the bridge) has a Floquet spectrum $|\Phi_{\alpha}\rangle$ with quasienergies ϵ_{α} . The quasienergy of a state $|\Phi_{\alpha=0}\rangle$ in second-order perturbation theory is $\epsilon = \epsilon_0 + \epsilon_b$, where

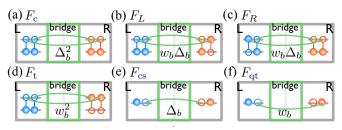


FIG. 2. Gauge current processes. In the trivial phase (a)-(d), second-order virtual processes due to pairing $\Delta_b c_\ell^{\dagger} c_r^{\dagger}$ (hopping $w_b c_\ell^{\dagger} c_r$ or $w_b c_\ell c_r^{\dagger}$) tunneling are shown by $\stackrel{\circ}{\downarrow} (\stackrel{\circ}{\downarrow} \text{ or } \stackrel{\circ}{\downarrow})$ in L and $\stackrel{\circ}{\downarrow} (\stackrel{\circ}{\downarrow} \text{ or } \stackrel{\circ}{\downarrow})$ in R: (a) Cooper pair cotunneling; (b),(c) Cooper pair condensation; (d) Cooper pair tunneling. In the topological phase (e), (f) the direct tunneling via Majorana bound states contributes by (e) Cooper pair splitting and (f) quasiparticle tunneling.

$$\begin{split} \epsilon_b(\phi_h,\phi_p) &= \langle \Phi_0 | H_b | \Phi_0 \rangle + \sum_{\alpha \neq 0} | \langle \Phi_0 | H_b | \Phi_\alpha \rangle |^2 / (\epsilon_0 - \epsilon_\alpha). \end{split}$$
 We present the details of this calculation in Supplemental Material [29] and quote the main results here.

In the trivial (disordered) phase, the first-order contribution vanishes since H_b projects out of the unperturbed ground state. Then the current takes the form

$$j_L^{(0)} = F_c \sin(2\phi_p) + F_L \sin(\phi_p + \phi_h) + F_t \sin(2\phi_h), (11)$$

$$j_R^{(0)} = F_c \sin(2\phi_p) + F_R \sin(\phi_p - \phi_h) - F_t \sin(2\phi_h), (12)$$

where $F_{\rm c} \propto \Delta_b^2$, $F_{L,R} \propto w_b \Delta_b$, and $F_{\rm t} \propto w_b^2$ are second order in bridge tunneling amplitudes. The parity of the nondegenerate state is fixed over the entire range of gauge parameters.

We illustrate the processes contributing to gauge currents in this case in Fig. 2(a)-(d). For $\Delta_b = 0, w_b \neq 0$ we have the conventional Josephson junction and the current $j_L = -j_R = F_t \sin(2\phi_h)$ mediated by Cooper pair tunneling across the bridge. When $\Delta_b \neq 0, w_b = 0$, the currents $j_L = j_R = F_c \sin(2\phi_p)$ are mediated by Cooper pair cotunneling to or from the bridge. In the general case, $\Delta_b, w_b \neq 0$, the current j_a contain cross terms $\sim \sin(\phi_p \pm \phi_h)$, contributed by Cooper pair condensation at the bridge. Remarkably, in this case the period of the Josephson current in ϕ_h and ϕ_p is doubled, similar to the junction with Majorana fermions and conserved fermion parity (see below) [63].

In the topological (ordered) phase, the first-order contribution dominates since H_b can now connect the unperturbed degenerate states. Then [29],

$$j_L^{(0)} = P_0(F_{\rm cs}\sin\phi_p + F_{\rm qt}\sin\phi_h),$$
(13)

$$j_R^{(0)} = P_0(F_{\rm cs}\sin\phi_p - F_{\rm qt}\sin\phi_h),$$
(14)

where $F_{\rm cs} \propto \Delta_b$ and $F_{\rm qt} \propto w_b$ are linear in the bridge tunneling amplitudes, and $P_0 = \langle \Phi_0 | P | \Phi_0 \rangle$, where $P = \prod_j e^{i\pi n_j}$, is the parity of the state $|\Phi_0\rangle$ in the doubly degenerate manifold. Note that $\epsilon_b/P_0 = -(F_{\rm cs}\cos\phi_p + F_{\rm qt}\cos\phi_h)$ switches sign in the cycle [29]. The term $\sim \sin\phi_h$ is the fractional Josephson current mediated by

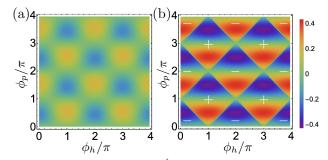


FIG. 3. The gauge current $j_b = j_L + j_R$ through the bridge, scaled as j_b/w_b^2 in the trivial phase (a), and j_b/w_b in the topological phase (b). The parity of the ground state is fixed in the trivial phase (a), but switches sign in the topological phase (b). The parameters are $w_L = w_R = 1$ (units of energy), $\Delta_L = \Delta_R = 0.5, \Delta_b = w_b = 0.2; \ \mu_L = \mu_R = 2.15$ in (a) and $\mu_L = \mu_R = 1.8$ in (b).

Majorana quasiparticle tunneling across the bridge [22]. The term $\sim \sin \phi_p$ is an unconventional Josephson current mediated by Cooper pair splitting at the bridge [64]; see Figs. 2(e) and 2(f).

The two phases of the spin system can thus be distinguished by the Floquet gauge current in two ways: (i) the linear (ordered) vs. quadratic (disordered) dependence of the the gauge current on the bridge tunneling amplitudes, and (ii) the dependence of the current on ϕ_h and ϕ_p . The latter is often formulated as doubling of the periodicity of the current in the topological vs. trivial phase of fermions. This, in turn, relies on the conservation of the parity P_0 of the fermionic ground state. If, instead the system is prepared with the same sign of ϵ_b , the parity of the ground state exhibits switches accompanied by discontinuities in the gauge current at topologically protected degeneracies in the topological phase, which are absent in the trivial phase.

In terms of spins, the parity operator $P = \exp\left[i\pi\sum_j (S_j^z + 1/2)\right] = \prod_j (-2S_j^z)$. Therefore, the total fermion parity is the maximal multipoint spin-z correlator. If the spin state is independently prepared for each value of ϕ_h and ϕ_p , we should expect the state with the lowest energy is chosen. Therefore, the gauge current would show the same periodicity in both phases, while in the ordered phase it will show discontinuities accompanied with parity switches reflected in the sign reversals of the maximal multipoint spin-z correlator.

Numerical results.—To demonstrate these effects concretely, we have calculated the gauge current by exact diagonalization of the Floquet Hamiltonian in (7) and (8). In Fig. 3, we plot the average current $j_b^{(0)} = j_L^{(0)} + j_R^{(0)}$ through the bridge for a representative set of parameters realizing the trivial and topological phases of fermions as a function of gauge parameters ϕ_h and ϕ_p . Here, we have chosen $|\Phi_0\rangle$ as the lowest energy state of the whole system. In the trivial phase, the current scales with w_b^2 and since both $w_b, \Delta_b \neq 0$, compared to the conventional

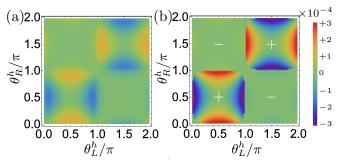


FIG. 4. The magnetization current $d \langle S_b^z \rangle / dt$ in units of Ω , at the bridge, $S_b^z = S_L^z + S_R^z$, for (a) disordered and (b) ordered phases of the driven XY model. The correlator $\langle \prod_j (-2S_j^z) \rangle$ is fixed in (a) and switches sign in (b). In units of Ω , the parameters are $\overline{J}_L^x = \overline{J}_R^x = 1.1 \times 10^{-4}, \overline{J}_L^y = \overline{J}_R^y = 10^{-5}, \delta J_L^x = \delta J_R^x = 3.2 \times 10^{-2}, \delta J_L^y = \delta J_R^y = 2 \times 10^{-3}, \theta^J = 0, \delta h_L^z = -\delta h_R^z = 0.03$. In (a) $\overline{h}_L^z = \overline{h}_R^z = 3 \times 10^{-4}$; in (b) $\overline{h}_L^z = \overline{h}_R^z = 10^{-4}$.

Josephson junction with $\Delta_b = 0$, the periodicity in ϕ_p and ϕ_h is doubled. In the topological phase, the current scales with w_b and its discontinuities coincide with parity switches, as expected. Note that except for discontinuous jumps due to parity switches in P_0 , $j_b = 2P_0F_{\rm cs}\sin\phi_p$ has no other dependence on ϕ_h .

The magnetization current of the Floquet gauge pump realized in the driven XY model is shown in Fig. 4 as a function of phase shifts $\theta_a^h - \theta^J$ across the bridge. Note that as these drive parameters are varied, both phases ϕ_h and ϕ_p as well as the amplitudes w_b , Δ_b , w_a , and Δ_a change in a range determined by the drive amplitudes. We discuss this dependence in Supplemental Material [29]. The difference between disordered [Fig. 4(a)] and ordered [Fig. 4(b)] phases is that there is a true discontinuous change in the current in Fig. 4(b) while the change in Fig. 4(a) is gradual. The sign of the maximal multipoint spin-z correlator provides a complementary signature of ground-state degeneracy.

Experimental realization.—The Floquet gauge pump can be realized using trapped atomic ions, which are a well-established system for simulating the time evolution of spin-lattice Hamiltonians [65]. Ions form defect-free lattices and can support quantum coherence times of longer than 10 minutes [66]. Interactions between ions which map to interactions between effective quantum spins—can be fully controlled and reprogrammed using laser light [67]. These features have made trapped ions the leading platform for establishing atomic frequency standards [68] and for performing quantum simulations of 1D spin chains.

All necessary components for implementing the Floquet gauge pump have been previously demonstrated in trapped-ion systems. Transverse-field Ising and XY models are routinely generated by driving stimulated Raman transitions between the effective spin states [69, 70]. The resulting spin model depends upon the specific amplitude, frequency, and phase characteristics of the Raman laser beams, which can be controlled by passing the beams through an acousto-optic modulator (AOM) [71]. Periodically driving the amplitude of the rf signal applied to the AOMs will imprint itself as a periodic drive on the spin-spin couplings $\{J^x(t), J^y(t)\}$ and transverse fields $h^z(t)$; indeed, this technique has already been used to realize Floquet engineering of a trapped-ion crystal [72]. The one key challenge will be to implement asymmetric drives on the left and right halves of the chain. This may be solved by either (i) adding a second pair of Raman beams so that both halves can be independently addressed, or by (ii) adding a second pair of frequency components to the AOM rf drive to split a single Raman beam into two parts, each with its own amplitude, frequency, phase, and deflection angle.

Topological degeneracies are detected by discontinuities in $d \langle S^z(t) \rangle / dt$. At high frequencies $\Omega \sim \text{MHz}$ in Fig. 4, $d \langle S^z(t) \rangle / dt \sim 100 \text{ Hz}$ (see [29]). Full contrast is obtained over $\sim 10 \text{ ms}$. High resolution of 1 part in 1000 in θ^h is also easily achieved. A strength of trappedion systems is the ability to perform site-resolved spindependent fluorescence, which acts as a projective measurement along the z direction and can discriminate between spin states with > 99.9% fidelity [73]. Since all effective spins are detected simultaneously during the measurement, all possible spin correlators (including the N-body correlator $\langle S_1^z S_2^z \dots S_N^z \rangle$) can be reconstructed when repeated trials are averaged.

Concluding remarks.—Dynamical probes to interrogate and uncover the emergent discrete symmetries that give rise to ground-state degeneracies are key to discovering topological or broken-symmetry phases of matter. The Floquet gauge pump we have introduced in this Letter is a unique experimental tool conceiving this goal.

Although our proposed proof-of-principle implementation in an ion-trap platform involved simple manybody systems, we expect that the Floquet gauge pump becomes a routine technique even in complex interacting systems. The required ingredient is the existence of the gauge group. A sufficient condition in the spin models is the absence of couplings between the directions parallel and perpendicular to the field. The gauge group is then the rotations around the field, which relabels the axes in the perpendicular direction and leaves the spectrum unchanged. In the XY model, for example, we can see immediately that the gauge pump works just as well in the presence of S^z -dependent interactions for spins [74, 75], since these operators commute with the gauge current [29]. In practical setups of ion-trap simulators, tunable, variable-range interactions between effective spin degrees of freedom are realized, also in two-dimensional geometries [76], adding the possibility of magnetic frustration and potentially leading to exotic quantum spin liquid phases. Moreover, unveiling discrete symmetries can help in understanding the mechanisms leading to the formation of localized many-body boundary modes [11, 13, 24]. This is of fundamental importance for practical applications, in particular, if the vacuum is topological and those modes represent quasiparticles with non-Abelian braiding statistics.

This work is supported primarily by the U.S. Department of Energy, Office of Science, Basic Energy Sciences, under Award No. DE-SC0020343. B.S. and A.K. were supported in part by NSF CAREER Grant No. DMR-1350663 (early work on Floquet Hamiltonians).

- A. P. Schnyder, S. Ryu, A. Furusaki, and A. W. W. Ludwig, Classification of topological insulators and superconductors in three spatial dimensions, Physical Review B 78, 195125 (2008).
- [2] A. Kitaev, V. Lebedev, and M. Feigel'man, Periodic table for topological insulators and superconductors, in *AIP Conference Proceedings*, Proceedings of the L.D.Landau Memorial Conference "Advances in Theoretical Physics", June 22-26, 2008 (AIP, 2009).
- [3] J. C. Y. Teo and C. L. Kane, Topological defects and gapless modes in insulators and superconductors, Physical Review B 82, 115120 (2010).
- [4] S. Ryu, A. P. Schnyder, A. Furusaki, and A. W. W. Ludwig, Topological insulators and superconductors: tenfold way and dimensional hierarchy, New Journal of Physics 12, 065010 (2010).
- [5] L. Fu, Topological crystalline insulators, Physical Review Letters 106, 106802 (2011).
- [6] L. Isaev, Y. H. Moon, and G. Ortiz, Bulk-boundary correspondence in three-dimensional topological insulators, Phys. Rev. B 84, 075444 (2011).
- [7] E. Prodan and H. Schulz-Baldes, Bulk and boundary invariants for complex topological insulators (Springer International Publishing, 2016).
- [8] K. T. Law, P. A. Lee, and T. K. Ng, Majorana fermion induced resonant andreev reflection, Physical Review Letters 103, 237001 (2009).
- [9] J. Liu, A. C. Potter, K. T. Law, and P. A. Lee, Zero-bias peaks in the tunneling conductance of spin-orbit-coupled superconducting wires with and without majorana endstates, Physical Review Letters 109, 267002 (2012).
- [10] G. Goldstein and C. Chamon, Exact zero modes in closed systems of interacting fermions, Physical Review B 86, 115122 (2012).
- [11] G. Ortiz, J. Dukelsky, E. Cobanera, C. Esebbag, and C. Beenakker, Many-body characterization of particleconserving topological superfluids, Physical Review Letters **113**, 267002 (2014).
- [12] G. Kells, Many-body majorana operators and the equivalence of parity sectors, Physical Review B 92, 081401(R) (2015).
- [13] G. Ortiz and E. Cobanera, What is a particle-conserving topological superfluid? the fate of majorana modes beyond mean-field theory, Annals of Physics **372**, 357 (2016).
- [14] E. Grosfeld, B. Seradjeh, and S. Vishveshwara, Proposed aharonov-casher interference measurement of nonabelian vortices in chiral *p*-wave superconductors, Physical Review B 83, 104513 (2011).

- [15] F. Hassler, A. R. Akhmerov, C.-Y. Hou, and C. W. J. Beenakker, Anyonic interferometry without anyons: how a flux qubit can read out a topological qubit, New Journal of Physics 12, 125002 (2010).
- [16] E. Grosfeld and A. Stern, Observing majorana bound states of josephson vortices in topological superconductors, Proceedings of the National Academy of Sciences 108, 11810 (2011).
- [17] S. Bose and P. Sodano, Nonlocal hanbury-brown-twiss interferometry and entanglement generation from majorana bound states, New Journal of Physics 13, 085002 (2011).
- [18] J. Alicea, New directions in the pursuit of majorana fermions in solid state systems, Reports on Progress in Physics 75, 076501 (2012).
- [19] D. Dahan, M. T. Ahari, G. Ortiz, B. Seradjeh, and E. Grosfeld, Non-abelian fermion parity interferometry of majorana bound states in a fermi sea, Physical Review B 95, 201114(R) (2017).
- [20] A. Y. Kitaev, Unpaired majorana fermions in quantum wires, Physics-Uspekhi 44, 131 (2001).
- [21] H.-J. Kwon, K. Sengupta, and V. H. Yakovenko, Theoretical prediction of the fractional ac josephson effect in p- and d-wave superconductors, Brazilian Journal of Physics 33, 653 (2003).
- [22] L. Fu and C. L. Kane, Josephson current and noise at a superconductor/quantum-spin-hallinsulator/superconductor junction, Physical Review B 79, 161408(R) (2009).
- [23] L. P. Rokhinson, X. Liu, and J. K. Furdyna, The fractional a.c. josephson effect in a semiconductorsuperconductor nanowire as a signature of majorana particles, Nature Physics 8, 795 (2012).
- [24] E. Cobanera and G. Ortiz, Fock parafermions and selfdual representations of the braid group, Physical Review A 89, 012328 (2014).
- [25] E. Cobanera, J. Ulrich, and F. Hassler, Changing anyonic ground degeneracy with engineered gauge fields, Physical Review B 94, 125434 (2016).
- [26] P. Jordan and E. Wigner, On the pauli exclusion principle, Zeitschrift für Physik 47, 631 (1928).
- [27] For other examples of spatial variation in a Floquet drive, see Refs. [30–32].
- [28] By contrast, a topological quantum pump such as the Thouless pump [77] is realized by an adiabatic cycle of the Hamiltonian that breaks the symmetry underlying the topological phase and pumps a quantized number of topological boundary modes through the system, resulting in a current flow.
- [29] Supplemental Material provides details of gauge current; Floquet gauge current; Floquet Hamiltonian of driven XY model; time-averaged Floquet gauge current in the driven XY and equivalent fermion model; and additional numerical results.
- [30] Y. T. Katan and D. Podolsky, Modulated floquet topological insulators, Physical Review Letters 110, 016802 (2013).
- [31] A. Kundu, H. A. Fertig, and B. Seradjeh, Floquetengineered valleytronics in dirac systems, Physical Review Letters 116, 016802 (2016).
- [32] M. Rodriguez-Vega, A. Kumar, and B. Seradjeh, Higherorder floquet topological phases with corner and bulk bound states, Physical Review B 100, 085138 (2019).
- [33] T. Oka and H. Aoki, Photovoltaic hall effect in graphene,

Physical Review B 79, 081406 (2009).

- [34] Y. H. Wang, H. Steinberg, P. Jarillo-Herrero, and N. Gedik, Observation of floquet-bloch states on the surface of a topological insulator, Science **342**, 453 (2013).
- [35] Á. Gómez-León, P. Delplace, and G. Platero, Engineering anomalous quantum hall plateaus and antichiral states with ac fields, Physical Review B 89, 205408 (2014).
- [36] A. Poudel, G. Ortiz, and L. Viola, Dynamical generation of floquet majorana flat bands in s-wave superconductors, Europhysics Letters 110, 17004 (2015).
- [37] J. W. McIver, B. Schulte, F.-U. Stein, T. Matsuyama, G. Jotzu, G. Meier, and A. Cavalleri, Light-induced anomalous hall effect in graphene, Nature Physics 16, 38 (2019).
- [38] G. E. Topp, G. Jotzu, J. W. McIver, L. Xian, A. Rubio, and M. A. Sentef, Topological floquet engineering of twisted bilayer graphene, Physical Review Research 1, 023031 (2019).
- [39] Y. Li, H. A. Fertig, and B. Seradjeh, Floquet-engineered topological flat bands in irradiated twisted bilayer graphene, Physical Review Research 2, 043275 (2020).
- [40] O. Katz, G. Refael, and N. H. Lindner, Optically induced flat bands in twisted bilayer graphene, Physical Review B 102, 155123 (2020).
- [41] M. Rodriguez-Vega, M. Vogl, and G. A. Fiete, Lowfrequency and moiré floquet engineering: a review, arXiv:2011.11079 (2020).
- [42] T. Ozawa, H. M. Price, A. Amo, N. Goldman, M. Hafezi, L. Lu, M. C. Rechtsman, D. Schuster, J. Simon, O. Zilberberg, and et al., Topological photonics, Reviews of Modern Physics **91**, 015006 (2019).
- [43] T. Oka and S. Kitamura, Floquet engineering of quantum materials, Annual Review of Condensed Matter Physics 10, 387 (2019).
- [44] M. S. Rudner and N. H. Lindner, The Floquet Engineer's Handbook, arXiv:2003.08252 (2020).
- [45] M. S. Rudner and N. H. Lindner, Band structure engineering and non-equilibrium dynamics in floquet topological insulators, Nature Reviews Physics 2, 229 (2020).
- [46] G. Floquet, Sur les équations différentielles linéaires à coefficients périodiques, Annales scientifiques de l'É.N.S., 2e série 12, 47 (1883).
- [47] J. H. Shirley, Solution of the schrödinger equation with a hamiltonian periodic in time, Physical Review 138, B979 (1965).
- [48] H. Sambe, Steady states and quasienergies of a quantummechanical system in an oscillating field, Phys. Rev. A 7, 2203 (1973).
- [49] A. Eckardt and E. Anisimovas, High-frequency approximation for periodically driven quantum systems from a floquet-space perspective, New Journal of Physics 17, 093039 (2015).
- [50] M. Rodriguez-Vega, M. Lentz, and B. Seradjeh, Floquet perturbation theory: formalism and application to low-frequency limit, New Journal of Physics 20, 093022 (2018).
- [51] L. D'Alessio and M. Rigol, Long-time behavior of isolated periodically driven interacting lattice systems, Physical Review X 4, 041048 (2014).
- [52] A. Lazarides, A. Das, and R. Moessner, Equilibrium states of generic quantum systems subject to periodic driving, Physical Review E 90, 012110 (2014).
- [53] A. Lazarides, A. Das, and R. Moessner, Periodic thermodynamics of isolated quantum systems, Physical Review

Letters **112**, 150401 (2014).

- [54] A. Lazarides, A. Das, and R. Moessner, Fate of manybody localization under periodic driving, Physical Review Letters 115, 030402 (2015).
- [55] P. Ponte, A. Chandran, Z. Papić, and D. A. Abanin, Periodically driven ergodic and many-body localized quantum systems, Annals of Physics 353, 196 (2015).
- [56] P. Ponte, Z. Papić, F. Huveneers, and D. A. Abanin, Many-body localization in periodically driven systems, Physical Review Letters **114**, 140401 (2015).
- [57] V. Khemani, A. Lazarides, R. Moessner, and S. L. Sondhi, On the phase structure of driven quantum systems, Physical Review Letters 116, 250401 (2016).
- [58] T. Mori, T. Kuwahara, and K. Saito, Rigorous bound on energy absorption and generic relaxation in periodically driven quantum systems, Physical Revew Letters 116, 120401 (2016).
- [59] T. Kuwahara, T. Mori, and K. Saito, Floquet-magnus theory and generic transient dynamics in periodically driven many-body quantum systems, Annals of Physics 367, 96 (2016).
- [60] D. Abanin, W. De Roeck, W. W. Ho, and F. Huveneers, A rigorous theory of many-body prethermalization for periodically driven and closed quantum systems, Communications in Mathematical Physics 354, 809 (2017).
- [61] S. A. Weidinger and M. Knap, Floquet prethermalization and regimes of heating in a periodically driven, interacting quantum system, Scientific Reports 7, 45382 (2017).
- [62] N. H. Lindner, E. Berg, and M. S. Rudner, Universal chiral quasisteady states in periodically driven many-body systems, Physical Review X 7, 011018 (2017).
- [63] C.-K. Chiu and S. D. Sarma, Fractional josephson effect with and without majorana zero modes, Physical Review B 99, 035312 (2019).
- [64] L. Jiang, D. Pekker, J. Alicea, G. Refael, Y. Oreg, and F. von Oppen, Unconventional josephson signatures of majorana bound states, Physical Review Letters 107, 236401 (2011).
- [65] C. Monroe, W. Campbell, L.-M. Duan, Z.-X. Gong, A. Gorshkov, P. Hess, R. Islam, K. Kim, G. Pagano, P. Richerme, C. Senko, and N. Yao, Programmable quantum simulations of spin systems with trapped ions,

preprint arXiv:1912.07845 (2019).

- [66] Y. Wang, M. Um, J. Zhang, S. An, M. Lyu, J.-N. Zhang, L.-M. Duan, D. Yum, and K. Kim, Single-qubit quantum memory exceeding ten-minute coherence time, Nature Photonics **11**, 646 (2017).
- [67] K. Mølmer and A. Sørensen, Multiparticle entanglement of hot trapped ions, Physical Review Letters 82, 1835 (1999).
- [68] A. D. Ludlow, M. M. Boyd, J. Ye, E. Peik, and P. O. Schmidt, Optical atomic clocks, Reviews of Modern Physics 87, 637 (2015).
- [69] P. Richerme, Z.-X. Gong, A. Lee, C. Senko, J. Smith, M. Foss-Feig, S. Michalakis, A. V. Gorshkov, and C. Monroe, Non-local propagation of correlations in quantum systems with long-range interactions, Nature 511, 198 (2014).
- [70] P. Jurcevic, B. P. Lanyon, P. Hauke, C. Hempel, P. Zoller, R. Blatt, and C. F. Roos, Quasiparticle engineering and entanglement propagation in a quantum many-body system, Nature 511, 202 (2014).
- [71] A. C. Lee, J. Smith, P. Richerme, B. Neyenhuis, P. W. Hess, J. Zhang, and C. Monroe, Engineering large stark shifts for control of individual clock state qubits, Physical Review A 94, 042308 (2016).
- [72] J. Zhang, P. Hess, A. Kyprianidis, P. Becker, A. Lee, J. Smith, G. Pagano, I.-D. Potirniche, A. C. Potter, A. Vishwanath, *et al.*, Observation of a discrete time crystal, Nature **543**, 217 (2017).
- [73] R. Noek, G. Vrijsen, D. Gaultney, E. Mount, T. Kim, P. Maunz, and J. Kim, High speed, high fidelity detection of an atomic hyperfine qubit, Optics letters 38, 4735 (2013).
- [74] L. Herviou, C. Mora, and K. Le Hur, Phase diagram and entanglement of two interacting topological kitaev chains, Physical Review B 93, 165142 (2016).
- [75] I. Mahyaeh and E. Ardonne, Study of the phase diagram of the kitaev-hubbard chain, Physical Review B 101, 085125 (2020).
- [76] M. D'Onofrio, Y. Xie, A. J. Rasmusson, E. Wolanski, J. Cui, and P. Richerme, Radial two-dimensional ion crystals in a linear paul trap, preprint arXiv:2012.12766 (2020).
- [77] D. J. Thouless, Quantization of particle transport, Physical Review B 27, 6083 (1983).

Supplemental Material for "Floquet Gauge Pumps as Sensors for Spectral Degeneracies Protected by Symmetry or Topology"

Abhishek Kumar,
1 Gerardo Ortiz, $^{1,\,2}$ Philip Richerme, $^{1,\,2}$ Babak Seradjeh,
 $^{1,\,2,\,3}$

Abhishek Kumar,¹ Gerardo Ortiz,^{1,2} Philip Richerme,^{1,2} and Babak Seradjeh^{1,2,3}

¹Department of Physics, Indiana University, Bloomington, Indiana 47405, USA

²Quantum Science and Engineering Center, Indiana University, Bloomington, Indiana 47405, USA

³IU Center for Spacetime Symmetries, Indiana University, Bloomington, Indiana 47405, USA

(Dated: May 25, 2021)

Here we provide details of gauge current; Floquet gauge current; Floquet Hamiltonian of driven XY model; Time-averaged Floquet gauge current in the driven XY and equivalent fermion model; and additional numerical results.

GAUGE CURRENT

The gauge currents were defined in the main text Eqs. (1) and (2) as $j_a := \langle \partial H_{gp} / \partial \phi_a \rangle$ on each side a = L, R. Here we confirm that these definitions agree with the usual fermionic currents

$$\frac{d}{dt}\left\langle N_{a}\right\rangle = -i\left\langle \left[N_{a}, H_{\rm gp}\right]\right\rangle,\tag{S1}$$

where the number operator $N_a = \sum_{j \in a} c_j^{\dagger} c_j$ and we have set $\hbar = 1$. Note that for $j \in a$, $[N_a, c_j^{\dagger}] = c_j^{\dagger}$ and $[N_a, c_j] = -c_j$. In order to connect to the gauge structure of the Hamiltonian, we write these relations as

$$[N_a, c_j^{\dagger}] = i \frac{\partial}{\partial \phi} \left[e^{-i\phi} c_j^{\dagger} \right] \Big|_{\phi=0},$$
(S2)

$$[N_a, c_j] = i \frac{\partial}{\partial \phi} \left[e^{i\phi} c_j \right] \bigg|_{\phi=0}.$$
(S3)

So taking H_{gp} to be normal ordered in $\{c_i^{\dagger}, c_j\}$, we have

$$[N_a, H_{\rm gp}] = i \frac{\partial \dot{H}_{\rm gp}}{\partial \phi} \bigg|_{\phi=0},\tag{S4}$$

where \widetilde{H}_{gp} is obtained by replacing $c_j^{\dagger} \to e^{-i\phi}c_j^{\dagger}$ and $c_j \to e^{i\phi}c_j$ for $j \in a$. This is of course the U(1) fermion number gauge group. As a result, the angle ϕ adds to ϕ_a , any gauge angle already present in the Hamiltonian. Therefore,

$$\frac{d}{dt} \langle N_a \rangle = \frac{\partial \langle H_{\rm gp} \rangle}{\partial \phi} \Big|_{\phi=0} = \frac{\partial \langle H_{\rm gp} \rangle}{\partial \phi_a} \equiv j_a.$$
(S5)

FLOQUET GAUGE CURRENT

In this section we derive an expression for Floquet gauge current $j_a(t) = \langle \partial H_{\rm gp}(t) / \partial \phi_a \rangle$. In a Floquet state $|\Psi(t)\rangle = e^{-i\epsilon t} |\Phi(t)\rangle$, where $|\Phi(t)\rangle = |\Phi(t + 2\pi/\Omega)\rangle$ is periodic, normalized $\langle \Phi(t)|\Phi(t)\rangle = 1$, and satisfies the Floquet-Schrödinger equation

$$\left[H_{\rm gp}(t) - i\frac{\partial}{\partial t}\right] |\Phi(t)\rangle = \epsilon |\Phi(t)\rangle, \qquad (S6)$$

with quasienergy ϵ , the current $j_a(t) = \langle \Phi(t) | \partial H_{gp}(t) / \partial \phi_a | \Phi(t) \rangle$, is also periodic and can be expanded in Fourier modes. Taking a derivative $\partial / \partial \phi_a$ of the Floquet-Schrödinger equation, we find a Floquet version of the Hellman-Feynman theorem,

$$j_a(t) = \langle \Phi(t) | \frac{\partial H_{\rm gp}(t)}{\partial \phi_\alpha} | \Phi(t) \rangle = i \frac{\partial}{\partial t} \langle \Phi(t) | \frac{\partial}{\partial \phi_\alpha} | \Phi(t) \rangle + \frac{\partial \epsilon}{\partial \phi_\alpha}.$$
 (S7)

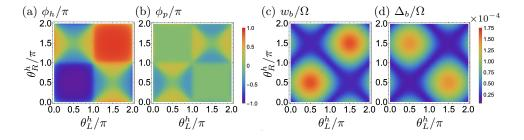


FIG. S1. The bridge parameters, (a) hopping phase ϕ_h , (b) pairing phase ϕ_p , (c) hopping amplitude w_b , and (d) paring amplitude Δ_b as a function of the drive parameters θ_L^h and θ_R^h . The values of other parameters are $\overline{J}^x = 1.1 \times 10^{-4}, \overline{J}^y = 10^{-5}, \delta J_L^x = \delta J_R^x = 3.2 \times 10^{-2}, \delta J_L^y = \delta J_R^y = 2 \times 10^{-3}, h^z = \times 10^{-4}, \delta h_L^z = -\delta h_R^z = 3 \times 10^{-2}$ (in units of Ω) and $\theta^J = 0$, as in Fig. 4 of the main text.

Using the Fourier expansion $|\Phi(t)\rangle = \sum_{m} |\Phi^{(m)}\rangle e^{-im\Omega t}$, we find the Fourier components of the gauge current as

$$j_a^{(0)} = \frac{\partial \epsilon}{\partial \phi_a},\tag{S8}$$

$$j_a^{(n\neq0)} = n\Omega \sum_{m\in\mathbb{Z}} \langle \Phi^{(m)} | \frac{\partial}{\partial\phi_a} | \Phi^{(m+n)} \rangle.$$
(S9)

Eq. (S8) is the same as Eq. (4) in the main text.

FLOQUET HAMILTONIAN OF DRIVEN XY MODEL

Starting with the driven XY hamiltonian

$$H_{\rm XY}(t) = \sum_{j} \left[J_j^x(t) S_j^x S_{j+1}^x + J_j^y(t) S_j^y S_{j+1}^y + h_j^z(t) S_j^z \right],$$
(S10)

with $J_j^{x,y}(t) = \overline{J}_j^{x,y} + \delta J_j^{x,y} \cos(\Omega t + \theta^J)$ and $h_j^z(t) = \overline{h}_j^z + \delta h_j^z \cos(\Omega t + \theta_j^h)$, we have the Fourier components

$$H^{(0)} = \sum_{j} \left(\overline{J}_{j}^{x} S_{j}^{x} S_{j+1}^{x} + \overline{J}_{j}^{y} S_{j}^{y} S_{j+1}^{y} + \overline{h}_{j}^{z} S_{j}^{z} \right),$$
(S11)

$$H^{(1)} = H^{(-1)^{\dagger}} = \frac{1}{2} \sum_{j} \left[\left(\delta J_{j}^{x} S_{j}^{x} S_{j+1}^{x} + \delta J_{j}^{y} S_{j}^{y} S_{j+1}^{y} \right) e^{-i\theta^{J}} + \delta h_{j}^{z} e^{-i\theta_{j}^{h}} S_{j}^{z} \right].$$
(S12)

Now, using the commutation relations $[S_j^{\alpha}, S_l^{\beta}] = i \delta_{jl} \epsilon^{\alpha\beta\kappa} S_j^{\kappa}$, we find after some algebra

$$H_F = H^{(0)} + \sum_{n > 0} \frac{[H^{(-n)}, H^{(n)}]}{n\Omega} = H^{(0)} + \frac{[H^{(-1)}, H^{(1)}]}{\Omega}$$
(S13)

$$=H^{(0)} + \frac{1}{2\Omega} \sum_{j} \left[\delta J_{j}^{+} \left(-\tilde{\delta} h_{j+1}^{z} + \tilde{\delta} h_{j}^{z} \right) \left(S_{j}^{x} S_{j+1}^{y} - S_{j}^{y} S_{j+1}^{x} \right) - \delta J_{j}^{-} \left(\tilde{\delta} h_{j+1}^{z} + \tilde{\delta} h_{j}^{z} \right) \left(S_{j}^{x} S_{j+1}^{y} + S_{j}^{y} S_{j+1}^{x} \right) \right]$$
(S14)

where we have defined $\delta h_j^z = \delta h_j^z \sin(\theta_j^h - \theta^J)$ and $\delta J_j^{\pm} = \frac{1}{2} (\delta J_j^x \pm \delta J_j^y)$. The first term in the bracket is the local Dzyaloshinsky-Moriya Interaction (DMI) generated dynamically by the drive. Now, taking the drive parameters to be uniform on a given side a, $\overline{J}_{j\in a}^{x,y} = \overline{J}_a^{x,y}$, $\delta J_{j\in a}^{x,y} = \delta J_a^{x,y}$, etc. we find Eqs. (5) and (6) of the main text.

In Fig. S1, we show the dependence of the pairing and hopping terms at the bridge on the drive parameters.

TIME-AVERAGED FLOQUET GAUGE CURRENT

Here we will calculate the time-averaged Floquet gauge current. For this we have use the expression derived in Eq. (S8). Switching to bridge variables $\phi_h = \phi_L - \phi_R$ and $\phi_p = \phi_L + \phi_R$ (up to constant phases in the bridge),

$$j_L^{(0)} = \frac{\partial \epsilon}{\partial \phi_p} + \frac{\partial \epsilon}{\partial \phi_h}, \quad j_R^{(0)} = \frac{\partial \epsilon}{\partial \phi_p} - \frac{\partial \epsilon}{\partial \phi_h}.$$
 (S15)

Here, ϵ is the quasienergy of the full Floquet Hamiltonian (after the gauge transformation) $\widetilde{H}_{L}^{\mathrm{F}} + H_{b}(\phi_{h}, \phi_{p}) + \widetilde{H}_{R}^{\mathrm{F}}$

$$\widetilde{H}_{a}^{\mathrm{F}} = \sum_{j \in a} \left[w_{a} c_{j}^{\dagger} c_{j+1} + \Delta_{a} c_{j}^{\dagger} c_{j+1}^{\dagger} + \mu_{a} n_{j} \right] + \mathrm{H.c.}$$
(S16)

$$H_b = w_b e^{i\phi_h} c_\ell^{\dagger} c_r + \Delta_b e^{i\phi_p} c_\ell^{\dagger} c_r^{\dagger} + \text{H.c.}$$
(S17)

in the fermion basis, with real parameters w_a, Δ_a, w_b , and Δ_b . We will use perturbation theory with $H_0 = \tilde{H}_L^F + \tilde{H}_R^F$ as the unperturbed and $H_b(\phi_h, \phi_p)$ as perturbation Hamiltonians. An unperturbed Floquet state $|\Phi_0\rangle$ of H_0 and its quasienergy ϵ_0 are independent of ϕ_h, ϕ_p . The quasienergy up to second-order is $\epsilon = \epsilon_0 + \epsilon_b$ with

$$\epsilon_b(\phi_h, \phi_p) = \langle \Phi_0 | H_b | \Phi_0 \rangle + \sum_{\alpha \neq 0} \frac{|\langle \Phi_0 | H_b | \Phi_\alpha \rangle|^2}{\epsilon_0 - \epsilon_\alpha}, \tag{S18}$$

where $|\Phi_{\alpha}\rangle$ are eigenstates of H_0 with quasienergy ϵ_{α} . All the dependence on ϕ_h and ϕ_p is contained in H_b . Performing a mode expansion,

$$c_{\ell}^{\dagger} = \sum_{\epsilon_L > 0} \left(u_{\epsilon_L,\ell}^* \gamma_{\epsilon_L}^{\dagger} + v_{\epsilon_L,\ell} \gamma_{\epsilon_L} \right), \tag{S19}$$

$$c_{r}^{\dagger} = \sum_{\epsilon_{R}>0} \left(u_{\epsilon_{R},\ell}^{*} \gamma_{\epsilon_{R}}^{\dagger} + v_{\epsilon_{R},r} \gamma_{\epsilon_{R}} \right), \qquad (S20)$$

in terms of Bogoliubov operators γ_{ϵ_a} that form the diagonal basis of $\widetilde{H}_a^{\mathrm{F}}$ with particle (hole) wavefunctions $u_{\epsilon_a,j\in a}$ $(v_{\epsilon_a,j\in a})$ and single-body excitation quasienergy ϵ_a . We choose the state $|\Phi_0\rangle = |\Phi_{0L}\rangle \otimes |\Phi_{0R}\rangle$ such that

$$\gamma_{\epsilon_a} \left| \Phi_{0a} \right\rangle = 0, \tag{S21}$$

for all values $\epsilon_a > 0$. When there are zero-energy solutions, the state is degenerate; we will deal with this case separately below. This choice is consistent with the Floquet state in the high-frequency limit obtained continuously from the ground state of the time-average Hamiltonian.

We can now expand H_b and calculate the overlaps to find ϵ .

Trivial (nondegenerate) case

In this case, the first order perturbative energy is zero since all terms like $\langle \Phi_0 | \gamma_{\epsilon_L} \gamma_{\epsilon_R} | \Phi_0 \rangle$, $\langle \Phi_0 | \gamma_{\epsilon_L} \gamma^{\dagger}_{\epsilon_R} | \Phi_0 \rangle$, etc. vanish. In the second order, all overlaps involving $\gamma^{\dagger}_{\epsilon_a}$ vanish since $\langle \Phi_0 | \gamma^{\dagger}_{\epsilon_a} = 0$. After some algebra, we find that the only terms contributing are

$$\left\langle \Phi_{0}\right|e^{i\phi_{h}}c_{\ell}^{\dagger}c_{r} + \text{H.c.}\left|\Phi_{\alpha}\right\rangle = \sum_{\epsilon_{L},\epsilon_{R}>0} \left(e^{i\phi_{h}}z_{LR}^{+-} - e^{-i\phi_{h}}z_{LR}^{-+}\right)\left\langle \Phi_{0}\right|\gamma_{\epsilon_{L}}\gamma_{\epsilon_{R}}\left|\Phi_{\alpha}\right\rangle,\tag{S22}$$

$$\langle \Phi_0 | e^{i\phi_p} c_\ell^{\dagger} c_r^{\dagger} + \text{H.c.} | \Phi_{\alpha} \rangle = \sum_{\epsilon_L, \epsilon_R > 0} \left(e^{i\phi_p} z_{LR}^{++} - e^{-i\phi_p} z_{LR}^{--} \right) \langle \Phi_0 | \gamma_{\epsilon_L} \gamma_{\epsilon_R} | \Phi_{\alpha} \rangle.$$
(S23)

where the coherence factors

$$z_{LR}^{+-} = v_{\epsilon_L,\ell} u_{\epsilon_R,r}, \quad z_{LR}^{-+} = u_{\epsilon_L,\ell} v_{\epsilon_R,r}, \quad z_{LR}^{++} = v_{\epsilon_L,\ell} v_{\epsilon_R,r}, \quad z_{LR}^{--} = u_{\epsilon_L,\ell} u_{\epsilon_R,r}.$$
(S24)

The remaining overlap $\langle \Phi_0 | \gamma_{\epsilon_L} \gamma_{\epsilon_R} | \Phi_\alpha \rangle = 1$ when $\epsilon_\alpha - \epsilon_0 = \epsilon_L + \epsilon_R$ and vanishes otherwise.

$$\epsilon = -F_0 - \frac{1}{2}F_t \cos(2\phi_h) - \frac{1}{2}F_c \cos(2\phi_p) - \frac{1}{2}F_L \cos(\phi_p + \phi_h) - \frac{1}{2}F_R \cos(\phi_p - \phi_h),$$
(S25)

with

$$F_0 = \sum_{\epsilon_L, \epsilon_R > 0} \frac{w_b^2 \left(|z_{LR}^{+-}|^2 + |z_{LR}^{-+}|^2 \right) + \Delta_b^2 \left(|z_{LR}^{++}|^2 + |z_{LR}^{--}|^2 \right)}{\epsilon_L + \epsilon_R},\tag{S26}$$

$$F_{\rm t} = -4w_b^2 \sum_{\epsilon_L, \epsilon_R > 0} \frac{z_{LR}^{+-} z_{LR}^{-+}}{\epsilon_L + \epsilon_R},\tag{S27}$$

$$F_{\rm c} = -4\Delta_b^2 \sum_{\epsilon_L, \epsilon_R > 0} \frac{z_{LR}^{++} z_{LR}^{--}}{\epsilon_L + \epsilon_R},\tag{S28}$$

$$F_L = 4w_b \Delta_b \sum_{\epsilon_L, \epsilon_R > 0} \frac{z_{LR}^{+-} z_{LR}^{++} + z_{LR}^{-+} z_{LR}^{--}}{\epsilon_L + \epsilon_R},$$
(S29)

$$F_R = 4w_b \Delta_b \sum_{\epsilon_L, \epsilon_R > 0} \frac{z_{LR}^{+-} z_{LR}^{--} + z_{LR}^{-+} z_{LR}^{++}}{\epsilon_L + \epsilon_R}.$$
(S30)

Thus, Eqs. (11) and (12) of the main text follow.

Topological (degenerate) case

In this case the states of the system are (at least) doubly degenerate. This is reflected in the presence of zero-energy Majorana modes at the ends of each side of the gauge pump Hamiltonian. The bridge Hamiltonian now has terms that can connect the degenerate states, so the leading contributions to the quasienergy, ϵ_b , in degenerate perturbation theory come from the linear first-order term. Labeling the Majorana modes at the junction as γ_{L0} and γ_{R0} , we can take the two degenerate states $|\Phi_0^{\pm}\rangle$ to have opposite parities $i\gamma_{L0}\gamma_{R0}|\Phi_0^{\pm}\rangle = \pm |\Phi_0^{\pm}\rangle$. Since the parity of the other modes remains unchanged, these states have opposite total parity $\langle \Phi_0^{\pm} | P | \Phi_0^{\pm} \rangle$ with $P = \prod_j e^{i\pi n_j}$.

For Majorana zero-modes $u_{0a}^* = v_{0a}$ with the two localized on the left and right end of the chain having orthogonal particle-hole spinors. One can choose, say, $u_{0L} \in \mathbb{R}$ and $u_{0R} = i\overline{u}_{0R}$ with $\overline{u}_{0R} \in \mathbb{R}$. Then,

$$c_{\ell}^{\dagger} = +2u_{0L,\ell}\gamma_{0L} + \sum_{\epsilon_L > 0} \left(u_{\epsilon_L,\ell}^* \gamma_{\epsilon_L}^{\dagger} + v_{\epsilon_L,\ell}\gamma_{\epsilon_L} \right),$$
(S31)

$$c_{r}^{\dagger} = -2i\overline{u}_{0R,r}\gamma_{0R} + \sum_{\epsilon_{R}>0} \left(u_{\epsilon_{R},\ell}^{*}\gamma_{\epsilon_{R}}^{\dagger} + v_{\epsilon_{R},r}\gamma_{\epsilon_{R}} \right),$$
(S32)

We can now see that the non-zero contributions to ϵ_b are of the form

$$\langle \Phi_0 | e^{i\phi_h} c_\ell^{\dagger} c_r + \text{H.c.} | \Phi_0 \rangle = +8u_{0L,\ell} \overline{u}_{0R,r} \langle \Phi_0 | i\gamma_{0L} \gamma_{0R} | \Phi_0 \rangle \cos \phi_h, \tag{S33}$$

$$\langle \Phi_0 | e^{i\phi_p} c_\ell^{\dagger} c_r^{\dagger} + \text{H.c.} | \Phi_0 \rangle = -8u_{0L,\ell} \overline{u}_{0R,r} \langle \Phi_0 | i\gamma_{0L} \gamma_{0R} | \Phi_0 \rangle \cos \phi_p, \qquad (S34)$$

for a $|\Phi_0\rangle$ that is any linear combination of $|\Phi_0^{\pm}\rangle$.

Finally, the corrections to quasienergy of the state $|\Phi_0\rangle$ can be written as

$$\epsilon_b = -P_0 \left(F_{\rm qt} \cos \phi_h + F_{\rm cs} \cos \phi_p \right),\tag{S35}$$

with parity $P_0 = \langle \Phi_0 | i \gamma_{0L} \gamma_{0R} | \Phi_0 \rangle = \langle \Phi_0 | P | \Phi_0 \rangle$, and

$$F_{\rm qt} = -8u_{0L,\ell}\overline{u}_{0R,r}w_b, \quad F_{\rm cs} = +8u_{0L,\ell}\overline{u}_{0R,r}\Delta_b. \tag{S36}$$

The gauge currents given in Eqs. (13) and (14) then follow straightforwardly.

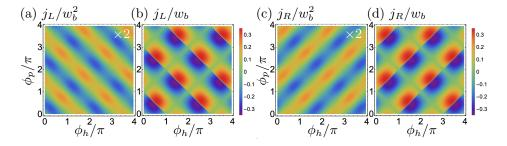


FIG. S2. Gauge currents trivial (a,c) and topological (b,d) phases on each side. The parameters are $w_L = w_R = 1$ (units of energy), $\Delta_L = \Delta_R = 0.5, \Delta_b = w_b = 0.2; \ \mu_L = \mu_R = 2.15$ in (a),(c) and $\mu_L = \mu_R = 1.8$ in (b),(d).

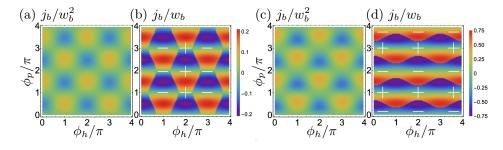


FIG. S3. The gauge current $j_b = j_L + j_R$ through the bridge in the trivial phase (a,c) and in the topological phase (b,d). The total parity is fixed in the trivial phase, but switches sign in the topological phase. The parameters are $w_L = w_R = 1$ (units of energy), $\Delta_L = \Delta_R = 0.5, \Delta_b = w_b = 0.2; \ \mu_L = \mu_R = 2.15$ in (a,c) and $\mu_L = \mu_R = 1.8$ in (b,d); $\Delta_b = 0.1, w_b = 0.2$ in (a,c) and $\Delta_b = 0.2, w_b = 0.1$ in (b,d).

ADDITIONAL NUMERICAL RESULTS

Here we show some additional numerical results for the gauge current. In Fig. S2, we plot the gauge current j_a on each side in both the trivial and topological phases for the case with $w_b \neq 0 = \Delta \neq 0$ as in Fig. 3 of the main text. The currents show smooth behavior in the trivial phase and jumps in the topological phase. However, the pattern of jumps is now associated with parity switches in different parts of the system, not the total parity.

In Fig. S3, we plot the gauge current j_b at the bridge, like in Fig. 3 of the main text, but with $w_b \neq \Delta_b$. Now, the pattern of parity switches in the topological phase is changed depending on whether $w_b > \Delta_b$ (panels b) or $w_b < \Delta_b$ (panel d). This is consistent with our analytical calculation in Eq. (S36) showing $|F_{qt}/F_{cs}| = |w_b/\Delta_b|$.

Finally, in Fig. S4, we show a choice of parameters for the ion trap realization of the Floquet gauge pump in the high-frequency regime, for which the gauge current is $\sim 10^{-3}\Omega$, an order of magnitude larger than in Fig. 4. As discussed in the main text, this makes it easier to detect the discontinuities in the gauge current.

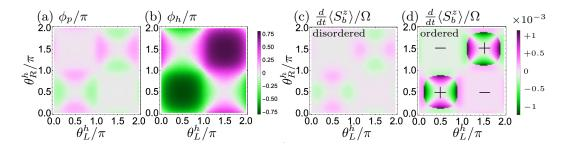


FIG. S4. The bridge gauge parameters (a,b) and the bridge magnetization current in the disordered (c) and ordered (d) phases as a function of drive parameters θ_L^h and θ_R^h . The maximal multipoint spin-*z* correlator $\langle \prod_j (-2S_j^z) \rangle$ is fixed in (c) and switches sign \pm in (d) as shown. In units of Ω , the parameters are $\overline{J}_L^x = \overline{J}_R^x = 1.1 \times 10^{-3}, \overline{J}_L^y = \overline{J}_R^y = 10^{-4}, \delta J_L^x = 3.5 \times 10^{-2}, \delta J_R^x = 3 \times 10^{-2}, \delta J_L^y = \delta J_R^y = 2 \times 10^{-3}, \delta h_L^z = -\delta h_R^z = 0.09$, and $\theta^J = 0$. In (c) $\overline{h}_L^z = \overline{h}_R^z = 3 \times 10^{-3}$; in (d) $\overline{h}_L^z = \overline{h}_R^z = 10^{-3}$.