Delay Differential Neural Networks

Srinivas Anumasa

P. K. Srijith

Computer Science and Engineering Indian Institute of Technology Hyderabad {cs16resch11004, srijith}@iith.ac.in

Abstract

Neural ordinary differential equations (NODEs) treat computation of intermediate feature vectors as trajectories of ordinary differential equation parameterized by a neural network. In this paper, we propose a novel model, delay differential neural networks (DDNN), inspired by delay differential equations (DDEs). The proposed model considers the derivative of the hidden feature vector as a function of the current feature vector and past feature vectors The function is modelled as a (history). neural network and consequently, it leads to continuous depth alternatives to many recent ResNet variants. We propose two different DDNN architectures, depending on the way current and past feature vectors are considered. For training DDNNs, we provide a memory-efficient adjoint method for computing gradients and back-propagate through the network. DDNN improves the data efficiency of NODE by further reducing the number of parameters without affecting the generalization performance. Experiments conducted on synthetic and real-world image classification datasets such as Cifar10 and Cifar100 show the effectiveness of the proposed models.

1 INTRODUCTION

The ability of deep learning models to capture rich representations of high dimensional data has led to its successful application in computer vision problems like image classification (Huang et al., 2017; He et al., 2016), and image captioning (Vinyals et al., 2015). The backbone of many such tasks is a deep learning model called Residual Networks (ResNets) (He et al., 2016). They allowed deep learning to solve complex computer vision tasks by training deep neural networks with more than 100 layers without suffering from vanishing gradient problem. ResNets achieve this by using skip connections where input at any layer is added to the output of that layer modelling the identity mapping.

The feature mappings in ResNet can be considered as discretization of a continuous solution modelled using ordinary differential equations (ODE) (Lu et al., 2018). Based on this idea, a generalization of the ResNet was introduced, called neural ordinary differential equations (NODE) (Chen et al., 2018). NODE is an ordinary differential equation parameterized by a neural network and can be seen to generalize ResNets to arbitrarily many layers. Neural ODE has been shown to achieve a performance close to ResNet but with a reduced number of parameters. Like in ResNets, the representations learned through NODE blocks are finally mapped to the output through a fully connected neural network (FCNN). Neural ODEs are also shown to be more robust than convolutional neural networks (CNN) (Hanshu et al., 2019).

In this paper, we propose a novel continuous depth neural network model, delay differential neural networks (DDNN), inspired by delay differential equations (DDE). The proposed model assumes the derivative of the feature vector depends not only on the current feature vector but also on the feature vectors computed in the past ¹. DDNN can be considered as a generalization to NODE models that utilize past feature vectors in addition to the present feature vector for modelling the feature mappings. Similar to NODE, the depth is not fixed but the number of feature vec-

 $^{^1\}mathrm{A}$ concurrent work (Anonymous, 2021) combines neural networks and delay differential equations using a similar approach.

tors required from the past is fixed. The proposed DDNN model will improve upon the modelling capabilities of NODE, and further reduces the number of parameters in a NODE model. DDNN can be seen as the continuous depth generalization to deep neural network models like DenseNet (Huang et al., 2017) and MixNet (Wang et al., 2018). They showed that designing a neural network architecture by utilizing the previously computed feature vectors can improve generalization performance of ResNets. Inspired by these recent advances in ResNet variants, we consider different architectures of the DDNN model, which differs in the way historical feature vectors are combined and demonstrate their usefulness in the synthetic and image classification data sets.

Our contributions can be summarized as follows:

- We propose delay differential neural networks (DDNN), a continuous depth deep learning model based on delay differential equations parameterized by neural networks.
- We propose two different DDNN architectures, considering two different approaches to combine current and past feature vectors in a DDNN model.
- We provide a memory-efficient adjoint method for updating the parameters of DDNN during backpropagation.
- We conduct experiments on synthetic data sets and image classification datasets such as Cifar10 and Cifar100 datasets demonstrating the effectiveness of DDNN.

2 RELATED WORK

NODE (Chen et al., 2018) generalizes ResNet (He et al., 2016) as continuous time representation of discrete feature vectors obtained from a Residual block transformations. In (Chen et al., 2018), a memory efficient adjoint method was proposed for learning parameters in a NODE model. Following this work, a series of approaches were proposed (Gholami et al., 2019; Dupont et al., 2019; Durkan et al., 2019) to address the learning issues in NODE. It was observed that generalization performance of NODE got degraded when it was made more deeper by concatenating multiple NODE blocks. The issue was caused due to inconsistency among the feature vectors computed during forward propagation and backpropagation which lead to incorrect computation of gradients. Adapative checkpoint and modified adjoint approaches (Zhuang et al., 2020; Gholami et al., 2019) were proposed to address the computation of accurate gradients. On the other

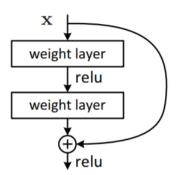


Figure 1: A residual block in ResNet architecture (He et al., 2016) with skip connection

hand, Augmented NODE (Dupont et al., 2019) improves the function modelling capability of the NODE by augmenting the space (adding additional dimensions) in which NODE is solved. In contrast, we propose to consider feature representations from previous time steps to improve the function modelling capability in NODE.

3 BACKGROUND

Let $\mathcal{D} = \{X, \mathbf{y}\} = \{(\mathbf{x}_i, y_i)\}_{i=1}^N$ be set of training datapoints with $\mathbf{x}_i \in \mathcal{R}^D$ and $y_i \in \{1, \ldots, C\}$. We denote the test data point as (\mathbf{x}_*, y_*) . The aim is to learn a function which maps from input \mathbf{x} to a class label yfrom the data so that it will have good generalization performance. We assume the function learnt using a neural network model to be denoted by f. The hidden layers in a neural network are denoted as \mathbf{z} . In this section, we will provide background information required to understand the proposed model.

3.1 **ResNets and Variants**

In standard deep learning models, increasing the depth often hampers the performance of the model, due to vanishing gradient problem (Glorot and Bengio, 2010; Bengio et al., 1994; He et al., 2016). ResNet (He et al., 2016) overcomes the vanishing gradient problem by allowing skip connections into the architecture as shown in the Figure 1. Consequently, the function mapping for a layer t is given by

$$\mathbf{z}_{t+1} = \mathbf{z}_t + f(\mathbf{z}_t, \boldsymbol{\theta}_t) \tag{1}$$

Where, f is a neural network mapping parameterized by $\boldsymbol{\theta}_t$. ResNet showed improvement in accuracy with increase in depth, where the performance of other deep learning models got degraded with increase in depth. ResNets although proven to be powerful, training time and parameter complexity has become a major hurdle for training a deeper ResNet. Stochastic depth

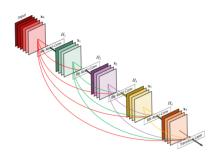


Figure 2: A 5-layer dense block (Huang et al., 2017), each layer takes all preceding features as input.

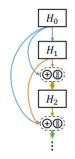


Figure 3: Path topology of MixNet (Wang et al., 2018). The symbols "+" and "||" denote element-wise addition and concatenation respectively.

ResNet Huang et al. (2016) randomly drops subset of layers during training, resulting in reduced training time. Motivated by the success of deep learning models built on the idea of maximum information (gradients or features) flow (He et al., 2016; Larsson et al., 2017), DenseNet architecture was proposed. DenseNet (Huang et al., 2017) utilizes all the computed feature in the past by concatenating across channel dimension. As there is no need to re-learn the redundant features, fewer number of parameters are required compared to ResNet. ResNet (He et al., 2016) and DenseNet (Huang et al., 2017) differ in the way past feature vector are considered. While Resnet adds the past feature vectors to the current one, DenseNet concatenates them with the current one. Mixed Link Network (MixNet) (Wang et al., 2018) exploits the advantages of both the models and proposed an architecture to learn better representations. They improve upon DenseNet and ResNet by using a more general architecture which considers both ResNet(addition) and DenseNet(concatenation) operations on of features vectors (Please see Figure 3). MixNets provided improved parameter efficiency while achieving stateof-the-art accuracy on benchmark datasets.

3.2 Neural Ordinary Differential Equation(ODE)

Deep learning models learn a sequence of transformation through different spatial domain to map input \mathbf{x}_i to output y_i . In a ResNet block computation of a hidden layer representation can be expressed using the following transformation.

$$\mathbf{z}(t+1) = \mathbf{z}(t) + f(t, \mathbf{z}(t), \boldsymbol{\theta}(t))$$
(2)

where $\mathbf{z}(t)$ is feature vector with $t \in \{0...T\}$ and f is neural network parameterized by parameters $\boldsymbol{\theta}(t)$. If we use the same transformation at every step, the expression in (2) is equivalent to computing the trajectory of an ordinary differential equation (ODE) using Euler method with step size one. This forms the basis of neural ODEs (NODE) (Chen et al., 2018) and it can be seen as solving an ordinary differential equation

$$\frac{dz(t)}{dt} = f(t, \mathbf{z}(t), \boldsymbol{\theta}) \tag{3}$$

Given initial feature vector $\mathbf{z}(0)$ the final feature vector $\mathbf{z}(T)$ can be computed by solving the ODE (3). On the final feature vector $\mathbf{z}(T)$, necessary transformations are applied using a fully connected neural network (FCNN), involving multiple linear mapping and activation to predict class probabilities. Parameters of the NODE model are learnt using cross-entropy loss function and memory-efficient adjoint approach to compute gradients.

3.3 Delay Differential Equations(DDE)

In ODEs, the derivative of the state vector with respect to time is modelled as a function of the current state vector at that time.

$$\frac{d\mathbf{z}(t)}{dt} = g(t, \mathbf{z}(t)) \tag{4}$$

where $\mathbf{z}(t) \in \mathbb{R}^d$, $g : \mathbb{R}^{d+1} \to \mathbb{R}$. The solution to the ODE, i.e. the state vector value at time t is obtained as a solution to the initial value problems(IVP) (with initial state $\mathbf{z}(0)$) using numerical techniques like Euler or Runga-kutta method.

In delay differential equations (DDE), the derivative of the state vector with respect to time can be seen as a function of the current state vector and previously computed state vectors. DDEs fall under the class of infinite-dimensional dynamical systems, where the function evolves in time. A typical delay differential equation is given by (5), where, $\tau_1, \tau_2...\tau_n$ are constant delay values and $\phi(t)$ is the history function.

$$\frac{d\mathbf{z}(t)}{dt} = g(t, \mathbf{z}(t), \mathbf{z}(t-\tau_1), \dots, \mathbf{z}(t-\tau_n)), \quad t > t_0$$

$$\mathbf{z}(t) = \phi(t), \quad t \le t_0$$
(5)

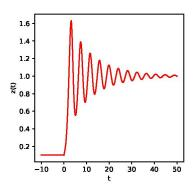


Figure 4: Solution to delay logistic equation as shown in (6), with a =1.4

In this case, the change in state vector not only depends on the current state vector but also on the previous n state vectors $\mathbf{z}(t-\tau_1), ..., \mathbf{z}(t-\tau_n)$. For a DDE, due to this dependence initial value of the state $\mathbf{z}(t_0)$ alone is not enough to compute the trajectory. It also requires a history function which allows it to compute the state values at time $t \leq t_0$. In general, the delays can be a function of state vectors or can be any function of time. However, we restrict to positive valued delays.

Let us consider an example of a DDE with one constant delay.

$$\frac{dz(t)}{dt} = az(t)(1 - z(t - 1)), \quad t > 0$$

$$z(t) = 0.1, \quad t \le 0$$
 (6)

The above DDE is called delay logistic equation, famously known for its ability to capture the dynamics of population (Kuang, 1993). Figure 4 shows the plot of the solution to (6) computed using a DDE solver. DDEs can be solved as a sequence of IVPs for ODEs (considering the history function) and can be shown to have a unique solution in the interval of interest. DDE with constant delays have a solution which behave differently from the ODEs. In contrast to ODEs which produce smoothly varying trajectories, DDE trajectory can exhibit abrupt changes and jumps. In fact, one can show that DDEs exhibit a first order discontinuity at the initial point and higher order discontinuities in the intervals which are multiple of time delays. Hence, the abrupt changes in the DDE trajectory may get smoothen out eventually. This behaviour could be quite useful in modelling the changes in feature representations in neural networks, and motivates us to develop delay differential neural networks which we explain in detail in the following section.

3.4 Numerical Method for DDE

The numerical methods to solve DDE can be obtained by extending the numerical methods to solve an ODE such as, Euler method and Runga-kutta (RK) methods (Shampine, 1994) by considering the delay term. For instance, a q^{th} order, fixed step size, explicit RK method to solve a DDE (Ismail et al., 2002) is shown as in (7). Where, h is the step size and values of the parameters $\{b_i, c_i\}_{i=1}^q, \{a_{ij}\}_{i=1,j=1}^{q,i-1}$ depend on the order q of RK method.

$$\mathbf{z}(t+h) = \mathbf{z}(t) + h \sum_{i=1}^{q} b_i k_i$$

$$k_i = f(t+c_i h, \mathbf{z}(t) + h \sum_{i=1}^{i-1} a_{ij} k_j, \mathbf{z}(t+c_i h-\tau))$$
(7)

In this work, to solve a DDNN model we opted for RK12 adpative numerical method, which is a 2 stage numerical method as shown in (8). With values, $b_1 = 0.5$, $b_2 = 0.5$, $a_{21} = 1$, $c_1 = 0$, $c_2 = 1$.

$$\mathbf{z}(t+h_t) = \mathbf{z}(t) + h_t(0.5k_1 + 0.5k_2)$$
(8)

$$k_1 = f(t, \mathbf{z}(t), \mathbf{z}(t-\tau))$$

$$k_2 = f(t+h_t, \mathbf{z}(t) + h_t k_1, \mathbf{z}(t+h_t-\tau))$$

$$error = -h_t 0.5k_1 + h_t 0.5k_2$$

Where, h_t is the step size accepted by the solver, which depends on the computed error. For computing history term $\mathbf{z}(t + h_t - \tau)$, we need to have access to the computed feature vectors in the past and their accepted time values. In our work, we choose linear interpolation (9) to compute a feature vector at any time in the past.

$$\mathbf{z}(t_j) = \mathbf{z}(t_i) + \frac{\mathbf{z}(t_k) - \mathbf{z}(t_i)}{t_k - t_i}(t_j - t_i)$$
(9)

Let, the solver requested a feature vector from the past with time t_j . If no feature vector is computed at time t_j , a pair of time points (t_i, t_k) satisfying $t_i < t_j < t_k$ are chosen for computing $\mathbf{z}(t_j)$ using linear interpolation (9).

4 DELAY DIFFERENTIAL NEURAL NETWORKS

Neural ODEs have been shown to be quite useful in many tasks which were earlier solved using ResNets. They allowed the neural networks to grow arbitrary deeper without increasing the number of parameters. However, their generalization performance was not close to ResNets, and several approaches were proposed to improve upon it. In this section, we propose an approach, delay differential neural networks (DDNN), which would improve the function modelling capability of NODE and further reduces the number of parameters in the model. The proposed approach utilizes the past feature vectors to compute the next feature vector, through the framework of delay differential equations.

The proposed delay differential neural networks (DDNN) consider the following dynamics to model the feature representations $\mathbf{z}(t)$

$$\frac{d\mathbf{z}(t)}{dt} = f(t, \mathbf{z}(t), \mathbf{z}(t-\tau), \boldsymbol{\theta}), \quad t > t_0, \tau > 0$$
$$\mathbf{z}(t) = \phi(t), \quad t \le t_0$$
(10)

Where f is a neural network parameterized by θ which consider not only the current feature vector but also the previously computed feature vector at time $t - \tau$. Here we restrict ourselves to a single constant delay, while the proposed framework can be generalized to multiple delays as well. The initial representation $\mathbf{z}(0)$ is obtained through some basic operation (e.g. downsampling) of the input \mathbf{x} . This is transformed through DDNN defined in (10) to obtain the final representation $\mathbf{z}(T)$ at some time T. The final representation $\mathbf{z}(T)$ is transformed using a fully connected neural network to obtain the output u. Figure 5 provides a pictorial representation of the transformations in a DDNN model. The final representation $\mathbf{z}(T)$ is obtained by solving the initial value problem defined by the DDNN (10). The solution to the DDNN model can be obtained using numerical techniques such as the Runga-Kutta method discussed in Section 3.4. Solving DDNN requires one to know the values of $\mathbf{z}(t)$ for $t \leq t_0$, and is provided by the history function $\phi(t)$. We consider the history function $\phi(t) = \mathbf{z}(0)$ for $t \leq t_0$. The key component in the proposed DDNN model is the function f which consider the current and past feature vectors. We propose two variants of the DDNN model, which differs in the way these feature vectors are used. In one model, we consider a concatenation of the feature vectors while in the second model we consider a combination of the feature vectors.

4.1 Concatenation of Feature Vectors

We first consider a DDNN model (DDNN_Cat) which concatenates past feature vector $\mathbf{z}(t-\tau)$ with the current feature vector $\mathbf{z}(t)$, and provides this concatenated feature vector as an input to the function f. This is loosely inspired from the DenseNet architecture which does the concatenation of feature vectors. For the DDNN_Cat model, the size of the input and

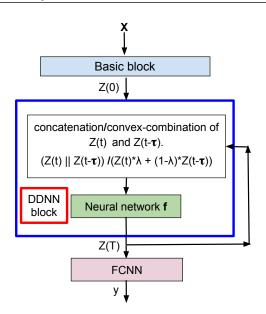


Figure 5: Feature transformations in a DDNN model considering either concatenation or combination operations over past and present feature vectors

output feature vectors fed to the neural network transformation are not the same. The neural network is designed in such a way, that the incoming higher dimensional feature vector is transformed to a lower dimensional feature vector. This process is continued until the time component t reaches T. In our experiments for image classification, a DDNN block is constructed based on convolutional neural networks (CNN) which deal with tensors valued features with multiple channels. These features are concatenated across channel dimension and the CNN computes a tensor of reduced channels. An advantage of the DDNN_Cat is that it can lead to a reduced number of parameters with a competitive generalization performance compared to NODE and Resnet. With DDNN_Cat, one can work with a half the output size compared to NODE but without affecting the performance due to its consideration of previous feature vectors. The dynamics of the DDNN_Cat can be written as

$$\frac{d\mathbf{z}(t)}{dt} = f(t, h(\mathbf{z}(t), \mathbf{z}(t-\tau)), \boldsymbol{\theta}), \quad t > t_0$$

$$\mathbf{z}(t) = \phi(t), \quad t \le t_0$$
(11)

where h denotes an operation over the feature vectors. In the case of DDNN_Cat, $h(\mathbf{z}(t), \mathbf{z}(t-\tau)) = z(t)||z(t-\tau)|$. If we use Euler method to compute the trajectory of the DDE, it will take the following form,

$$\mathbf{z}(t+1) = \mathbf{z}(t) + f(t, h(\mathbf{z}(t), \mathbf{z}(t-\tau)), \boldsymbol{\theta})$$
(12)

The parameter τ here is a hyperparameter which is determined through the validation data.

Table 1: Comparing adjoint methods used for NODE and DDNN during Backpropagation. where $f_{\mathbf{v}}(t)$ is $\frac{\partial f(t,\mathbf{z}(t),\mathbf{z}(t-\tau),\boldsymbol{\theta})}{\partial \mathbf{z}(t-\tau)}$, $f_{\mathbf{z}}(t)$ is $\frac{\partial f(t,\mathbf{z}(t),\mathbf{z}(t-\tau),\boldsymbol{\theta})}{\partial \mathbf{z}(t)}$, $f_{\boldsymbol{\theta}}(t)$ is $\frac{\partial f(t,\mathbf{z}(t),\mathbf{z}(t-\tau),\boldsymbol{\theta})}{\partial \boldsymbol{\theta}}$ and $\mathbf{z}_{\boldsymbol{\theta}}(t)$ is $\frac{\partial \mathbf{z}(t)}{\partial \boldsymbol{\theta}}$

NODE	DDNN
$\alpha^T(t) = -\frac{\partial L(\mathbf{z}(t))}{\partial \mathbf{z}(t)}$	$lpha^T(t) = -rac{\partial L(\mathbf{z}(t))}{\partial \mathbf{z}(t)}$
$\frac{d\alpha^{T}(t)}{dt} = -\alpha^{T}(t)f_{\mathbf{z}}(t)$	$\frac{d\alpha^{T}(t)}{dt} = -\alpha^{T}(t)f_{\mathbf{z}}(t) - \alpha^{T}(t+\tau)f_{\mathbf{v}}(t+\tau)$
$\frac{dL}{d\theta} = \int_0^T \alpha^T(t) f_{\theta}(t) dt$	$\frac{dL}{d\boldsymbol{\theta}} = \int_0^T \alpha^T(t) f_{\boldsymbol{\theta}}(t) dt - \int_{-\tau}^0 \alpha^T(t+\tau) f_{\mathbf{v}}(t+\tau) \mathbf{z}_{\boldsymbol{\theta}}(t) dt$

4.2 Convex Combination of Feature Vectors

The second DDNN model we consider is DDNN_Conv, which considers a convex combination of the current feature vector and the past feature vector in the neural network transformation in the DDNN block. In particular, it considers the operation over feature vectors as follows

$$h(\mathbf{z}(t), \mathbf{z}(t-\tau)) = \lambda \mathbf{z}(t) + (1-\lambda)\mathbf{z}(t-\tau)$$
(13)

where, λ and τ are hyperparameters which can be determined based on validation data. Note that in this case, the input and output dimension of the neural network function in the DDNN block is the same unlike the DDNN_Cat model and the transformations take this into account.

5 BACKPROPAGATION USING ADJOINT METHOD

We discuss an approach to learn the parameters in the DDNN model. The parameters associated with the neural networks of various DDNN blocks can be learnt through back-propagation. To apply back-propagation standard loss functions for regression and classification can be used. The output \hat{y} obtained from the FCNN block is used to compute the loss function L. The loss function can be taken as the least squares loss for regression problems and cross-entropy loss for classification problems, for e.g. $L(y, \hat{y}) = -y \log p(\hat{y}) - y \log p(\hat{y})$ $(1-y)\log 1 - p(\hat{y})$. However, applying standard back propagation to learn the DDNN parameters, requires computing and storing the gradients with respect to every state and is not memory efficient. We use the adjoint method, a memory-efficient way of computing the gradients, for learning the parameters in the DDNN model. This is similar to the adjoint method used in the NODE (Chen et al., 2018; Gholami et al., 2019; Zhuang et al., 2020) models, but we derive it to the case with delay differential equations.

For the DDNN model, we extend the adjoint method in (Calver and Enright, 2017) for learning the parameters of a DDE. Algorithm 1 provides a snippet of adjoint method used for the DDNN model and provide Algorithm 1: Adjoint method during backpropagation for DDNN model

Initialize $\alpha^T(T)$, $\frac{dL}{d\theta} = 0$ For N to 1: (1) Compute the value of the function f at t_i and $t_i + \tau$ for computing $f_{\mathbf{z}}(t_i)$, $f_{\boldsymbol{\theta}}(t)$ and

 $t_i \text{ and } t_i + \tau \text{ for computing } f_{\mathbf{z}}(t_i), f_{\boldsymbol{\theta}}(t) \text{ and}$ $f_{\mathbf{v}}(t_i + \tau).$ (2) local backward, update $\alpha(t_i)$ and $\frac{dL}{d\boldsymbol{\theta}}$ according to discretization of (15) and 16.

the detailed derivation in the appendix. The adjoint $\alpha^{T}(t)$ models the derivative of the loss function with respect to some feature vector $\mathbf{z}(t)$ at time t

$$\alpha^{T}(t) = -\frac{\partial L(y, \hat{y})}{\partial \mathbf{z}(t)}$$
(14)

The adjoint can be used to compute the gradient of parameters $\boldsymbol{\theta}$ with respect to loss L. We can model the dynamics of the adjoint $\alpha^{T}(t)$ over time and is given by the following delay differential equation

$$\frac{d\alpha^{T}(t)}{dt} = -\alpha^{T}(t)f_{\mathbf{z}}(t) - \alpha^{T}(t+\tau)f_{\mathbf{v}}(t+\tau) \quad (15)$$

where $f_{\mathbf{v}}(t)$ is $\frac{\partial f(t,\mathbf{z}(t),\mathbf{z}(t-\tau),\boldsymbol{\theta})}{\partial \mathbf{z}(t-\tau)}$, $f_{\mathbf{z}}(t)$ is $\frac{\partial f(t,\mathbf{z}(t),\mathbf{z}(t-\tau),\boldsymbol{\theta})}{\partial \mathbf{z}(t)}$. The value of the adjoint $\alpha^{T}(t)$ at time t can be found by solving the delay differential equation (15) backwards in time. The numerical methods for DDE based on Runga-Kutta methods discussed in Section 3.4 can be used to solve (15). Computing the gradients of the parameters $\boldsymbol{\theta}$ with respect to loss L requires evaluating an integral, which depends on $\mathbf{z}(t)$ and $\alpha^{T}(t)$.

$$\frac{dL}{d\boldsymbol{\theta}} = \int_0^T \alpha^T(t) f_{\boldsymbol{\theta}}(t) dt - \int_{-\tau}^0 \alpha^T(t+\tau) f_{\mathbf{v}}(t+\tau) \mathbf{z}_{\boldsymbol{\theta}}(t) dt$$
(16)

Where $f_{\boldsymbol{\theta}}(t)$ is $\frac{\partial f(t, \mathbf{z}(t), \mathbf{z}(t-\tau), \boldsymbol{\theta})}{\partial \boldsymbol{\theta}}$ and $\mathbf{z}_{\boldsymbol{\theta}}(t)$ is $\frac{\partial \mathbf{z}(t)}{\partial \boldsymbol{\theta}}$. Table 1 provides a comparison of adjoint methods used for training NODE and the proposed DDNN model.

Our approach uses adjoint method for computing gradients during backpropagation and uses adaptive

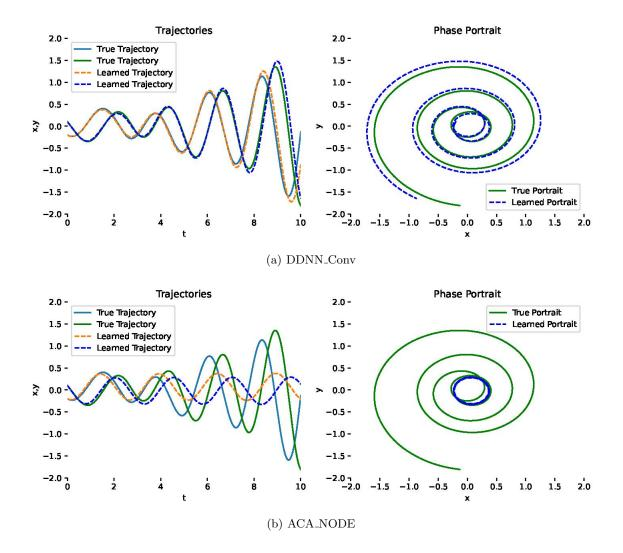


Figure 6: Showing the learning and extrapolating capabilities of (a)DDNN_Conv and (b)ACA_NODE, given samples from the solution of DDE (17). Plots in the left half of both (a) and (b), shows learned and actual trajectories of individual components with respect to time. Plots in the right half of both (a) and (b) represent phase portraits of both learned and actual solution of DDE (17). This is obtained by plotting the individual components against each other over time t, where, $x = \mathbf{z}(t)[0]$ and $y = \mathbf{z}(t)[1]$.

checkpoint (Zhuang et al., 2020) framework for computing accurate gradients. The adaptive checkpoint approach requires storing the feature vectors computed during forward propagation and is then utilized during backpropagation. This is shown to be numerically more accurate than naive adjoint method (Chen et al., 2018). Assuming N to be the number of states evaluated, the approach requires a memory complexity of O(N) for each DDNN block.

6 EXPERIMENTS

We conduct experiments to study the performance of the proposed models on synthetic and real world image datasets. In the experiments, we compare against the state-of-the-art NODE model (Zhuang et al., 2020) model. We conduct experiments on a toy dataset to compare the learning capability of DDNN over ACA_NODE (Zhuang et al., 2020). We also conduct experiments for image classification on the real datasets such as Cifar10 and Cifar100, and compare against ACA_NODE and ResNet18 models.

6.1 Synthetic Data experiments

In this section we demonstrate the performance of DDNN_Conv on a 2-D toy dataset. The synthetic data

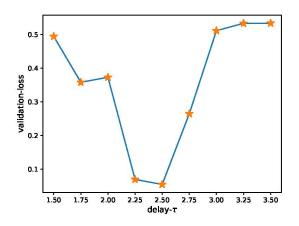


Figure 7: Validation loss of DDNN_Conv model with different delay τ values trained over synthetic data.

is generated from a 2-dimensional DDE (17).

$$\frac{d\mathbf{z}(t)}{dt} = 0.75\mathbf{z}(t) + 0.25\mathbf{z}(t-2.5) \times A, t > t_0$$
$$A = \begin{bmatrix} -0.1 & 3.2\\ -3.2 & -0.1 \end{bmatrix}$$
$$\mathbf{z}(t) = [-0.2, 0.1], \quad t \le t_0$$
(17)

We sampled a set of 1000 samples from the solution of the DDE using a scipy-based DDE solver² available in python. The 1000 samples are sampled on a time scale 0 to 10 as shown in Figure 6. Samples from time scale 6 to 8 as validation samples. Samples from time scale 6 to 8 as validation samples. Samples from time scale 8 to 10 as test samples. A two layer neural network with hidden dimension 50 is used for both the ACA_NODE and our proposed DDNN_Conv model with $\lambda = 0.75$. Mean-square error loss is computed between computed trajectory and the actual trajectory, which will be used to update the parameters of the model.

While training DDNN_Conv we chose τ to be a hyperparameter, and varied the value from 1.5 to 3.5 with an interval of 0.25. Based on the validation loss we choose the best τ value. Figure 7 shows the performance of DDNN_Conv models using different delay(τ) values. One can observe the delay with value 2.5 is having the lowest validation loss compared to other delay values which corroborates well with the delay used in the DDE (17). Figure 6(a) shows the reconstruction capability of DDNN model with a delay 2.5 which is having the lowest validation loss among DDNN_Conv models with other delay values. Figures showing the learning capabilities of DDNN_Conv models with other delay values can be found in the appendix. Although DDNN_Conv model has seen only the samples on a time scale 0 to 6, it was able to generate well the samples on a time scale 6 to 10. Figure 6(b) shows the learning and reconstruction capability of ACA_NODE model, which fails to learn. From this experiment, we conclude that DDNN_Conv model able to learn the underlying dynamics provided samples from the solution of a DDE, where ACA_NODE fails.

6.2 Image Classification

Under image classification, we conducted experiments on Cifar10 and Cifar100 datasets. Cross-entropy loss is used to compute gradients with respect to the parameters. We split the dataset containing 60000 samples into 50000 as training, 5000 as validation data, and 5000 as test data. For DDNN models, validation data will be used to select the best delay hyperparameter. For training the models we follow a similar setup as discussed in (Zhuang et al., 2020), where all the models are trained for 90 epochs on both Cifar10 and Cifar100. Scheduled decay learning rate is used with an initial learning rate as 0.1 with decay as 0.1. The learning rate is rescheduled at epoch 30 and 60.

6.2.1 DDNN Convex Combination

We first study the performance of the DDNN model (DDNN_Conv) which consider a convex combination of feature vectors. The parameter λ was fixed to 0.75 after analysing the performance on the validation data. This essentially means that we give a higher importance to the current feature vector and a lower importance to the previous feature vector. As we stated earlier, the delay(τ) value is treated as a hyperparameter, 10 different DDNN_Conv models were trained with different τ values, ranging from 0.1 to 1.0 with an interval of 0.1. The architecture design and the number of parameters is same as of ACA_NODE.

In Table 2, the validation accuracies of DDNN_Conv models with different delay (τ) values are provided. As can be observed from Table 2, the best DDNN_Conv model for Cifar10 dataset is the one with delay 1.0 and for Cifar100 is one with the delay 0.8. Thus, the DDNN_Conv model with the best validation accuracy is found to be the one with higher delay value. The possible explanation could be, re-utilizing the older features (higher delay values) compared to reutilizing the recently computed features (low delay values) may be helping in better accuracy. From Table 3, one can observe that the test accuracy of the best DDNN_Conv model for Cifar10 is 93.96% and for Cifar100 is 76.52%. On Cifar100 dataset, DDNN_Conv model achieved a higher (76.52%) accuracy compared to ACA_NODE(74.60%) and ResNet18(76.08%) mod-

²https://pypi.org/project/ddeint/

MODELS	DATASET	DELAY									
		0.1	0.2	0.3	0.4	0.5	0.6	0.7	0.8	0.9	1.0
DDNN_Conv	Cifar10	93.50	93.62	93.60	93.58	93.30	93.74	93.62	93.78	93.82	93.98
	Cifar100	74.56	73.50	73.62	74.42	74.72	74.74	73.14	76.00	74.86	74.72
DDNN_Cat	Cifar10	92.98	93.44	92.96	93.02	93.22	92.88	92.94	92.88	93.18	93.24
	Cifar100	72.20	72.14	71.92	72.18	72.84	73.26	71.32	72.52	72.58	72.94

Table 2: Validation accuracy of DDNN models, under different operations, convex combination and concatenation with different delay values. All the models are trained for 90 epochs

Table 3: Comparing test accuracy of ACA_NODE, ResNet18 models against DDNN_Cat and DDNN_Conv models. For the columns DDNN_Cat and DDNN_Conv delay values of the best models based on test accuracy are also given.

DATASET	ACA_NODE	DDNN_Conv	DDNN_Cat	RESNET18
Cifar10	94.16	93.96(delay 1.0)	94.30(delay 0.2)	94.28
Cifar100	74.60	76.52(delay 0.8)	74.34(delay 0.6)	76.08

els, showing the effectiveness of DDE based deep leaning models.

6.2.2 Concatenation

The architecture design of DDNN_Cat is different when compared with DDNN_Conv and ACA_NODE. In DDNN_Conv or ACA_NODE models, dimension of the expected input feature vector (Tensor) to DDNN block or ACA_NODE block is same as the computed feature vector (Tensor) dimension. But for DDNN_Cat, the input tensor and output tensor differ in terms of number of channels. Let C be expected number of channels by both the models DDNN_Conv and DDNN_Cat. But, the computed tensor is different in terms of number of channels. DDNN_Cat produces a tensor with C/2 number of channels unlike Cfor DDNN_Conv. This results in a reduced number of parameters for DDNN_Cat (7 Million) compared to DDNN_Conv and ACA_NODE models (11 Million).

We trained the DDNN_Cat model with different delay values and compared their validation performance in Table 2. Test accuracy of the best performing DDNN_Cat model trained on Cifar10 and Cifar100 datasets are given in Table 3. We can find that the DDNN_Cat model We found that the DDNN_Cat model is very competitive and even performed better than other models in the Cifar10 dataset, achieving an accuracy of 94.30 for a delay value of 0.2. Thus, DDNN_Cat model gave a very good performance in spite of reduction in the number of parameters.

7 CONCLUSION

In this work we proposed a novel continuous depth deep learning model, delay differential neural networks (DDNN), based on the principles of delay differential equations. We provided two different DDNN architectures, DDNN_cat and DDNN_Conv based on the way DDNN block consider the present and past feature vectors. We also discussed an adjoint method which provides a memory efficient way to learn parameters in DDNN. Through experiments on toy-dataset we showed that DDNN model can learn the trajectory of the solution to a DDE, where ACA_NODE fails. We discussed the performance of DDNN models on image classification datasets such as Cifar10 and Cifar100. We showed that under concatenation operation, DDNN model with reduced number of parameters, performs well without affecting the generalization performance. As a future work, we develop more general DDNN models and apply to other problems in computer vision.

References

- Anonymous. Neural delay differential equations. In Submitted to International Conference on Learning Representations, 2021. URL https://openreview. net/forum?id=Q1jmmQz72M2. under review.
- Y. Bengio, P. Simard, and P. Frasconi. Learning longterm dependencies with gradient descent is difficult. *IEEE transactions on neural networks*, 5(2): 157–166, 1994.
- J. Calver and W. Enright. Numerical methods for computing sensitivities for odes and ddes. *Numerical Algorithms*, 74(4):1101–1117, 2017.

- R. T. Chen, Y. Rubanova, J. Bettencourt, and D. K. Duvenaud. Neural ordinary differential equations. In Advances in neural information processing systems, pages 6571–6583, 2018.
- E. Dupont, A. Doucet, and Y. W. Teh. Augmented neural odes. In Advances in Neural Information Processing Systems, pages 3140–3150, 2019.
- C. Durkan, A. Bekasov, I. Murray, and G. Papamakarios. Neural spline flows. In Advances in Neural Information Processing Systems, pages 7511–7522, 2019.
- A. Gholami, K. Keutzer, and G. Biros. Anode: unconditionally accurate memory-efficient gradients for neural odes. In *Proceedings of the 28th International Joint Conference on Artificial Intelligence*, pages 730–736. AAAI Press, 2019.
- X. Glorot and Y. Bengio. Understanding the difficulty of training deep feedforward neural networks. In *Proceedings of the thirteenth international conference on artificial intelligence and statistics*, pages 249–256, 2010.
- Y. Hanshu, D. Jiawei, T. Vincent, and F. Jiashi. On robustness of neural ordinary differential equations. In *International Conference on Learning Representations*, 2019.
- K. He, X. Zhang, S. Ren, and J. Sun. Deep residual learning for image recognition. In *Proceedings of* the *IEEE conference on computer vision and pattern* recognition, pages 770–778, 2016.
- G. Huang, Y. Sun, Z. Liu, D. Sedra, and K. Q. Weinberger. Deep networks with stochastic depth. In *European conference on computer vision*, pages 646– 661. Springer, 2016.
- G. Huang, Z. Liu, L. Van Der Maaten, and K. Q. Weinberger. Densely connected convolutional networks. In Proceedings of the IEEE conference on computer vision and pattern recognition, pages 4700–4708, 2017.
- F. Ismail, R. A. Al-Khasawneh, M. Suleiman, et al. Numerical treatment of delay differential equations by runge-kutta method using hermite interpolation. *MATEMATIKA: Malaysian Journal of Industrial* and Applied Mathematics, 18:79–90, 2002.
- Y. Kuang. Delay differential equations: with applications in population dynamics. Academic press, 1993.
- G. Larsson, M. Maire, and G. Shakhnarovich. Fractalnet: Ultra-deep neural networks without residuals. In *ICLR*, 2017.
- Y. Lu, A. Zhong, Q. Li, and B. Dong. Beyond finite layer neural networks: Bridging deep architectures and numerical differential equations. In In-

ternational Conference on Machine Learning, pages 3276–3285. PMLR, 2018.

- L. F. Shampine. Numerical solution of ordinary differential equations. CRC Press, 1994.
- O. Vinyals, A. Toshev, S. Bengio, and D. Erhan. Show and tell: A neural image caption generator. 2015 IEEE Conference on Computer Vision and Pattern Recognition (CVPR), Jun 2015.
- W. Wang, X. Li, T. Lu, and J. Yang. Mixed link networks. In Proceedings of the 27th International Joint Conference on Artificial Intelligence, pages 2819– 2825, 2018.
- J. Zhuang, N. Dvornek, X. Li, S. Tatikonda, X. Papademetris, and J. Duncan. Adaptive checkpoint adjoint method for gradient estimation in neural ODE. In *Proceedings of the 37th International Conference on Machine Learning*, Proceedings of Machine Learning Research, pages 11639–11649. PMLR, 2020.

A ADJOINT METHOD

In this section we give the derivation of the adjoint method based on Calver and Enright (2017), which is used to update the parameters of the DDNN during backpropagation. The derivations provided are for under one constant delay and this can be easily extended to multiple constant delays. Given DDE with a history function

$$\frac{d\mathbf{z}(t)}{dt} = f(\mathbf{z}(t), \mathbf{z}(t-\tau), t, \boldsymbol{\theta}), t > t_0$$
$$\mathbf{z}_t = \phi(t), t \le t_0$$
(18)

f is represented by a neural network which is differentiable almost everywhere. The forward pass is defined as:

$$\hat{y} = \mathbf{z}(T) = \mathbf{z}(0) + \int_0^T f(\mathbf{z}(t), \mathbf{z}(t-\tau_1), t, \boldsymbol{\theta}) dt$$
(19)

The loss function is defined as:

$$J(\hat{y}, y) = J(\mathbf{z}(T), y)) \tag{20}$$

To minimize the loss function we need to compute the $\frac{dJ(\hat{y},y)}{d\theta}$. Let $\alpha^T(t)$ be any vector valued function defined for $t \in [0,T]$, then the lagrangian is,

$$L = J(\mathbf{z}(T), \boldsymbol{\theta}) + \int_0^T \alpha^T(t) [\frac{\mathbf{z}(t, \boldsymbol{\theta})}{dt} - f(t, \mathbf{z}(t, \boldsymbol{\theta}), \mathbf{z}(t - \tau, \boldsymbol{\theta}), \boldsymbol{\theta})] dt$$
(21)

For ease of notation we write,

$$\frac{\partial f(t, \mathbf{z}(t, \boldsymbol{\theta}), \mathbf{z}(t - \tau, \boldsymbol{\theta}), \boldsymbol{\theta})}{\partial \boldsymbol{\theta}} \quad \text{as} \quad f_{\boldsymbol{\theta}}(t), \frac{\partial f(t, \mathbf{z}(t, \boldsymbol{\theta}, \mathbf{z}(t - \tau, \boldsymbol{\theta}), \boldsymbol{\theta}))}{\partial \mathbf{z}(T, \boldsymbol{\theta})} \quad \text{as} \quad f_{\mathbf{z}}(t), \frac{\partial f(t, \mathbf{z}(t, \boldsymbol{\theta}, \mathbf{z}(t - \tau, \boldsymbol{\theta}), \boldsymbol{\theta}))}{\partial \mathbf{z}(t - \tau)} \quad \text{as} \quad f_{\mathbf{v}}(t), \frac{\partial \mathbf{z}(t, \boldsymbol{\theta})}{\partial \mathbf{z}(t - \tau)} \quad \text{as} \quad f_{\mathbf{v}}(t),$$

$$\frac{\partial \mathbf{z}(t, \boldsymbol{\theta})}{\partial \boldsymbol{\theta}} \quad \text{as} \quad \mathbf{z}_{\boldsymbol{\theta}}(t), \frac{\partial \mathbf{z}(t - \tau, \boldsymbol{\theta})}{\partial \boldsymbol{\theta}} \quad \text{as} \quad \mathbf{z}_{\boldsymbol{\theta}}(t - \tau)$$

$$(22)$$

taking derivative w.r.t to $\boldsymbol{\theta}$

$$\frac{dL}{d\boldsymbol{\theta}} = \frac{\partial L(\mathbf{z}(T,\theta))}{\partial \mathbf{z}(T,\theta)} \mathbf{z}_{\boldsymbol{\theta}}(T) + \underbrace{\int_{0}^{T} \alpha^{T}(t) (\frac{d(\mathbf{z}_{\boldsymbol{\theta}}(t))}{dt}) dt}_{\text{applying integration by parts}} - \int_{0}^{T} \alpha^{T}(t) [f_{\boldsymbol{\theta}}(t) + f_{\mathbf{z}}(t) \mathbf{z}_{\boldsymbol{\theta}}(t) + f_{\mathbf{v}}(t) \mathbf{z}_{\boldsymbol{\theta}}(t-\tau)] dt \quad (23)$$

$$\int_0^T \alpha^T(t) \left(\frac{d(\mathbf{z}_{\boldsymbol{\theta}}(t))}{dt}\right) dt = \left[\alpha^T(t) \mathbf{z}_{\boldsymbol{\theta}}(t)\right]_0^T - \int_0^T \alpha^T(t) \left[\frac{d\alpha^T(t)}{dt} \mathbf{z}_{\boldsymbol{\theta}}(t)\right]$$
(24)

 $\mathbf{z}(0)$ is initial state doesn't depend on $\boldsymbol{\theta}$, so $\mathbf{z}_{\boldsymbol{\theta}}(0)$ is 0.

$$= \underbrace{\frac{\partial L(\mathbf{z}(T,\theta))}{\partial \mathbf{z}(T,\theta)}}_{\text{Equating this part to }0} \mathbf{z}_{\boldsymbol{\theta}}(T) + \alpha^{T}(T)\mathbf{z}_{\boldsymbol{\theta}}(T) - \int_{0}^{T} \alpha^{T}(t)[f_{\boldsymbol{\theta}}(t) + f_{\mathbf{z}}(t)\mathbf{z}_{\boldsymbol{\theta}}(t) + f_{\mathbf{v}}(t)\mathbf{z}_{\boldsymbol{\theta}}(t-\tau)]dt \qquad (25)$$

$$\left[\frac{\partial L(\mathbf{z}(T,\theta))}{\partial \mathbf{z}(T,\theta)} + \alpha^{T}(t)\right] \mathbf{z}_{\boldsymbol{\theta}}(T) = 0$$
(26)

$$\alpha^{T}(t) = -\frac{\partial L(\mathbf{z}(T,\theta))}{\partial \mathbf{z}(T,\theta)}$$
(27)

This choice for $\alpha^T(T)$ eliminates the integral involving $\mathbf{z}_{\boldsymbol{\theta}}(T)$

$$= \int_{0}^{T} \frac{d\alpha^{T}(t)}{dt} \mathbf{z}_{\boldsymbol{\theta}}(t) dt - \int_{0}^{T} \alpha^{T}(t) [f_{\boldsymbol{\theta}}(t) + f_{\mathbf{z}}(t) \mathbf{z}_{\boldsymbol{\theta}}(t)] - \underbrace{\int_{0}^{T} \alpha^{T}(t) f_{\mathbf{v}}(t) \mathbf{z}_{\boldsymbol{\theta}}(t-\tau) dt}_{\text{Apply change of variables}}$$
(28)

Apply change of variables

$$\int_{0}^{T} \alpha^{T}(t) f_{\mathbf{v}}(t) \mathbf{z}_{\boldsymbol{\theta}}(t-\tau) dt = \int_{-\tau}^{T-\tau} \alpha^{T}(t+\tau) f_{\mathbf{v}}(t+\tau) \mathbf{z}_{\boldsymbol{\theta}}(t)] dt$$
(29)

After change of variables

$$= \int_{0}^{T} \alpha^{T}(t+\tau) f_{\mathbf{v}}(t+\tau) \mathbf{z}_{\boldsymbol{\theta}}(t) dt + \int_{-\tau}^{0} \alpha^{T}(t+\tau) f_{\mathbf{v}}(t+\tau) \mathbf{z}_{\boldsymbol{\theta}}(t) dt]$$
(30)

After substituting Equation 30 in 28.

$$\frac{\partial L}{\partial \theta} = \int_0^T \frac{d\alpha^T(t)}{dt} \mathbf{z}_{\theta}(t) dt - \int_0^T \alpha^T(t) [f_{\theta}(t) + f_{\mathbf{z}}(t) \mathbf{z}_{\theta}(t)] - \int_0^T \alpha^T(t+\tau) f_{\mathbf{v}}(t+\tau) \mathbf{z}_{\theta}(t) dt - \int_{-\tau}^0 \alpha^T(t+\tau) f_{\mathbf{v}}(t+\tau) \mathbf{z}_{\theta}(t) dt$$
(31)

After rearranging the terms.

$$= \int_{0}^{T} \left[-\frac{d\alpha^{T}(t)}{dt} - \alpha^{T}(t)f_{\mathbf{z}}(t) - \alpha^{T}(t+\tau)f_{\mathbf{v}}(t+\tau) \right] \mathbf{z}_{\boldsymbol{\theta}}(t)dt - \int_{0}^{T} \alpha^{T}(t)f_{\boldsymbol{\theta}}(t)dt$$

$$\int_{-\tau}^{0} \alpha^{T}(t+\tau)f_{\mathbf{v}}(t+\tau)\mathbf{z}_{\boldsymbol{\theta}}(t)dt$$
(32)

The dynamics of the adjoint $\alpha^T(t)$ given by the differential equation.

$$\frac{d\alpha^{T}(t)}{dt} = -\alpha^{T}(t)f_{\mathbf{z}}(t) - \alpha^{T}(t+\tau)f_{\mathbf{v}}(t+\tau)$$
(33)

Computing the gradients with respect to the parameters θ requires evaluating a integral, which depends on $\mathbf{z}(t)$ and $\alpha^T(t)$.

$$\frac{dL}{d\boldsymbol{\theta}} = \int_0^T \alpha^T(t) f_{\boldsymbol{\theta}}(t) dt - \int_{-\tau}^0 \alpha^T(t+\tau) f_{\mathbf{v}}(t+\tau) \mathbf{z}_{\boldsymbol{\theta}}(t) dt$$
(34)

B PERFORMANCE OF DDNN MODELS ON TOY-DATASET USING DIFFERENT DELAY VALUES

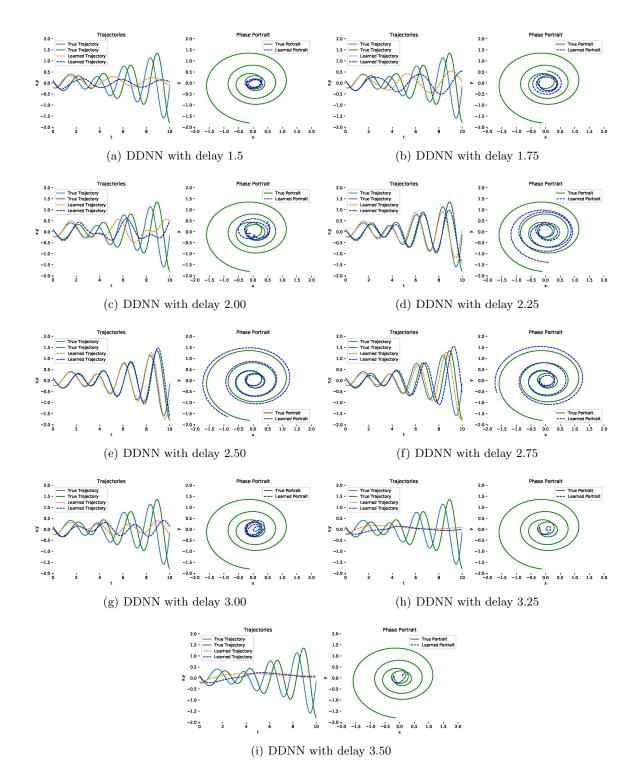


Figure 8: Showing the learning and extrapolating capabilities of DDNN models with different delay values, training samples are from the solution of DDE with delay 2.5.