Scene Text Detection with Scribble Lines

Wenqing Zhang¹, Yang Qiu¹, Minghui Liao¹, Rui Zhang², Xiaolin Wei², Xiang Bai¹

¹Huazhong University of Science and Technology, ²Meituan

{wenqingzhang, yqiu, mhliao, xbai}@hust.edu.cn, {zhangrui36, weixiaolin02}@meituan.com

Abstract

Scene text detection, which is one of the most popular topics in both academia and industry, can achieve remarkable performance with sufficient training data. However, the annotation costs of scene text detection are huge with traditional labeling methods due to the various shapes of texts. Thus, it is practical and insightful to study simpler labeling methods without harming the detection performance. In this paper, we propose to annotate the texts by scribble lines instead of polygons for text detection. It is a general labeling method for texts with various shapes and requires low labeling costs. Furthermore, a weakly-supervised scene text detection framework is proposed to use the scribble lines for text detection. The experiments on several benchmarks show that the proposed method bridges the performance gap between the weakly labeling method and the original polygon-based labeling methods, with even better performance. We will release the weak annotations of the benchmarks in our experiments and hope it will benefit the field of scene text detection to achieve better performance with simpler annotations.

Introduction

Scene text detection, which is a fundamental step for text reading, aims to locate the text instances in scene images. It has become one of the most popular research topics in academia and industry for a long time. In practice, detecting text in natural scene images is a basic task for various real-world applications, such as autonomous navigation, image/video understanding, and photo transcription.

Due to the variety of scene text shapes (*e.g.* horizontal texts, multi-oriented texts, and curved texts), there is a high requirement for text location in scene text detection. In the early methods, they only focus on horizontal texts and adopt the axis-aligned bounding boxes to locate texts (Karatzas et al. 2013), which is very similar to general object detection methods. In the following years, MSRA-TD500 dataset (Yao et al. 2012) and ICDAR 2015 dataset (Karatzas et al. 2015) adopt multi-oriented quadrilaterals to better locate the multi-oriented texts. Recently, in Total-Text dataset (Ch'ng and Chan 2017) and CTW1500 dataset (Yuliang et al. 2017), polygon annotations are used to outline texts with various shapes, and the Total-Text dataset even provides pixel-level text segmentation annotations. Hence, for the general scene text detection task, accurate labeling is time-consuming and



Figure 1: Different annotations of the (a) CTW1500, (b) IC-DAR 2015, and (c) Total-Text datasets. Green: original annotations; Red: our scribble line annotations.

laborious.

In this paper, we research into the difficulty of scene text detection that how to use a simpler labeling method to achieve the same performance as the current state-ofthe-art methods. Similar to Wu et al. (Wu et al. 2020), we adopt scribble lines to annotate texts in a coarse manner. As shown in Fig.1, different from polygon annotations, these scribble lines are simply annotated with points, and roughly depict the text instances. Compared with the previous labeling methods, the proposed labeling method has the following advantages: (1) It is a simpler labeling method with fewer point coordinates and faster labeling speed, as shown in Fig. 2. (2) It is a general labeling method for scene text detection because it can be applied to texts with various shapes, including horizontal texts, multi-oriented texts, and curved texts. (3) Based on these scribble line annotations, our experiment results demonstrate that we can achieve the performance of the state-of-the-art methods.

To compensate for the loss of edge information from our

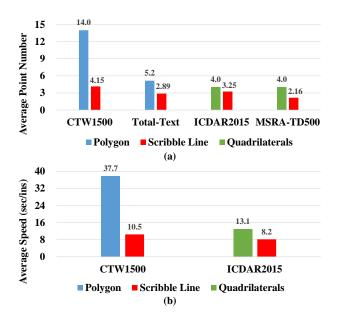


Figure 2: Annotation cost comparison by (a) the average labeled points for each text instance and (b) the average labeling speed for each text instance, which is obtained from 10 annotators on average.

weak annotations, we propose a new scene text detection framework, which can be trained in a weakly supervised manner. Especially, an online proposal sampling method and a boundary reconstruction module are further introduced for character prediction and post-processing, respectively. We conduct extensive experiments on several benchmarks to demonstrate the effectiveness of our scene text detection method, which can bridge the performance gap between our weakly labeling method and the original ones, with even better performance.

The contributions of this paper are three-fold.

- We propose a weakly labeling method for scene text detection with much lower labeling costs, which is a general method for texts with various shapes.
- A weakly-supervised scene text detection framework is proposed for the weak annotations. It outperforms the state-of-the-art methods that use original annotations on the Total-Text dataset and the CTW1500 dataset.
- We will release our annotations and hope that it will benefit the research community in the field of weakly supervised scene text detection to achieve better performance with lower annotation costs.

Related Work

Annotations for Scene Text Detection

The traditional annotations for scene text detection can be roughly classified into three types. The first one is the axis-aligned bounding box that is mostly used to label the horizontal text datasets, such as the ICDAR 2013 dataset (Karatzas et al. 2013). The second type is the quadrilateral or oriented rectangular bounding box for multi-oriented text datasets, such as the ICDAR 2015 dataset (Karatzas et al. 2015) and the MSRA-TD500 dataset (Yao et al. 2012). The third type is the polygonal bounding boxes for arbitrary-shaped text datasets, such as the Total-text dataset (Ch'ng and Chan 2017) and the CTW1500 dataset (Yuliang et al. 2017). The abovementioned annotations may not include detailed shape information (e.g. the first two types) for text instances of irregular shapes or require heavy labeling costs (e.g. the third type).

Recently, Wu *et al.* (Wu et al. 2020) propose to draw continuous lines for text detection and use two coarse masks for text instances and background, respectively. However, continuous lines need more storage space than points and they are hard to draw without touch devices such as touch screens or touch pens. Thus, we propose a new line-level labeling method to overcome these shortcomings.

Scene Text Detection Algorithms

Fully Supervised Text Detection The methods for scene text detection can be roughly divided into regressionbased and segmentation-based methods. The regressionbased methods are mainly inspired by general object detection methods (Liu et al. 2016; Ren et al. 2015). TextBoxes++ (Liao, Shi, and Bai 2018) proposes to predict the multi-oriented texts by quadrilateral regression. EAST (Zhou et al. 2017) and DDR (He et al. 2017) propose to directly regress the offsets for text instances in the pixel level. The segmentation-based methods are mainly based on FCN (Long, Shelhamer, and Darrell 2015) to predict text instance in the pixel level. PSE-Net (Wang et al. 2019a) proposes to segment text instances by progressively expanding kernels at different scales. Liao et al. (Liao et al. 2020) propose a segmentation network with a differentiable binarization module, and improve on both accuracy and speed.

Weakly Supervised Text Detection Due to the high annotation requirement for texts with various shapes, it is a difficulty that how to reduce the annotation costs without harming the detection performance. WeText (Tian, Lu, and Li 2017) proposes a weakly supervised learning technique for text detection with a small fully labeled dataset and a large unlabeled dataset. CRAFT (Baek et al. 2019) proposes a text detection method by using characters and the affinity between characters, and it uses word-level annotations of real data to generate pseudo labels for fine-tuning. Wu *et al.* (Wu et al. 2020) propose a segmentation-based network to use the proposed coarse masks for training, but there is a large gap between their performance and those using full masks.

Methodology

In this section, we first introduce our proposed weakly labeling method and then describe the proposed weakly supervised scene text detection method which performs text detection with the weak annotations.




Figure 3: The illustration of our proposed weakly labeling method. We annotate each text instance with a scribble line composed of several points.

Weakly Labeling Method

Our proposed labeling method is annotating each text instance with a few points, as shown in Fig. 3. The labeling rule of a text instance is: (1) For horizontal or oriented text instances, two points near the centers of the first and the last characters are annotated; (2) For irregular-shaped text instances, we annotate several points near the vertices of the center line. The annotated points of a text instance are saved as a set of coordinates and can be connected into a scribble line. We keep the extreme blurry regions with the original annotation as they occupy only a small proportion and are not used in the training.

Weakly Supervised Scene Text Detection

Compared with multi-oriented quadrilaterals and polygons, the proposed weak annotations lose the edge information, which is indispensable to previous scene text detection methods. Hence, we propose a weakly supervised scene text detection framework, as shown in Fig. 5. In the following parts of this section, we introduce the **Network Architecture**, **Pseudo Label Generation**, **Training Strategy**, **Optimization**, and **Inference**, respectively.

Network Architecture The network consists of three parts, including a *Backbone Network*, a *Character Detection Branch*, and a *Text-Line Segmentation Branch*.

The *Backbone Network* consists of a ResNet-50 (He et al. 2016) backbone with deformable convolution (Dai et al. 2017) and a Feature Pyramid Network (FPN) (Lin et al. 2017) structure. The output feature maps are with 5 different scales (*i.e.* 1/4, 1/8, 1/16, 1/32, 1/64).

The *Character Detection Branch* is a two-stage detection network, which consists of a Region Proposal Network (RPN) (Ren et al. 2015) and a character detection module. The RPN is used to predict the coarse character proposals. The character detection module classifies the character proposals into different classes and regresses the offsets of the coarse proposals for refinement.

The *Text-Line Segmentation Branch* predicts a probability map for the text-line location, which is supervised by the scribble line. The detailed network of the text-line segmentation branch is illustrated in the appendix.

Pseudo Label Generation We propose to generate pseudo labels for the character detection branch from the



Figure 4: An example of the pseudo label generation: (a) Predict character boxes by a pre-trained model. (b) Remove boxes (red) with low scores and the "Unknown" class. (c) Remove boxes (yellow) without overlap with any scribble lines. (d) The final pseudo labels for characters.

model pre-trained with synthetic data (Gupta, Vedaldi, and Zisserman 2016), since the real data is only annotated with our weakly labeling method while the character-level annotations can be easily obtained from the synthetic data. As shown in Fig. 4, the pseudo label generation consists of four steps: (1) Use the pre-trained model to predict character boxes, scores, and classes of the real training data. (2) Remove the character boxes with scores less than a threshold T_{pseudo} or with the "Unknown" class. (3) Remove the character boxes without overlap with any scribble lines. (4) The remained boxes are saved as the pseudo labels for training.

Training Strategy The model is first pre-trained with synthetic data and then fine-tuned with both synthetic data and real data.

For the character detection branch, the RPN is only finetuned with synthetic data to avoid introducing the noise of wrong pseudo labels in the first stage of character detection. The second stage is fine-tuned with synthetic and real data with our online proposal sampling. For real data, the positive samples are selected from the proposals matched with pseudo labels, and the negative samples are selected by the following two rules: (1) Those do not match any labels; (2) Those have no overlap with any scribble lines or difficult text instances; Then, the rest of the proposals are ignored in the training. Due to the domain gap between synthetic data and real data, the pre-trained model can not generate pseudo labels for all characters as shown in Fig. 4. The proposals, which can not match any labels but have overlap with scribble lines, are the potential positive proposals. Hence, we should not regard these proposals as the negative, or it will have a negative influence on the detection performance.

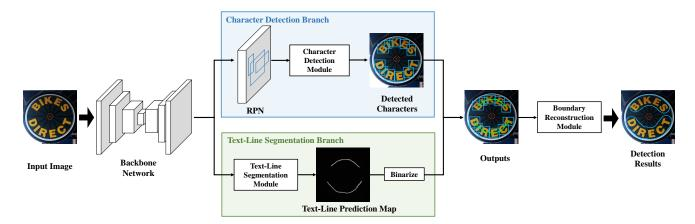


Figure 5: The pipeline of our proposed method. The backbone network is with an FPN structure. The character detection branch and text-line segmentation branch are used to predict character boxes and text-lines. The final detection results are generated by the boundary reconstruction module.

Algorithm 1 Boundary Reconstruction

Input: Detected Character boxes $\mathbf{B} = \{B_i\}$ and scores $\mathbf{S} = \{S_i\}$; Detected Text-Lines $\mathbf{L} = \{L_i\}$;

Output: Text detection results T

- 1: for each pair of (B_i, S_i) in **B** and **S** do
- If $S_i < a$ threshold T_{infer} : remove B_i from **B** 2:
- If B_i has the maximal overlap with L_j in **L**: put B_i 3: into group G_i
- 4: end for
- 5: for All boxes B_j in each group G_j do
 6: D = ¹/_N ∑_{k=0}^{N-1} √h_k * w_k, where h_k and w_k are the height and width of the box in B_j.
- 7: Expand the contour of the associated text-line L_i to reconstruct the text boundary T_i by a distance D
- 8: end for
- 9: Output detection results $\mathbf{T} = \{T_i\}$

The text-line segmentation branch is supervised with the scribble line ground-truths of synthetic data and real data.

Optimization The objective function consists of three parts, which is defined as follows.

$$Loss = L_{rpn} + L_{char} + L_{line},\tag{1}$$

where the L_{rpn} is the loss of RPN which is identical to it in (Ren et al. 2015), so we do not describe it in detail.

We apply a smooth L1 loss for the axis-aligned character box regression and a cross-entropy loss for character classification, which is defined as follows.

$$L_{char} = L_{regress} + L_{classify}$$

= $L1_{smooth} \{ \hat{B}, B \} + L_{CE},$ (2)

where B refers to the predicted offsets from positive character proposals to associated ground-truths and \widehat{B} is the target offsets, which are selected by our online proposal sampling.

The L_{line} is the loss of the text-line segmentation module, and we adopt a binary cross-entropy loss for the text-line prediction map. Due to the imbalance between the number of text pixels and non-text pixels, we apply the online hard negative mining strategy proposed in (Shrivastava, Gupta, and Girshick 2016) to avoid the bias, and set the ratio of positive samples and negative samples as 1:3. It should be noted that the pixels in the difficult text instances will not be sampled.

We define L_{line} as follows,

$$L_{line} = \frac{1}{N} \sum_{i \in P} (1 - y_i) \log(1 - x_i) + y_i \log x_i, \quad (3)$$

where P refers to the sampled set, and N is the number of samples.

The text-line segmentation ground-truth is generated by connecting the annotated points of each text instance into a scribble line and draw it with thickness = 5 on a map.

Inference In the inference period, we apply a boundary reconstruction algorithm to generate accurate text boundaries from the predicted text scribble lines and the character boxes, as shown in Algorithm 1.

In the previous character-based text detection algorithms (Shi, Bai, and Belongie 2017; Baek et al. 2019), they propose to use the "link" or "affinity" to connect detected characters into the final detection results. However, noisy or missing characters probably lead to wrong or split detection results. As shown in Algorithms. 1, the final detection results are generated by the geometry information of character boxes on average. It can suppress the impact of the noise, and will not suffer from the missing characters. Hence, our method is more robust compared with the previous weakly supervised methods and can achieve better performance.

Experiment

Datasets

The synthetic dataset is used for pre-training our model, and we fine-tune on each real dataset respectively. We use our weak annotations for training and the original annotations for evaluation.

SynthText (Gupta, Vedaldi, and Zisserman 2016) is a synthetic dataset including 800k images. We use the no-cost character bounding boxes with classes and the text-lines composed of characters' center points.

Total-Text (Ch'ng and Chan 2017) is a word-level based English text dataset. It consists of 1255 training images and 300 testing images, which contain horizontal texts, multioriented texts, and curved texts.

CTW1500 (Yuliang et al. 2017) is a curved English text dataset that consists of 1000 training images and 500 testing images. All the text instances are annotated with 14 vertices.

ICDAR2015 (Karatzas et al. 2015) contains natural images that are captured by Google Glasses casually, and most of them are severely distorted or blurred. There are 1000 training images and 500 testing images, which are annotated with quadrilaterals.

MSRA-TD500 (Yao et al. 2012) is a multi-lingual long text dataset for Chinese and English. It includes 300 training images and 200 testing images with arbitrary orientations. Following previous works (Liao et al. 2020; Long et al. 2018), we include HUST-TR400 (Yao, Bai, and Liu 2014) as training data in the fine-tuning.

Implementation Details

The training procedure can be roughly divided into 2 steps: (1) We pre-train our model on SynthText for 300k iterations. (2) For each benchmark dataset, we use the pre-trained model to generate pseudo labels for characters, and finetune the model with pseudo labels and weak annotations for 300k. For each mini-batch, we sample the training images with a fixed ratio 1:1 for SynthText and the benchmark data.

The models are trained on two Tesla V100 GPUs with a batch size of 2. We optimize our model by SGD with a weight decay of 0.0001 and a momentum of 0.9. The initial learning rate is set to 0.0025, and it is decayed by a factor 0.1 at iteration 100k and 200k. For training, the shorter sides of training images are randomly resized to different scales (*i.e.* 600, 800, 1000, 1200). For inference, the shorter sides of the input images are usually resized to 1200. In both training and inference, the upper limit of the longer sides is 2333. Moreover, we set the thresholds in our experiments as follows: (1) T_{pseudo} for pseudo label generation is set to 0.9; (2) T_{infer} for inference is usually set to 0.5;

Comparisons with previous algorithms

To compare with previous fully supervised methods, we evaluate our scene text detection method on four standard benchmarks. As shown in Fig. 6, we provide some qualitative results of texts in different cases, including horizontal texts, multi-oriented texts, curved texts, vertical texts, long texts, and multi-lingual texts.

Curved Text Detection As shown in Tab. 1 and Tab. 2, we demonstrate the effectiveness of our method. On CTW1500 and Total-Text, our detector trained with our weak annotations outperforms the state-of-the-art fully supervised method by 1.6% and 0.8% on accuracy, respectively. The curved texts usually need higher annotation costs, but our weakly supervised method can achieve better performance

Method	Р	R	F
TextSnake (Long et al. 2018)	82.7	74.5	78.4
TextField (Xu et al. 2019)	81.2	79.9	80.6
PSE-Net (Wang et al. 2019a)	84.0	78.0	80.9
LOMO (Zhang et al. 2019)	88.6	75.7	81.6
ATRR (Wang et al. 2019c)	80.9	76.2	78.5
CRAFT (Baek et al. 2019)	87.6	79.9	83.6
PAN (Wang et al. 2019b)	89.3	81.0	85.0
DB (Liao et al. 2020)	87.1	82.5	84.7
ContourNet (Wang et al. 2020)	86.9	83.9	85.4
Zhang et al. (Zhang et al. 2020)	86.5	84.9	85.7
*Texts as Lines (Wu et al. 2020)	78.5	76.7	77.6
*Proposed Method	89.7	83.5	86.5

Table 1: Detection results on the Total-Text dataset. "P", "R" and "F" refer to precision, recall and f-measure. *using line-level weak annotations.

Method	Р	R	F
TLOC (Yuliang et al. 2017)	77.4	69.8	73.4
TextSnake (Long et al. 2018)	67.9	85.3	75.6
TextField (Xu et al. 2019)	83.0	79.8	81.4
PSE-Net (Wang et al. 2019a)	84.8	79.7	82.2
LOMO (Zhang et al. 2019)	89.2	69.6	78.4
ATRR (Wang et al. 2019c)	80.1	80.2	80.1
CRAFT (Baek et al. 2019)	86.0	81.1	83.5
PAN (Wang et al. 2019b)	86.4	81.2	83.7
DB (Liao et al. 2020)	86.9	80.2	83.4
ContourNet (Wang et al. 2020)	84.1	83.7	83.9
Zhang et al. (Zhang et al. 2020)	85.9	83.0	84.5
*Texts as Lines (Wu et al. 2020)	83.8	80.8	82.3
*Proposed Method	87.2	85.0	86.1

Table 2: Detection results on the CTW1500 dataset. *using line-level weak annotations.

with simpler annotations. Especially, compared with (Wu et al. 2020), our method improves a lot and bridges the performance gap between the weakly supervised methods and the fully supervised methods.

Multi-Lingual Text Detection To evaluate our scene text detection method in other languages, we conduct an experiment on the MSRA-TD500 dataset. Due to the lack of Chinese texts in SynthText, we use a public code to generate ten thousand synthetic images with Chinese texts. After pre-training on both SynthText and our synthetic data, we fine-tune our model on the MSRA-TD500 dataset. As shown in Tab. 3, our method achieves a very close performance to the state-of-the-art methods.

Multi-oriented Text Detection Most of the texts in IC-DAR2015 are small, and some of them are severely distorted or blurred, which limits the performance of our character detection branch. Especially, our character labels of real data are generated by a model pre-trained on synthetic data, so



Figure 6: The visualization of the network outputs and the final detection results in different cases, including horizontal texts, multi-oriented texts, curved texts, vertical texts, long texts, and multi-lingual texts. The images in the first row show the detected characters and text-lines, and those in the second row show the text detection results after post-processing.

Method	Р	R	F
EAST (Zhou et al. 2017)	87.3	67.4	76.1
TLOC (Liu et al. 2019)	84.5	77.1	80.6
Corner (Lyu et al. 2018)	87.6	76.2	81.5
TextSnake (Long et al. 2018)	83.2	73.9	78.3
TextField (Xu et al. 2019)	87.4	75.9	81.3
ATRR (Wang et al. 2019c)	85.2	82.1	83.6
CRAFT (Baek et al. 2019)	88.2	78.2	82.9
PAN (Wang et al. 2019b)	84.4	83.8	84.1
DB (Liao et al. 2020)	91.5	79.2	84.9
Zhang et al. (Zhang et al. 2020)	88.1	82.3	85.1
*Texts as Lines (Wu et al. 2020)	80.6	74.1	77.2
*Proposed Method	87.7	80.8	84.1

Table 3: Detection results on the MSRA-TD500 dataset. *using line-level weak annotations.

it is much more difficult to generate accurate pseudo labels with the weak annotations. However, as shown in Tab. 4, our method still achieves a close performance compared with fully supervised methods, and outperforms the previous line-based weakly supervised method a lot.

Annotation Deviation

Our proposed labeling method is annotating each text instance with a scribble line, and different annotators tend to annotate different point coordinates by their intuitions. Hence, we arrange different annotators to label the training data individually, and it is easy to find the differences among different sets of weak annotations as shown in Fig. 7. To show the robustness of our scene text detection method to these different annotations, we conduct experiments on Total-Text. As shown in Tab. 5, the models trained with dif-

Method	Р	R	F
DDR (He et al. 2017)	82.0	80.0	81.0
EAST (Zhou et al. 2017)	83.6	73.5	78.2
Corner (Lyu et al. 2018)	94.1	70.7	80.7
TextSnake (Long et al. 2018)	84.9	80.4	82.6
TextField (Xu et al. 2019)	84.3	83.9	84.1
PSE-Net (Wang et al. 2019a)	86.9	84.5	85.7
LOMO (Zhang et al. 2019)	91.3	83.5	87.2
ATRR (Wang et al. 2019c)	89.2	86.0	87.6
CRAFT (Baek et al. 2019)	89.8	84.3	86.9
PAN (Wang et al. 2019b)	84.0	81.9	82.9
DB (Liao et al. 2020)	91.8	83.2	87.3
ContourNet (Wang et al. 2020)	86.1	87.6	86.9
Zhang et al. (Zhang et al. 2020)	88.5	84.7	86.6
*Texts as Lines (Wu et al. 2020)	81.7	77.1	79.4
*Proposed Method	83.1	85.7	84.4

Table 4: Detection results on the ICDAR2015 dataset. *using line-level weak annotations.

ferent annotations consistently achieve the state-of-the-art performance on the Total-Text dataset.

Furthermore, we add random noise to the Annotation-3 to study the influence of annotation deviation on the detection performance. For each point coordinate (x, y), we randomly modify it into $(x \pm R_x * H, y \pm R_y * H)$, where R_x and R_y are randomly selected in $[-\frac{1}{2}$ Offset, $+\frac{1}{2}$ Offset] and H is the height of each text instance. Comparing Fig. 8 and Tab. 5, we find that the deviation from different annotators has less negative influence than the random noise of 10% offset, and the detection performance is still over 80% f-measure when the annotations are seriously disturbed by 40% offset.



Figure 7: The illustration of the annotations by different annotators (in different colors).

Annotation	Р	R	F
Annotation-1 Annotation-2		82.6 83.7	86.0 85.9
Annotation-3	89.7	83.5	86.5

Table 5: Detection results on the Total-Text dataset with different annotations by different annotators.

Discussion

Multi-Class Character Detection As shown in Tab. 6, we study the character classification by three different settings and find that "All+BF" achieves the best performance. Since the pseudo labels of character classes generated by the pretrained model are not as accurate as the real labels in synthetic data, we only use "Background" and "Foreground" classification for real data instead of "All" classes classification, which makes the model easier to optimize. Moreover, it is easy to change our method into an end-to-end method in the second manner. We have directly obtained the recognition results by sorting the characters from left to right of each text instance, but we can only achieve 67.0 f-measure on Total-Text, which is far from the state-of-the-art end-toend method. In the future work, it needs the recognition annotations and better post-processing to achieve better performance for the text spotting task.

Comparison with line-based text detection methods Compared with Texts as Lines (Wu et al. 2020), our method has improved in the following aspects:

(1) Their weak annotations contain two images of coarse masks for texts and background, while our annotations only consist of point coordinates for each scribble lines. As a re-

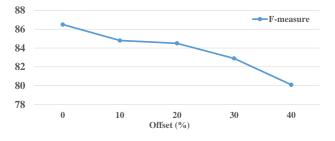


Figure 8: Detection results on the Total-Text dataset with different manual noise, achieved by applying random offsets to the annotated coordinates.

Dataset	MC	Р	R	F
Total-Text	BF	88.4	79.5	83.7
	All	89.3	81.5	85.2
	All+BF	89.7	83.5	86.5
CTW1500	BF	87.6	80.8	84.1
	All	86.9	83.8	85.3
	All+BF	87.2	85.0	86.1

Table 6: Detection results on the Total-Text dataset and the CTW1500 dataset with different multi-class classification (short for "MC") manners. "BF": The character classes include "Background" and "Foreground"; "All": The character classes for both synthetic and real data include "Background", 10 numbers, 26 letters, and "Unknown"; "All+BF": The character classes for synthetic data include "Background", 10 numbers, 26 lowercase letters, and "Unknown", and those for real data only include "Background" and "Foreground".

sult, our weakly labeling method can save on both the annotation costs and the storage space.

(2) Their text detection method ignores the character information and has a big performance gap with state-of-theart methods. Although our proposed annotations lose the edge information of text instances, our character detection branch and the boundary reconstruction module can compensate for the weakness with the geometric information of detected characters. Demonstrated by our experiments, our method improves a lot on accuracy, and even outperforms state-of-the-art methods on the Total-Text dataset and the CTW1500 dataset.

Limitation For the character detection branch, it is difficult to detect the distorted or small characters, which is the reason for the unremarkable performance on the ICDAR 2015 dataset. However, due to our proposed post-processing, there is no need to detect all the characters in a text instance, which reduces the negative influence of the disadvantages to some extent.

Conclusion

In this paper, we research into the difficulty that how to use a simpler labeling method for scene text detection without harming the detection performance. We propose to annotate each text instance with a scribble line in order to reduce the annotation costs, while it is a general labeling method for texts with various shapes. Moreover, we present a weakly supervised framework for scene text detection, which can be trained with our weak annotations of real data and no-cost annotations of synthetic data. By our experiments on several benchmarks, we demonstrate that it is possible to achieve state-of-the-art performance based on the weak annotations, even better. For research purposes, we will release the annotations of different benchmarks in our experiments, and we hope it will benefit the field of scene text detection to achieve better performance with simpler annotations.

References

Baek, Y.; Lee, B.; Han, D.; Yun, S.; and Lee, H. 2019. Character region awareness for text detection. In *CVPR*.

Ch'ng, C. K.; and Chan, C. S. 2017. Total-text: A comprehensive dataset for scene text detection and recognition. In 2017 14th IAPR International Conference on Document Analysis and Recognition.

Dai, J.; Qi, H.; Xiong, Y.; Li, Y.; Zhang, G.; Hu, H.; and Wei, Y. 2017. Deformable convolutional networks. In *ICCV*.

Gupta, A.; Vedaldi, A.; and Zisserman, A. 2016. Synthetic data for text localisation in natural images. In *CVPR*.

He, K.; Zhang, X.; Ren, S.; and Sun, J. 2016. Deep residual learning for image recognition. In *CVPR*.

He, W.; Zhang, X.-Y.; Yin, F.; and Liu, C.-L. 2017. Deep direct regression for multi-oriented scene text detection. In *ICCV*.

Karatzas, D.; Gomez-Bigorda, L.; Nicolaou, A.; Ghosh, S.; Bagdanov, A.; Iwamura, M.; Matas, J.; Neumann, L.; Chandrasekhar, V. R.; Lu, S.; et al. 2015. ICDAR 2015 competition on robust reading. In 2015 13th International Conference on Document Analysis and Recognition.

Karatzas, D.; Shafait, F.; Uchida, S.; Iwamura, M.; i Bigorda, L. G.; Mestre, S. R.; Mas, J.; Mota, D. F.; Almazan, J. A.; and De Las Heras, L. P. 2013. ICDAR 2013 robust reading competition. In 2013 12th International Conference on Document Analysis and Recognition.

Liao, M.; Shi, B.; and Bai, X. 2018. Textboxes++: A singleshot oriented scene text detector. *TIP* 27(8): 3676–3690.

Liao, M.; Wan, Z.; Yao, C.; Chen, K.; and Bai, X. 2020. Real-Time Scene Text Detection with Differentiable Binarization. In *AAAI*.

Lin, T.-Y.; Dollár, P.; Girshick, R.; He, K.; Hariharan, B.; and Belongie, S. 2017. Feature pyramid networks for object detection. In *CVPR*.

Liu, W.; Anguelov, D.; Erhan, D.; Szegedy, C.; Reed, S.; Fu, C.-Y.; and Berg, A. C. 2016. Ssd: Single shot multibox detector. In *ECCV*.

Liu, Y.; Jin, L.; Zhang, S.; Luo, C.; and Zhang, S. 2019. Curved scene text detection via transverse and longitudinal sequence connection. *PR* 90: 337–345.

Long, J.; Shelhamer, E.; and Darrell, T. 2015. Fully convolutional networks for semantic segmentation. In *CVPR*.

Long, S.; Ruan, J.; Zhang, W.; He, X.; Wu, W.; and Yao, C. 2018. Textsnake: A flexible representation for detecting text of arbitrary shapes. In *ECCV*.

Lyu, P.; Yao, C.; Wu, W.; Yan, S.; and Bai, X. 2018. Multioriented scene text detection via corner localization and region segmentation. In *CVPR*.

Ren, S.; He, K.; Girshick, R.; and Sun, J. 2015. Faster r-cnn: Towards real-time object detection with region proposal networks. In *Advances in neural information processing systems*. Shi, B.; Bai, X.; and Belongie, S. 2017. Detecting oriented text in natural images by linking segments. In *CVPR*.

Shrivastava, A.; Gupta, A.; and Girshick, R. 2016. Training region-based object detectors with online hard example mining. In *CVPR*.

Tian, S.; Lu, S.; and Li, C. 2017. Wetext: Scene text detection under weak supervision. In *ICCV*.

Wang, W.; Xie, E.; Li, X.; Hou, W.; Lu, T.; Yu, G.; and Shao, S. 2019a. Shape robust text detection with progressive scale expansion network. In *CVPR*.

Wang, W.; Xie, E.; Song, X.; Zang, Y.; Wang, W.; Lu, T.; Yu, G.; and Shen, C. 2019b. Efficient and accurate arbitraryshaped text detection with pixel aggregation network. In *ICCV*.

Wang, X.; Jiang, Y.; Luo, Z.; Liu, C.-L.; Choi, H.; and Kim, S. 2019c. Arbitrary shape scene text detection with adaptive text region representation. In *CVPR*.

Wang, Y.; Xie, H.; Zha, Z.-J.; Xing, M.; Fu, Z.; and Zhang, Y. 2020. ContourNet: Taking a Further Step toward Accurate Arbitrary-shaped Scene Text Detection. In *CVPR*.

Wu, W.; Xing, J.; Yang, C.; Wang, Y.; and Zhou, H. 2020. Texts as Lines: Text Detection with Weak Supervision. *Mathematical Problems in Engineering* 2020.

Xu, Y.; Wang, Y.; Zhou, W.; Wang, Y.; Yang, Z.; and Bai, X. 2019. Textfield: Learning a deep direction field for irregular scene text detection. *TIP* 28(11): 5566–5579.

Yao, C.; Bai, X.; and Liu, W. 2014. A unified framework for multioriented text detection and recognition. *TIP* 23(11): 4737–4749.

Yao, C.; Bai, X.; Liu, W.; Ma, Y.; and Tu, Z. 2012. Detecting texts of arbitrary orientations in natural images. In *CVPR*.

Yuliang, L.; Lianwen, J.; Shuaitao, Z.; and Sheng, Z. 2017. Detecting curve text in the wild: New dataset and new solution. *arXiv preprint arXiv:1712.02170*.

Zhang, C.; Liang, B.; Huang, Z.; En, M.; Han, J.; Ding, E.; and Ding, X. 2019. Look more than once: An accurate detector for text of arbitrary shapes. In *CVPR*.

Zhang, S.-X.; Zhu, X.; Hou, J.-B.; Liu, C.; Yang, C.; Wang, H.; and Yin, X.-C. 2020. Deep Relational Reasoning Graph Network for Arbitrary Shape Text Detection. In *CVPR*.

Zhou, X.; Yao, C.; Wen, H.; Wang, Y.; Zhou, S.; He, W.; and Liang, J. 2017. East: an efficient and accurate scene text detector. In *CVPR*.