arXiv:2012.03859v4 [quant-ph] 25 May 2022

Quantum operations with indefinite time direction

Giulio Chiribella^{1,2,3} and Zixuan Liu¹

¹QICI Quantum Information and Computation Initiative, Department of Computer Science,

The University of Hong Kong, Pokfulam Road, Hong Kong

²Department of Computer Science, University of Oxford, Wolfson Building, Parks Road, Oxford, UK

³Perimeter Institute for Theoretical Physics, 31 Caroline Street North, Waterloo, Ontario, Canada

The fundamental dynamics of quantum particles is neutral with respect to the arrow of time. And yet, our experiments are not: we observe quantum systems evolving from the past to the future, but not the other way round. A fundamental question is whether it is possible to conceive a broader set of operations that probe quantum processes in the backward direction, from the future to the past, or more generally, in a combination of the forward and backward directions. Here we introduce a mathematical framework for these operations, showing that some of them cannot be interpreted as random mixtures of operations that probe processes in a definite direction. As a concrete example, we construct an operation, called the quantum time flip, that probes an unknown dynamics in a quantum superposition of the forward and backward directions. This operation exhibits an information-theoretic advantage over all operations with definite direction. It can realised probabilistically using quantum teleportation, and can be reproduced experimentally with photonic systems. More generally, we introduce a set of multipartite operations that include indefinite time direction as well as indefinite causal order, providing a framework for potential extensions of quantum theory.

The experience of time flowing in a definite direction, from the past to the future, is deeply rooted in our thinking. At the microscopic level, however, the laws of Nature seems to be indifferent to the distinction between past and future. Both in classical and quantum mechanics, the fundamental equations of motion are reversible, and changing the sign of the time coordinate (possibly together with the sign of some other parameters) still vields a valid dynamics. For example, the CPT theorem in quantum field theory [1, 2] implies that an evolution backwards in time is indistinguishable from an evolution forward in time in which the charge and parity of all particles have been inverted. An asymmetry between past and future emerges in thermodynamics, where the second law postulates an increase of entropy in the forward time direction. But even the time-asymmetry of thermodynamics can be reduced to time-symmetric laws at the microscopic level [3], *e.q.* by postulating a low entropy initial state [4].

While the microscopic world is time-symmetric, the way in which we interact with it is not. As a matter of fact, we operate only in the forward time direction: in ordinary experiments, we initialise physicals system at a given moment, let them evolve forward in time, and perform measurements at a later moment. Still, this asymmetry in the structure of our experiments does not feature in the dynamical laws themselves. This fact suggests that, rather than being fundamental, time asymmetry may be specific to the way in which ordinary agents, such as ourselves, interact with other physical systems [5-8].

An intriguing possibility is that, at least in principle, some other type of agent could perform experiments in the opposite direction, by initialising the state of physical systems in the future, and by observing their evolution backward in time. This possibility is implicit in a variety of frameworks wherein pre-selected and postselected quantum states are treated on the same footing [9–19]. Building on these frameworks, one can even conceive agents with the ability to deterministically preselect certain systems and to deterministically post-select others, thus observing physical processes in an arbitrary combination of the forward and backward direction. Such agents may or may not exist in reality, but can serve as a useful fiction to shed light on the operational significance of the constraint of a fixed time direction, by contrasting the information-theoretic capabilities associated to alternative ways to operate in time.

Here we establish a mathematical framework for operations that use quantum devices in arbitrary combinations of the forward and backward direction. We first characterise the set of bidirectional quantum processes, that is, processes that could in principle be accessed in both directions. We then construct a set of operations that use bidirectional processes, and we show that some of these operations cannot be obtained as random mixtures of operations that probe the processes of interest in a definite direction. As a concrete example, we introduce an operation, called the quantum time flip, that uses processes in a coherent superposition of the forward and backward directions. The potential of the quantum time flip is illustrated by a game where a referee challenges a player to discover a hidden relation between two black boxes implementing two unknown unitary gates. As it turns out, a player with the ability to query the boxes in a coherent superposition of directions can identify the correct relation with no error, while every player who can only access the two boxes in a definite time direction will have an error probability of at least 11%, even if the player is able to combine the two boxes in an indefinite order [20-22].

Our work initiates the exploration of a new type of quantum operations that are not constrained to a sin-

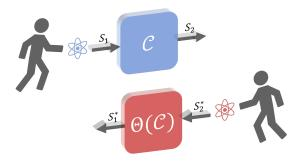


FIG. 1. **Bidirectional devices.** A bidirectional device is in principle compatible with two alternative modes of operation. In the forward mode (top), an agent prepares an input system at time t_1 and obtains an output system at time $t_2 \ge t_1$. In the backward mode (bottom), a hypothetical agent could prepare an input at time t_2 and obtain an output at time t_1 . These two modes of using the device correspond to two different input-output transformations C and $\Theta(C)$, respectively.

gle time direction, and provides a rigorous framework for analysing their information-theoretic power. It also allows for multipartite operations where both the time direction and the causal order are indefinite, and rises the open question whether these operations are physically accessible in new regimes, such as quantum gravity, or whether they are prevented by some yet-to-be-discovered mechanism.

I. RESULTS

Bidirectional devices and their characterisation. We start by identifying the largest set of quantum devices that are in principle compatible with two alternative modes of operation: either in the forward time direction, or in the backward time direction.

Consider a process that takes place between two times t_1 and $t_2 \ge t_1$, corresponding to two events, such as the entry of a system into a Stern-Gerlach apparatus, and its exit from the same apparatus. Ordinary agents can interact with the process in the forward time direction: they can deterministically pre-select state of an incoming system S_1 at time t_1 , and later they can measure an outgoing system S_2 at time t_2 . The overall input-output transformation from time t_1 to time t_2 is described by a quantum channel C, that is, a trace-preserving, completely positive (CPTP) map transforming density matrices of system S_1 into density matrices of system S_2 [23]. Now, imagine a hypothetical agent that operates in the opposite time direction, by deterministically postselecting the system at time t_2 and performing measurements at time t_1 , as illustrated in Figure 1. For such a backward-facing agent, the role of the input and output systems is exchanged, and the two systems at time t_1 and t_2 may even appear to be different from S_1 and S_2 , e.g. they may have opposite charge and opposite parity. In the following we denote the systems observed by

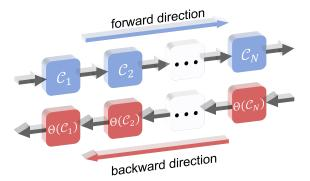


FIG. 2. The order-reversing condition. If a system experiences a sequence of processes C_1, \ldots, C_N in the forward-time representation (in blue), then the system should experience the opposite sequence $\Theta(C_N), \ldots, \Theta(C_1)$ in the backward-time representation (in red).

the backward-facing agent as S_1^* and S_2^* , and we only assume that they have the same dimensions of S_1 and S_2 , respectively. If the overall input-output transformation observed by the backward-facing agent is still described by a valid quantum channel (CPTP map), we call the process *bidirectional*.

To determine whether a given process is bidirectional, one has to specify a map Θ , converting the channel C observed by the forward-facing agent into the corresponding channel $\Theta(C)$ observed by the backward-facing agent. We call the map Θ an *input-output inversion*. The set of bidirectional processes is then defined as the set of all quantum channels C with the property that also $\Theta(C)$ is a quantum channel. In the following, the set of bidirectional channels will be denoted by $B(S_1 \to S_2)$.

We now characterise all the possible input-output inversions satisfying four natural requirements. Specifically, we require that the map Θ be

- 1. order-reversing: $\Theta(\mathcal{DC}) = \Theta(\mathcal{C}) \Theta(\mathcal{D})$ for every pair of channels $\mathcal{C} \in \mathsf{B}(S_1 \to S_2)$ and $\mathcal{D} \in \mathsf{B}(S_2 \to S_3)$,
- 2. *identity-preserving*: $\Theta(\mathcal{I}_S) = \mathcal{I}_{S^*}$, where $\mathcal{I}_S(S_*)$ is the identity channel on system $S(S^*)$.
- 3. distinctness-preserving: if $C \neq D$, then $\Theta(C) \neq \Theta(D)$,
- 4. compatible with random mixtures: $\Theta(p\mathcal{C} + (1-p)\mathcal{D}) = p\Theta(\mathcal{C}) + (1-p)\Theta(\mathcal{D})$ for every pair of channels \mathcal{C} and \mathcal{D} in $B(S_1 \to S_2)$, and for every probability $p \in [0, 1]$.

Requirement 1, illustrated in Figure 2, is the most fundamental: for every sequence of processes, the order in which a backward-facing agent sees the processes should be the opposite of the order in which a forward-facing agent sees them. Requirement 2 is also quite fundamental: if the forward-facing agent does not see any change in the system, then also the backward-facing agent should not see any change. Requirement 3 is a weak form of symmetry: processes that appear distinct to a forwardfacing agent should appear distinct also to a backwardfacing agent. A stronger requirement would have been to require that applying Θ twice should bring every process back to itself. This condition is stronger than our Requirement 3, because it implies not only that Θ must be invertible, but also that Θ is its own inverse. Finally, Requirement 4 is that if a process has probability p to be C and probability 1-p to be D for the forward-facing agent, then, for the backward-facing agent the process will have probability p to be $\Theta(C)$ and probability 1-pto be $\Theta(D)$.

Our notion of input-output inversion is closely related with the notion of time-reversal in quantum mechanics [24, 25] and in quantum thermodynamics [26]. It is worth stressing, however, that input-output inversion is more general than time-reversal, because it can include combinations of time-reversal with other symmetries, such as charge conjugation and parity inversion (see Appendix A for more discussion). Moreover, the input-output inversion can also describe situations that do not involve time-reversal, including, for example, the use of optical devices where the roles of the input and output modes can be exchanged, as discussed later in the paper.

In the following, we will focus on the scenario where the systems S_1 and S_2 have the same dimension. We will assume that all unitary dynamics are bidirectional, that is, that the set $B(S_1 \rightarrow S_2)$ contains all possible unitary channels. For unitary channels, Requirements 1-3 completely determine the action of the input-output inversion. Specifically, we show that the input-output inversion must either be unitarily equivalent to the adjoint $\theta(U) := U^{\dagger}$, or to the transpose $\theta(U) := U^T$ (Appendix A).

For general quantum channels, we show that the set of bidirectional processes coincides with the set of bistochastic channels [27, 28], that is, channels \mathcal{C} with a Kraus representation $\mathcal{C}(\rho) = \sum_i C_i \rho C_i^{\dagger}$ satisfying both conditions $\sum_i C_i^{\dagger} C_i = I_{S_1}$ and $\sum_i C_i C_i^{\dagger} = I_{S_2}$ (see Methods). Also in this case we find that, up to unitary equivalence, there exist only two possible choices of input-output inversion: the adjoint \mathcal{C}^{\dagger} , defined by $\mathcal{C}^{\dagger}(\rho) := \sum_i C_i^{\dagger} \rho C_i$, and the transpose \mathcal{C}^T , defined by $\mathcal{C}^T(\rho) = \sum_i C_i^T \rho \overline{C}_i$, with $\overline{C}_i := (C_i^T)^{\dagger}$.

For two-dimensional quantum systems the adjoint and transpose are unitarily equivalent, and therefore the input-output inversion is essentially unique. For higher dimensional systems, however, the adjoint and the transpose exhibit a fundamental difference: unlike the transpose, the adjoint does not generally produce quantum channels (CPTP maps) when applied locally to to the dynamics of bipartite quantum systems (see Methods). Technically, the difference is that the adjoint is not a completely positive map on quantum channels. In the terminology of Refs. [22, 29–31], the adjoint is not an admissible supermap on quantum channels.

Quantum operations with indefinite time direction. The standard operational framework of quantum theory describes sequences of operations performed in the forward time direction. We now define a more general type of operations, which use quantum devices in arbitrary combinations of the forward and backward direction. Our framework is based on the framework of quantum supermaps [22, 29–31], a mathematical framework describes candidate operations that could in principle be performed on a set of quantum devices. In general, a quantum supermap from an input set of quantum channels B to an output set of quantum channels B' is a map that preserves convex combinations, and can act locally on the dynamics of composite systems, transforming any extension of a channel in B into an extension of a channel in B' [22].

The possible operations on bidirectional devices correspond to quantum supermaps transforming bistochastic channels into ordinary channels (CPTP maps). Some of these supermaps use the devices in the forward direction: they are of the form $S_{\text{fwd}}(\mathcal{C}) = \mathcal{B}(\mathcal{C} \otimes \mathcal{I}_{\text{aux}})\mathcal{A}$, where \mathcal{C} is the bistochastic channel describing the device of interest, and \mathcal{A} and \mathcal{B} are two fixed channels, possibly involving an auxiliary system aux [29]. Other supermaps could be realised by using the device is the backward direction: they are of the form $S_{\text{bwd}}(\mathcal{C}) = \mathcal{B}'(\Theta(\mathcal{C}) \otimes \mathcal{I}_{\text{aux'}})\mathcal{A}'$, where \mathcal{A}' and \mathcal{B}' are two fixed channels and Θ is (unitarily equivalent to) the transpose.

A complete characterization of the possible supermaps acting on bistochastic channels is provided in Appendix B. As we will see in the following, the set of these supermaps contains operations that are neither of the forward type nor of the backward type, nor of any random mixture of these two types. We call these transformations quantum operations with indefinite time direction. These operations are the analogue for the time direction of the operations with indefinite causal order [20–22], also known as causally inseparable operations [21, 32, 33].

In Appendix C, we extend our construction from operations on a single bistochastic channel to more general multipartite operations, described by quantum supermaps S that transform a list of bistochastic channels (C_1, C_2, \ldots, C_N) into an ordinary channel $S(C_1, C_2, \ldots, C_N)$. This general type of supermaps can exhibit both indefinite time direction and indefinite causal order, and provide a broad framework for potential extensions of quantum theory.

The quantum time flip. We now introduce a concrete example of operation with indefinite time direction, called the quantum time flip. This operation is a analogue of the quantum SWITCH [20, 22], previously introduced in the study of indefinite causal order. The quantum time flip takes in input a bidirectional device, and produces as output a controlled channel [10, 34– 37], which acts as C if a control qubit is initialised in the state $|0\rangle$, and as $\Theta(C)$ if the control qubit is initialised in the state $|1\rangle$. For a fixed set of Kraus operators $\mathbf{C} = \{C_i\}$, we consider the controlled channel $\mathcal{F}_{\mathbf{C}}$ of the

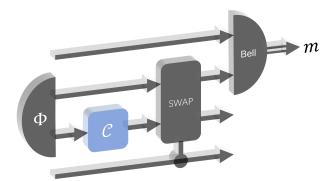


FIG. 3. **Probabilistic realisation of the quantum time flip.** An unknown channel C is applied locally on a maximally entangled state, which then undergoes a controlled swap operation and is used as a resource for quantum teleportation. The probabilistic realisation of the quantum time flip is heralded by a specific value of the outcome m of the Bell measurement in the teleportation protocol.

form
$$\mathcal{F}_{\mathbf{C}}(\rho) = \sum_{i} F_{i} \rho F_{i}^{\dagger}$$
, with
 $F_{i} := C_{i} \otimes |0\rangle \langle 0| + \theta(C_{i}) \otimes |1\rangle \langle 1|$, (1)

where the map $\theta : C_i \mapsto \theta(C_i)$ is either unitarily equivalent to the adjoint or to the transpose. In passing, we observe that the channel $\mathcal{F}_{\mathbf{C}}$ is itself bistochastic, and therefore it also admits an input-output inversion.

It is worth stressing that $(i) \mathcal{F}_{\mathbf{C}}$ is a valid quantum channel (CPTP map) if and only if the input channel \mathcal{C} is bistochastic, and (ii) the definition of $\mathcal{F}_{\mathbf{C}}$ is independent of the Kraus representation if and only if the map θ is unitarily equivalent to the transpose (Appendix D). When these two conditions are satisfied, we show that the map $\mathcal{F} : \mathcal{C} \to \mathcal{F}_{\mathbf{C}}$ satisfies all the requirements of a valid quantum supermap. We call this supermap the quantum time flip and we will write the controlled channel as $\mathcal{F}(\mathcal{C})$.

The quantum time flip is an example of an operation with indefinite time direction: it is impossible to decompose it as a random mixture $\mathcal{F} = p \mathcal{S}_{\text{fwd}} + (1-p) \mathcal{S}_{\text{bwd}}$ where p is a probability, and S_{fwd} (S_{bwd}) is a forward (backward) supermap. In Appendix E we show that, if such decomposition existed, then there would exist an ordinary quantum circuit that transforms a completely unknown unitary gate U into its transpose U^T , a task that is known to be impossible [38, 39]. We also show that the quantum time flip cannot be realised in a definite time direction even if one has access to two copies of the original channel \mathcal{C} . Remarkably, this stronger no-go result holds even if the two copies of the channel \mathcal{C} are combined in an indefinite order: as long as all copies of the channel are used in the same time direction, there is no way to reproduce the action of the quantum time flip.

Realisation of the quantum time flip through teleportation. We have seen that the quantum time flip cannot be perfectly realised by any quantum circuit with a definite time direction. This no-go result concerns perfect realisations, which reproduce the quantum time flip with unit probability and without error. On the other hand, the quantum time flip can be realised with nonunit probability in an ordinary quantum circuit, using quantum teleportation [40].

The setup is depicted in Figure 3. An unknown bisto chastic channel \mathcal{C} is applied on one side of a maximally entangled state, say the canonical Bell state $|\Phi\rangle =$ $\sum_{i=1}^{d} |i\rangle \otimes |i\rangle / \sqrt{d}$, and the output is used as a resource for quantum teleportation. The transpose is realized by swapping the two copies of the system: for example, when the channel \mathcal{C} is unitary, the application of the channel to the Bell state $|\Phi\rangle$ yields another maximally entangled state $|\Phi_U\rangle := (I \otimes U) |\Phi\rangle$, where U is a unitary matrix, and swapping the two entangled systems produces the state $|\Phi_{U^T}\rangle$, where the unitary U is replaced by its transpose U^T . Coherent control of the choice between the forward channel \mathcal{C} and the backward channel $\Theta(\mathcal{C})$ is realized by adding control to the swap. Finally, a Bell measurement is performed and the outcome corresponding to the projection on the state $|\Phi\rangle$ is post-selected. When this outcome occurs, the circuit reproduces the quantum time-flipped channel $\mathcal{F}(\mathcal{C})$, as shown in the following in the unitary case.

Let us denote by $|\phi\rangle_S$ the initial state of the target system and by $|\psi\rangle_C = \alpha |0\rangle_C + \beta |1\rangle_C$ the initial state of the control qubit. Then, the joint state of the target and control after the controlled swap is $\alpha |\phi\rangle_S \otimes |\Phi_U\rangle \otimes |0\rangle +$ $\beta |\phi\rangle_S \otimes |\Phi_{U^T}\rangle \otimes |1\rangle$. When the Bell measurement is performed, the target system and the control are collapsed to one of the states $\alpha UU_m |\phi\rangle_S \otimes |0\rangle_C + \beta U^T U_m |\phi\rangle_S \otimes |1\rangle_C$, where $m \in \{1, \ldots, d^2\}$ is the measurement outcome and $\{U_m\}_{m=1}^{d^2}$ are the unitaries associated to the Bell measurement. For the outcome corresponding to the state $|\Phi\rangle$, one obtains the overall state transformation $|\phi\rangle_S \otimes |\psi\rangle_C \mapsto \alpha U |\phi\rangle_S \otimes |0\rangle_C + \beta U^T |\phi\rangle_S \otimes |1\rangle_C$, corresponding to the time-flipped channel $\mathcal{F}(\mathcal{C})$. More generally, each outcome of the Bell measurement gives rise to a conditional transformation that uses the gate U in an indefinite time direction. This fact is not in contradiction with the definite time direction of the overall setup in Figure 3: averaging over all outcomes of the Bell measurement yields an overall operation that uses the gate U in a well-defined direction (the forward one).

In the teleportation setup, the quantum time flip is realised probabilistically. However, in principle the quantum time flip could also be implemented deterministically and without error by some agent who is not constrained to operate in a well-defined time direction. For example, Figure 3 shows that an agent with the ability to deterministically pre-select a Bell state, and to deterministically post-select the outcome of a Bell measurement would be able to deterministically achieve the quantum time flip. Note that not all circuits built from deterministic pre-selections and deterministic post-selections are compatible with quantum theory. In this respect, the framework of quantum operations with indefinite time direction provides a candidate criterion for determining which postselected circuits can be allowed and which ones should be forbidden.

An information-theoretic advantage of the quantum time flip. We now introduce a game where the quantum time flip offers an advantage over arbitrary setups with fixed time direction. The structure of the game is similar to that of another game, previously introduced by one of us to highlight the advantages of the quantum SWITCH [41]. However, the variant introduced here highlights fundamental difference: in this variant of the game, no perfect win can be achieved by the quantum SWITCH, or by any of the processes with indefinite causal order considered so far in the literature.

The game involves a referee, who challenges a player to discover a property of two black boxes. The referee promises that the two black boxes implement two unitary gates U and V satisfying either the condition $UV^T = U^T V$, or the condition $UV^T = -U^T V$. The goal of the player is to discover which of these two alternatives holds.

A player with access to the quantum time flip can win the game with certainty. The winning strategy is to apply the quantum time flip to both gates, exchanging the roles of $|0\rangle$ and $|1\rangle$ in the control for gate V. In this strategy, one time flip generates the gate $S_U = U \otimes |0\rangle \langle 0| + U^T \otimes$ $|1\rangle \langle 1|$, while the other generates the gate $S_V = V^T \otimes$ $|0\rangle \langle 0| + V \otimes |1\rangle \langle 1|$. The strategy is to prepare the target and control systems in the product state $|\psi\rangle \otimes |+\rangle$, where $|\psi\rangle$ is arbitrary, and $|\pm\rangle := (|0\rangle \pm |1\rangle)/\sqrt{2}$. Then, the target and control are sent first through the gate S_V and then through the gate S_U , obtaining the state

$$S_U S_V(|\psi\rangle \otimes |+\rangle) = \left[\frac{UV^T + U^T V}{2} |\psi\rangle\right] \otimes |+\rangle + \left[\frac{UV^T - U^T V}{2} |\psi\rangle\right] \otimes |-\rangle. \quad (2)$$

If U and V satisfy the condition $UV^T = U^T V$, then the second term in the sum vanishes, and the control qubit ends up in the state $|+\rangle$. Instead, if the gates satisfy the condition $UV^T = -U^T V$, then the first term vanishes, and the control qubit ends up in the state $|-\rangle$. Hence, the player can measure the control qubit in the basis $\{|+\rangle, |-\rangle\}$, and figure out exactly which condition is satisfied.

Overall, the transformation of the gate pair (U, V) into the controlled-gate $S_U S_V$ is an example of a bipartite supermap with indefinite time direction, of the type discussed in Appendix C. A player that implements this supermap can in principle win the game with certainty.

The situation is different for players who can only probe the two unknown gates in a definite time direction. In Appendix F we show that every such player will have a probability of at least 11% to lose the game. Remarkably, this limitation applies not only to strategies that use the two gates U and V in a fixed order, but also to all strategies where the relative order of U and V is indefinite.

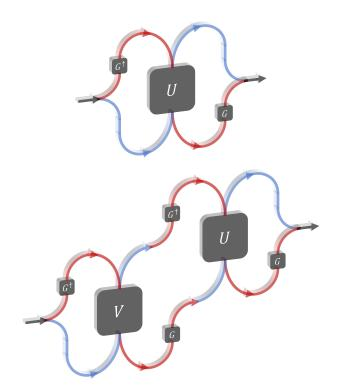


FIG. 4. Photonic realisation of the superposition of a process and its input-output inverse. Using a beamsplitter, a single photon is coherently routed along two paths, one (in blue) traversing an unknown waveplate from top to bottom, and the other (in red) traversing it from bottom to top. Along one path, the photon polarisation experiences a unitary gate U, while on the other path it experiences the transpose gate U^T , up to a change of basis G that is undone by placing suitable polarisation rotations before and after the waveplate. The two paths are finally recombined in order to allow for an interferometric measurement on the control qubit (top image). By concatenating two setups with the above structure, one can implement the winning strategy in Eq. (2) (bottom image).

Photonic realisation of the suporposition of a process and its input-output inverse. A coherent superposition of a unitary process and its input-output inverse can be realised with polarisation qubits, using the interferometric setup illustrated in Figure 4. In this setup, the control qubit is the path of a single photon. A beamsplitter puts the photon in a coherent superposition of two paths, which lead to an unknown polarisation rotator from two opposite spatial directions, respectively. Along one path, the passage through the polarisation rotator induces an unknown unitary gate U. Along the other path, the passage through the polarisation rotator induces the unitary gate GU^TG^{\dagger} , where G is a fixed unitary gate depending on the choice of basis used for representing polarisation states (in the standard representation of the Poincaré sphere, G is the Pauli matrix $Z = |0\rangle\langle 0| - |1\rangle\langle 1|$). By undoing the unitary gate G, one can then obtain a quantum process with coherent control

over the gates U and U^T , as described by Eq. (1).

Note that the above realisation is not in contradiction with our no-go result on the realisation of the quantum time flip in a quantum circuit with a fixed direction of time. The no-go result states that it is impossible to build the controlled unitary gate $U \otimes |0\rangle \langle 0| + U^T \otimes |1\rangle \langle 1|$ starting from an unknown and uncontrolled gate U as the initial resource. However, it does not rule out the existence of a device that directly implements the controlled gate $U \otimes |0\rangle \langle 0| + U^T \otimes |1\rangle \langle 1|$ in the first place. Such devices do exist in nature, as shown above, and the unitary U appearing in them can be either known or unknown. A similar situation arises in the implementation of other controlled gates, which cannot be constructed from their uncontrolled version [38, 42–44], but can be directly realised in various experimental setups [45, 46].

II. DISCUSSION

In this work we defined a framework for quantum operations with indefinite time direction. This class of operations is broader than the set of operations considered so far in the literature, and in the multipartite case it includes all known operations with definite and indefinite causal order. Quantum operations with both indefinite time direction and indefinite causal order provide a framework for describing the interactions of an agent with the fundamentally time-symmetric dynamics of quantum theory, and for composing local processes into more complex structures. This higher order framework is expected to contribute to the study of quantum gravity scenarios, as envisaged by Hardy [13]. These applications, however, are beyond the scope of the present paper, and remain as a direction for future research.

The characterization of the bidirectional quantum channels provided in this paper reveals an interesting connection with thermodynamics. We showed that the the set of bidirectional quantum processes coincides with the set of bistochastic channels. On the other hand, bisto chastic channels can also be characterised as the largest set of entropy non-decreasing processes: any entropy nondecreasing process must transform the maximally mixed state into itself, and therefore be bistochastic; vice-versa, every bistochastic channel is entropy non-decreasing [47]. Combining these two characterizations, we conclude that the processes admitting a time-reversal are exactly those that are compatible with the non-decrease of entropy both in the forward and in the backward time direction. This conclusion is remarkable, because no entropic consideration was included in the derivation of our results. A promising direction for future research is to further investigate the role of input-output inversion in the search of axiomatic principles for quantum thermodynamics [48, 49].

Finally, another interesting direction is to explore generalisations of quantum thermodynamics to the scenario where agents are not constrained to operate in a definite time direction. A first step in this direction has been recently taken by Rubino, Manzano, and Brukner [50], who explored thermal machines using a coherent superpositions of forward and backward processes. Their notion of backward process is different from ours, in that it is defined in terms of the joint unitary evolution of the system and an environment, rather than the dynamics of the system alone. Due to the dependence on the environment, the superposition of forward and backward processes considered in [50] cannot be interpreted as the result of an operation performed solely on the original channel. An interesting direction of future research is to explore the thermodynamic power of the operations introduced in our work, combining them with the insights of Ref. [50] and with similar insights arising from the research on indefinite causal order [51–53].

III. METHODS

Characterisation of the input-output inversions. The foundation of our framework is the characterisation of the bidirectional quantum devices. The logic of our argument is the following: first, we observe that the input-output inversion must be linear in its argument (Appendix G). Hence, the input-output inversion of unitary gates uniquely determines the time-reversal of every channel in the linear space generated by the unitary channels. The linear space generated by the unitary channels. The linear space of the unitary channels is characterised by the following theorem from [28], for which we provide a new, constructive proof in Appendix H.

Theorem 1 The linear span of the set of unitary channels coincides with the linear span of the set of bistochastic channels.

Theorem 1 implies that the input-output inversion of bistochastic channels is uniquely determined by the input-output inversion of unitary channels. In particular, it implies that, up to changes of basis, there are only two possible choices of input-output inversion of bistochastic channels: either the adjoint, or the transpose.

Interestingly, the adjoint and the transpose exhibit a fundamental difference when applied to the local dynamics of a subsystem. Suppose that a composite system $S \otimes E$ undergoes a joint evolution with the property that the reduced evolution of system S is bistochastic. Then, one may want to apply the input-output inversion only on the S-part of the evolution, while leaving the E-part unchanged. In Appendix I we show that, when the dimension of system S is larger than two, the local application of the input-output inversion generates valid quantum evolutions if and only if the input-output inversion is described by the transpose. In contrast, if the input-output inversion is described by the adjoint, then there is no consistent way to define its local action on the dynamics of a subsystem.

Characterisation of the bidirectional channels. We now show that the set of channels with an inputoutput inversion satisfying Requirements (1-4) coincides with the set of bistochastic channels. The key of the argument is the following result:

Theorem 2 If a channel C admits an input-output inversion satisfying Requirements 1,2, and 4, then its input-output inversion $\Theta(C)$ is a bistochastic channel.

The proof is provided in Appendix J. Theorem 2, combined with Requirement 3 (the input-output inversion maps distinct channels into distinct channels), implies that only bistochastic channels can admit an inputoutput inverse. Indeed, if a non-bistochastic channel had an input-output inversion, then the time reversal should coincide with the input-output inversion of a bistochastic channel, in contradiction with Requirement 3.

In Appendix K we show that, even if Requirement 3 is dropped, defining a non-trivial input-output inversion satisfying requirements 1,2, and 4 is impossible for every system of dimension d > 2. For d = 2, instead, an input-output inversion satisfying conditions (1-3) can be defined on all channels, but it maps all channels into bistochastic channels, in agreement with Theorem 2.

DATA AVAILABILITY

The authors declare that the data supporting the findings of this study are available within the paper and in the supplementary information files.

ACKNOWLEDGMENTS

We acknowledge discussions with L Maccone, Y Mo, BH Liu, H Kristjánsson, A Vanrietvelde, M Christodoulou, A Di Biagio, E Aurell, K Zyczkowski, MT Quintino, and X Zhao. This work was supported by the National Natural Science Foundation of China through grant 11675136, by the Hong Kong Research Grant Council through grant 17307719 and though the Senior Research Fellowship Scheme SRFS2021-7S02, by the Croucher Foundation, and by the John Templeton Foundation through grant 61466, The Quantum Information Structure of Spacetime (qiss.fr). Research at the Perimeter Institute is supported by the Government of Canada through the Department of Innovation, Science and Economic Development Canada and by the Province of Ontario through the Ministry of Research, Innovation and Science. The opinions expressed in this publication are those of the authors and do not necessarily reflect the views of the John Templeton Foundation.

AUTHOR CONTRIBUTIONS

Both authors contributed substantially to the research presented in this paper and to the preparation of the manuscript.

COMPETING INTERESTS

The authors declare no competing interests.

Appendix A: Input-output inversion of unitary dynamics and its relation with time-reversal

Here we characterise the action of the input-output inversion on the set of unitary evolutions. Using such characterisation, we will then discuss the relation between the notion of input-output inversion and the notion of timereversal in quantum mechanics [24, 25] and in quantum thermodynamics [26].

1. Input-output inversion of unitary dynamics

Here we characterise the action of the possible inputoutput inversions on the set of unitary evolutions. For this part of the paper, we will only use Requirements 1 (order reversal), 2 (identity preservation), and 3 (distinctness preservation).

First, note that Requirements 1 and 2 together imply that the map Θ transforms unitary channels into unitary channels:

Lemma 1 Every input-output inversion Θ , satisfying Requirements 1 and 2 in the main text must map unitary channels into unitary channels.

Proof. Recall that our standing assumption is that all unitary channels are bidirectional, that is, they are in the domain of the map Θ . Now, a channel C with input S_1 and output S_2 is unitary if and only if there exists another channel \mathcal{D} , with input S_2 and output S_1 , such that $\mathcal{D} \circ \mathcal{C} = \mathcal{I}_{S_1}$ and $\mathcal{C} \circ \mathcal{D} = \mathcal{I}_{S_2}$, where S_1 (S_2) is the input (output) of channel \mathcal{C} , and \mathcal{I}_X is the identity channel on system $X \in \{S_1, S_2\}$. If \mathcal{C} is a unitary channel, then, applying the map Θ on both sides of the two equalities, one obtains $\Theta(\mathcal{D} \circ \mathcal{C}) = \Theta(\mathcal{I}_{S_1})$ and $\Theta(\mathcal{C} \circ \mathcal{D}) = \Theta(\mathcal{I}_{S_2})$. Using Requirements 1 and 2, one then gets $\Theta(\mathcal{C}) \circ \Theta(\mathcal{D}) = \mathcal{I}_{S_1^*}$ and $\Theta(\mathcal{D}) \circ \Theta(\mathcal{C}) = \mathcal{I}_{S_2^*}$, which imply that $\Theta(\mathcal{C})$ is a unitary channel. (In passing, we observe that the above proof applies to any map Θ that is defined on a set of channels B with the property that, for every unitary channel \mathcal{C} in B, its inverse \mathcal{D} is also in B.)

Now, every unitary channel \mathcal{U} can be written in the form $\mathcal{U}(\rho) = U\rho U^{\dagger}$, for some unitary matrix U in the

special unitary group SU(d). Since the map Θ maps unitary channels into unitary channels, it induces a map θ from SU(d) to itself. For the map θ , Requirements 1-3 in the main text amount to the conditions

$$\theta(UV) = \theta(V)\theta(U) \quad \forall U, V \in \mathsf{SU}(d)$$
 (A1)

$$\theta(I) = I \tag{A2}$$

$$U \neq V \implies \theta(U) \neq \theta(V) \quad \forall U, V \in \mathsf{SU}(d)$$
. (A3)

We now show that the map θ must be unitarily equivalent to the adjoint or to the transpose.

Lemma 2 Let θ : $SU(d) \rightarrow SU(d)$ be a map satisfying the conditions in Eqs. (A1)-(A3). Then, one has either $\theta(U) = VU^{\dagger}V^{\dagger}$ or $\theta(U) = VU^{T}V^{\dagger}$, where $V \in SU(d)$ is a fixed unitary operator.

Proof. Let θ be a time-reversal on SU(d). Define the transformation $\alpha : SU(d) \to SU(d)$ as $\alpha(U) := \theta(U^{\dagger})$. By construction, α is a representation of the group SU(d), that is, it satisfies the condition $\alpha(U_1U_2) = \alpha(U_1)\alpha(U_2)$ for every pair of matrices U_1 and U_2 in SU(d).

The classification of the representations of $\mathsf{SU}(d)$ implies that, up to unitary equivalences, there exist only three representations in dimension d [54]: the trivial representation $\alpha(U) = I, \forall U$, the defining representation $\alpha(U) = U, \forall U$, and the conjugate representation $\alpha(U) = \overline{U}, \forall U$.

Now, the definition of α implies the relation $\theta(U) = \alpha(U^{\dagger})$. Hence, there are only three possibilities, up to unitary equivalence: (i) $\theta(U) = I, \forall U, (ii)$ $\theta(U) = U^{\dagger}, \forall U, \text{ and } (iii) \ \theta(U) = \overline{U}^{\dagger} \equiv U^{T}, \forall U$. The first possibility $\theta(U) = I, \forall U$ is ruled out by Eq. (A3).

2. Relation with time-reversal of unitary dynamics

The classic notion of time-reversal in quantum mechanics dates back to Wigner [24]. In this formulation, timereversal corresponds to a symmetry of the state space. By Wigner's theorem, state space symmetries are described either by operators that are either unitary or antiunitary (see e.g. [55]). For the time-reversal symmetry, the canonical choice is to take a anti-unitary operator, motivated by physical considerations such as the preservation of the canonical commutation relations under the transformation $X \mapsto X, P \mapsto -P$ [25], or the requirement that the energy be bounded from below both in the forward-time picture and in the backward-time picture [56, 57]. In the following, we will first provide some remarks that are valid both for unitary and anti-unitary operators, and then we will specialise them to the canonical choice, namely the anti-unitary case.

Let A be an operator (either unitary or anti-unitary) that maps generic pure states $|\psi\rangle$ into the corresponding time-reversed states $|\psi_{rev}\rangle = A|\psi\rangle$. The time-reversal of states then induces a time-reversal of unitary evolutions. The latter is determined by the condition that,

if a forward-time evolution U transforms the state $|\psi\rangle$ into the state $|\psi'\rangle$, then the corresponding backward-time evolution $U_{\rm rev}$ must transform the state $|\psi'_{\rm rev}\rangle$ into the state $|\psi_{\rm rev}\rangle$, for every possible initial state $|\psi\rangle$. This condition amounts to the equation $U_{\rm rev}AU|\psi\rangle = A|\psi\rangle$, $\forall|\psi\rangle$, or equivalently, to the equation

$$U_{\rm rev} = A U^{\dagger} A^{-1} \,, \tag{A4}$$

where A^{-1} is the inverse of A. This equation is known in quantum control and quantum thermodynamics, where it corresponds to the so-called microreversibility principle in the special case of autonomous (*i.e.* non-driven) systems with Hamiltonian invariant under time-reversal (cf. Eq. (40) of [26]).

Let us now focus on the canonical case where A is an anti-unitary operation. Eq. (A4) can be made explicit by recalling that every antiunitary operator A can be decomposed as VK, where V is a unitary operator, and $K : |\psi\rangle \mapsto |\overline{\psi}\rangle$ is the complex conjugation in a given basis [55]. Using the relations $V^{-1} = V^{\dagger}$ and $K^{-1} = K$, one then obtains $A^{-1} = K^{-1}V^{-1} = KV^{\dagger}$, and therefore

$$U_{\rm rev} = V \left(K U^{\dagger} K \right) V^{\dagger}$$
$$= V U^T V^{\dagger} , \qquad (A5)$$

where U^T denotes the transpose of U in the given basis.

Eq. (A5) shows that the transformation of unitary evolutions due to the canonical time-reversal is unitarily equivalent to the transpose. This transformation corresponds to one of the two possible forms of an inputoutput inversion allowed by our Lemma 2.

One can also consider non-canonical choices of timereversal, such as the one advocated by Albert [58] and Callender [59], who argued that, in certain systems, timereversal should leave quantum states unchanged. This choice corresponds to setting A equal to the identity operator, which, inserted into Eq. (A4), gives the timereversed dynamics $U_{\rm rev} = U^{\dagger}$. More generally, if one were to choose the operator A to be a generic unitary, one would get the time-reversed dynamics $U_{\rm rev} = AU^{\dagger}A^{\dagger}$. This choice corresponds to the second option in our Lemma 2.

3. Other order-reversing symmetries: CT, PT, and CPT.

Our characterisation of the input-output inversions is not specifically about time-reversal symmetry, but more generally about any symmetry that reverses the order of time evolutions, cf. Eqs. (A1)-(A3). As such, it also applies to other combination of the time-reversal symmetry with other order-reversing symmetries, such as the combinations of time-reversal (T), with parity inversion (P) and charge-conjugation (C). In other words, all the combinations CT, PT, and CPT are possible order-reversing symmetries. The two options allowed by Lemma 2 cover the possible cases that may arise in these scenarios. For example, Ref. [60] argued that the full CPT symmetry corresponds to a unitary transformation V at the state space level. In this case, the same argument used in the derivation of Eq. (A4) implies that the action of the CPT symmetry on the dynamics is given by the mapping $U \mapsto VU^{\dagger}V^{\dagger}$, in agreement with the second option in Lemma 2.

4. Relation with time-reversal in non-unitary case

So far we discussed the input-output inversion of unitary dynamics, and its relation with time-reversal and other order-reversing symmetries. In all these cases, the input-output inversion can be interpreted as an inversion of the system's trajectory in state space, corresponding to the intuitive idea of "playing a movie in reverse" [58, 61]: if a system transitions from $|\psi\rangle$ to $|\psi'\rangle$ in the forward time direction, then it transitions from $|\psi'\rangle$ to $|\psi\rangle$ (up to unitary transformations and/or complex conjugations) in the backward time direction.

The extension to non-unitary processes, discussed in the main text, comes with a key difference. For nonunitary processes, the reversal of state space trajectories is generally impossible, unless one includes the environment into the picture. Nevertheless, the notion of input-output inversion introduced in the main text is still valid, and can be defined without specifying the details of the interaction with the environment. We now discuss the relation of our notion of input-output inversion with the notions of time-reversal of non-unitary evolution considered in the literature, in particular in the works of Crooks [62], Oreshkov and Cerf [18], Aurell, Zakrzewski, and Życzkowski [63], and, more recently, in Ref. [64]).

In Crooks' formulation [62], time-reversals constructed from the adjoint using a non-linear procedure. Specifically, the time-reversal of a quantum channel $\mathcal C$ coincides with Petz' recovery map C_{Petz} [65, 66], defined as $C_{\text{Petz}}(\rho) := \rho_0^{1/2} C^{\dagger} (\rho_0^{-1/2} \rho \rho_0^{-1/2}) \rho_0^{1/2}$ where ρ_0 is any quantum state such that $C(\rho_0) = \rho_0$, and C^{\dagger} is the adjoint of channel \mathcal{C} (see the main text for the explicit definition). This procedure can be applied to arbitrary channels, but in general it is non-linear, due to the dependence on the state ρ_0 . The non-linearity implies that the time-reversal of a mixture of channels is generally not equal to the mixture of their time-reversals, in violation of Requirement 4 in the main text. More importantly, this time-reversal is generally not order-reversing, and Requirement 1 in the main text is generally violated: for two generic channels \mathcal{C} and \mathcal{D} , it is often not the case that $(\mathcal{C} \circ \mathcal{D})_{rev} = \mathcal{D}_{rev} \circ \mathcal{C}_{rev}$. Requirements 1 and 4 are restored if one restricts the time-reversal to bistochastic channels, and chooses ρ_0 to be the maximally mixed state. In this case, the Petz recovery map coincides with the definition the adjoint map \mathcal{C}^{\dagger} , and is in agreement with the classification provided in the main text.

An extension of the approach by Crooks was proposed

9

in Ref. [64], following up on a suggestion by Andreas Winter. There, one defines a fixed reference state for every system, and defines the time-reversal only on the subset of channels \mathcal{C} satisfying the condition $\mathcal{C}(\rho_{S_1}) = \rho_{S_2}$, where ρ_{S_1} and ρ_{S_2} are the fixed reference states of the systems S_1 and S_2 corresponding to the input and output of channel \mathcal{C} , respectively. On this subset of channels, the time-reversal is defined as the Petz recovery map $\mathcal{C}_{\text{Petz}}(\rho) := \rho_{S_1}^{1/2} \mathcal{C}^{\dagger} \left(\rho_{S_2}^{-1/2} \rho \, \rho_{S_2}^{-1/2} \right) \rho_{S_1}^{1/2}, \text{ or as the variant}$ of the Petz recovery map where the adjoint \mathcal{C}^{\dagger} is replaced by the transpose \mathcal{C}^T . This definition satisfies all the Requirements 1-4 in the main text. However, it does not assign a time-reversal to every unitary evolution, unless ρ_1 and ρ_2 are set to the maximally mixed state. Depending on the purpose, this may or may not be an issue. For example, it may be interesting to consider time reversals that are defined only on a subset of unitary evolutions, e.g. the evolutions that preserve the Hamiltonian of the system. More generally, extending the results of the present paper to the scenario where only a subgroup of the unitary group admits a time reversal is an interesting direction of future research.

Oreshkov and Cerf [18] considered symmetries in an extended framework for quantum theory where arbitrary postselection are allowed. Their main result is an extension of Wigner's theorem, where the allowed symmetries are described by invertible operators that are either linear or anti-linear. In their framework, the time-reversal is defined as an operation that transforms states into measurement operators, and vice-versa. This formulation does not explicitly specify how the time-reversal should be defined on quantum channels, but, since the timereversal operation on states is generally non-linear (due to the presence of postselection), it is natural to expect that any time-reversal of quantum channels based on it would also be non-linear, thereby violating our Requirement 4.

Finally, Aurell, Zakrzewski, and Zyczkowski [63] define the time-reversal of general quantum channels in terms of a special decomposition, whereby each channel is decomposed as $\mathcal{C} = \mathcal{V}_1 \mathcal{C}_{ess} \mathcal{V}_2^{\dagger}$, where \mathcal{V}_1 and \mathcal{V}_2 are unitary channels (generally depending on \mathcal{C}), and \mathcal{C}_{ess} is a (generally non-unitary) quantum channel, called the "essential map". The time-reversal is then defined as the channel $C_{rev} = V_2 C_{ess} V_1^{\dagger}$. This notion of time-reversal is an involution on the set of quantum channels, and for unitary channels it coincides with the adjoint. On the other hand, for general non-unitary channels it is not an order-reversing operation, nor a linear one: like Crook's time-reversal, this choice of time reversal generally violates Requirements 1 and 4 in the main text. Aurell, Zakrzewski, and Życzkowski also consider other possible notions of time-reversals, defined as involutions on the set of quantum channels. For this broader definition, it is possible to show that the time-reversal of unitary dynamics cannot be extended to a time-reversal of arbitrary quantum operations [64], and it is conjectured that an extension to the set of all quantum channels is also

impossible.

Appendix B: Characterisation of the operations on bidirectional quantum devices

1. Definition

A basic way to interact with a bidirectional quantum device is described by a particular type of quantum supermap [22] that transforms bistochastic channels into ordinary channels (CPTP maps).

Hereafter, we will denote by $L(\mathcal{H},\mathcal{K})$ the set of linear operators on a generic Hilbert space \mathcal{H} to another generic Hilbert space \mathcal{K} , and we will use the shorthand notation $L(\mathcal{H}) := L(\mathcal{H},\mathcal{H})$. Also, we will denote by $Map(S_i, S_o)$ the set of linear maps from $L(\mathcal{H}_{S_i})$ to $L(\mathcal{H}_{S_o})$, by $Chan(S_i, S_o)$ the set of all quantum channels with input system S_i and output system S_o , and by $BiChan(S_i, S_o)$ the subset of all bistochastic channels.

A quantum supermap on bistochastic channels is a linear map $S : \mathsf{Map}(A_i, A_o) \to \mathsf{Map}(B_i, B_o)$, where $A_i(A_o)$ is the input (output) of the bistochastic channel on which S acts, and $B_i(B_o)$ is the input (output) of the channel produced by S. The map S is required to transform channels into channels even when acting locally on part of a composite process. Explicitly, this means that the map $(S \otimes \mathcal{I}_{E_iE_o})(\mathcal{M})$ must be a valid quantum channel whenever $\mathcal{M} \in \mathsf{Map}(A_iE_i, A_oE_o)$ is a channel that extends a bistochastic no-signalling channel, that is, a channel \mathcal{M} is such that the reduced channel \mathcal{M}_{σ} , defined by

$$\mathcal{M}_{\sigma}(\rho) = \operatorname{Tr}_{E_{\alpha}}[\mathcal{M}(\rho \otimes \sigma)], \qquad (B1)$$

belongs to $NoSig(A_i, A_o)$ for every density matrix $\sigma \in L(E_i)$.

2. Choi representation

An equivalent way to represent quantum supermaps is to use the Choi representation [67]. A generic linear map $\mathcal{M}: L(\mathcal{H}_{S_i}) \to L(\mathcal{H}_{S_o})$ is in one-to-one correspondence with its Choi operator $\text{Choi}(\mathcal{M}) \in L(\mathcal{H}_{S_o} \otimes \mathcal{H}_{S_i})$, defined by

$$Choi(\mathcal{M}) := \sum_{m,n} \mathcal{M}(|m\rangle \langle n|) \otimes |m\rangle \langle n|$$
$$= (\mathcal{M} \otimes \mathcal{I}_{S_{i}})(|I_{S_{i}}\rangle\rangle \langle \langle I_{S_{i}}|), \qquad (B2)$$

where the second equality uses the double-ket notation [68, 69]

$$|A\rangle\rangle := \sum_{m,n} \langle m|A|n\rangle |m\rangle \otimes |n\rangle ,$$
 (B3)

for a generic operator $A \in L(\mathcal{H}_{S_i}, \mathcal{H}_{S_o})$.

Now, a supermap $S : \mathsf{Map}(A_i, A_o) \to \mathsf{Map}(B_i, B_o)$ is itself a linear map, and, as such, is in one-to-one correspondence with a linear operator $S \in L(\mathcal{H}_{B_o} \otimes \mathcal{H}_{B_i} \otimes$ $\mathcal{H}_{A_{\rm o}} \otimes \mathcal{H}_{A_{\rm i}}$). The correspondence is specified by the relation

$$\mathsf{Choi}(\mathcal{S}(\mathcal{N})) = \mathrm{Tr}_{A_{i}A_{o}}[(I_{B_{o}B_{i}} \otimes \mathsf{Choi}(\mathcal{N}))^{T} S].$$
(B4)

In this representation, the requirement that S be applicable locally on part of a larger process is equivalent to the requirement that the operator S be positive [22, 29]. The requirement that S transforms any bistochastic channel into a quantum channel is equivalent to the condition

$$\operatorname{Tr}_{B_{o}}\operatorname{Tr}_{A_{i}A_{o}}[(I_{B_{o}B_{i}}\otimes N)^{T}S] = I_{B_{i}} \quad \forall j , \qquad (B5)$$

where N is an arbitrary Choi operators of a bistochastic channel in $BiChan(A_i, A_o)$.

The normalisation conditions (B5) can be put in a more explicit form by decomposing the operator S into orthogonal operators, each of which is either proportional to the identity or traceless on some of the Hilbert spaces, in a similar way as it was done in [21] for the characterisation of the operations with definite time direction. Using this fact, in the following we provide a complete characterisation.

3. Characterisation of the supermaps from bistochastic channels to channels

Here we characterise the Choi operators of the supermaps transforming bistochastic channels into channels. First, note that the Choi operator N of any bistochastic channel $\mathcal{N} \in \mathsf{BiChan}(A_{\mathrm{i}}, A_{\mathrm{o}})$ with $A_{\mathrm{i}} \simeq A_{\mathrm{o}}$ satisfies the conditions

$$\operatorname{Tr}_{A_{\mathrm{i}}}[N] = I_{A_{\mathrm{o}}}$$
 and $\operatorname{Tr}_{A_{\mathrm{o}}}[N] = I_{A_{\mathrm{i}}}$. (B6)

As a consequence, the operator N can be decomposed as

$$N = \frac{I_{A_{i}} \otimes I_{A_{o}}}{d} + T, \qquad (B7)$$

where T is operator such that

$$\operatorname{Tr}_{A_{i}}[T] = 0 \quad \text{and} \quad \operatorname{Tr}_{A_{o}}[T] = 0.$$
 (B8)

and d is the dimension of systems A_i and A_o . Choosing T = 0, the condition (B5) becomes

$$\frac{\operatorname{Tr}_{A_{\mathrm{i}}A_{\mathrm{o}}B_{\mathrm{o}}}[S]}{d} = I_{B_{\mathrm{i}}}.$$
(B9)

Choosing an arbitrary T, instead, we obtain

$$\operatorname{Tr}_{A_{i}A_{o}B_{o}}[(T_{A_{i}A_{o}}\otimes I_{B_{i}B_{o}})S] = 0.$$
(B10)

The combination of conditions (B9) and (B10) is equivalent to the original condition (B5). We will now cast condition (B10) in a more explicit form. Condition (B10) is equivalent to the requirement that S be orthogonal (with respect to the Hilbert-Schmidt product) to all operators of the form $T_{A_iA_o} \otimes J_{B_i} \otimes I_{B_o}$, where J_{B_i} is an arbitrary operator on \mathcal{H}_{B_i} and $T_{A_iA_o}$ is an arbitrary operator satisfying Eq. (B8). In other words, S must be of the form

$$S = I_{A_{i}} \otimes I_{A_{o}} \otimes M_{B_{i}B_{o}} + I_{A_{i}} \otimes K_{A_{o}B_{i}B_{o}} + I_{A_{o}} \otimes L_{A_{i}B_{i}B_{o}} + W_{A_{i}A_{o}B_{i}B_{o}}, \qquad (B11)$$

where $M_{B_iB_o}$ is an arbitrary operator on $\mathcal{H}_{B_i} \otimes \mathcal{H}_{B_o}$, and the remaining operators on the right hand side satisfy the relations

$$\operatorname{Tr}_{A_{o}}[K_{A_{o}B_{i}B_{o}}] = 0$$

$$\operatorname{Tr}_{A_{i}}[L_{A_{i}B_{i}B_{o}}] = 0$$

$$\operatorname{Tr}_{A_{i}}[W_{A_{i}A_{o}B_{i}B_{o}}] = 0$$

$$\operatorname{Tr}_{A_{o}}[W_{A_{i}A_{o}B_{i}B_{o}}] = 0$$

$$\operatorname{Tr}_{B_{o}}[W_{A_{i}A_{o}B_{i}B_{o}}] = 0.$$
(B12)

The last step is to express the operators in the right hand side of Eq. (B11) in terms of the partial traces of S. Explicitly, we have

$$M_{B_{i}B_{o}} = \frac{\operatorname{Tr}_{A_{i}A_{o}}[S]}{d^{2}}$$

$$K_{A_{o}B_{i}B_{o}} = \frac{\operatorname{Tr}_{A_{i}}[S]}{d} - I_{A_{o}} \otimes M_{B_{i}B_{o}}$$

$$L_{A_{i}B_{i}B_{o}} = \frac{\operatorname{Tr}_{A_{o}}[S]}{d} - I_{A_{o}} \otimes M_{B_{i}B_{o}}$$
(B13)

while $W_{A_iA_oB_iB_o}$ is a generic operator satisfying the last three relations in Eq. (B12).

Inserting the above relations into Eq. (B11), we obtain

$$S = \frac{I_{A_{i}}}{d} \otimes \operatorname{Tr}_{A_{i}}[S] + \frac{I_{A_{o}}}{d} \otimes \operatorname{Tr}_{A_{o}}[S]$$
$$- \frac{I_{A_{i}}}{d} \otimes \frac{I_{A_{o}}}{d} \otimes \operatorname{Tr}_{A_{i}A_{o}}[S]$$
$$+ W_{A_{i}A_{o}B_{i}B_{o}}, \qquad (B14)$$

or equivalently,

$$S - \frac{I_{A_{i}}}{d} \otimes \operatorname{Tr}_{A_{i}}[S] - \frac{I_{A_{o}}}{d} \otimes \operatorname{Tr}_{A_{o}}[S] + \frac{I_{A_{i}}}{d} \otimes \frac{I_{A_{o}}}{d} \otimes \operatorname{Tr}_{A_{i}A_{o}}[S] = W_{A_{i}A_{o}}B_{i}B_{o}.$$
(B15)

In other words, the left hand side of the equation should be an operator that satisfies the last three conditions of Eq. (B12). The first two conditions are automatically guaranteed by the form of the right hand side of Eq. (B15), while the third condition reads

$$\operatorname{Tr}_{B_{\mathrm{o}}}[S] = \frac{I_{A_{\mathrm{i}}}}{d} \otimes \operatorname{Tr}_{A_{\mathrm{i}}B_{\mathrm{o}}}[S] + \frac{I_{A_{\mathrm{o}}}}{d} \otimes \operatorname{Tr}_{A_{\mathrm{o}}B_{\mathrm{o}}}[S] - \frac{I_{A_{\mathrm{i}}}}{d} \otimes \frac{I_{A_{\mathrm{o}}}}{d} \otimes \operatorname{Tr}_{A_{\mathrm{i}}A_{\mathrm{o}}B_{\mathrm{o}}}[S].$$
(B16)

Summarising, we have shown that the normalisation of the supermap S is expressed by the two conditions (B9) and (B16). As an example, it can be easily verified that the Choi operator of the quantum time flip, provided in Eq. (D7) satisfies conditions (B9) and (B16). In fact, the quantum time flip satisfies these conditions even when the roles of A_i and A_o are exchanged, showing that the quantum time flip is a supermap from bistochastic channels to bistochastic channels.

Appendix C: Multipartite quantum operations with no definite time direction

1. General definition

Here we provide the definition of the set of multipartite operations with indefinite time direction. The definition adopts the framework of [22], which defines general quantum supermaps from a subset of quantum channels to another. In our case, the input and output set are as follows:

• **Input set:** the set of *N*-partite no-signalling bistochastic channels, defined as the set of *N*-partite quantum channels of the form

$$\mathcal{N} = \sum_{j} c_{j} \mathcal{A}_{1,j} \otimes \mathcal{A}_{2,j} \otimes \cdots \otimes \mathcal{A}_{N,j}.$$
(C1)

where each c_j is a real coefficient, each $C_{i,j}$ is a bistochastic channel. We denote the set of channels of this form as $BiNoSig(A_{1i}, A_{1o} | A_{2i}, A_{2o} | \cdots | A_{Ni}, A_{No})$ where A_{ni} (A_{no}) is the input (output) of channel $\mathcal{A}_{n,j}$, for every possible j.

• Output set: the set Chan(B_i, B_o), consisting of ordinary channels from system B_i to system B_o.

A quantum supermap on no-signalling bistochastic channels is then defined as a linear map S: $Map(A_{1i}A_{2i}\cdots A_{Ni}, A_{1o}A_{2o}\cdots A_{No}) \rightarrow Map(B_i, B_o)$, where B_i (B_o) is the input (output) of the channel produced by S. The map S is required to transform channels into channels even when acting locally on part of a composite process. Explicitly, this means that the map $(S \otimes \mathcal{I}_{E_iE_o})(\mathcal{M})$ must be a valid quantum channel whenever $\mathcal{M} \in Map(A_{1i}A_{2i}\cdots A_{Ni}E_i, A_{1o}A_{2o}\cdots A_{No}E_o)$ is a channel that extends a bistochastic no-signalling channel, that is, \mathcal{M} is such that the reduced channel \mathcal{M}_{σ} , defined by

$$\mathcal{M}_{\sigma}(\rho) = \operatorname{Tr}_{E_{\alpha}}[\mathcal{M}(\rho \otimes \sigma)], \qquad (C2)$$

belongs to $\mathsf{BiNoSig}(A_{1i}, A_{1o} | A_{2i}, A_{2o} | \cdots | A_{Ni}, A_{No})$ for every density matrix $\sigma \in L(E_i)$.

Quantum supermaps on bistochastic no-signalling channels describe the most general way in which N bidirectional quantum processes can be combined together.

In general, this combination can be incompatible with a definite direction of time, and, at the same time, incompatible with a definite ordering of the N channels.

Here we provide three examples for N = 2. To specify a supermap S, we specify its action on the set of product channels $\mathcal{A}_1 \otimes \mathcal{A}_2$, which—by definition—are a spanning set of the set of bipartite bistochastic no-signalling channels. The first supermap, S_1 , is defined as

$$\mathcal{S}_{1}(\mathcal{A}_{1} \otimes \mathcal{A}_{2})(\rho) := \sum_{m,n} S_{1mn} \rho S_{1mn}^{\dagger}$$
$$S_{1mn} := A_{1m} A_{2n}^{T} \otimes |0\rangle \langle 0| + A_{1m}^{T} A_{2n} \otimes |1\rangle \langle 1|,$$
(C3)

where $\{A_{1m}\}$ and $\{A_{2,n}\}$ are Kraus operators of channels \mathcal{A}_1 and \mathcal{A}_2 , respectively. This supermap can be generated by applying two independent quantum time flips to channels \mathcal{A}_1 and \mathcal{A}_2 , respectively, and by exchanging the roles of the control states $|0\rangle$ and $|1\rangle$ in the second time flip. This supermap describes the winning strategy for the game defined in the main text. The supermap is incompatible with a definite time direction, but is compatible with a definite causal order between the two black boxes corresponding to channels \mathcal{A}_1 and \mathcal{A}_2 (channel \mathcal{A}_1 , or its transpose \mathcal{A}_1^T always acts after channel \mathcal{A}_2 or its transpose \mathcal{A}_2^T).

The second supermap, S_2 , is the quantum SWITCH [20, 22], defined as

$$\mathcal{S}_{2}(\mathcal{A}_{1} \otimes \mathcal{A}_{2})(\rho) := \sum_{m,n} S_{2mn} \rho S_{2mn}^{\dagger}$$
$$S_{2mn} := A_{1m} A_{2n} \otimes |0\rangle \langle 0| + A_{2n} A_{1m} \otimes |1\rangle \langle 1| .$$
(C4)

Note that the quantum SWITCH here is defined only on the set of bistochastic no-signalling channels. Interestingly, however, this definition determines the action of the quantum SWITCH on arbitrary channels (and on arbitrary linear maps as well): the reason is that the set of bistochastic no-signalling channels includes the set of all products of unitary channels, and it is known that the quantum SWITCH is uniquely determined by its action on such channels [70]. Finally, note that the order of the channels \mathcal{A}_1 and \mathcal{A}_2 in the quantum SWITCH is indefinite, but each channel is used in the forward time direction.

A third supermap, S_3 , is a combination of the quantum time flip and the quantum SWITCH, and is defined as follows:

$$\mathcal{S}_{3}(\mathcal{A}_{1} \otimes \mathcal{A}_{2})(\rho) := \sum_{m,n} S_{3mn} \rho S_{3mn}^{\dagger}$$
$$S_{3mn} := A_{1m} A_{2n} \otimes |0\rangle \langle 0| + A_{2n}^{T} A_{1m}^{T} \otimes |1\rangle \langle 1| \,. \tag{C5}$$

This supermap describes a coherent superposition of the process $\mathcal{A}_1 \circ \mathcal{A}_2$ and its time reversal $\Theta(\mathcal{A}_1 \circ \mathcal{A}_2) = \mathcal{A}_2^T \circ \mathcal{A}_1^T$. Such supermap is incompatible with both a definite time direction and with a definite causal order.

2. Choi representation

An equivalent way to represent quantum supermaps on bistochastic no-signalling channels is to use the Choi representation, thus obtaining a generalisation of the notion of process matrix [21], originally defined for supermaps that combine processes in an indefinite order, while using each process in a definite time direction.

Since S is a linear map, it is in one-toone correspondence with a linear operator $S \in L(B_{o}B_{i}A_{1o}A_{1i}A_{2o}A_{2i} \cdots A_{No}A_{Ni})$. The correspondence is specified by the relation

$$\operatorname{Choi}(\mathcal{S}(\mathcal{N})) = \operatorname{Tr}_{A_{1i}A_{1o}A_{2i}A_{2o}} \cdots A_{Ni}A_{No}[(I_{B_{i}B_{o}} \otimes \operatorname{Choi}(\mathcal{N}))^{T}S].$$
(C6)

In this representation, the requirement that S be applicable locally on part of a larger process is equivalent to the requirement that the operator S be positive [22, 29]. The requirement that S transforms any bistochastic nosignalling channel into a quantum channel is equivalent to the condition

$$\operatorname{Tr}_{B_{o}}\operatorname{Tr}_{A_{1i}A_{1o}A_{2i}A_{2o}\cdots A_{Ni}A_{No}}[(I_{B_{o}B_{i}}\otimes N)^{T}S] = I_{B_{i}} \quad \forall j$$
(C7)

where N is the Choi operator of an arbitrary bistochastic no-signalling channel in $BiNoSig(A_{1i}, A_{1o} | A_{2i}, A_{2o} | \cdots | A_{Ni}, A_{No}).$

Appendix D: The quantum time flip supermap

Here we show that that the quantum time flip is a welldefined transformation of bistochastic channels, that is, it is a valid quantum supermap [22, 29, 30].

First, we observe that the quantum time flip transformation is well defined:

Proposition 1 The transformation $\mathcal{F} : \mathcal{C} \mapsto \mathcal{F}_{\mathbf{C}}$ defined in the main text is independent of the choice of Kraus operators $\mathbf{C} = \{C_i\}$ used for channel \mathcal{C} .

The proof uses the Choi isomorphism [67] and the double-ket notation in Eq. (B3). Using this notation, the Choi operator of a quantum channel C can be written as

$$\mathsf{Choi}(\mathcal{C}) = \sum_{i} |C_i\rangle \langle \langle C_i| \,. \tag{D1}$$

Proof of Proposition 1. The definition in the main text implies that the map $\mathcal{F}_{\mathbf{C}}$ has Choi operator

$$\mathsf{Choi}(\mathcal{F}_{\mathbf{C}}) = \sum_{i} |F_{i}\rangle\rangle\langle\langle\!\langle F_{i}|, \qquad (\mathrm{D}2)\rangle$$

with $F_i = C_i \otimes |0\rangle \langle 0| + \theta(C_i) \otimes |1\rangle \langle 1|$. Explicitly, one has $|F_i\rangle = |C_i\rangle \otimes |0\rangle \otimes |0\rangle + |\theta(C_i)\rangle \otimes |1\rangle \otimes |1\rangle$. (D3) When $\theta(C_i) = C_i^T$, we have

$$|F_i\rangle\!\rangle = |C_i\rangle\!\rangle \otimes |0\rangle \otimes |0\rangle + |C_i^T\rangle\!\rangle \otimes |1\rangle \otimes |1\rangle = V|C_i\rangle\!\rangle ,$$
 (D4)

with

$$V = I^{\otimes 2} \otimes |0\rangle \otimes |0\rangle + \mathsf{SWAP} \otimes |1\rangle \otimes |1\rangle . \tag{D5}$$

Combining Eqs. (D1), (D2), and (D4), we then obtain

$$\mathsf{Choi}(\mathcal{F}_{\mathcal{C}}) = V\mathsf{Choi}(\mathcal{C})V^{\dagger} \,. \tag{D6}$$

This equation implies that (the Choi operator of) $\mathcal{F}_{\mathbf{C}}$ depends only on (the Choi operator of) \mathcal{C} , and not on the specific choice of Kraus operators for \mathcal{C} used to define the Kraus operators $\mathcal{F}_{\mathbf{C}}$.

Next we observe that the map \mathcal{F} is completely positive, in the sense that the induced map $\widehat{\mathcal{F}}$: $\mathsf{Choi}(\mathcal{C}) \mapsto \mathsf{Choi}(\mathcal{F}_{\mathcal{C}})$ is completely positive. Complete positivity is immediate from Eq. (D6). Operationally, complete positivity means that the supermap \mathcal{F} can be applied locally to one part of a larger quantum evolution [22, 29, 30].

Since the induced map $\widehat{\mathcal{F}}$ is completely positive, it also has a positive Choi operator. Specifically, the operator is

$$\mathsf{Choi}(\widehat{\mathcal{F}}) = |V\rangle\rangle\langle\langle V|\,,\tag{D7}$$

with

$$\begin{split} |V\rangle\rangle &= |I^{\otimes 2}\rangle\rangle \otimes |0\rangle \otimes |0\rangle + |\mathsf{SWAP}\rangle\rangle \otimes |1\rangle \otimes |1\rangle \\ &= |I\rangle\rangle_{A_{i}B_{it}} \otimes |I\rangle\rangle_{A_{o}B_{ot}} \otimes |0\rangle \otimes |0\rangle \\ &+ |I\rangle\rangle_{A_{i}B_{ot}} \otimes |I\rangle\rangle_{A_{o}B_{it}} \otimes |1\rangle \otimes |1\rangle , \end{split}$$
(D8)

where A_i (A_o) is the input (output) system of the process C on which the quantum time flip acts, and B_{it} (B_{ot}) is the input (output) target system of the process $\mathcal{F}(C)$ produced by the quantum time flip.

Finally, note that the quantum time flip maps bistochastic channels into bistochastic channels as one can check immediately from the Kraus representation $F_i = C_i \otimes |0\rangle \langle 0| + \theta(C_i) \otimes |1\rangle \langle 1|$.

Summarising, the quantum time flip \mathcal{F} is a well-defined, completely positive supermap transforming bistochastic channels into bistochastic channels.

Appendix E: The quantum time flip is incompatible with a definite time direction

1. Basic proof

Here we show that the quantum time flip cannot be decomposed as $\mathcal{F} = p \, \mathcal{S}_{\text{fwd}} + (1-p) \, \mathcal{S}_{\text{bwd}}$, where $p \in [0,1]$ is a probability and \mathcal{S}_{fwd} (\mathcal{S}_{bwd}) is a supermap corresponding to a quantum circuit that uses the input channel in the forward (backward) direction. The proof proceeds by contradiction. Let us consider the application of the quantum time flip to a unitary channel \mathcal{U} . Since the output channel $\mathcal{F}(\mathcal{U})$ is unitary, and since unitary channels are extreme points of the convex sets of quantum channels, the condition $\mathcal{F}(\mathcal{U}) = p \mathcal{S}_{\text{fwd}}(\mathcal{U}) + (1-p) \mathcal{S}_{\text{bwd}}(\mathcal{U})$ implies $\mathcal{F}(\mathcal{U}) = \mathcal{S}_{\text{fwd}}(\mathcal{U}) = \mathcal{S}_{\text{fwd}}(\mathcal{U})$. Now, the condition $\mathcal{F}(\mathcal{U}) = \mathcal{S}_{\text{fwd}}(\mathcal{U})$ implies the equality

$$\mathcal{U}^{T}(\rho) = \mathcal{F}(\mathcal{U})(\rho \otimes |1\rangle \langle 1|)$$

= $\mathcal{S}_{\text{fwd}}(\mathcal{U})(\rho \otimes |1\rangle \langle 1|)$
= $\mathcal{A} \circ (\mathcal{U} \otimes \mathcal{I}_{\text{aux}}) \circ \mathcal{B}(\rho \otimes |1\rangle \langle 1|)$
= $\mathcal{A} \circ (\mathcal{U} \otimes \mathcal{I}_{\text{aux}}) \circ \mathcal{B}_{1}(\rho)$, (E1)

where aux is an auxiliary quantum system, \mathcal{A} and \mathcal{B} are suitable quantum channels, and \mathcal{B}_1 is the quantum channel defined by $\mathcal{B}_1(\rho) := \mathcal{B}(\rho \otimes |1\rangle \langle 1|).$

Equation (E1) should hold for all unitary channels \mathcal{U} . But this is a contradiction, because it is known that no quantum circuit can implement the transformation $\mathcal{U} \mapsto \mathcal{U}^T$ [38, 39].

2. Strenghtened proof with two copies of the input channel

We show that the time-flipped channel $\mathcal{F}(\mathcal{U})$ cannot be generated by an quantum process that uses two copies of a generic unitary channel \mathcal{U} in a definite time direction. This impossibility result holds even for processes that combine the two copies of the channel \mathcal{U} in an indefinite causal order. Our result highlights a difference between the quantum time flip and the quantum SWITCH, as the quantum SWITCH of two unitary gates can be reproduced by ordinary circuits if two copies of each unitary gate are provided [20, 22].

Let us consider operations that transform a pair of input channels into a single output channel. These operations were defined in [22], which we briefly summarise in the following.

An operation on a pair of channels can be described by a quantum supermap $\mathcal{S} : (\mathcal{A}, \mathcal{B}) \mapsto \mathcal{S}(\mathcal{A}, \mathcal{B})$ that is linear in both arguments. Let us denote by A_i (A_o) the input (output) system of channel \mathcal{A} , and by B_i (B_o) the input (output) system of channel \mathcal{B} , and by C_i (C_o) the input (output) system of channel $\mathcal{S}(\mathcal{A}, \mathcal{B})$.

The normalisation condition for the supermap S is that the map $S(\mathcal{A}, \mathcal{B})$ should be a quantum channel for every $\mathcal{A} \in \operatorname{Chan}(A_i, A_o)$ and $\mathcal{B} \in \operatorname{Chan}(B_i, B_o)$. Linearity implies that the supermap S can be extended to a supermap \widetilde{S} that is well-defined on every bipartite channel of the form $\mathcal{N} = \sum_j c_j \mathcal{A}_j \otimes \mathcal{B}_j$, where each c_j is a real coefficients, and each \mathcal{A}_j (\mathcal{B}_j) is a channel in $\operatorname{Chan}(A_i, A_o)$ $(\operatorname{Chan}(B_i, B_o))$. The set of such channels \mathcal{N} coincides with the set of no-signalling channels with respect to the bipartition $\mathcal{A}_i \mathcal{A}_o$ vs $\mathcal{B}_i \mathcal{B}_o$. This set will be denoted by $\operatorname{NoSig}(\mathcal{A}_i, \mathcal{A}_o | \mathcal{B}_i, \mathcal{B}_o)$. The relation between the bilinear supermap S and its extension \widetilde{S} is given by the equality $\widetilde{\mathcal{S}}(\mathcal{A} \otimes \mathcal{B}) := \mathcal{S}(\mathcal{A}, \mathcal{B})$, valid for every pair of channels \mathcal{A} and \mathcal{B} . In the following, we will focus on the map $\widehat{\mathcal{S}}$.

A general supermap with indefinite causal order is a linear map $\widetilde{\mathcal{S}}$: $\mathsf{Map}(A_iB_i, A_oB_o) \mapsto \mathsf{Map}(C_i, C_o)$ transforming no-signalling channels in $\mathsf{NoSig}(A_i, A_o|B_i, B_o)$ into ordinary channels in $\mathsf{Chan}(C_i, C_o)$. Besides normalisation, the map $\widehat{\mathcal{S}}$ is required to be well-defined when acting locally on part of a larger process, that is, to satisfy the condition $(\widetilde{\mathcal{S}} \otimes \mathcal{I}_{D_iD_o})(\mathcal{M}) \in \mathsf{Chan}(C_iD_i, C_oD_o)$ for every channel $\mathcal{M} \in \mathsf{Chan}(A_iB_iD_i, A_oB_oD_o)$ that extends a no-signalling channel, that is, any channel \mathcal{M} such that the channel $\mathcal{M}_{\sigma} : \rho \mapsto \mathcal{M}_{\sigma}(\rho) := \mathrm{Tr}_{D_o}[\mathcal{M}(\rho \otimes \sigma)]$ is nosignalling for every state σ of system D_i [22].

The set of all supermaps $\tilde{\mathcal{S}}$ from no-signalling channels in $\operatorname{NoSig}(A_i, A_o | B_i, B_o)$ into ordinary channels in $\operatorname{Chan}(C_i, C_o)$ can be used to describe all the ways in which two generic quantum channels \mathcal{A} and \mathcal{B} can be combined, either in a definite or in an indefinite order. In the special case where the channels \mathcal{A} and \mathcal{B} are bistochastic, the above supermaps correspond to operations that use both channels in the forward time direction. To emphasise this fact, we use the notation

$$\mathcal{S}_{\mathrm{fwd}}(\mathcal{A},\mathcal{B}) := \mathcal{S}(\mathcal{A},\mathcal{B}),$$
 (E2)

where \mathcal{A} and \mathcal{B} are arbitrary bistochastic channels. Operations that use channels \mathcal{A} and \mathcal{B} in the backward time direction can be defined similarly as

$$\mathcal{S}_{bwd}(\mathcal{A}, \mathcal{B}) := \mathcal{S}(\Theta(\mathcal{A}), \Theta(\mathcal{B})),$$
 (E3)

where Θ is the input-output inversion, defined in terms of the transpose.

We now show that the quantum time flip cannot be reproduced by a forward supermap S_{fwd} , nor by a backward supermap S_{bwd} , nor by a random mixture of these two types of maps.

Theorem 3 It is impossible to find supermaps S_{fwd} and S_{bwd} , and a probability $p \in [0,1]$ such that $\mathcal{F}(\mathcal{U}) = p S_{\text{fwd}}(\mathcal{U},\mathcal{U}) + (1-p) S_{\text{bwd}}(\mathcal{U},\mathcal{U})$ for every unitary channel \mathcal{U} .

The proof consists of three steps. First, note that, since $\mathcal{F}(\mathcal{U})$ is a unitary channel and unitary channels are extreme points of the convex set of quantum channels, the condition $\mathcal{F}(\mathcal{U}) = p \mathcal{S}_{\text{fwd}}(\mathcal{U},\mathcal{U}) + (1-p) \mathcal{S}_{\text{bwd}}(\mathcal{U},\mathcal{U})$ implies $\mathcal{F}(\mathcal{U}) = \mathcal{S}_{\text{fwd}}(\mathcal{U},\mathcal{U}) = \mathcal{S}_{\text{bwd}}(\mathcal{U},\mathcal{U})$ for every unitary channel \mathcal{U} . Hence, to prove the theorem it is enough to prove that the quantum time flip cannot be reproduced by a forward supermap.

Second, note that the condition $\mathcal{F}(\mathcal{U}) = \mathcal{S}_{\text{fwd}}(\mathcal{U}, \mathcal{U})$ implies that there exists a forward supermap implementing the transformation $\mathcal{U} \otimes \mathcal{U} \mapsto \mathcal{U}^T$ where \mathcal{U} is an arbitrary unitary gate.

Third, we prove the following lemma:

Lemma 3 No forward supermap can implement the transformation $\mathcal{U} \otimes \mathcal{U} \mapsto \mathcal{U}^T$ where \mathcal{U} is an arbitrary unitary gate.

Proof. The similarity between the output channel $S_{\text{fwd}}(\mathcal{U},\mathcal{U})$ and the target gate \mathcal{U}^T can be measured by the average fidelity between their Choi operators, given by

$$D_U = (\mathcal{S}(\mathcal{U}, \mathcal{U}) \otimes \mathcal{I})(|I\rangle\rangle\langle\langle I|) \quad \text{and} \quad E_U = |U^T\rangle\rangle\langle\langle U^T|.$$
(E4)

Explicitly, the average fidelity is given by

$$F = \int dU \, \frac{\operatorname{Tr}[D_U E_U]}{d^2} \,. \tag{E5}$$

In the following we will show that the fidelity F is strictly smaller than 1 for every forward supermap. Specifically, we will show that the fidelity is upper bounded by 5/6 for qubits, and by $6/d^2$ for higherdimensional quantum systems. The derivation of the bounds is inspired by the semidefinite programming techniques developed in [38], although no knowledge of semidefinite programming is needed in the proof.

The first step in the derivation is to write down the supermap S_{fwd} in the Choi representation. Choi operators of quantum supermaps are also known as process matrices [21].

The fidelity can be rewritten by introducing the Choi operator of the supermap S, hereafter denoted by S. The Choi operator S is a positive operator on the tensor product space $\mathcal{H}_{A_i} \otimes \mathcal{H}_{A_o} \otimes \mathcal{H}_{B_i} \otimes \mathcal{H}_{B_o} \otimes \mathcal{H}_{C_i} \otimes \mathcal{H}_{C_o}$, and the action of the supermap S_{fwd} on a pair of channels \mathcal{A} and \mathcal{B} is given by

$$\mathcal{S}_{\text{fwd}}(\mathcal{A}, \mathcal{B}) = \text{Tr}_{A_{i}, A_{o}, B_{i}, B_{o}}[(\text{Choi}_{\mathcal{A}} \otimes \text{Choi}_{\mathcal{B}} \otimes I_{C_{i}C_{o}})^{T}S],$$
(E6)

where $\mathsf{Choi}_{\mathcal{A}}$ an $\mathsf{Choi}_{\mathcal{B}}$ are the Choi operators of \mathcal{A} and \mathcal{B} , respectively, and $\mathrm{Tr}_{A_i,A_o,B_i,B_o}$ denotes the partial trace over the Hilbert space $\mathcal{H}_{A_i} \otimes \mathcal{H}_{A_o} \otimes \mathcal{H}_{B_i} \otimes \mathcal{H}_{B_o}$.

Combining Eqs. (E5) and (E6), we obtain

$$F = \operatorname{Tr}[S \Omega]$$

$$\Omega = \frac{\int \mathrm{d}U \, |\overline{U}\rangle\rangle \langle\!\langle \overline{U} |_{A_{\mathrm{i}},A_{\mathrm{o}}} \otimes |\overline{U}\rangle\rangle \langle\!\langle \overline{U} |_{B_{\mathrm{i}},B_{\mathrm{o}}} \otimes |U^{T}\rangle\rangle \langle\!\langle U^{T} |_{C_{\mathrm{i}},C_{\mathrm{o}}}}{d^{2}}$$
(E7)

where the subscripts label the Hilbert spaces of the input/output systems.

Note that the operator Ω satisfies the commutation relation

$$\left[\Omega, \overline{U}_{A_{i}} \otimes \overline{V}_{A_{o}} \otimes \overline{U}_{B_{i}} \otimes \overline{V}_{B_{o}} \otimes V_{C_{i}} \otimes U_{C_{o}}\right] = 0, \quad (E8)$$

for every pair of unitary operators U and V. Now, recall that the Hilbert space $\mathbb{C}^d \otimes \mathbb{C}^d \otimes \mathbb{C}^d$ can be decomposed into irreducible subspaces for the representation $\overline{U} \otimes \overline{U} \otimes U$ as

$$\mathbb{C}^d \otimes \mathbb{C}^d \otimes \mathbb{C}^d = \bigoplus_j \left(\mathcal{R}_j \otimes \mathcal{M}_j \right), \tag{E9}$$

where \mathcal{R}_j is a representation space, where the representation $\overline{U} \otimes \overline{U} \otimes U$ acts irreducibly, and \mathcal{M}_j is a multiplicity space, which is invariant under the action of the

representation $\overline{U} \otimes \overline{U} \otimes U$. Here there are 3 possible irreducible representations, of which one has dimension d, and the other two have dimensions $d(d_{\pm} - 1)$, respectively, where $d_{\pm} = d(d \pm 1)/2$ is the dimension of the symmetric/antisymmetric subspace of $\mathbb{C}^d \otimes \mathbb{C}^d$. The *d*-dimensional representation, denoted by j_0 , has multiplicity $m_{j_0} = 2 \equiv \dim(\mathcal{M}_{j_0})$, while all the other representations have multiplicity $m_j = 1 \equiv \dim(\mathcal{M}_j)$.

Using the decomposition (E9) and Schur's lemma, we obtain the expression

$$\Omega = \frac{1}{d^2} \bigoplus_{j} \frac{P_j^{A_i B_i C_o} \otimes P_j^{A_o B_o C_i} \otimes |I_{\mathcal{M}_j}\rangle \langle \langle I_{\mathcal{M}_j}|}{d_j} .$$
(E10)

For quantum systems of dimension d > 2, we now show that no quantum process with indefinite causal order can achieve fidelity higher than $6/d^2$. To prove this bound, we define the quantum state

$$\rho_{A_{o}B_{o}C_{i}} := \frac{1}{6} \bigoplus_{j} m_{j} \frac{P_{j}^{A_{o}B_{o}C_{i}} \otimes I_{\mathcal{M}_{j}}^{A_{o}B_{o}C_{i}}}{d_{j}}.$$
 (E11)

Note that we have

$$\frac{6}{d^2} \rho_{A_{\rm o}B_{\rm o}C_{\rm i}} \otimes I_{A_{\rm i}B_{\rm i}C_{\rm o}} \ge \Omega, \qquad (E12)$$

and therefore

$$F = \operatorname{Tr}[S \Omega]$$

$$\leq \frac{6}{d^2} \operatorname{Tr}[S\left(\rho_{A_{o}B_{o}C_{i}} \otimes I_{A_{i}B_{i}C_{o}}\right)].$$
(E13)

Now, expand the state $\rho_{A_oB_oC_i}$ as an affine combination

$$\rho_{A_{o}B_{o}C_{i}} = \sum_{k=1}^{K} c_{k} \left(\alpha_{k} \otimes \beta_{k} \otimes \gamma_{k} \right), \qquad (E14)$$

where α_k , β_k , and γ_k are density matrices of systems A_o , B_o , and C_i , respectively, and $(c_k)_{k=1}^K$ are real coefficients summing up to 1. Define the quantum channels \mathcal{A}_k and \mathcal{B}_k with Choi operators $\mathsf{Choi}_{\mathcal{A}_k} = I_{A_i} \otimes \overline{\alpha}_k$ and $\mathsf{Choi}_{\mathcal{B}_k} = I_{B_i} \otimes \overline{\beta}_k$, and note that one has

$$\operatorname{Tr}[S\left(\rho_{A_{o}B_{o}C_{i}}\otimes I_{A_{i}B_{i}C_{o}}\right)] = \sum_{k=1}^{K} c_{k} \operatorname{Tr}[D_{k}\left(\gamma_{k}\otimes I_{C_{o}}\right)],$$
(E15)

where

$$D_{k} := \operatorname{Tr}_{A_{i}A_{o}B_{i}B_{o}}[S\left(\operatorname{Choi}_{\mathcal{A}_{k}}\otimes\operatorname{Choi}_{\mathcal{B}_{k}}\otimes I_{C_{i}C_{o}}\right)^{T}]$$
(E16)

is the Choi operator of the channel $\mathcal{D}_k := \mathcal{S}(\mathcal{A}_k, \mathcal{B}_k)$, as per Eq. (E6). Since the channel \mathcal{D}_k is trace-preserving, its Choi operator satisfies the condition

$$\operatorname{Tr}[D_k(\gamma_k \otimes I_{C_o})] = 1 \qquad \forall k \in \{1, \dots, K\}.$$
(E17)

Combining Eqs. (E13), (E15), and (E17), we finally obtain

$$F \leq \frac{6}{d^2} \operatorname{Tr}[S\left(\rho_{A_oB_oC_i} \otimes I_{A_iB_iC_o}\right)]$$
$$= \frac{6}{d^2} \sum_{k=1}^{K} c_k \operatorname{Tr}[D_k\left(\gamma_k \otimes I_{C_o}\right)]$$
$$= \frac{6}{d^2} \sum_{k=1}^{K} c_k$$
$$= \frac{6}{d^2}.$$
(E18)

Hence, no process with locally definite time arrow can achieve fidelity larger than $6/d^2$.

Let us consider now the d = 2 case. In this case, we define two states

$$\rho_{+,A_{o}B_{o}C_{i}} = \alpha \, \frac{Q_{+}}{2} + (1-\alpha) \, \frac{Q_{+,\perp}}{4} \tag{E19}$$

$$\rho_{-,A_{o}B_{o}C_{i}} = \alpha \, \frac{Q_{-}}{2} + (1-\alpha) \, \frac{Q_{+}}{2} \,, \tag{E20}$$

where $\alpha = 3/5$, $Q_{\pm} = \sum_{n \in \{0,1\}} |\Phi_n\rangle \langle \Phi_n|_{A_0 B_0 C_i}$ with $|\Phi_n\rangle_{A_0 B_0 C_i} = (|n\rangle_{A_0}|I\rangle\rangle_{B_0 C_i} + |I\rangle\rangle_{A_0 C_i}|n\rangle_{B_0})/\sqrt{2(d \pm 1)}$, and $Q_{+,\perp} := P_{+,A_0 B_0} \otimes I_{C_i} - Q_{\pm,A_0 B_0 C_i}$, where P_+ is the projector on the symmetric subspace of $\mathcal{H}_{A_0} \otimes \mathcal{H}_{B_0}$.

Direct inspection shows that the states $\rho_{+,A_{o}B_{o}C_{i}}$ and $\rho_{-,A_{o}B_{o}C_{i}}$ have the same marginals on systems $A_{o}C_{i}$ and $B_{o}C_{i}$. In formula,

$$\operatorname{Tr}_{A_{o}}[\rho_{+,A_{o}B_{o}C_{i}}] = \operatorname{Tr}_{A_{o}}[\rho_{-,A_{o}B_{o}C_{i}}] =: \sigma_{B_{o}C_{i}}$$
$$\operatorname{Tr}_{B_{o}}[\rho_{+,A_{o}B_{o}C_{i}}] = \operatorname{Tr}_{B_{o}}[\rho_{-,A_{o}B_{o}C_{i}}] =: \sigma_{A_{o}C_{i}} \quad (E21)$$

Let us now define the channel $\mathcal{N} \in \mathsf{Chan}(A_i B_i, A_o B_o C_i)$ that measures the systems $A_i B_i$ and prepares the systems $A_o B_o C_i$ in either the state ρ_+ or in the state ρ_- , depening on the outcome of a measurement with projectors P_+ and P_- , respectively. Explicitly, the action of the channel \mathcal{N} is

$$\mathcal{N}(\rho) = \operatorname{Tr}[P_+ \rho] \rho_+ + \operatorname{Tr}[P_- \rho] \rho_-.$$
 (E22)

The channel \mathcal{N} has Choi operator

$$\mathsf{Choi}_{\mathcal{N}} = P_{+,A_{\mathbf{i}}B_{\mathbf{i}}} \otimes \rho_{+,A_{\mathbf{o}}B_{\mathbf{o}}C_{\mathbf{i}}} + P_{-,A_{\mathbf{i}}B_{\mathbf{i}}} \otimes \rho_{-,A_{\mathbf{o}}B_{\mathbf{o}}C_{\mathbf{i}}},$$
(E23)

and direct inspection shows that one has the matrix inequality

$$\mathsf{Choi}_{\mathcal{N}} \otimes I_{C_{\mathrm{o}}} \ge \frac{6}{5} \,\Omega \,.$$
 (E24)

Eq. (E7) then yields the bound

$$F = \operatorname{Tr}[S \Omega]$$

$$\leq \frac{5}{6} \operatorname{Tr}[S \left(\mathsf{Choi}_{\mathcal{N}} \otimes I_{C_{\mathrm{o}}} \right)]. \quad (E25)$$

We now show that the factor inside the trace is equal to 1. To this purpose, we observe that the channel \mathcal{N} satisfies the conditions

$$\operatorname{Tr}_{A_{\mathrm{o}}}[\mathcal{N}(\rho)] = \sigma_{B_{\mathrm{o}}C_{\mathrm{i}}}$$

$$\operatorname{Tr}_{B_{\mathrm{o}}}[\mathcal{N}(\rho)] = \sigma_{A_{\mathrm{o}}C_{\mathrm{i}}} \quad \forall \rho \in L(\mathcal{H}_{A_{\mathrm{i}}} \otimes \mathcal{H}_{B_{\mathrm{i}}}), \quad (E26)$$

meaning that the marginals of the output state on systems $B_{\rm o}C_{\rm i}$ and $A_{\rm o}C_{\rm i}$ are independent of the input state ρ . In particular, these conditions imply that the channel \mathcal{N} is no-signalling with respect to the tripartition $(A_{\rm i}, A_{\rm o}), (B_{\rm i}, B_{\rm o}), (C_*, C_{\rm i})$, where C_* is a fictitious onedimensional system, serving as input for the *C*-part of the tripartition. Thanks to the no-signalling property, the channel \mathcal{N} can be decomposed as an affine combination of product channels, namely

$$\mathcal{N} = \sum_{k=1}^{K} r_k \,\mathcal{A}_k \otimes \mathcal{B}_k \otimes \mathcal{C}_k \,, \tag{E27}$$

where $\mathcal{A}_k \in \mathsf{Chan}(A_i, A_o)$, $\mathcal{B}_k \in \mathsf{Chan}(B_i, B_o)$, and $\mathcal{C}_k \in \mathsf{Chan}(C_*, C_i)$ are quantum channels, and $(r_k)_{k=1}^K$ are real coefficients summing up to 1. Note that, since the system C_* is trivial, the "channel" $\mathcal{C}_k \in \mathsf{Chan}(C_*, C_i)$ is just a quantum state of system C_i . Such state will be denoted by γ_k in the following.

The decomposition (E27) implies that the Choi operator of the channel \mathcal{N} can be decomposed as

$$\mathsf{Choi}_{\mathcal{N}} = \sum_{k} r_k \, \mathsf{Choi}_{\mathcal{A}_k} \otimes \mathsf{Choi}_{\mathcal{B}_k} \otimes \gamma_k \,. \tag{E28}$$

Hence, we have

$$\operatorname{Tr}[S\left(\operatorname{Choi}_{\mathcal{N}} \otimes I_{C_{o}}\right)] = \sum_{k} r_{k} \operatorname{Tr}[S\left(\operatorname{Choi}_{\mathcal{A}_{k}} \otimes \operatorname{Choi}_{\mathcal{B}_{k}} \otimes \gamma_{k} \otimes I_{C_{o}}\right)] = \sum_{k} r_{k} \operatorname{Tr}[S(\overline{\mathcal{A}}_{k}, \overline{\mathcal{B}}_{k})(\gamma_{k})] = \sum_{k} r_{k} = 1, \qquad (E29)$$

where the second equality follows from Eq. (E6), by defining $\overline{\mathcal{A}}_k$ and $\overline{\mathcal{B}}_k$, respectively. Then, the third inequality follows from the fact that the map $\mathcal{S}(\overline{\mathcal{A}}_k, \overline{\mathcal{B}}_k)$ is a quantum channel, and therefore is trace-preserving.

Finally, inserting Eq. (E29) into Eq. (E25) we obtain the bound $F \leq 5/6$.

Appendix F: Bound on the error probability for strategies with definite time direction

1. Numerical bound for arbitrary strategies

Here we consider the game defined in the main text: a player is given access to two black boxes, implementing two unknown gates U and V, respectively. The problem is to determine whether a given pair of gates (U, V)belongs to the set

$$S_{+} = \{(U, V) : UV^{T} = U^{T}V\},$$
 (F1)

or to the set

$$S_{-} = \{(U, V) : UV^{T} = -U^{T}V\},$$
 (F2)

where U and V are generic elements of U(d), the set of $d \times d$ unitary matrices.

In the following we will show that every player who uses the two black boxes in a definite time direction will make errors with probability of at least 11.2%. This bound on the probability of error holds for every strategy in which the two gates are accessed in the same time direction (either both in the forward direction, or both in the backward direction), even if the relative order of the two black boxes is indefinite.

Measurement strategies with indefinite causal order were defined in Ref. [35], where they were called *indefinite testers* (see also the recent work [71]). Mathematically, an indefinite tester is a linear map from the set of no-signalling channels to the set of probability distributions over a given set of outcomes X. Since we are interested in measurements on a pair of qubit channels $\mathcal{A}: \rho \mapsto U\rho U^{\dagger}$ and $\mathcal{B}: \rho \mapsto V\rho V^{\dagger}$, here we will focus on the case of bipartite no-signalling channels in the set $\mathsf{NoSig}(A_{\mathrm{i}}, A_{\mathrm{o}}|B_{\mathrm{i}}, B_{\mathrm{o}})$, with $\mathcal{H}_{A_{\mathrm{i}}} \simeq \mathcal{H}_{A_{\mathrm{o}}} \simeq \mathcal{H}_{B_{\mathrm{i}}} \simeq \mathcal{H}_{B_{\mathrm{o}}} \simeq$ \mathbb{C}^d . In the Choi representation, the tester is described by a set of positive operators $(T_x)_{x \in X}$ where each operator T_x acts on the Hilbert space $\mathcal{H}_{A_i} \otimes \mathcal{H}_{A_o} \otimes \mathcal{H}_{B_i} \otimes \mathcal{H}_{B_o}$. When the test is performed on a pair of channels $(\mathcal{A}, \mathcal{B})$, the probability of the outcome x is given by the generalised Born rule

$$p_x = \operatorname{Tr}[T_x(\operatorname{Choi}(\mathcal{A}) \otimes \operatorname{Choi}(\mathcal{B}))].$$
 (F3)

The normalisation of the tester is expressed by the condition

$$\begin{split} \sum_{x \in \mathbf{X}} \mathrm{Tr}[T_x(\mathsf{Choi}(\mathcal{A}) \otimes \mathsf{Choi}(\mathcal{B}))^T] &= 1 \\ \forall \mathcal{A} \in \mathsf{Chan}(A_{\mathrm{i}}, A_{\mathrm{o}}), \, \forall \mathcal{B} \in \mathsf{Chan}(B_{\mathrm{i}}, B_{\mathrm{o}}) \,. \ \ (\mathrm{F4}) \end{split}$$

Equivalently, this means that the positive operator $T := \sum_{x \in \mathsf{X}}$ satisfies the condition

$$Tr[T(\mathsf{Choi}(\mathcal{A}) \otimes \mathsf{Choi}(\mathcal{B}))^T] = 1$$

$$\forall \mathcal{A} \in \mathsf{Chan}(A_{\mathrm{i}}, A_{\mathrm{o}}), \forall \mathcal{B} \in \mathsf{Chan}(B_{\mathrm{i}}, B_{\mathrm{o}}).$$
(F5)

This condition shows that the operator T is a process matrix, in the sense of Ref. [21]. In the notation of our paper, the above conditions is equivalent to the linear

$$T = \frac{I_{A_{o}} \otimes \operatorname{Tr}_{A_{o}}[T] + I_{B_{o}} \otimes \operatorname{Tr}_{B_{o}}[T]}{d} - \frac{I_{A_{o}} \otimes I_{B_{o}} \otimes \operatorname{Tr}_{A_{o}B_{o}}[T]}{d^{2}},$$

$$\operatorname{Tr}_{A_{i}A_{o}}[T] = I_{B_{o}} \otimes \frac{\operatorname{Tr}_{A_{i}A_{o}B_{o}}[T]}{d},$$

$$\operatorname{Tr}_{B_{i}B_{o}}[T] = I_{Q_{o}} \otimes \frac{\operatorname{Tr}_{A_{o}B_{i}B_{o}}[T]}{d},$$

$$\operatorname{Tr}[T] = d^{2}.$$
 (F6)

We now give a numerical bound of the minimum probability of error in distinguishing between two generic elements of the sets S_+ and S_- defined in Eqs. (F1) and (F2), respectively. For this purpose, we consider an indefinite tester with binary outcome set $X = \{+, -\}$ and tester operators are denoted as (T_+, T_-) .

To obtain our bound, we consider two subsets of S_+ and S_- , denoted by S'_0 and S'_1 , respectively, and we show that these two subsets not be distinguished perfectly by any indefinite tester. The subsets are defined as follows:

$$\begin{aligned} \mathbf{S}_{0}^{\prime} &= \left\{ (I,I), (I,X), (I,Z), \\ &(X,I), (X,X), (X,Z), \\ &(Z,I), (Z,X), (Z,Z), \\ &\left(\frac{X-Y}{\sqrt{2}}, \frac{X+Y}{\sqrt{2}}\right), \left(\frac{X+Y}{\sqrt{2}}, \frac{X-Y}{\sqrt{2}}\right), \\ &\left(\frac{Z-Y}{\sqrt{2}}, \frac{Z+Y}{\sqrt{2}}\right), \left(\frac{Z+Y}{\sqrt{2}}, \frac{Z-Y}{\sqrt{2}}\right) \right\}, \end{aligned} (F7)$$

and

$$S'_{1} = \left\{ (Y, I), (Y, X), (Y, Z), \\ (I, Y), (X, Y), (Z, Y), \\ \left(\frac{I + iY}{\sqrt{2}}, \frac{I - iY}{\sqrt{2}} \right), \left(\frac{I - iY}{\sqrt{2}}, \frac{I + iY}{\sqrt{2}} \right) \right\}.$$
(F8)

The worst-case probability in distinguishing between the sets S_0' or S_1' is

$$\max(\{e_{0,i}\} \cup \{e_{1,j}\}) \tag{F9}$$

with

$$e_{0,i} = \operatorname{Tr}[T_{-}(|V_i\rangle\rangle\langle\langle V_i|\otimes|U_i\rangle\rangle\langle\langle U_i|)^T], \quad (U_i, V_i) \in \mathsf{S}'_0, e_{1,j} = \operatorname{Tr}[T_{+}(|V_j\rangle\rangle\langle\langle V_j|\otimes|U_j\rangle\rangle\langle\langle U_j|)^T], \quad (U_j, V_j) \in \mathsf{S}'_1.$$
(F10)

Hence, the minimum worst-case error probability is given by the following program:

minimize
$$\max(\{e_{0,i}\} \cup \{e_{1,j}\})$$
subject to Eq. (F6). (F11)

Numerical calculation by MATLAB CVX [72, 73] and QETLAB [74] then yields the optimal value 0.112149.

Appendix G: Linearity of input-output inversion

Here we show that every input-output inversion defined on a convex subset B of quantum channels can be extended to a linear supermap on the (complex) linear space spanned by B.

Proposition 2 Every input-output inversion Θ , defined on a convex subset $B \subseteq Chan(\mathcal{H})$ and satisfying Requirement 4 in the main text, can be uniquely extended to a linear supermap Γ on the vector space Span(B) spanned by the quantum channels in B. In other words, there exists a linear supermap Γ : Span(B) \rightarrow Span(B) such that $\Gamma(\mathcal{C}) = \Theta(\mathcal{C})$ for every channel $\mathcal{C} \in B$.

The proof is somewhat lengthy, and can be skipped at a first reading.

Proof. Let \mathcal{M} be a generic element of $\mathsf{Span}(\mathsf{B})$, written as

$$\mathcal{M} = \sum_{j} c_j \, \mathcal{C}_j \tag{G1}$$

for some complex numbers $\{c_j\} \subset \mathbb{C}$ and some quantum channels $\{\mathcal{C}_j\} \subset B$. Note that, if the input-output inversion Θ can be extended to a linear supermap Γ on Span(B), then such extension is necessarily unique: indeed, the action of the supermap Γ is uniquely fixed by the linearity condition

$$\Gamma(\mathcal{M}) := \sum_{j} c_{j} \Theta(\mathcal{C}_{j}), \qquad (G2)$$

which defines Γ on every element of Span(B).

We now show that the above definition is independent of the way in which \mathcal{M} is represented as a linear combination. That is, if $\mathcal{M} = \sum_k c'_k C'_k$ for some other set of complex numbers $\{c'_k\} \subset \mathbb{C}$, and for some other set of quantum channels $\{C'_k\} \subset \mathbb{B}$, then one has

$$\sum_{j} c_{j} \Theta(\mathcal{C}_{j}) = \sum_{k} c_{k}^{\prime} \Theta(\mathcal{C}_{k}^{\prime}).$$
 (G3)

To prove Equation (G3), we start from the special case where the numbers $\{c_j\}$ and $\{c'_k\}$ are probabilities, so that (G1) is a convex combination. In this case, the map \mathcal{M} is a quantum channel and Condition 3 in the main text implies $\sum_j c_j \Theta(\mathcal{C}_j) = \Theta(\mathcal{M}) = \sum_k c'_k \Theta(\mathcal{C}'_k)$. Hence, the definition (G2) is well-defined on convex combinations.

Consider now the case where the numbers $\{c_j\}$ and $\{c'_k\}$ are non-negative, so that (G1) is a conic combination. In this case, the trace-preserving property of the channels $\{C_j\}$ and $\{C'_k\}$ implies

$$\sum_{j} c_{j} = \sum_{j} c_{j} \operatorname{Tr}[\mathcal{C}_{j}(|0\rangle\langle 0|)]$$

= $\operatorname{Tr}[\mathcal{M}(|0\rangle\langle 0|)]$
= $\sum_{k} c'_{k} \operatorname{Tr}[\mathcal{C}'_{k}(|0\rangle\langle 0|)]$
= $\sum_{k} c'_{k} =: \lambda$. (G4)

Define the probabilities $p_j := c_j/\lambda$ and $p'_k := c'_k/\lambda$, and note that they satisfy the condition $\sum_j p_j C_j = \mathcal{M}/\lambda = \sum_k p'_k C'_k$. Hence, one has

$$\sum_{j} c_{j} \Theta(\mathcal{C}_{j}) = \lambda \sum_{j} p_{j} \Theta(\mathcal{C}_{j})$$
$$= \lambda \Theta(\widetilde{\mathcal{M}}) \qquad \qquad \widetilde{\mathcal{M}} := \mathcal{M}/\lambda$$
$$= \lambda \sum_{j} p_{k}' \Theta(\mathcal{C}_{k}')$$
$$= \sum_{k} c_{k} \Theta(\mathcal{C}_{k}'), \qquad \qquad (G5)$$

where the third and fifth equalities follow from the condition $\sum_j p_j C_j = \sum_k p'_k C'_k$ and from the fact that Θ is well-defined on convex combinations. Summarizing, Equation (G5) shows that the definition (G2) is wellposed on conic combinations.

We now show that Θ is well-defined on real-valued combinations. When the coefficients $\{c_j\}$ and $\{c'_k\}$ are real, they can be partitioned into positive (negative) subsets, denoted by $\{c_j\}_{j\in S_+}$ ($\{c_j\}_{j\in S_-}$) and $\{c'_k\}_{k\in S'_+}$ ($\{c'_k\}_{k\in S'_-}$), respectively. Define the maps $\mathcal{M}_{\pm} :=$ $\sum_{j\in S_{\pm}} |c_j| C_j$ and $\mathcal{M}'_{\pm} := \sum_{k\in S'_{\pm}} |c'_k| C'_k$. By construction, we have $\mathcal{M}_+ - \mathcal{M}_- = \mathcal{M}'_+ - \mathcal{M}'_-$, and equivalently, $\mathcal{M}_+ + \mathcal{M}'_- = \mathcal{M}'_+ + \mathcal{M}_-$. Since Θ is well-defined on conic combinations, we have

$$\sum_{j \in S_{+}} |c_{j}| \Theta(\mathcal{C}_{j}) + \sum_{k \in S'_{-}} |c'_{k}| \Theta(\mathcal{C}'_{k})$$
$$= \sum_{k \in S'_{+}} |c'_{k}| \Theta(\mathcal{C}'_{k}) + \sum_{j \in S_{-}} |c_{j}| \Theta(\mathcal{C}_{j}), \quad (G6)$$

and therefore,

$$\sum_{j \in S_{+}} |c_{j}| \Theta(\mathcal{C}_{j}) - \sum_{j \in S_{-}} |c_{j}| \Theta(\mathcal{C}_{j})$$
$$= \sum_{k \in S'_{+}} |c'_{k}| \Theta(\mathcal{C}'_{k}) - \sum_{k \in S'_{-}} |c'_{k}| \Theta(\mathcal{C}'_{k}), \quad (G7)$$

which is equivalent to $\sum_j c_j \Theta(\mathcal{C}_j) = \sum_k c'_k \Theta(\mathcal{C}'_k)$. Hence, we conclude that the definition (G2) is well-posed on linear combinations with real coefficients.

Finally, consider linear combinations with arbitrary complex coefficients. In this case, the map \mathcal{M} in Equation (G1) can be decomposed as $\mathcal{M} = \mathcal{A} + i\mathcal{B}$, with

$$\mathcal{A} = \sum_{j} \operatorname{Re}(c_{j}) \mathcal{C}_{j} = \sum_{k} \operatorname{Re}(c'_{k}) \mathcal{C}'_{k}$$
$$\mathcal{B} = \sum_{j} \operatorname{Im}(c_{j}) \mathcal{C}_{j} = \sum_{k} \operatorname{Im}(c'_{k}) \mathcal{C}'_{k}, \quad (G8)$$

where $\operatorname{\mathsf{Re}}(z)$ and $\operatorname{\mathsf{Im}}(z)$ denote the real and imaginary part of a generic complex number $z \in \mathbb{C}$, respectively. Since the definition (G2) is well-posed on linear combinations with real coefficients, we have the equalities

$$\sum_{j} \operatorname{Re}(c_{j}) \Theta(\mathcal{C}_{j}) = \sum_{k} \operatorname{Re}(c_{k}') \Theta(\mathcal{C}_{k}')$$
$$\sum_{j} \operatorname{Im}(c_{j}) \Theta(\mathcal{C}_{j}) = \sum_{k} \operatorname{Im}(c_{k}') \Theta(\mathcal{C}_{k}'), \quad (G9)$$

which, summed up, yield the desired equality $\sum_j c_j \Theta(\mathcal{C}_j) = \sum_k c'_k \Theta(\mathcal{C}'_k)$. Hence, the definition (G2) is well-posed on arbitrary linear combinations.

Appendix H: Proof of Theorem 1 in the main text

Here we provide a constructive proof of the fact that the unitary channels are a spanning set for the linear space spanned by bistochastic channels [28]. Our proof provides an explicit way to decompose a given bistochastic channel into a linear (in fact, affine) combination of unitary channels.

Hereafter we will denote by $\mathsf{Map}(\mathcal{H})$ the set of linear maps from $L(\mathcal{H})$ to itself, and by $\mathsf{Chan}(\mathcal{H}) \subset \mathsf{Map}(\mathcal{H})$ the subset of quantum channels (completely positive trace-preserving maps).

The proof makes use of a one-to-one correspondence between linear maps in $Map(\mathcal{H})$ and vectors in $\mathcal{H} \otimes \mathcal{H} \otimes$ $\mathcal{H} \otimes \mathcal{H}$. The correspondence associates the linear map \mathcal{M} to the vector $|Vec(\mathcal{M})\rangle$ defined as

$$|\operatorname{Vec}(\mathcal{M})\rangle := \sum_{j,k,l} \left[\mathcal{M}(|j\rangle\langle k|)|l\rangle\right] \otimes |j\rangle \otimes |l\rangle \otimes |k\rangle$$
. (H1)

For a completely positive map with Kraus representation $\mathcal{M}(\cdot) = \sum_{i} M_{i} \cdot M_{i}^{\dagger}$, the vector $|\text{Vec}(\mathcal{M})\rangle$ has the simple form

$$|\operatorname{Vec}(\mathcal{M})\rangle = \sum_{i} |M_i\rangle\rangle |\overline{M}_i\rangle\rangle,$$
 (H2)

where we used the double ket notation in Eq. (B3). In particular, the unitary channels $\mathcal{U}(\cdot) = U \cdot U^{\dagger}$ correspond to vectors of the form $|\operatorname{Vec}(\mathcal{U})\rangle = |U\rangle |\overline{U}\rangle$.

We now show that the span of the vectors of the form $|U\rangle\!\rangle |\overline{U}\rangle\!\rangle$ coincides with the span of the vectors of the form $|Vec(\mathcal{B})\rangle$, where \mathcal{B} is a generic bistochastic channel. To this purpose, we use the fact that the linear span of a set of vectors $\{|v_i\rangle\}$ is equal to the support of their frame operator

$$F := \sum_{i} |v_i\rangle \langle v_i|, \qquad (\text{H3})$$

and every vector $|v\rangle$ in the linear span can be expanded as

$$|v\rangle = \sum_{j} \langle v_j | F^{-1} | v \rangle | v_j \rangle , \qquad (\text{H4})$$

where F^{-1} denotes the inverse of F on its support, also known as the Moore-Penrose pseudo-inverse (see *e.g.* [75]).

For the vectors $|U\rangle\rangle|\overline{U}\rangle\rangle/d$, the frame operator can be defined as

$$F = \frac{1}{d^2} \int dU |U\rangle \langle \langle U| \otimes |\overline{U}\rangle \rangle \langle \langle \overline{U}|, \qquad (\text{H5})$$

where dU is the normalized Haar measure on SU(d).

The integral can be computed with the methods of representation theory, which give rise to the following

Lemma 4 The frame operator (H5) is given by

$$F = \frac{E_{13} \otimes E_{24}}{d^2} + \left(1 - \frac{1}{d^2}\right) \frac{E_{13}^{\perp} \otimes E_{24}^{\perp}}{(d^2 - 1)^2}, \qquad (\text{H6})$$

where E and E^{\perp} are the projectors $E := |I\rangle\rangle\langle\langle I|/d$ and $E^{\perp} := I \otimes I - E$, and the subscripts 13 and 24 specify the Hilbert spaces on which the operators act.

Proof. Note that the vectors $|U\rangle\rangle|\overline{U}\rangle\rangle$ can be expressed as $(U_1 \otimes I_2 \otimes \overline{U}_3 \otimes I_4)(|I\rangle\rangle_{12}|I\rangle\rangle_{34})$. The product $U \otimes \overline{U}$ defines a representation of SU(d) that can be decomposed into two irreducible representations: one is the trivial representation, acting on the one-dimensional subspace spanned by the vector $|I\rangle\rangle$, and the other is its orthogonal complement, acting on the $(d^2 - 1)$ -dimensional subspace orthogonal to $|I\rangle\rangle$. Hence, Schur's lemmas imply the relation

$$\int dU \, (U \otimes \overline{U}) A (U \otimes \overline{U})^{\dagger} = \operatorname{Tr}[EA] \, E + \operatorname{Tr}[E^{\perp}A] \, \frac{E_{\perp}}{d^2 - 1}$$
(H7)

Inserting this relation into the definition of F, one obtains Equation (H6).

Let $BiChan(\mathcal{H})$ be the set of bistochastic channels mapping density matrices on \mathcal{H} into density matrices on \mathcal{H} . We have the following:

Proposition 3 Every bistochastic channel is a linear combination of unitary channels.

Proof. Let $\mathcal{B} \in \mathsf{BiChan}(\mathcal{H})$ be a generic bistochastic channel, and let $\mathcal{B}(\cdot) = \sum_i B_i \cdot B_i^{\dagger}$ be a Kraus representation for \mathcal{B} . Then, the vector representation of \mathcal{B} is $|\operatorname{Vec}(\mathcal{B})\rangle := \sum_i |B_i\rangle\!\rangle |\overline{B}_i\rangle\!\rangle$. We will now show that the vector $|\operatorname{Vec}(\mathcal{B})\rangle$ is contained in the linear span of the vectors $|U\rangle\!\rangle |\overline{U}\rangle\!\rangle$, which coincides the the support of the frame operator F in Equation (H5). Using Lemma (4), the projector on the support of F can be expressed as

$$P = E_{13} \otimes E_{24} + E_{13}^{\perp} \otimes E_{24}^{\perp}, \qquad (H8)$$

where E and E^{\perp} are as in Lemma 4.

Note that one has the relation $P = I_{13} \otimes I_{24} + 2E_{13} \otimes E_{24} - E_{13} \otimes I_{24} - I_{13} \otimes E_{24}$. Using this relation, one obtains

$$P|\operatorname{Vec}(\mathcal{B})\rangle = |\operatorname{Vec}(\mathcal{B})\rangle + \frac{2}{d^2} \sum_{i} \operatorname{Tr}[B_i^{\dagger}B_i] |I\rangle\rangle_{13} |I\rangle\rangle_{24} - \frac{1}{d} \sum_{i} |B_i B_i^{\dagger}\rangle\rangle_{13} |I\rangle\rangle_{24} - \frac{1}{d} \sum_{i} |I\rangle\rangle_{13} |B_i^T \overline{B}_i\rangle\rangle_{24}.$$
(H9)

Since the channel \mathcal{B} is bistochastic, it satisfies the conditions $\sum_i B_i B_i^{\dagger} = I$ and $\sum_i B_i^T \overline{B}_i = I$. Hence, one obtains $P|\operatorname{Vec}(\mathcal{B})\rangle = |\operatorname{Vec}(\mathcal{B})\rangle$, meaning that the vector $|\operatorname{Vec}(\mathcal{B})\rangle$ is contained in the support of the frame operator F. Equivalently, this means that the bistochastic channel \mathcal{B} is contained in the linear span of the unitary channels.

Note that Equation (H4), combined with the vector representation (H1), also provides an explicit way to decompose every bistochastic channel as a linear combination of unitary channels. Explicitly, one has

$$\begin{aligned} |\operatorname{Vec}(\mathcal{B})\rangle \\ &= \frac{1}{d^2} \int \mathrm{d}U \; (\langle\!\langle U | \langle\!\langle \overline{U} | \rangle\!\rangle F^{-1} | \operatorname{Vec}(\mathcal{B})\rangle \; | U \rangle\!\rangle | \overline{U} \rangle\!\rangle \\ &= \frac{1}{d^2} \int \mathrm{d}U \; \left\{ d^2 (\langle\!\langle U | \langle\!\langle \overline{U} | \rangle\!\rangle E_{13} \otimes E_{24} \rangle | \operatorname{Vec}(\mathcal{B})\rangle \right. \\ &+ d^2 (d^2 - 1) (\langle\!\langle U | \langle\!\langle \overline{U} | \rangle\rangle (E_{13}^{\perp} \otimes E_{24}^{\perp}) | \operatorname{Vec}(\mathcal{B})\rangle \right\} \; | U \rangle\!\rangle | \overline{U} \rangle\!\rangle \\ &= \int \mathrm{d}U \; \left\{ (d^2 - 1) \sum_i |\operatorname{Tr}[U^{\dagger}B_i]|^2 \right. \\ &- \frac{d^2 - 2}{d} \; \left(\sum_i \operatorname{Tr}[B_i^{\dagger}B_i] \right) \right\} \; | U \rangle\!\rangle | \overline{U} \rangle\!\rangle , \tag{H10}$$

or equivalently,

$$\mathcal{B} = \int dU \left\{ (d^2 - 1) \operatorname{Tr}[\mathsf{Choi}(\mathcal{U}) \operatorname{Choi}(\mathcal{B})] - \frac{d^2 - 2}{d} \operatorname{Tr}[\mathcal{B}(I)] \right\} \mathcal{U}, \qquad (\text{H11})$$

where $\operatorname{Choi}(\mathcal{M}) = (\mathcal{M} \otimes \mathcal{I})(|I\rangle\rangle\langle\langle I|)$ is the Choi operator of a generic linear map \mathcal{M} (cf. Eq. (B2) for the explicit definition).

Since every unitary channel is trivially bistochastic, Proposition 3 implies Theorem 2 in the main text.

Appendix I: Local action of the input-output inversion

Let Θ_S be the input-output inversion for evolutions of system S, defined on the set $BiChan(\mathcal{H}_S)$ of bistochastic channels. As shown in Supplementary Note 3, Θ_S can be extended to a linear supermap acting on the linear span of the set of bistochastic channels. In the following, we will denote the linear span by SpanBiChan(\mathcal{H}_S), and we will call its the maps SpanBiChan(\mathcal{H}_S) bistochastic maps.

Here we ask whether it is possible to define the local action of the input-output inversion Θ_S on joint evolutions of a composite system $S \otimes E$. Let us first specify the properties that the local action is required to satisfy. Let C be a quantum channel on system $S \otimes E$, with the property that the reduced evolution of system S is well-defined, meaning that one has

$$\operatorname{Tr}_E \circ \mathcal{C} = \mathcal{C}_S \otimes \operatorname{Tr}_E,$$
 (I1)

where Tr_E is the partial trace over the Hilbert space of system E, and \mathcal{C}_S is a channel on system S. If the channel \mathcal{C}_S is bistochastic, one may want to apply the inputoutput inversion locally on the S-part of the joint evolution \mathcal{C} , without changing the E-part. Mathematically, this means extending the map Θ_S to a linear supermap Γ_S acting on the whole space of linear maps $\operatorname{Map}(\mathcal{H}_S)$, instead of just the space of bistochastic channels:

Definition 1 Let Θ_S : SpanBiChan $(\mathcal{H}_S) \rightarrow$ SpanBiChan (\mathcal{H}_S) be a linear supermap defined on the space of bistochastic maps. An extension of Θ_S is a linear supermap Γ_S : Map $(\mathcal{H}_S) \rightarrow$ Map (\mathcal{H}_S) such that

$$\Gamma_S(\mathcal{C}) = \Theta_S(\mathcal{C}) \qquad \forall \mathcal{C} \in \mathsf{SpanBiChan}(\mathcal{H}_S).$$
 (I2)

The local action is then given by the linear supermap $\Gamma_S \otimes \mathcal{I}_E$, where \mathcal{I}_E is the identity supermap on $\mathsf{Map}(\mathcal{H}_E)$, and the supermap $\Gamma_S \otimes \mathcal{I}_E$ is uniquely defined by the condition $(\Gamma_S \otimes \mathcal{I}_E)(\mathcal{A} \otimes \mathcal{B}) := \Gamma_S(\mathcal{A}) \otimes \mathcal{B}$, for every pair of maps $\mathcal{A} \in \mathsf{Map}(\mathcal{H}_S)$ and $\mathcal{B} \in \mathsf{Map}(\mathcal{H}_E)$.

Now, a crucial requirement for the local action Γ_S is that the extended supermap $\Gamma_S \otimes \mathcal{I}_E$ should transform quantum operations (completely positive trace nonincreasing maps) into quantum operations [22, 29]. This requirement implies in particular that $\Gamma_S \otimes \mathcal{I}_E$ should be *complete positivity preserving (CP-preserving)*, that is, it should transform completely positive maps into completely positive maps.

In the main text, we showed that, up to unitary equivalences, the input-output inversion supermap Θ_S is either the transpose or the adjoint. These two supermaps have two natural extensions to the set $Map(\mathcal{H}_S)$. For a generic map $\mathcal{M} \in Map(\mathcal{H}_S)$, the transpose map \mathcal{M}^T is defined by the relation

$$\operatorname{Tr}\left[A^{T} \mathcal{M}(\rho)\right] = \operatorname{Tr}\left[\left(\mathcal{M}^{T}(A)\right)^{T} \rho\right] \qquad \forall \rho, \forall A, \quad (I3)$$

and the adjoint map \mathcal{M}^{\dagger} is defined by the relation

$$\operatorname{Tr}\left[A^{\dagger} \mathcal{M}(\rho)\right] = \operatorname{Tr}\left[\left(\mathcal{M}^{\dagger}(A)\right)^{\dagger}\rho\right] \qquad \forall \rho, \forall A. \quad (\mathrm{I4})$$

For a completely positive map $C: \rho \mapsto C(\rho) = \sum_i C_i \rho C_i^{\dagger}$, the transpose and adjoint are given by $C^T: A \mapsto C^T(A) =$ $\sum_i C_i^T A \overline{C}_i$ and $\mathcal{C}^{\dagger} : A \mapsto \mathcal{C}^{\dagger}(A) = \sum_i C_i^{\dagger} A C_i$, respectively.

For the transpose supermap $\Gamma_S^{\text{trans}} : \mathcal{M} \mapsto \mathcal{M}^T$, a proof of CP-preservation comes from the Choi representation. In this representation, the map Γ_S is represented by a map $\widehat{\Gamma}_S$, uniquely defined by the relation

$$\widehat{\Gamma}_{S}(\operatorname{Choi}(\mathcal{M})) = \operatorname{Choi}(\Gamma_{S}(\mathcal{M})).$$
 (I5)

The map Γ_S is CP-preserving if and only if the map $\overline{\Gamma}_S$ is completely positive [29].

Proposition 4 Let $\Gamma_S^{\text{trans}} : \mathcal{M} \mapsto \mathcal{M}^T$ be the transpose supermap, and let $\widehat{\Gamma}_S^{\text{trans}}$ be its Choi map, defined as in Equation (15). The Choi map has the form

$$\widehat{\Gamma}_{S}^{\text{trans}}(X) = \text{SWAP} \, X \, \text{SWAP}^{\dagger} \qquad \forall X \in L(\mathcal{H}_{S} \otimes \mathcal{H}_{S}) \,, \tag{I6}$$

where SWAP is the swap operator, defined by the condition $SWAP(|\phi\rangle \otimes |\psi\rangle) = |\psi\rangle \otimes |\phi\rangle, \forall |\phi\rangle, |\psi\rangle \in \mathcal{H}_S.$

Proof. For an arbitrary completely positive map $C(\cdot) = \sum_i C_i \cdot C_i^{\dagger}$, one has

$$\begin{aligned} \operatorname{Choi}(\mathcal{M}) &= \sum_{i} (C_{i} \otimes I) |I\rangle \langle \langle I| (C_{i}^{\dagger} \otimes I) \\ &= \sum_{i} (I \otimes C_{i}^{T}) |I\rangle \langle \langle I| (I \otimes \overline{C}_{i}) \\ &= (\mathcal{I} \otimes \mathcal{M}^{T}) (|I\rangle \langle \langle I|) \\ &= \operatorname{SWAP} \operatorname{Choi}(\mathcal{M}^{T}) \operatorname{SWAP} \\ &= \operatorname{SWAP} \operatorname{Choi}(\Gamma_{S}^{\operatorname{trans}}(\mathcal{M})) \operatorname{SWAP} \\ &= \operatorname{SWAP} \widehat{\Gamma}_{s}^{\operatorname{trans}}(\operatorname{Choi}(\mathcal{M})) \operatorname{SWAP}, \end{aligned}$$
(I7)

where the second equality follows from the property $|A\rangle\rangle = (A \otimes I)|I\rangle\rangle = (I \otimes A^T)|I\rangle\rangle$, while the last equality follows from Equation (I5).

Applying the SWAP on both sides of Equation (I7), we obtain the relation

$$\widehat{\Gamma}_{S}^{\text{trans}}(\text{Choi}(\mathcal{M})) = \text{SWAP} \operatorname{Choi}(\mathcal{M}) \operatorname{SWAP}.$$
(I8)

Hence, Equation (I6) holds whenever X is the Choi operator of a completely positive map. Since every positive semidefinite operator is the Choi operator of a completely positive map, and since every operator is a linear combination of positive semidefinite operators, Equation (I6) holds for every operator X.

CP-preservation of the transpose supermap is then immediate:

Corollary 1 The transpose supermap $\Gamma_S^{\text{trans}} : \mathcal{M} \mapsto \mathcal{M}^T$ is CP-preserving.

Proof. Since the map $\widehat{\Gamma}_{S}^{\text{trans}}$ has a Kraus representation, it follows that it is completely positive. Since $\widehat{\Gamma}_{S}^{\text{trans}}$ is completely positive, $\Gamma_{S}^{\text{trans}}$ is CP preserving.

We now show that the adjoint supermap $\Gamma_S^{\text{adj}} : \mathcal{M} \mapsto \mathcal{M}^{\dagger}$ is not CP-preserving for every dimension $d_S > 1$.

Proposition 5 Let $\Gamma_S^{\text{adj}} : \mathcal{M} \mapsto \mathcal{M}^{\dagger}$ be the adjoint supermap, and let $\widehat{\Gamma}_S^{\text{adj}}$ be its Choi map, defined as in Equation (15). The Choi map has the form

$$\widehat{\Gamma}_{S}^{\mathrm{adj}}(X) = \mathrm{SWAP} \, X^{T} \, \mathrm{SWAP}^{\dagger} \qquad \forall X \in L(\mathcal{H}_{S} \otimes \mathcal{H}_{S}) \,.$$
(I9)

Proof. The proof has the same structure of the proof of Proposition 4. For an arbitrary completely positive map $C(\cdot) = \sum_{i} C_i \cdot C_i^{\dagger}$, one has

$$\begin{aligned} \operatorname{Choi}(\mathcal{M}) &= \sum_{i} (C_{i} \otimes I) |I\rangle \langle \langle I| (C_{i}^{\dagger} \otimes I) \\ &= \sum_{i} (I \otimes C_{i}^{T}) |I\rangle \rangle \langle \langle I| (I \otimes \overline{C}_{i}) \\ &= \left[\sum_{i} (I \otimes C_{i}^{\dagger}) |I\rangle \rangle \langle \langle I| (I \otimes C_{i}) \right]^{T} \\ &= \left[(\mathcal{I} \otimes \mathcal{M}^{\dagger}) (|I\rangle \rangle \langle \langle I|) \right]^{T} \\ &= \left[\operatorname{SWAP} \operatorname{Choi}(\mathcal{M}^{\dagger}) \operatorname{SWAP} \right]^{T} \\ &= \left[\operatorname{SWAP} \operatorname{Choi}(\mathcal{T}_{S}^{\operatorname{adj}}(\mathcal{M})) \operatorname{SWAP} \right]^{T} \\ &= \left[\operatorname{SWAP} \widehat{\Gamma}_{S}^{\operatorname{adj}}(\operatorname{Choi}(\mathcal{M})) \operatorname{SWAP} \right]^{T}, \quad (I10) \end{aligned}$$

where the second equality follows from the property $|A\rangle\rangle = (A \otimes I)|I\rangle\rangle = (I \otimes A^T)|I\rangle\rangle$, while the last equality follows from Equation (I5).

Equation (I10) implies

$$\widehat{\Gamma}_{S}^{\mathrm{adj}}(\mathrm{Choi}(\mathcal{M})) = \mathsf{SWAP}\,\mathrm{Choi}(\mathcal{M})^{T}\,\mathsf{SWAP}\,,\qquad(\mathrm{I11})$$

which in turn implies Equation (I9). \blacksquare

Corollary 2 The adjoint supermap $\Gamma_S^{\text{adj}} : \mathcal{M} \mapsto \mathcal{M}^{\dagger}$ is not CP-preserving.

Proof. The Choi map $\widehat{\Gamma}_{S}^{\text{adj}}$ is unitarily equivalent to the transpose, which is known to be positive but not completely positive. Since $\widehat{\Gamma}_{S}^{\text{adj}}$ is not completely positive, Γ_{S}^{adj} is not CP-preserving.

We have shown that the adjoint supermap is not CPpreserving. We conclude with a strengthening of this result, showing that, in dimension $d_S > 2$, no CPpreserving supermap can act as the adjoint supermap on the set of bistochastic channels. In other words, every extension of the adjoint supermap from the set of bistochastic maps to the set of all maps will necessarily be non-CP-preserving. In dimension $d_S = 2$, instead, the adjoint and the transpose are unitarily equivalent on bistochastic channels, and therefore the adjoint has a positive extension to the set of all maps.

Proposition 6 Let Θ_S^{adj} : SpanBiChan $(\mathcal{H}_S) \rightarrow$ SpanBiChan $(\mathcal{H}_S), \mathcal{C} \mapsto \mathcal{C}^{\dagger}$ be the adjoint supermap on the space of bistochastic channels. Then, 1. for $d_S = 2$, Θ_S^{adj} has a unique CP-preserving extension Γ_S^{adj} : $\mathsf{Map}(\mathcal{H}_S) \to \mathsf{Map}(\mathcal{H}_S)$, defined by the relation

$$\widehat{\Gamma}_{S}^{\mathrm{adj}}(X) := GXG^{\dagger} \qquad \forall X \in L(\mathcal{H}_{S} \otimes \mathcal{H}_{S})$$
(I12)

with

$$G = I \otimes I - 2|\Phi^+\rangle\langle\Phi^+|, \qquad (I13)$$

where $|\Phi^+\rangle := |I\rangle\rangle/\sqrt{2}$ is the canonical maximally entangled state.

2. for $d_S > 2$, Θ_S^{adj} has no CP-preserving extension.

Proof. Let us start from the $d_S = 2$ case. Let U be a generic element of SU(2), parametrised as $U = \cos(\theta/2) I - i \sin(\theta/2) \mathbf{n} \cdot \boldsymbol{\sigma}$, where $\theta \in [0, 2\pi)$ is the rotation angle, $\mathbf{n} = (n_x, n_y, n_z) \in \mathbb{R}^3$ is the rotation axis, and $\mathbf{n} \cdot \boldsymbol{\sigma} = n_x \sigma_x + n_y \sigma_y + n_z \sigma_z$, $\{\sigma_k\}_{k \in \{x, y, z\}}$ being the three Pauli matrices.

Then, one has

$$\begin{aligned} G|U\rangle\rangle &= \cos(\theta/2) \, G|I\rangle\rangle - i \sin(\theta/2) \, G|\mathbf{n} \cdot \boldsymbol{\sigma}\rangle\rangle \\ &= -\cos(\theta/2) \, |I\rangle\rangle - i \sin(\theta/2) \, |\mathbf{n} \cdot \boldsymbol{\sigma}\rangle\rangle \\ &= -|U^{\dagger}\rangle\rangle \,. \end{aligned} \tag{I14}$$

Hence, we obtained the relation

$$\widehat{\Gamma}_{S}^{\mathrm{adj}}(|U\rangle\!\rangle\langle\!\langle U|\rangle = |U^{\dagger}\rangle\!\rangle\langle\!\langle U^{\dagger}|\,, \qquad (I15)$$

and, in turn, the relation

$$\Gamma_S^{\mathrm{adj}}(\mathcal{U}) = \mathcal{U}^{\dagger} = \Theta_S^{\mathrm{adj}}(\mathcal{U}), \qquad (I16)$$

valid for every unitary channel \mathcal{U} . Since the unitary channels span the space of bistochastic maps (Theorem 2 in the main text), the above relation implies

$$\Gamma_{S}^{\mathrm{adj}}(\mathcal{M}) = \Theta_{S}^{\mathrm{adj}}(\mathcal{M}) \qquad \forall \mathcal{M} \in \mathsf{SpanBiChan}(\mathcal{H}_{S}).$$
(I17)

In summary, we proved that Γ_S^{adj} is an extension of Θ_S^{adj} , and is CP-preserving (because $\widehat{\Gamma}_S^{\text{adj}}$ has a Kraus representation). Note that Γ_S^{adj} does not act as the adjoint outside the space of bistochastic maps.

Let consider now the $d_S > 2$ case. We now prove by contradiction that the map Θ_S^{adj} admits no CP-preserving extension Θ_S^{adj} . To get the contradiction, we suppose that the CP-preserving extension exist, and we let $\widehat{\Gamma}_S$ be the corresponding completely positive map. Since $\widehat{\Gamma}_S$ is completely positive, it has a Kraus representation

$$\Gamma_S(C) = \sum_j G_j C G_j^{\dagger} \tag{I18}$$

for some suitable set of operators $\{G_j\}$.

The condition that Γ_S extends Θ_S can be expressed as

$$\widehat{\Gamma}_{S}(|U\rangle\rangle\langle\langle U|) = |U^{\dagger}\rangle\rangle\langle\langle U^{\dagger}|) \qquad \forall U \in \mathsf{SU}(d_{S}).$$
(I19)

Combining Equations (I18) and (I19), we obtain the condition (

$$\sum_{j} G_{j} |U\rangle\rangle \langle\!\langle U|G_{j}^{\dagger} = |U^{\dagger}\rangle\rangle \langle\!\langle U^{\dagger}| \qquad \forall U \in \mathsf{SU}(d_{S}) \,.$$
(I20)

Since the left-hand side is a positive semidefinite operator, and the right-hand side is a rank-one operator, we must have

$$G_j|U\rangle\rangle = c_{j,U}|U^{\dagger}\rangle\rangle, \qquad \forall j, \forall U \in \mathsf{SU}(d_S), \qquad (I21)$$

for some suitable coefficients $\{c_{j,U}\}$ satisfying $\sum_{j} |c_{j,U}|^2 = 1$ for every U.

We now show that it is impossible to satisfy condition (I21) in dimension $d_S > 2$. For simplicity, we will first illustrate the argument in dimension $d_S = 3$. Consider the unitary gates $U_{1\pm} = |1\rangle\langle 1| \pm i|2\rangle\langle 2| \mp i|3\rangle\langle 3|$. In this case, Equation (I21) becomes

$$G_j |U_{1\pm}\rangle\rangle = c_{j,1\pm} |U_{1,\mp}\rangle\rangle \tag{I22}$$

for some coefficients $c_{j,1\pm}$.

Note that the operator $V_1 = (U_{1+} + i U_{1-})/\sqrt{2}$ is also unitary, and therefore one must have $G_j |V_1\rangle = c_{j,1} |V_1^{\dagger}\rangle$ for some coefficient $c_{j,1}$.

Combining the above relations, one obtains

$$\frac{c_{j,1+}|U_{1-}\rangle + i c_{j,1-} |U_{1+}\rangle}{\sqrt{2}} = G_j |V_1\rangle$$

$$= c_{j,1} |V_1^{\dagger}\rangle$$

$$= c_{j,1} \frac{|U_{1-}\rangle - i |U_{1+}\rangle}{\sqrt{2}},$$
(I23)

from which we obtain $c_{j,1\pm} = \pm c_{j,1}$.

Now, note the relation

$$G_{j} |1\rangle|1\rangle = G_{j} \frac{|U_{1+}\rangle\rangle + |U_{1-}\rangle\rangle}{2}$$

$$= c_{j,1} \frac{|U_{1-}\rangle\rangle - |U_{1+}\rangle\rangle}{2}$$

$$= -i c_{j,1} \left(|2\rangle|2\rangle - |3\rangle|3\rangle\right).$$
(I24)

Similarly, one can define the unitaries $U_{2\pm} := |2\rangle\langle 2| \pm i|3\rangle\langle 3| \mp i|1\rangle\langle 1|$ and $U_{3\pm} := |3\rangle\langle 3| \pm i|1\rangle\langle 1| \mp i|2\rangle\langle 2|$, and prove the relations

$$\begin{aligned} G_{j} |2\rangle |2\rangle &= -i c_{j,2} \left(|3\rangle |3\rangle - |1\rangle |1\rangle \right) \\ G_{j} |3\rangle |3\rangle &= -i c_{j,3} \left(|1\rangle |1\rangle - |2\rangle |2\rangle \right). \end{aligned} \tag{I25}$$

All together, these relations imply

$$G_{j} |I\rangle\rangle = G_{j} (|1\rangle|1\rangle + |2\rangle|2\rangle + |3\rangle|3\rangle) = i(c_{j,1} - c_{j,2}) |3\rangle|3\rangle + i(c_{j,2} - c_{j,3}) |1\rangle|1\rangle + i(c_{j,3} - c_{j,1}) |2\rangle|2\rangle$$
(I26)

On the other hand, one must have

$$G_{j}|I\rangle\rangle = c_{j,I}|I\rangle\rangle$$

= $c_{j,I}(|1\rangle|1\rangle + |2\rangle|2\rangle + |3\rangle|3\rangle), (I27)$

for some coefficient $c_{j,I}$. Comparing the above equations, we obtain the relation $c_{j,I} = i(c_{j,1} - c_{j,2}) = i(c_{j,2} - c_{j,3}) = i(c_{j,3} - c_{j,1})$, which implies $c_{j,1} = c_{j,2} = c_{j,3}$ and $c_{j,I} = 0$.

Since this relation should hold for every j, we obtained the contradiction

$$|I\rangle\rangle\langle\langle I| = \hat{\Theta}_{S}(|I\rangle\rangle\langle\langle I|)$$

= $\hat{\Gamma}_{S}(|I\rangle\rangle\langle\langle I|)$
= $\sum_{j} G_{j}|I\rangle\rangle\langle\langle I|G_{j}^{\dagger}$
= 0. (I28)

For $d_S \geq 3$, the same argument can be applied to the unitary gates $U_{mn\pm} := (I - |m\rangle\langle m| - |n\rangle\langle n|) \pm i|m\rangle\langle m| \mp i|n\rangle\langle n|$, obtaining the relations

$$G_j |U_{mn\pm}\rangle = \pm c_{j,mn} |U_{mn\mp}\rangle\rangle$$
 (I29)

and

$$G_{j}(|I\rangle\rangle - |m\rangle|m\rangle - |n\rangle|n\rangle) = G_{j}\frac{|U_{mn+}\rangle\rangle + |U_{mn-}\rangle\rangle}{2}$$
$$= c_{j,mn}\frac{|U_{mn-}\rangle\rangle - |U_{mn+}\rangle\rangle}{2}$$
$$= -ic_{j,mn}\left(|m\rangle|m\rangle - |n\rangle|n\rangle\right).$$
(I30)

To conclude the proof, note that one has

$$\langle\!\langle I|G_j|I\rangle\!\rangle = \langle\!\langle I|G_j \frac{\sum_{l=1}^d |I\rangle\!\rangle - |l\rangle|l\rangle - |l\oplus1\rangle|l\oplus1\rangle}{d-2}$$
$$= \frac{\sum_{l=1}^d -ic_{j,l\,l+1} \langle\!\langle I|(|l\rangle|l\rangle - |l\oplus1\rangle|l\oplus1\rangle)}{d-2}$$
$$= 0, \qquad (I31)$$

where \oplus denotes the addition modulo d, and we define $|0\rangle := |d\rangle$. Hence, we obtained the contradiction

$$d_{S}^{2} = |\langle \langle I | I \rangle \rangle|^{2}$$

= $\langle \langle I | \widehat{\Gamma}_{S}^{\mathrm{adj}}(|I \rangle \rangle \langle \langle I |) | I \rangle \rangle$
= $\sum_{j} |\langle \langle I | G_{j} | I \rangle \rangle|^{2}$
= 0. (I32)

Appendix J: Proof of Theorem 2 in the main text

Here we prove Theorem 2 of the main text: for every channel admitting a input-output inversion satisfying Requirements (1)-(4), the input-output inversion is bistochastic.

1. The space of bistochastic channels

We start by providing a few properties of the subset of bistochastic channels. The set $BiChan(\mathcal{H}) \subset Chan(\mathcal{H})$ can be equivalently be defined as the set of linear maps \mathcal{B} that are completely positive and satisfy the conditions $\mathcal{B}(I) = I$ and $\mathcal{B}^T(I) = I$, where \mathcal{B}^T is the transpose of the map \mathcal{B} , defined in Eq. (I3).

The following proposition provides a characterization of the linear space spanned by the bistochastic channels.

Proposition 7 The space of bistochastic maps SpanBiChan(\mathcal{H}) consists of maps $\mathcal{M} \in Map(\mathcal{H})$ with the property that the operators $\mathcal{M}(I)$ and $\mathcal{M}^{T}(I)$ are both proportional to the identity.

Proof. Let \mathcal{M} be a generic element of SpanBiChan(\mathcal{H}), written as $\mathcal{M} = \sum_i c_i \mathcal{B}_i$ where $\{c_i\}$ are complex numbers and $\{\mathcal{B}_i\}$ are bistochastic channels. By definition, one has $\mathcal{B}_i(I) = \mathcal{B}_i^T(I) = I$ for every *i*. Hence, one has $\mathcal{M}(I) = \mathcal{M}^T(I) = (\sum_i c_i) I$.

Conversely, suppose that a map \mathcal{M} is such that $\mathcal{M}(I)$ and $\mathcal{M}^{T}(I)$ are both proportional to the identity. Note that, since $\operatorname{Tr}[\mathcal{M}(I)] = \operatorname{Tr}[\mathcal{M}^{T}(I)]$, the proportionality constant should be the same. Hence, we can write $\mathcal{M}(I) = \mathcal{M}^{T}(I) = c I$ for some $c \in \mathbb{C}$.

Now, \mathcal{M} can be decomposed as $\mathcal{M} = \mathcal{A} + i\mathcal{B}$, with $\mathcal{A} := (\mathcal{M} + \widetilde{\mathcal{M}})/2$ and $\mathcal{B} := (\mathcal{M} - \widetilde{\mathcal{M}})/2i$, where $\widetilde{\mathcal{M}}$ is the map defined by $\widetilde{\mathcal{M}}(X) = [\mathcal{M}(X^{\dagger})]^{\dagger}$, for a generic operator $X \in L(\mathcal{H})$. Note that one has $\mathcal{A}(I) = \mathcal{A}^T(I) = aI$ and $\mathcal{B}(I) = \mathcal{B}^T(I) = bI$ where a and b are the real and imaginary part of c, respectively.

We now show that \mathcal{A} and \mathcal{B} are linear combinations of bistochastic channels. The maps \mathcal{A} and \mathcal{B} are Hermitianpreserving, meaning that they map Hermitian operators into Hermitian operators. Consider a generic Hermitianpreserving map $\mathcal{G} \neq 0$ satisfying the conditions $\mathcal{G}(I) = \mathcal{G}^T(I) = g I$ for some real number $g \in \mathbb{R}$. In the following we will show that \mathcal{G} is a linear combination of bistochastic channels.

Let G be the Choi operator of the map \mathcal{G} . In the Choi representation, the condition that the map \mathcal{G} be Hermitian-preserving is equivalent to the condition that the operator G be Hermitian. Hence, G has real eigenvalues and can be decomposed into a positive part and a negative part, namely

$$G = G_+ - G_- \,, \tag{J1}$$

with $G_+ \ge 0$ and $G_- \ge 0$.

The conditions $\mathcal{G}(I) = \mathcal{G}^T(I) = g I$ become $\operatorname{Tr}_o[G] = g I_i$ and $\operatorname{Tr}_i[G] = g I_o$, where the subscripts *i* and *o* refer to the input and output of the map \mathcal{G} , respectively. In turn, these conditions are equivalent to

$$\operatorname{Tr}_{o}[G_{+}] = \operatorname{Tr}_{o}[G_{-}] + g I_{i} \tag{J2}$$

$$\operatorname{Tr}_{i}[G_{+}] = \operatorname{Tr}_{i}[G_{-}] + g I_{o}.$$
(J3)

Equation (J2) implies that the operators $\text{Tr}_o[G_+]$ and $\text{Tr}_o[G_-]$ commute, and therefore are diagonal in the same

basis. Also, the equation implies that the maximum eigenvalues of $\text{Tr}_o[G_+]$ and $\text{Tr}_o[G_-]$, denoted by $\gamma_{i,+}$ and $\gamma_{i,-}$, respectively, satisfy the condition

$$\gamma_{i,+} = \gamma_{i,-} + g \,. \tag{J4}$$

Similarly, Equation (J3) implies that the maximum eigenvalues of the operators $\text{Tr}_i[G_{\pm}]$, denoted by $\gamma_{o,\pm}$, satisfy the condition

$$\gamma_{o,+} = \gamma_{o,-} + g \,, \tag{J5}$$

Now, define the operators

$$G'_{\pm} := G_{\pm} + \frac{I_i}{d} \otimes (\gamma_{o,\pm} I_o - \operatorname{Tr}_i[G_{\pm}])$$

+ $(\gamma_{i,\pm} I_i - \operatorname{Tr}_o[G_{\pm}]) \otimes \frac{I_o}{d}$. (J6)

Note that the operators G'_{\pm} are positive by construction. Moreover, they satisfy the condition $G'_{+} - G'_{-} = G$. Indeed, one has

$$G'_{+} - G'_{-} = G_{+} - G_{-}$$

$$+ \frac{I_{i}}{d} \otimes (\gamma_{o,+} - \gamma_{o,-}) I_{o}$$

$$- \frac{I_{i}}{d} \otimes (\operatorname{Tr}_{i}[G_{+}] - \operatorname{Tr}_{i}[G_{-}])$$

$$+ (\gamma_{i,+} - \gamma_{i,-}) I_{i} \otimes \frac{I_{o}}{d}$$

$$- (\operatorname{Tr}_{i}[G_{+}] - \operatorname{Tr}_{i}[G_{-}]) \otimes \frac{I_{i}}{d}$$

$$= G, \qquad (J7)$$

where the second equality follows from Eqs. (J1), (J2), (J3), (J4), and (J5). Finally, note that G_{\pm} are proportional to the Choi operators of two bistochastic channels: indeed, one has

$$\operatorname{Tr}_{o}[G'_{\pm}] = \operatorname{Tr}_{o}[G_{\pm}] + \frac{I_{i}}{d}(\gamma_{o,\pm} d - \operatorname{Tr}[G_{\pm}]) + \gamma_{i,\pm} I_{i} - \operatorname{Tr}_{o}[G_{\pm}] = \left(\gamma_{o,\pm} + \gamma_{i,\pm} - \frac{\operatorname{Tr}[G_{\pm}]}{d}\right) I_{i} \qquad (J8)$$

and

$$\operatorname{Tr}_{i}[G'_{\pm}] = \operatorname{Tr}_{i}[G_{\pm}] + \gamma_{o,\pm} I_{o} - \operatorname{Tr}_{i}[G_{\pm}] + (\gamma_{i,\pm} d - \operatorname{Tr}[G_{\pm}]) \otimes \frac{I_{o}}{d} = \left(\gamma_{i,\pm} + \gamma_{o,\pm} - \frac{\operatorname{Tr}[G_{\pm}]}{d}\right) I_{o} \qquad (J9)$$

In conclusion, we have shown that the Choi operator of the map \mathcal{G} can be decomposed as $G = G_+ - G_-$, where G_{\pm} are proportional to the Choi operators of two bistochastic channels. Hence, \mathcal{G} is a linear combination of bistochastic channels.

2. Projection on the space of bistochastic channels

Here we define a supermap that projects onto the space of bistochastic maps.

Definition 2 A projection on the space of bistochastic maps is a linear supermap $\Pi : \operatorname{Map}(\mathcal{H}) \to \operatorname{Map}(\mathcal{H})$ satisfying the conditions $\Pi(\mathcal{M}) \in \operatorname{SpanBiChan}(\mathcal{H}), \forall \mathcal{M} \in$ $\operatorname{Map}(\mathcal{H}), and \Pi(\mathcal{B}) = \mathcal{B}, \forall \mathcal{B} \in \operatorname{SpanBiChan}(\mathcal{H}).$

A projection on the space of bistochastic channels can be constructed as follows:

Proposition 8 The supermap Π : $Map(\mathcal{H}) \rightarrow Map(\mathcal{H})$ defined by

$$\Pi(\mathcal{M})(\rho) := \mathcal{M}(\rho) + 2 \operatorname{Tr} \left[\mathcal{M}(I)\right] \frac{\operatorname{Tr}[\rho]}{d} \frac{I}{d}$$
$$- \mathcal{M}(I) \frac{\operatorname{Tr}[\rho]}{d}$$
$$- \operatorname{Tr} \left[\mathcal{M}(\rho)\right] \frac{I}{d}.$$
(J10)

is a projection on the space of bistochastic maps.

Proof. First, let us show that $\Pi(\mathcal{M})$ belongs to SpanBiChan(\mathcal{H}). Thanks to Proposition 7, we just need to check that $\Pi(\mathcal{M})(I)$ and $[\Pi(\mathcal{M})]^T(I)$ are proportional to the identity. Indeed, one has

$$\Pi(\mathcal{M})(I) = \mathcal{M}(I) + 2\operatorname{Tr}\left[\mathcal{M}\left(I\right)\right] \frac{I}{d} - \mathcal{M}\left(I\right) - \operatorname{Tr}\left[\mathcal{M}\left(I\right)\right] \frac{I}{d} = \operatorname{Tr}\left[\mathcal{M}\left(I\right)\right] \frac{I}{d}, \qquad (J11)$$

and, for every $X \in L(\mathcal{H})$,

$$\operatorname{Tr}\left\{ [\Pi(\mathcal{M})]^{T}(I) X \right\} = \operatorname{Tr}[I^{T} \Pi(\mathcal{M})(X^{T})]$$

$$= \operatorname{Tr}[\mathcal{M}(X^{T})] + 2 \operatorname{Tr}[\mathcal{M}(I)] \frac{\operatorname{Tr}[X^{T}]}{d}$$

$$- \operatorname{Tr}[\mathcal{M}(I)] \frac{\operatorname{Tr}[X^{T}]}{d}$$

$$- \operatorname{Tr}[\mathcal{M}(X^{T})]$$

$$= \operatorname{Tr}[\mathcal{M}(I)] \frac{\operatorname{Tr}[X]}{d}$$

$$= \operatorname{Tr}\left\{ \left[\operatorname{Tr}[\mathcal{M}(I)] \frac{I}{d} \right] X \right\},$$
(J12)

which implies

$$[\Pi(\mathcal{M})]^T(I) = \operatorname{Tr}\left[\mathcal{M}\left(I\right)\right] \frac{I}{d}.$$
 (J13)

Then, it remains to show that Π maps every element of SpanBiChan(\mathcal{H}) into itself. Recall that a generic element $\mathcal{B} \in \text{SpanBiChan}(\mathcal{H})$ satisfies the condition $\mathcal{B}(I) =$ $\mathcal{B}^T(I) = bI$, for some $b \in \mathbb{C}$. The second condition implies

$$\operatorname{Tr}[\mathcal{B}(\rho)] = \operatorname{Tr}[I^T \mathcal{B}(\rho)]$$

=
$$\operatorname{Tr}[(\mathcal{B}^T(I))^T \rho]$$

=
$$\operatorname{Tr}[(b I)^T \rho]$$

=
$$b \operatorname{Tr}[\rho]. \qquad (J14)$$

Hence, one has

 \mathcal{N}

٦

$$\Pi(\mathcal{B})(\rho) := \mathcal{B}(\rho) + 2b \frac{\operatorname{Tr}[\rho]}{d} I$$
$$-bI \frac{\operatorname{Tr}[\rho]}{d}$$
$$-b \operatorname{Tr}[\rho] \frac{I}{d}$$
$$= \mathcal{B}(\rho).$$
(J15)

Hence, Π is a projection on the space of bistochastic maps. \blacksquare

3. Decomposition of arbitrary quantum channels

We now show that any arbitrary quantum channel C can be decomposed as a linear combination of its projection on the space of bistochastic maps and of two constant channels.

Specifically, we prove the following proposition:

Proposition 9 Let $\mathcal{M} \in \mathsf{Map}(\mathcal{H})$ be a generic linear map. Then, \mathcal{M} can be decomposed as

$$\begin{split} \mathfrak{l}(\rho) &= \Pi(\mathcal{M})(\rho) \\ &+ \frac{1}{d} \left(\mathcal{M}(I) - \operatorname{Tr}[\mathcal{M}(I)] \frac{I}{d} \right) \operatorname{Tr}[\rho] \\ &+ \frac{I}{d} \operatorname{Tr} \left[\left(\mathcal{M}^{T}(I) - \operatorname{Tr}[\mathcal{M}^{T}(I)] \frac{I}{d} \right) \rho^{T} \right]. \end{split}$$
(J16)

where Π is the projection defined in Equation (J10). In particular, when \mathcal{M} is trace-preserving, the decomposition takes the simpler form

$$\mathcal{M} = \Pi(\mathcal{M}) + \mathcal{K}_{\mathcal{C}(I/d)} - \mathcal{K}_{I/d}, \qquad (J17)$$

where Π is the projection defined in Equation (J10), and, for every density matrix ρ_0 , \mathcal{K}_{ρ_0} is the constant channel defined by

$$\mathcal{K}_{\rho_0}(\rho) := \rho_0 \operatorname{Tr}[\rho], \qquad \forall \rho \in L(\mathcal{H}).$$
 (J18)

Proof. Equation (J16) follows immediately from the definition of Π in Equation (J10). When \mathcal{M} is trace-preserving, one has $\operatorname{Tr}[\mathcal{M}(I)] = d$ and $\mathcal{M}^T(I) = I$. Using these two relations, the decomposition (J16) reduces to (J17).

4. Input-output inversion of constant channels

Here we show that Requirements 1-4 in the main text imply that the input-output inversion of every constant channel is the completely depolarizing channel. This result implies in particular that the input-output inversion cannot be a one-to-one map on the set of all quantum channels.

Proposition 10 Let Θ be an arbitrary input-output inversion satisfying Requirements 1-4 in the main text, and let $\mathcal{K}_{\rho_0} \in \mathsf{B}$ be an arbitrary constant channel, defined by the condition $\mathcal{K}_{\rho_0}(\rho) = \rho_0 \forall \rho \in L(\mathcal{H})$ where $\rho_0 \in L(\mathcal{H})$ is a fixed (but otherwise arbitrary) density matrix. Then, one has $\Theta(\mathcal{K}_{\rho_0}) = \mathcal{K}_{I/d}$ for every ρ_0 .

The proof uses Lemma 1 and the following

Lemma 5 Let Θ be a input-output inversion satisfying Requirements 1-4 in the main text. Every input-output inversion Θ leaves the completely depolarizing channel invariant.

Proof. The completely depolarizing channel $C_{I/d}$ can be expressed as a random mixture of d^2 unitary channels: for every set of unitary operators $\{U_i\}_{i=1}^{D^2}$ satisfying the Hilbert-Schmidt orthogonality condition $\text{Tr}[U_i^{\dagger}U_j] = d \delta_{i,j}$, one has $C_{I/d} = \sum_i \mathcal{U}_i/d^2$.

Requirement 4 (preservation of random mixtures) implies that the input-output inversion of $C_{I/d}$ can be expressed as $\Theta(C_{I/d}) = \sum_i \Theta(\mathcal{U}_i)/d^2$.

Then, discussion after the proof of Lemma 1 shows that the input-output inversion of each unitary channel \mathcal{U}_i can be expressed as $\Theta(\mathcal{U}_i)(\cdot) = \theta(U_i)(\cdot)\theta(U_i)^{\dagger}$, where θ is an input-output inversion on the special unitary group.

Under Requirements 1-3, we know that the inputoutput inversion on the special unitary group is either the adjoint or the transpose (Lemma 2), we conclude that one has either $\Theta(\mathcal{U}_i)(\cdot) = U_i^{\dagger}(\cdot)U_i$ or $\Theta(\mathcal{U}_i)(\cdot) = U_i^{T}(\cdot)\overline{U}_i$. In either case, the set $\{\theta(U_i)\}$ satisfies the orthogonality condition $\operatorname{Tr}[\theta(U_i)^{\dagger}U_j] = d \delta_{i,j}$. Hence, we obtain the equality $\Theta(\mathcal{C}_{I/d}) = \sum_i \Theta(\mathcal{U}_i)/d^2 = \mathcal{C}_{I/d}$.

Proof of Proposition 10. For every constant channel C_{ρ_0} one has the relation $C_{\rho_0} = C_{\rho_0}C_{I/d}$. Hence, the input-output inversion satisfies the condition $\Theta(C_{\rho_0}) = \Theta(C_{I/d})\Theta(C_{\rho_0}) = C_{I/d}\Theta(C_{\rho_0}) = C_{I/d}$, the second equality following from Lemma 5

An immediate consequence of Proposition 10 is that the set of bidirectional quantum channels can only contain one constant channel, namely the completely depolarising channel. In other words, the set of bidirectional quantum channels contains only one way to re-set the system to a fixed state.

5. The input-output inversion of a generic quantum channel is a bistochastic quantum channel

Here we prove Theorem 2 in the main text: if a quantum channel admits an input-output inversion, then its input-output inversion is a bistochastic channel.

Proposition 11 Let Θ be a input-output inversion satisfying Requirements 1-4 in the main text, and let $C \in B$ be a generic bidirectional channel, decomposed as in Equation (J17). Then, one has $\Theta(C) = \Theta(\Pi(C))$.

Proof. The decomposition (J17) implies $\Theta(\mathcal{C}) = \Theta(\Pi(\mathcal{C}) + \mathcal{K}_{\mathcal{C}(I)/d} - \mathcal{K}_{I/d})$. By the linearity of the input-output inversion (Proposition 2), we obtain the condition $\Theta(\mathcal{C}) = \Theta(\Pi(\mathcal{C})) + \Theta(\mathcal{K}_{\mathcal{C}(I)/d}) - \Theta(\mathcal{K}_{I/d})$. Since Θ maps all constant channels into the completely depolarizing channel (Proposition 10), the last two terms coincide, and one has $\Theta(\mathcal{C}) = \Theta(\Pi(\mathcal{C}))$.

In summary, we have shown that the input-output inversion of a given quantum channel depends only on its projection on the space of bistochastic channels. In particular, this implies Theorem 2 in the main text:

Proof of Theorem 2 in the main text. By Proposition 11, one has $\Theta(\mathcal{C}) = \Theta(\Pi(\mathcal{C}))$. Since the unitary channels are a spanning set for the space of bistochastic maps, one has $\Pi(\mathcal{C}) = \sum_i c_i \mathcal{U}_i$, for suitable coefficients $\{c_i\}$ and suitable unitary channels $\{\mathcal{U}_i\}$. By linearity of the input-output inversion, we have $\Theta(\mathcal{C}) = \sum_i c_i \Theta(\mathcal{U}_i)$. Since Θ maps unitary channels into unitary channels, the channel $\Theta(\mathcal{C})$ is a linear combination of unitary channels. But we know that any such channel is bistochastic (Theorem 1 of the main text).

Appendix K: Relaxing the notion of input-output inversion

Here we explore a relaxed notion of input-output inversion, which is not required to be injective. We ask whether, under such relaxation, it is possible to define a non-trivial input-output inversion for every quantum channel. As it turns out, the answer is negative in dimension d > 2, and affirmative for d = 2.

1. Positivity of the input-output inversion supermap

Let Θ : Chan(\mathcal{H}) \rightarrow Chan(\mathcal{H}) be a supermap defined on all channels and satisfying Requirements 1 (order reversal), 2 (identity presevation), and 4 (compatibility with random mixtures) in the main text. A trivial choice for the map Θ is to transform every channel C into the identity channel I. The question is whether any other nontrivial choice exists.

Here we show that, for every non-trivial Θ , the restriction of Θ to the space of bistochastic maps must map completely positive maps into completely positive maps:

Proposition 12 Let Θ : Chan $(\mathcal{H}) \rightarrow$ Chan (\mathcal{H}) be a nontrivial supermap satisfying Requirements 1, 2, and 4 in the main text. Then, for every bistochastic map $\mathcal{M} \in$ SpanBiChan (\mathcal{H}) , \mathcal{M} is completely positive if and only if $\Theta(\mathcal{M})$ is completely positive.

Proof. By Lemma 1 of this Supplemental Material, Requirements 1 and 2 imply that the supermap Θ maps unitary channels into unitary channels, and therefore induces a map θ on the special unitary group. Since the supermap Θ is non-trivial, the map θ cannot be $\theta(U) = I, \forall U$. Hence, the proof of Lemma 2 shows that the action of Θ on unitary channels is unitarily equivalent either to the transpose, or to the adjoint.

Now, Requirement 4 implies that the action of the supermap Θ is uniquely defined on the set of bistochastic channels (which is the linear span of the set of unitary channels, cf. by Theorem 1 in the main text). Hence, the input-output inversion of bistochastic channel must be unitarily equivalent to the transpose or to the adjoint. The action of these maps in the Choi representation is provided by Eqs. (I6) and Eqs. (I9). Both maps are involutions and send positive operators into positive operators. Hence, a generic bistochastic map $\mathcal{M} \in \mathsf{SpanBiChan}(\mathcal{H})$ is completely positive if and only if $\Theta(\mathcal{M})$ is completely positive.

2. (Non)-positivity of the projection on the set of bistochastic maps

By Proposition 11, the action of any non-trivial supermap Θ satisfying Requirements 1,2 and 4 on a generic channel C satisfies the condition

$$\Theta(\mathcal{C}) = \Theta(\Pi(\mathcal{C})), \qquad (K1)$$

where Π is the projection on the set of bistochastic maps. We now observe that the supermap Π is generally not positive, in the sense that it may not map completely positive maps into completely positive maps.

Proposition 13 For d > 2, there exist channels $C \in Chan(\mathcal{H})$ such that the map $\Pi(\mathcal{C})$ is not positive.

Proof. A counterexample can be found among the classical channels of the form $C(\rho) = \sum_{x,y} p(y|x) |y\rangle \langle y| \langle x|\rho|x \rangle$, where p(y|x) is a conditional probability distribution over the variables $x, y \in \{1, \ldots, d\}$. In particular, consider the probability distribution defined by

$$p(y|x) = \begin{cases} \frac{(d-2)}{2(d-1)} & y = 1, x = 1\\ 1 & y = 1, x \neq 1\\ \frac{1}{d-1} \left[1 - \frac{(d-2)}{2(d-1)} \right] & y \neq 1, x = 1 \end{cases}$$
(K2)

In this case, one has

$$\langle 1|\Pi(\mathcal{C})(|1\rangle\langle 1|)|1\rangle = \langle 1| \left[\mathcal{C}(|1\rangle\langle 1|) + \frac{I}{d} - \mathcal{C}\left(\frac{I}{d}\right)\right] |1\rangle$$

$$= \frac{(d-2)}{2(d-1)} + \frac{1}{d} - \frac{1}{d} \left[\frac{(d-2)}{2(d-1)} + (d-1)\right]$$

$$= \left(1 - \frac{1}{d}\right) \frac{(d-2)}{2(d-1)} - \frac{(d-2)}{d}$$

$$= -\frac{(d-2)}{2d} .$$
(K3)

Hence, the map $\Pi(\mathcal{C})$ is not positive for every d > 2.

Corollary 3 For d > 2, it is impossible to find a nontrivial supermap Θ defined on the set of all quantum channels and satisfying Requirements 1,2, and 4.

Proof. Equation (K1) implies that the input-output inversion $\Theta(\mathcal{C})$ of a channel \mathcal{C} is completely positive if and only if the map $\Theta(\Pi(\mathcal{C}))$ is completely positive. In turn, Proposition 12 implies that the map $\Theta(\Pi(\mathcal{C}))$ is completely positive if and only if the map $\Pi(\mathcal{C})$ is completely positive. For d > 2, Proposition 13 shows that there exist channels for which the map $\Pi(\mathcal{C})$ is not positive. Hence, the supermap Θ cannot be defined on these channels.

In the special case d = 2, instead, the supermap Π is guaranteed to be positive, and an input-output inversion satisfying Requirements 1, 2 and 4 can be defined on every quantum channel. The positivity of the supermap Π follows from the fact that the projection on the set of bistochastic channels transforms completely positive maps into completely positive maps:

Proposition 14 Let Π be the projection on the vector space spanned by the bistochastic qubit channels. For every completely positive qubit map \mathcal{M} the map $\Pi(\mathcal{M})$ is completely positive.

Proof. The proof is done in the Choi representation. Let $|\Psi\rangle$ be a unit vector. When applied to a completely positive map with Choi operator $|\Psi\rangle\langle\Psi|$, the projection Π yields a map with Choi operator

$$A = |\Psi\rangle\langle\Psi| + \frac{I\otimes I}{2} - \rho_1 \otimes \frac{I}{2} - \frac{I}{2} \otimes \rho_2, \qquad (K4)$$

with $\rho_1 = \text{Tr}_2[|\Psi\rangle\langle\Psi|]$ and $\rho_2 = \text{Tr}_1[|\Psi\rangle\langle\Psi|]$.

We now show that the operator A is positive for every $|\Psi\rangle$. Let $|\Psi\rangle = \sqrt{p} |\alpha_1\rangle |\beta_1\rangle + \sqrt{1-p} |\alpha_2\rangle |\beta_2\rangle$ be Schmidt

decomposition of $|\Psi\rangle$. Hence, A can be rewritten as

$$A = \frac{1}{2} |\alpha_1\rangle \langle \alpha_1| \otimes |\beta_1\rangle \langle \beta_1| + \frac{1}{2} |\alpha_2\rangle \langle \alpha_2| \otimes |\beta_2\rangle \langle \beta_2| + \sqrt{p(1-p)} |\alpha_1\rangle \langle \alpha_2| \otimes |\beta_1\rangle \langle \beta_2| + \sqrt{p(1-p)} |\alpha_2\rangle \langle \alpha_1| \otimes |\beta_2\rangle \langle \beta_1| = \frac{1}{2} |\Psi\rangle \langle \Psi| + \frac{1}{2} |\Psi'\rangle \langle \Psi'|, \qquad (K5)$$

- [1] G. Lüders, Dan. Mat. Fys. Medd. 28, 1 (1954).
- [2] W. Pauli, Niels Bohr and the development of physics, edited by W. Pauli, L. Rosenfeld, and V. Weisskopf, Vol. 129 (McGraw-Hill, 1955).
- [3] J. J. Halliwell, J. Pérez-Mercader, and W. H. Zurek, *Physical origins of time asymmetry* (Cambridge University Press, 1996).
- [4] R. M. Wald, Studies in History and Philosophy of Science Part B: Studies in History and Philosophy of Modern Physics 37, 394 (2006).
- [5] L. Maccone, Physical Review Letters 103, 080401 (2009).
- [6] C. Rovelli, in *The Philosophy of Cosmology* (Cambridge University Press, 2017) pp. 285–296.
- [7] A. Di Biagio, P. Donà, and C. Rovelli, Preprint at arXiv:2010.05734 (2020).
- [8] L. Hardy, Preprint at arXiv:2104.00071 (2021).
- [9] Y. Aharonov, P. G. Bergmann, and J. L. Lebowitz, Physical Review 134, B1410 (1964).
- [10] Y. Aharonov, J. Anandan, S. Popescu, and L. Vaidman, Physical Review Letters 64, 2965 (1990).
- [11] Y. Aharonov and L. Vaidman, in *Time in quantum me-chanics* (Springer, 2002) pp. 369–412.
- [12] S. Abramsky and B. Coecke, in Proceedings of the 19th Annual IEEE Symposium on Logic in Computer Science, 2004. (IEEE, 2004) pp. 415–425.
- [13] L. Hardy, Journal of Physics A: Mathematical and Theoretical 40, 3081 (2007).
- [14] R. Oeckl, Advances in Theoretical and Mathematical Physics 12, 319 (2008).
- [15] G. Svetlichny, International Journal of Theoretical Physics 50, 3903 (2011).
- [16] S. Lloyd, L. Maccone, R. Garcia-Patron, V. Giovannetti, Y. Shikano, S. Pirandola, L. A. Rozema, A. Darabi, Y. Soudagar, L. K. Shalm, *et al.*, Physical Review Letters **106**, 040403 (2011).
- [17] D. Genkina, G. Chiribella, and L. Hardy, Physical Review A 85, 022330 (2012).
- [18] O. Oreshkov and N. J. Cerf, Nature Physics 11, 853 (2015).
- [19] R. Silva, Y. Guryanova, A. J. Short, P. Skrzypczyk, N. Brunner, and S. Popescu, New Journal of Physics 19, 103022 (2017).
- [20] G. Chiribella, G. D'Ariano, P. Perinotti, and B. Valiron, Preprint at arXiv:0912.0195 (2009).
- [21] O. Oreshkov, F. Costa, and Č. Brukner, Nature Communications 3, 1 (2012).
- [22] G. Chiribella, G. M. D'Ariano, P. Perinotti, and B. Valiron, Physical Review A 88, 022318 (2013).
- [23] T. Heinosaari and M. Ziman, The mathematical language of quantum theory: from uncertainty to entanglement

with
$$|\Psi'\rangle := \sqrt{1-p} |\alpha_1\rangle |\beta_1\rangle + \sqrt{p} |\alpha_2\rangle |\beta_2\rangle$$
.

Building on the above result, one can define an inputoutput inversion Θ on the set of all qubit channels by first projecting on the subspace of bistochastic channels, and then applying one of the input-output inversions of bistochastic channels defined earlier in the paper.

(Cambridge University Press, 2011).

- [24] E. P. Wigner, Group theory and its application to the quantum mechanics of atomic spectra (Academic Press, 1959).
- [25] A. Messiah, Quantum mechanics (North-Holland Publishing Company Amsterdam, 1965).
- [26] M. Campisi, P. Hänggi, and P. Talkner, Reviews of Modern Physics 83, 771 (2011).
- [27] L. Landau and R. Streater, Linear Algebra and Its Applications 193, 107 (1993).
- [28] C. B. Mendl and M. M. Wolf, Communications in Mathematical Physics 289, 1057 (2009).
- [29] G. Chiribella, G. M. D'Ariano, and P. Perinotti, EPL (Europhysics Letters) 83, 30004 (2008).
- [30] G. Chiribella, G. M. D'Ariano, and P. Perinotti, Physical Review A 80, 022339 (2009).
- [31] A. Bisio and P. Perinotti, Proceedings of the Royal Society A 475, 20180706 (2019).
- [32] M. Araújo, C. Branciard, F. Costa, A. Feix, C. Giarmatzi, and Č. Brukner, New Journal of Physics 17, 102001 (2015).
- [33] O. Oreshkov and C. Giarmatzi, New Journal of Physics 18, 093020 (2016).
- [34] D. K. Oi, Physical Review Letters **91**, 067902 (2003).
- [35] G. Chiribella and D. Ebler, Nature communications 10, 1 (2019).
- [36] A. A. Abbott, J. Wechs, D. Horsman, M. Mhalla, and C. Branciard, Quantum 4, 333 (2020).
- [37] Q. Dong, S. Nakayama, A. Soeda, and M. Murao, Preprint at arXiv:1911.01645 (2019).
- [38] G. Chiribella and D. Ebler, New Journal of Physics 18, 093053 (2016).
- [39] M. T. Quintino, Q. Dong, A. Shimbo, A. Soeda, and M. Murao, Physical Review A 100, 062339 (2019).
- [40] C. H. Bennett, G. Brassard, C. Crépeau, R. Jozsa, A. Peres, and W. K. Wootters, Physical Review Letters 70, 1895 (1993).
- [41] G. Chiribella, Physical Review A 86, 040301 (2012).
- [42] S. Nakayama, A. Soeda, and M. Murao, in *AIP Conference Proceedings*, Vol. 1633 (American Institute of Physics, 2014) pp. 183–185.
- [43] M. Araújo, A. Feix, F. Costa, and Č. Brukner, New Journal of Physics 16, 093026 (2014).
- [44] J. Thompson, K. Modi, V. Vedral, and M. Gu, New Journal of Physics 20, 013004 (2018).
- [45] X.-Q. Zhou, T. C. Ralph, P. Kalasuwan, M. Zhang, A. Peruzzo, B. P. Lanyon, and J. L. O'Brien, Nature Communications 2, 1 (2011).
- [46] N. Friis, V. Dunjko, W. Dür, and H. J. Briegel, Physical Review A 89, 030303 (2014).

- [47] G. Gour, M. P. Müller, V. Narasimhachar, R. W. Spekkens, and N. Y. Halpern, Physics Reports 583, 1 (2015).
- [48] G. Chiribella and C. M. Scandolo, New Journal of Physics 19, 123043 (2017).
- [49] M. Krumm, H. Barnum, J. Barrett, and M. P. Müller, New Journal of Physics 19, 043025 (2017).
- [50] G. Rubino, G. Manzano, and Č. Brukner, Preprint at arXiv:2008.02818 (2020).
- [51] D. Felce and V. Vedral, Physical Review Letters 125 (2020), 10.1103/physrevlett.125.070603.
- [52] T. Guha, M. Alimuddin, and P. Parashar, Physical Review A 102 (2020), 10.1103/physreva.102.032215.
- [53] K. Simonov, G. Francica, G. Guarnieri, and M. Paternostro, Phys. Rev. A 105, 032217 (2022).
- [54] W. Fulton and J. Harris, *Representation theory: a first course*, Vol. 129 (Springer Science & Business Media, New York, 2013).
- [55] A. Uhlmann, Science China Physics, Mechanics and Astronomy 59, 630301 (2016).
- [56] S. Weinberg, *The quantum theory of fields*, Vol. 2 (Cambridge University Press, 1995).
- [57] B. W. Roberts, Philosophy of Science 84, 315 (2017).
- [58] D. Z. Albert, *Time and chance* (Harvard University Press, 2000).
- [59] C. Callender, in *Proceedings of the Aristotelian Society* (*Hardback*), Vol. 100 (Wiley Online Library, 2000) pp. 247–269.
- [60] M. Skotiniotis, B. Toloui, I. T. Durham, and B. C. Sanders, Physical review letters 111, 020504 (2013).
- [61] R. G. Sachs, *The physics of time reversal* (University of Chicago Press, 1987).
- [62] G. E. Crooks, Physical Review A 77, 034101 (2008).

- [63] E. Aurell, J. Zakrzewski, and K. Życzkowski, Journal of Physics A: Mathematical and Theoretical 48, 38FT01 (2015).
- [64] G. Chiribella, E. Aurell, and K. Życzkowski, manuscript in preparation (2020).
- [65] D. Petz, The Quarterly Journal of Mathematics 39, 97 (1988).
- [66] P. Hayden, R. Jozsa, D. Petz, and A. Winter, Communications in mathematical physics 246, 359 (2004).
- [67] M.-D. Choi, Linear algebra and its applications 10, 285 (1975).
- [68] A. Royer, Physical Review A 43, 44 (1991).
- [69] G. D'Ariano, P. L. Presti, and M. Sacchi, Physics Letters A 272, 32 (2000).
- [70] Q. Dong, M. T. Quintino, A. Soeda, and M. Murao, arXiv preprint arXiv:2106.00034 (2021).
- [71] J. Bavaresco, M. Murao, and M. T. Quintino, Physical review letters 127, 200504 (2021).
- [72] M. Grant and S. Boyd, "CVX: Matlab software for disciplined convex programming, version 2.1," http://cvxr. com/cvx (2014).
- [73] M. Grant and S. Boyd, in Recent Advances in Learning and Control, Lecture Notes in Control and Information Sciences, edited by V. Blondel, S. Boyd, and H. Kimura (Springer-Verlag Limited, 2008) pp. 95–110, http://stanford.edu/~boyd/graph_dcp.html.
- [74] N. Johnston, "QETLAB: A MATLAB toolbox for quantum entanglement, version 0.9," http://qetlab.com (2016).
- [75] P. G. Casazza *et al.*, Taiwanese Journal of Mathematics 4, 129 (2000).