# Parallel Blockwise Knowledge Distillation for Deep Neural Network Compression

Cody Blakeney, Xiaomin Li, Yan Yan, Ziliang Zong

**Abstract**—Deep neural networks (DNNs) have been extremely successful in solving many challenging AI tasks in natural language processing, speech recognition, and computer vision nowadays. However, DNNs are typically computation intensive, memory demanding, and power hungry, which significantly limits their usage on platforms with constrained resources. Therefore, a variety of compression techniques (e.g. quantization, pruning, and knowledge distillation) have been proposed to reduce the size and power consumption of DNNs. Blockwise knowledge distillation is one of the compression techniques that can effectively reduce the size of a highly complex DNN. However, it is not widely adopted due to its long training time. In this paper, we propose a novel parallel blockwise distillation algorithm to accelerate the distillation process of sophisticated DNNs. Our algorithm leverages local information to conduct independent blockwise distillation, utilizes depthwise separable layers as the efficient replacement block architecture, and properly addresses limiting factors (e.g. dependency, synchronization, and load balancing) that affect parallelism. The experimental results running on an AMD server with four Geforce RTX 2080Ti GPUs show that our algorithm can achieve 3x speedup plus 19% energy savings on VGG distillation, and 3.5x speedup plus 29% energy savings on ResNet distillation, both with negligible accuracy loss. The speedup of ResNet distillation can be further improved to 3.87 when using four RTX6000 GPUs in a distributed cluster.

Index Terms—Deep Neural Networks, Model Compression, Knowledge Distillation, Parallel Training

## **1** INTRODUCTION

EEP neural networks (DNNs) have successfully solved many challenging tasks in natural language processing, speech recognition, and computer vision. They have been widely used to support various exciting and powerful applications such as translating social media messages into hundreds of languages [1], [2], creating more interesting image previews [3], providing virtual green screen backgrounds for video calls, and helping amateurs take professional looking photos [4], [5]. However, DNNs are typically computation intensive, memory demanding, and power hungry, which prevents them to be ubiquitously deployed on edge devices (e.g. mobile phones and IoT equipment). Therefore, it is vital to develop compression techniques that can significantly reduce the computation, size, and power consumption of DNNs in order to deploy them on resource constrained systems.

Currently, the state-of-the-art compression techniques for DNNs can be broadly divided into four categories: (1) Quantization [6]–[9], which reduces the memory footprint and computation demand of DNNs by representing each weight using less number of bits. (2) Low-rank approximation [10]-[12], which uses matrix/tensor decomposition to estimate the informative parameters that can be applied to both convolutional layers and fully connected layers. (3) Network pruning, which includes unstructured pruning [13] and structured pruning [14]. Both aim to eliminate unimportant weights in a DNN to reduce its size and computation demand. The difference is that unstructured pruning sets unimportant weights to zero in an arbitrary way while structured pruning can remove the entire kernel or filter when necessary. (4) Knowledge distillation [15], which distills the knowledge learned from a large complex teacher model (or an ensemble of models) to a simple student model with less computation, smaller size, and

similar accuracy. Techniques that belong to the first two categories have been extensively studied and widely adopted. For network pruning, unstructured pruning tends to have better accuracy but it needs special hardware support to exploit weight sparsity [16]–[18]. Structured pruning can be deployed on existing hardware but it suffers from lower compression ratios or greater accuracy loss. Knowledge distillation can achieve good accuracy, run on both CPUs and GPUs, and are compatible with most existing compression techniques, which make it a very promising technique for DNN compression.

Nevertheless, the training process of knowledge distillation is particularly slow because it requires running two full copies of DNNs simultaneously to let the teacher model instruct the student model. It often takes nearly as long as training from scratch [15], which is the primary reason why knowledge distillation is not widely adopted in practice. Meanwhile, knowledge distillation strives to create a simplified student model that could be totally different from the original teacher model as long as accuracy is preserved. Therefore, the effectiveness of model distillation is often challenged in the aspects of teacher-student network optimization and student network structure design [19]. Hinton et al. addressed this problem by defining the architecture of the student model in advance and training the entire student model as a whole [15]. This further slows down the training process because the training of latter layers will highly depend on the training results of the front layers. Wang et al. improved this process by proposing the progressive blockwise knowledge distillation method, which can distill the knowledge of the entire teacher model by locally extracting the knowledge of each block in a progressive learning manner [19]. Although it alleviates the dependency problems, their method is essentially still a

sequential distillation process and takes long time to train.

In this paper, we propose a novel parallel algorithm for blockwise knowledge distillation, which works as illustrated in Figure 1. First it identifies all compressible layers in the teacher model and creates independent tasks for replacing these layers (one task for each layer). All tasks will be distributed to multiple GPUs via a group of Tensor-Flow instances and MPI processes by following a specific scheduling algorithm such as round robin, bin packing, or work stealing. Each process trains their replacement blocks independently on the activations of the layers to be replaced. Once all layers have been trained, the main MPI process gathers the weights from all processes and reassembles the compressed DNN. Last but not the least, the reassembled student model will be fine-tuned to minimize the accuracy loss from the teacher model.

Our algorithm has the following advantages: (1) It requires relatively few epochs for each training layer and runs once (not iteratively), which reduces training time over traditional compression methods. (2) It utilizes task parallelism to increase the simultaneous execution of different tasks on multiple GPUs with very little communication, which minimizes the overhead of synchronization. (3) It transparently ensures the elasticity and scalability because users do not need to adjust their hyper parameters when more GPUs are added. (4) It significantly reduces both training time and total energy consumption, which is crucial for DNNs used in production software where they are often deployed, evaluated, retrained, and redeployed in repeated development cycles.

The remainder of the paper is organized as follows. Section 2 discusses related work in compression techniques for DNNs and highlights the uniqueness of our solution. Section 3 explains the proposed parallel blockwise distillation algorithm in details. Section 4 presents the system configuration and illustrates the comprehensive results of numerous experiments that we conduct using various models and datasets. Finally, Section 5 concludes this study and discusses future work.

## 2 RELATED WORK

The great success of DNNs is undoubtedly at the cost of excessive amount of computation, memory, energy, and carbon emission. For example, the computation cost of deep learning algorithms, from AlexNet in 2012 to recent AlphaGo Zero in 2019, has increased by 300,000x in 6 years [20]. Training the transformer model (213M parameters) of Natural Language Processing with neural architecture search consumes 656,347 kwh of energy and emits as much carbon as five cars in their lifetimes [21]. This is clearly not feasible for deploying such DNNs on edge devices and even not sustainable to train them in the cloud. Therefore, it becomes highly desirable to compress DNNs to smaller models before deploying them. Equally important, the compression process itself has to be efficient without compromising accuracy. In this section, we discuss the state-of-theart compression techniques for DNNs and the literature to accelerate the training process of DNNs via parallelization.

#### 2.1 Deep Neural Network Compression

Compression techniques for DNNs can be broadly divided into three categories, which include quantization, network pruning, and knowledge distillation. We will briefly summarize each category but it is worth noting that there are certainly other techniques that do not belong to the three categories thus are not included in our discussions.

## 2.1.1 Quantization

Mathematically, quantization refers to the process of reducing the number of bits that represent a number. In the early stage of deep learning, the predominant numerical format used in DNNs is 32-bit floating points (FP32), which provides high precision but is computationally expensive. If the accuracy of deep learning can be preserved, quantization provides obvious benefit of faster calculation, less energy consumption, and smaller memory footprint. This motivated extensive research in quantization-aware training and learning. Gong et al. applied k-means scalar quantization to DNNs and achieved 16-24 times compression with only 1% loss on accuracy [6]. Wu et al. quantized the weights of both convolutional and fully-connected layers and observed 4-6x speed-up and 15-20x compression with merely 1% drop on accuracy [7]. Gupta et al. used FP16 representation in CNN training and observed little to no degradation in accuracy [22]. Gysel et al. verified that taking a model trained for FP32 and directly quantizing it to INT8 can result in similarly accuracy with some fine-tuning [23]. In most cases, re-training is necessary in order to gain reasonable accuracy if ultralow precision weights are used. Generally speaking, quantization is straightforward and easy to implement. Moreover, it is compatible with other compression techniques such as pruning and knowledge distillation. Therefore, it has been widely used as an effective compression technique today.

#### 2.1.2 Network Pruning

The key idea of network pruning is to reduce model size and computation time by eliminating or masking unimportant weights and activations of neural networks. Based on different granularity, pruning can be further categorized as structured pruning and unstructured pruning. Structured pruning eliminates the entire group of elements at the kernel or filter level so it is also referred to as course-grained pruning [24]. On the other hand, unstructured pruning is more fine-grained by masking individual weight. Typically, unstructured pruning can achieve better accuracy and a higher compression ratio at the cost of inducing sparsity. It requires special hardware that can support the irregularity of the sparse computation [16]–[18]. Structured pruning can be deployed on existing hardware but it suffers from lower compression ratios or greater accuracy loss.

Once a pruning ratio is determined, there are two different strategies to prune a DNN. One is to concatenate tensors of each layer as whole, prune the network from a global view to reach the target ratio. This strategy can often lead to higher accuracy but requires longer pruning time and a more complex pruning schedule. Another strategy is to prune each layer to a preset sparsity and make sure the average sparsity of all layers equals to the target pruning ratio. According to the number of iterations, a DNN can

3

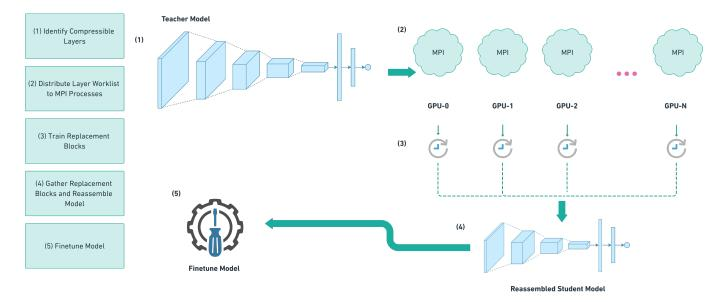


Fig. 1: System level overview of parallel blockwise distillation

be pruned once or iteratively. One-shot pruning is fast but pruned parameters lose the opportunity for re-considering their importance. Iterative pruning is followed by retraining, which keeps tracking the importance of pruned parameters and recovers their values once are evaluated as important parameters again. Iterative pruning usually has better accuracy but it takes a longer time to prune due to the finetuning process.

## 2.1.3 Knowledge Distillation

Knowledge distillation compresses a DNN by training a small student model to mimic a larger teacher model (or ensemble of models). If the training is successful, the knowledge learned from the cumbersome teacher model will be distilled to the simplified student model without compromising accuracy. This method was first invented by Bucila et al. [25] and gained much attention after Hinton et al. generalized this idea in [15]. The knowledge is transferred from the larger model to the smaller model by minimizing a loss function where the target is the output of a softmax function (class probabilities) on the large model's logits. Knowledge distillation can be combined with other model compression techniques such as quantization [26] [27] [28] and pruning [3] [29].

The conventional knowledge distillation method [15] relies on the whole teacher models to generate student models, which can be viewed as global-wise distillation. This strategy needs a huge search space of the student network with a wide variety of network configurations that are intractable and unstable in real practice. To tackle this problem, Wang et al. proposed a progressive blockwise distillation method that can distill the knowledge of the entire teacher network by locally extracting the knowledge of each block and transfer to student sub-networks [19]. Although their method reduces the training time, the distillation process is still conducted in a serial manner. We take

one step further in this paper to propose a novel parallel algorithm for blockwise knowledge distillation.

#### 2.2 Parallel and Distributed Deep Learning

As the number of parameters increases dramatically, training a sophisticated DNN on a large dataset takes a substantial amount of time and energy. Apparently, deep learning has quickly emerged as a high-performance computing (HPC) problem due to its massive volume of computation and data processing. Parallelization is the key to accelerate HPC applications. However, parallelizing DNNs is a daunting task because: (1) the dataset might be too big to fit into memory; and (2) the dependencies among layers (i.e. the latter layer inputs depends on former layer outputs) significantly limit parallelization opportunities.

Ben-Nun et al. did a comprehensive survey on parallel and distributed deep learning [30] and categorized existing algorithms as data parallelism, model parallelism, and pipelining. Data parallelism partitions the work of the batch samples among multiple cores or devices. It also helps to alleviate the problem of the dataset being too big to fit into the memory of a single device. However, batch-splitting (data-parallelism) requires users to carefully tune their hyper-parameters [31] and could result in worse accuracy [32]. Additionally, it does not scale well beyond single device systems because of the communication cost to average gradients calculated from all the small batches. Model parallelism divides a DNN into pieces and allocates one or multiple consecutive layers to a single device to calculate its gradients. Nevertheless, the interdependencies among layers generate high communication costs, which greatly affects the possible speedup. To mitigate this problem, Coates et al. used Locally Connected Networks (LCNs) [33] and Lee et al. proposed replication-based TreeNets [34]. Günther et al. explored multiple layer-parallel methods to accelerate the training process of ResNet by replacing the

sequential forward and backward propagation using a parallel nonlinear multigrid [35]. Pipelining can be viewed as a combination of data parallelism and model parallelism. It tries to overlap computation between layers and increase the utilization of multiple devices. However, pipelining requires the right data must arrive at the right time (hard to control in practice) and it does not scale well because the latency is proportional to the number of incurred devices.

In the context of knowledge distillation, the original method proposed by Hinton et al. was completely serial with high interdependencies among layers. Wang et al. improved Hinton's method by leveraging local training and progressive blockwise learning [19]. Although Wang's method relaxed the dependencies among layers, the distillation process was still conducted in a sequential pattern. Our proposed algorithm makes knowledge distillation an embarrassingly parallel process by eliminating almost all dependencies (only two synchronizations are necessary at the beginning and the end of the process). It achieves excellent speedup and scalability without compromising accuracy or requiring users to modify their hyper-parameters when more devices are added.

## **3** METHODOLOGY

#### 3.1 Independent Blockwise Distillation

Progressive blockwise distillation [19] works by defining groups of layer blocks from a teacher model and creating a less computationally intense set of layers to replace them. Let us consider a teacher network T that can be represented as a composite function of its k subnetwork blocks:

TABLE 1: Summary of Notations

Term	Definition
$ \begin{array}{c} T \\ S \\ \text{block} \\ L^k_{local} \\ L^k_{cls} \\ \lambda_{local} \end{array} $	Teacher Model Student Model sequential group of 1 or more layers Local loss for block k Cross Entropy Loss hyper-parameter used in [19]

$$T = c \circ f_k \circ f_{k-1} \circ \dots \circ f_1 \tag{1}$$

The goal of knowledge distillation is to derive a smaller student network S where its k network blocks are simplified networks but can mimic the larger networks in the teacher model.

$$S = c \circ g_k \circ g_{k-1} \circ \dots \circ g_1 \tag{2}$$

In [19], the distillation process is conducted progressively in a "bottom up" fashion, which refers to replacing the blocks in the order of (1, 2, ..., k). The blocks are trained on both the local activations of the blocks being replaced in the teacher model as well as the cross entropy loss from the student with the ground truth labels. Once a layer is trained, it is frozen in the student model and the next replacement layer is trained. This requires each layer to be trained sequentially.

Let us consider the case of replacing block k in our model. Let  $f_k$  be the function that maps an input image to the activations at block k. Let g be the replacement block for block k. The local loss function can be represented as:

$$L_{local}^{k} = \frac{1}{N} \sum_{i=1}^{N} ||f_{k}(x_{i}) - g_{k} \circ f_{k-1}(x_{i})||^{2}$$
(3)

and the combined loss would be defined as:

$$L^{k} = \lambda_{local} L^{k}_{local} + L^{k}_{cls} \tag{4}$$

where  $\lambda_{local}$  is a hyper-parameter to balance the loss terms.  $x_i$  is an individual training image and N is the total number of training images.

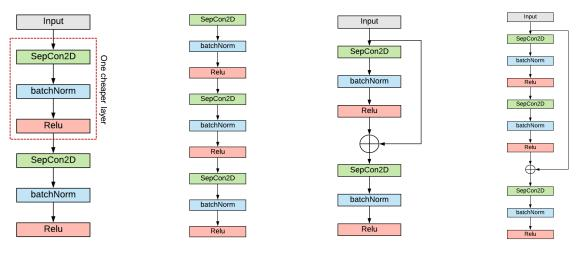
We improved the progressive blockwise distillation method [19] from the following perspectives. First, we consider only the local loss (equation 3) between the student model and the teacher model's feature maps. This makes it unnecessary to store a full copy of either the teacher or the student model into GPU memory. We can simply recreate the subset of teacher model layers up until and including the block that is to be replaced. The activations from the proceeding block are used as inputs for the student block as described in equation 3, and the activations from the original block being replaced become our labels.

Second, instead of replacing the blocks in a progressive bottom up fashion, all candidate blocks are trained independently and simultaneously. This not only eliminates most unwanted dependencies but also allows us to reduce the accumulated error from the model. Once every replacement block is trained, the algorithm evaluates each one of them to see if they reach or exceed a predetermined accuracy threshold. Only the blocks that meet the predetermined accuracy threshold will be added to the reconstructed model. Then, the final student model will be produced after some finetuning to regain accuracy.

#### 3.2 Replacement Block Architecture

Finding an efficient block for the student model to replace the expensive block in the teacher model is the fundamental step of blockwise knowledge distillation. Most existing work on blockwise distillation [19], [36], [37] focus on replacement of regular repeated sections of a model. They are often dependent on the specific architecture of the teacher model thus do not generalize well to other types of models. Moreover, the larger blocksize results in less overall available parallelism. Therefore, our algorithm seeks for replacement block strategies that facilitate parallelism and generalize well to many different models without significant modification by users.

Google's prior study [38] revealed that for a given convolutional layer with a 3x3 kernel size, the equivalent depthwise separable layer that produces a feature map with identical dimensions only requires 1/9 of the number of calculations and 1/9 of the amount of memory. Theoretically, computation and memory usage can be further reduced if multiple depthwise separable layers are stacked to build the replacement blocks in the student model. Inspired by their work, we explored to use depthwise separable layers as replacement block architecture in [39]. Since the total amount



(a) Two Layer Replacement (b) Three Layer Replacement (c) Two Layers w/ Skip (d) Three Layers w/ Skip

Fig. 2: Candidate replacement block architectures. Note that we refer to the combination of depthwise separable, batch normalization, and relu activation as one layer.

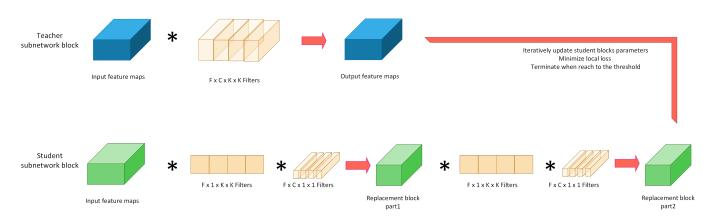


Fig. 3: Expanded view of two layer replacement block with depthwise separable convolutions

of FLOPS and parameters in an ideal replacement block must remain much smaller than traditional convolution layers, our choice is limited to two or three depthwise separable layers, which have 2/9 or 1/3 of FLOPS/parameters respectively. Specifically, we investigated four candidate architectures (see Figure 2), which include the two depthwise separable layers (a), three depthwise separable layers (b), two depthwise separable layers with skip connections similar to residual blocks (c), and three depthwise separable layers with skip connections (d). We designed experiments to evaluate the effectiveness of four candidates as follows. First, we trained a VGG16 model on CIFAR10 with the baseline accuracy of 86.45%. Each candidate architecture aims to replace the second convolution layer in the VGG model. We trained each block for 20 epochs on the teacher model's intermediate activations. After that, the layers were inserted into the original model to replace layer 2 and the accuracy of the model was recorded. The weights of the 2nd layer were then fine-tuned using traditional cross entropy

loss on the labeled CIFAR10 image data. During fine-tuning all other model weights other than the replacement block were frozen.

Table 1 summarizes the results of the four candidate architectures, from which we can clearly see that the simple architecture with two depthwise separable layers (i.e. candidate a) yields the best accuracy. Therefore, we select this architecture as the replacement block architecture throughout the rest of the experiments. Figure 3 illustrates the expanded view of the selected replacement block architecture with two depthwise separable layers.

#### 3.3 Parallel Blockwise Distillation

Once the blockwise distillation process and replacement block architecture are determined, the last missing puzzle is how to parallelize the training process.

Algorithm 1 explains the parallel blockwise distillation method in detail. The first step is to identify all layers of the model to be replaced. Our algorithm considers every

6

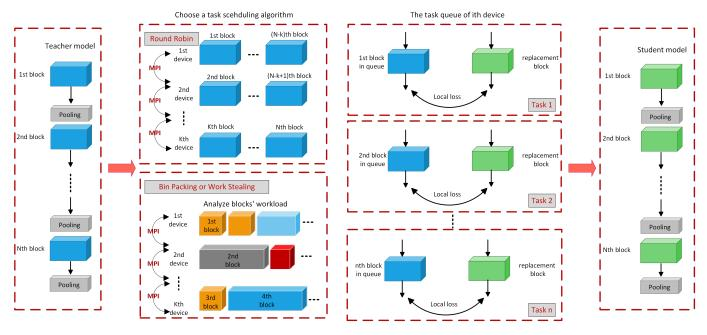


Fig. 4: Overview of the parallel blockwise distillation process

TABLE 2: Top-1 Accuracy and Fine Tuning Top-1 Accuracy results of different replacement architectures.

Candidate Architectures	Top-1	FT Top-1
Two Layer	86.40%	87.32%
Three Layer	85.28%	85.37%
Two Layer w/Skip	86.28%	86.98%
Three Layer w/Skip	86.16%	87.03%

## Algorithm 1 Parallel Blockwise Distillation

```
Input : Teacher Network T = c \circ f_k \circ f_{k-1} \circ ... \circ f_1
Output : Student Network S = c \circ g_k \circ g_{k-1} \circ ... \circ g_1
1: identify all layers to be compressed
2: broadcast layer assignment to workers
```

- 3: for each worker do
- 4: for all allocated layers do
- 5: train each layer as described in 3.1
- 6: **if** epoch %2 == 0 then
- 7: evaluate model with student block
- 8: end if
- 9: end for
- 10: end for
- 11: gather all weights to process 0
- 12: for all layers do
- 13: **if** accuracy > threshold **then**
- 14: replace teacher block with student block
- 15: end if
- 16: end for
- 17: fine-tune resulting model
- 18: return S

convolutional layer with the exception of 1x1 convolutions. This is because the 1x1 convolution is already more efficient than depthwise separable convolution. As depicted in Figure 4, each identified replacement block is viewed as an independent task and all tasks will be allocated to the available GPUs based on a selected scheduling algorithm. Users can choose either a naive scheduling algorithm (e.g. round robin) or a more advanced scheduling algorithm (e.g. bin packing or work stealing).

The choice of scheduling algorithms could influence the speedup because inappropriate scheduling algorithm may lead to load balancing problems (see §4.4 for details). Round robin scheduling algorithm works well for DNNs with many blocks which have a similar training time. However, for DNNs like VGG16 where the training time of each layer is vastly different and the total number of replacement blocks is relatively small, naive scheduling such as round robin will likely cause load balancing issues. In this case, more advanced scheduling algorithm such as bin packing or work stealing is needed. The bin packing algorithm considers tasks with varied execution times as items with varied weights and the number of GPUs are viewed as the number of bins. The goal of bin packing scheduling is to allocate tasks to available GPUs in a way that each GPU has balanced workload. More formally, given n bins of unlimited capacity and m tasks of weight  $w_m$ , the bin packing algorithm distributes the m tasks so that for every bin  $b_n$  their sum  $\sum w_m$  are as even as possible. In our  $m \in b$ algorithm, we leverage the bin packing implementation in the python library [40], which uses the heuristic Worst Fit Decreasing (WFD) approach that first sorts the items to be placed in decreasing order, then places them one by one into the next most empty bin until all tasks are distributed. Bin packing scheduling is very effective but it requires prior knowledge of each task's execution time. Generally speaking, if a model is compressed frequently, it is worthwhile to get such prior knowledge because obtaining the training

time once could benefit all compression processes thereafter. However, when prior knowledge is not available or the cost of obtaining such information is too high, bin packing scheduling becomes less ideal. The work stealing scheduling policy can address this issue as the load balancing can be achieved dynamically while running the model. In a work stealing scheduler, each GPU has a queue of tasks. When a GPU runs out of work, it checks the queues of other GPUs and steals their tasks from the tail of the queue. As a result, work stealing achieves dynamic load balancing by distributing the tasks evenly over all GPUs. Our algorithm uses the work stealing scheduling policy implemented by Dask [41], which is deployed on the Chameleon system [42].

Each layer is trained using local loss as described in Section 3.1, which helps greatly to reduce the amount of subnetwork graph that must be loaded in memory to perform the block distillation. This allows us to use larger batch sizes and perform the distillation on a single GPU. It also results in very fast training time per block because of the limited number of layers that require gradient information during the back prorogation phase. However, this also requires a careful balancing act to load and remove the required components of the computation graph at each part of the training phase. We load our teacher network and save a temporary copy of the teacher subnetwork up until the considered kth block for replacement. Then the GPU memory must be explicitly flushed. After that, the teacher subnetwork and the student block are loaded again and trained for two epochs. Then our algorithm checks how the distillation performs by evaluating the trained accuracy of each replacement block in the student model. Once all GPUs have finished their workload, the main MPI process with rank = 0 does a single gather from all GPUs and layers are compared with a user-defined threshold for accuracy. Only student blocks that exceed the accuracy threshold will be used in the model reassembly process. When the compressed model is assembled, it is fine-tuned for a few epochs to recover some accuracy and returned as the final student model output.

The performance of a parallel algorithm is usually affected by dependencies, synchronization overhead, load unbalancing, and speed gap between CPUs and GPUs. Our algorithm addresses each bottleneck as follows. First, by extracting local information, our algorithm makes each replacement block training an independent task, which eliminates most dependencies and only requires two synchronizations (one at the beginning to dispatch tasks to GPUs and one at the end to assemble the student model). Second, by leveraging different scheduling algorithms (round robin or bin packing), the workload of each GPU is well balanced. Third, we can adjust the number of threads used for CPU data preprocessing to match the GPU speed on consuming training data. In our experiments, we observed that the recommended default settings in TensorFlow are not ideal so we adjusted the number of CPU threads to achieve better speedup (see §4.3 for details). Successfully tackling all these bottlenecks makes our proposed algorithm a very appealing solution to parallel knowledge distillation. Even better, our algorithm scales automatically on both single machine with multiple GPUs and a multi-node GPU system and this scalability is transparent to users because they do not need

to modify their hyper-parameters.

## 4 EXPERIMENTAL RESULTS

## 4.1 System Configuration and Implementation Details

## 4.1.1 Hardware Configuration

Experiments were conducted on two different systems. The first system is a single server that contains an AMD Ryzen Threadripper 2950x processor (16 physical cores with hyperthreading support for 32 threads), 4 Nvidia RTX 2080TI GPUs, and 128GB of DDR4 Memory in quad channel configuration. The second one contains multiple nodes from the NSF Chameleon system [42]. Each Chameleon node has 192GB of DDR4 Memory, 2 Intel Xeon Gold 6126 Processor (12 physical cores each with hyperthreading support for 24 threads), and a Nvidia RTX6000 GPU. These Chameleon nodes are connected as a cluster using 10Gb network.

#### 4.1.2 System Profiling Tool

A system profiling tool is developed to collect real-time information about CPU utilization, CPU power consumption as well as multiple GPUs' utilization and power consumption. To ensure the profiling tool is lightweight, we choose a sampling frequency of 1Hz, which has a negligible impact on the knowledge distillation process. The profiling for GPUs is via the Nvidia Management Library(NVML), which is already well known thus the details are skipped here. We provide more details about profiling the AMD Ryzen Threadripper processor as follows.

**Power consumption.** The power consumption data is collected from the Model Specific Register(MSR) files. We can access different registers by seeking for the MSR number as an offset. For example, we can go to each *cpunum* MSR directory and read 8 bytes starting from the offset 0xC001029A to get per CPU core energy. The package energy (i.e. total energy consumed on a single cpu chip) can be obtained from the offset 0xC001029B. Since the recorded energy value is accumulative, we measure delta energy consumption over a sampling time period to calculate the average power consumption using the following equation:

$$CPU_{avgpower} = \Delta Energy * frequency$$
(5)

**CPU utilization.** CPU usage information is obtained from the /proc/stat/ file, which holds various information about the kernel activities. To measure CPU utilization, we can sum up *CPUtime* spends on user mode and kernel mode divided by the total *CPU* time spends within a sampling interval. The average CPU usage can be calculated with the equation below:

$$CPU_{avgusage} = \frac{(\Delta CPU_{user} + \Delta CPU_{kernel})}{\Delta CPU_{total}}$$
(6)

#### 4.1.3 DNN Models

The VGG16 [43] and ResNet50 [44] are used to verify the effectiveness of our proposed parallel blockwise distillation algorithm. VGG16 has fewer layers but more parameters in each layer whereas ResNet50 has many more layers but less work is done in a single layer. For both models, we utilize the Keras applications package for implementation. When

compressing ImageNet we use the pre-trained weights. For CIFAR10 we train the teacher model from scratch. The other change made to the CIFAR10 implementation of the VGG16 teacher model is we use global average pooling to omit the fully connected layers so as not to overfit the small dataset.

#### 4.1.4 Datasets

Two datasets are selected for our experiments. CIFAR10 [45] contains 60,000 RGB images with the size of 32 x 32 pixels. These images are separated in 10 classes and each class has 5,000 images for training and 1,000 for testing. CIFAR10 has been widely used in the model compression field to quickly verify research ideas or build prototypes. ImageNet [46] contains 1.28 million training images and 50,000 validation images in 1,000 classes. This dataset is widely used on image recognition and object detection tasks to verify model performance on a large scale.

#### 4.1.5 Data Preprocessing

We utilize the tf.data library and TensorFlow Datasets for data processing and loading. Standard data augmentation (e.g. rotate, flip, and random crop) is applied to images during training. For models in the Keras applications package, we use their provided preprocess\_input() functions to normalize the input images.

## 4.1.6 Training Details

We train the CIFAR10 implementations for 30 epochs per layer (although most converged within 5-10 epochs) and fine-tune the assembled model for 20 epochs. ImageNet models use provided Keras applications and pre-trained weights. The layers are each trained for roughly the equivalent number of total steps as the CIFAR10 models, which results in about 1.5 epochs on the larger dataset. Models are then fine-tuned for 2 epochs over the full dataset when assembled. ResNet includes many 1x1 convolutional layers which are not replaced in our algorithm. During the finetuning stage of ResNet, we freeze all 1x1 convolution layers and fully connected layers so that only the replacement blocks are fine-tuned. Further implementation details can be found on our Github at https://github.com/codestar12/ Parallel-Independent-Blockwise-Distillation.

#### 4.2 Speedup and Accuracy

In this section, we demonstrate the experimental results to verify our proposed algorithm can achieve near linear speedup without compromising accuracy.

Table 3 and 4 depict the speedup and efficiency (the ratio of speedup over the number of GPUs) for VGG and ResNet when using our parallel knowledge distillation algorithm on the CIFAR10 dataset. We observe a 1.92, 2.50, and 3.53 speedup for ResNet and 1.77, 2.45, and 3.08 speedup for VGG when using two, three, and four GPUs respectively on the single AMD server with 4 GPUs. Meanwhile, we achieve even higher speedup (3.87 for 4 GPUs) and efficiency (0.97 for 4 GPUs) for ResNet running on the distributed cluster with work stealing scheduling enabled (see Table 4). Table 6 shows that our algorithm can also achieve near linear speedup (1.998, 2.92, and 3.64 for two, three, and four GPUs) when training the student VGG using the ImageNet dataset,

TABLE 3: Speedup and Efficiency of ResNet and VGG on CIFAR10 (Single AMD Server - Bin Packing Scheduling)

# of GPUs	Time (s)	Speedup	Effeciency	DNN Model
4	2749.81	3.53	0.96	ResNet
3	3876.03	2.50	0.83	ResNet
2	5060.97	1.92	0.88	ResNet
1	9693.24	1	1	ResNet
4	1274.77	3.08	0.77	VGG
3	1603.12	2.45	0.82	VGG
2	2214.57	1.77	0.89	VGG
1	3920.53	1	1	VGG

TABLE 4: Speedup and Efficiency of ResNet and VGG on CIFAR10 (Distributed Cluster - Work Stealing Scheduling)

# of GPUs	Time (s)	Speedup	Effeciency	DNN Model
4	2094.21	3.87	0.9685	ResNet
2	4064.43	1.996	0.998	ResNet
1	8113.087	1	1	ResNet
4	1556.94	2.93	0.732	VGG
2	2456.59	1.856	0.927	VGG
1	4558.57	1	1	VGG

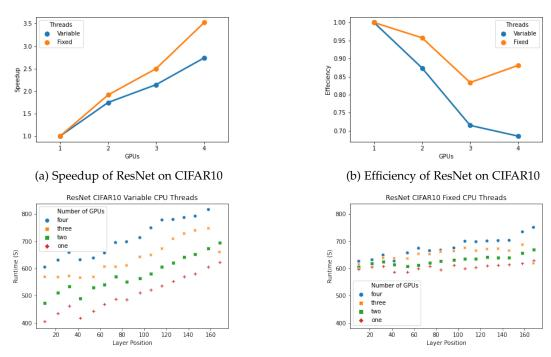
TABLE 5: Speedup and Efficiency of ResNet on ImageNet (Single AMD Server - Bin Packing Scheduling)

# of GPUs	Time (s)	Speedup	Effeciency	DNN Model
4	13871.72	2.75	0.69	ResNet
3	16893.19	2.26	0.75	ResNet
2	20895.00	1.83	0.91	ResNet
1	38171.40	1	1	ResNet

TABLE 6: Speedup and Efficiency of ResNet on ImageNet (Distributed Cluster - Work Stealing Scheduling)

# of GPUs	Time (s)	Speedup	Effeciency	DNN Model
4	9234.09	3.639	0.910	ResNet
3	11517.76	2.918	0.973	ResNet
2	16821.35	1.998	0.999	ResNet
1	33605.60	1	1	ResNet

In terms of accuracy, we compare our algorithm with the progressive blockwise distillation algorithm [19], which is the state-of-the-art knowledge distillation algorithm. Since the versions of trained VGG and ResNet models used in our experiment are different from those used in [19], the accuracy of our teacher models is not the same as the accuracy of teacher models used in [19]. For a fair comparison, we highlight the accuracy changes in the last column of Table 7, from which we can see that the accuracy drops by 3.05% for VGG when using the algorithm proposed in [19] on the CIFAR10 dataset. However, the accuracy degrades by only 0.73% for VGG and 1.59% for ResNet when using our algorithm. Table 8 shows that the accuracy of our algorithm when using ImageNet dataset decreases by merely 0.6% for VGG and even increases by 1.91% for ResNet.



(c) ResNet CIFAR10 layer runtimes with variable number of threads

(d) ResNet CIFAR10 layer runtimes with fixed number of threads

Fig. 5: Comparison of ResNet speedup when using fixed or variable number of threads to preprocess data.

TABLE 7: Comparison of Top-1 Accuracy on CIFAR10 & CIFAR100

	Model	Top-1	Accuracy Change
CIFAR10	Teacher VGG [19] Student VGG [19] Teacher VGG Ours Student VGG Ours Teacher ResNet Student ResNet	86.61% 83.56% 87.32% 86.59% 90.36% 88.77%	-3.05% -0.73% -1.59%
CIFAR100	Teacher ResNet [36] Student ResNet [36] Teacher ResNet Ours Student ResNet Ours	71.21% 70.77% 72.14% 70.53%	-0.44% -1.61%

TABLE 8: Comparison of Top-1 Accuracy on Imagenet

	Model	Top-1	Accuracy Change
ImageNet	Teacher VGG [19] Student VGG [19] Teacher VGG Ours Student VGG Ours Teacher ResNet Student ResNet	68.28% 70.28% 65.7% 65.1% 70.56% 72.47%	+2.00% -0.6% +1.91%

#### 4.3 Impact of Data Preprocessing and Hyperthreading

While training the student model on ResNet using CIFAR10 on the single AMD server, we notice that the speedup and efficiency of our algorithm are below our expectation when using three or four GPUs, as shown in the blue lines of Figure 5a and 5b. This is counter-intuitive because all hyper-parameters and the scheduling algorithm remain unchanged.

To identify the root cause of this issue, we record timing information for each layer and the entire distillation process. Figures 5c and 5d show the runtime of each individual layer with the X-axis being position in the model and the y-axis being runtime in seconds. We can observe that the time to complete the compression process for a single layer increases progressively when we add additional GPUs. Since the GPU side does not change at all, we start to investigate the preprocessing on the CPU side. It turns out that the number of allowed threads per GPU instance to prepare the image data has a large impact on speedup. More specifically, TensorFlow recommends setting num\_parallel\_call for a tf.data pipeline to tf.data.experimental.AUTOTUNE. This aims to achieve high throughput by trying to make the best possible use of available resources. It results in our fastest single GPU total runtime and layer runtime. However, when more threads (especially with hyperthreading enabled) are created to simultaneously preprocess data for multiple GPUs, these threads will fight for shared resources (e.g. cache and the same physical CPU core) and slow down the overall distillation process.

We resolve this issue by setting the number of parallel calls to a fixed number (specifically 4 in our experiments) adding the option and max\_intra\_op\_parallelism = 1. This indirectly disables hyperthreading in our system (because a maximum number of 16 threads can be created for the 16 available CPU cores) and alleviates the resource contention problem. Figure 5d plots the runtime of each layer using fixed number of threads and the orange lines in Figures 5a and 5b demonstrate the improved speedup and efficiency.

#### 4.4 Impact of Load Balancing

Another important factor that affects speedup is load balancing, which is largely determined by the characteristics of tasks and how these tasks are scheduled for execution. The naive round robin scheduling achieves good load balancing for ResNet because tasks in ResNet have similar runtimes. However, for DNNs with much fewer blocks to replace and larger variation on feature map size like VGG16, naive scheduling can seriously impact speedup. Figure 6c shows how round robin scheduling assigns the 13 VGG tasks (the number inside each task indicates its runtime in seconds) to four GPUs, from which we can clearly see that the workload of GPU0 and GPU1 is much higher than the workload of GPU2 and GPU3. On the other hand, the bin packing scheduling allocates tasks more evenly (see Figure 6d), which greatly increases the speedup of 4 GPUs from around 2.5 to 3.0 and efficiency from 0.65 to 0.8. However, bin packing scheduling requires priori knowledge about the run-time of each parallel task, which may not be available. In that case, work stealing scheduling can be used to achieve load balancing dynamically.

## 4.5 Energy savings

Energy consumption is another concern when training and compressing large DNNs. Since DNNs are often trained and evaluated frequently in production applications, even relatively small improvements in energy efficiency can lead to a large reduction in energy and carbon emission over time. In this section, we use the greenup metric to compare the energy consumption of our parallel compression algorithm with the serial implementation. Greenup was first introduced by Abdulsalam et al. in [47] and defined as follows:

$$Greenup = Energy_{serial} / Energy_{parallel}$$
(7)

Since the total energy consumption is the accumulated product of runtime over power, all factors that can affect runtime or power can influence total energy consumption. For example, the Dynamic Voltage and Frequency Scaling (DVFS) techniques have been enabled on both CPU and GPU as default settings, which constantly try to reduce power when workload drops. Other factors may have conflicting effects on runtime and power. For example, using more GPUs to achieve larger speedup will help reduce runtime but will also increase both the CPU power and GPU power.

Table 9 summarizes the total energy and greenup when running our parallel algorithm on the single AMD server using different numbers of GPUs on ResNet and VGG respectively. Our algorithm achieves a maximum of 1.29x greenup (i.e. 29% energy savings) on ResNet and a maximum of 1.19x greenup (i.e. 19% energy savings) on VGG, both when using four GPUs. The energy savings mostly come from dramatically shortened training time, like we have discussed in Table 3.

We also notice that VGG has less energy reduction than ResNet. It is partially because VGG16 has fewer tasks that can be evenly distributed on multiple GPUs, as illustrated in Figures 6 (c) and (d). As a result, GPUs that finish their

 TABLE 9: Greenup of ResNet on CIFAR10

# of GPUs	Energy (kJ)	Greenup	DNN Model
4	977.39	1.29	ResNet
3	1067.82	1.18	ResNet
2	1106.68	1.18	ResNet
1	1263.43	1	ResNet
4	893.44	1.19	VGG
3	929.30	1.14	VGG
2	950.70	1.12	VGG
1	1061.98	1	VGG

tasks much earlier would have to stay idle waiting for other GPUs to complete. In our experiments, we find that idle devices also consume a considerable amount of energy over time without contributing useful work. Moreover, since the CIFAR10 dataset is rather small for the distillation process, the overall system utilization is not high (< 60% most of the time). For distillation on larger datasets (e.g. ImageNet), the execution time of each task will be much longer and system utilization will be higher. Consequently, more energy savings are expected because the load imbalancing issue and the DVFS techniques will generate less impact on greenup.

## 5 CONCLUSIONS AND FUTURE WORK

Knowledge distillation is a promising technique to compress large deep neural networks (DNNs) by replacing the complex sub-networks in the teacher model by simplified subnetworks in the student model. However, existing knowledge distillation algorithms take long time to train. In this paper, we propose a novel parallel blockwise distillation algorithm, which can significantly reduce the training time and energy consumption of the distillation process. The experimental results running on an AMD server with four Geforce RTX 2080Ti GPUs show that our algorithm can achieve 3x speedup plus 19% energy savings on VGG distillation, and 3.5x speedup plus 29% energy savings on ResNet distillation, both with negligible accuracy loss. The speedup of ResNet distillation can be further improved to 3.87 when using four RTX6000 GPUs in a distributed cluster. In addition, our method can leverage different scheduling algorithms (e.g. bin packing or work stealing) based on the nature of the target DNNs to achieve good load balancing. More importantly, our algorithm can scale automatically and transparently when more GPUs are available without requiring users to tune their hyper-parameters.

Our current work can be further extended in two directions. First, we confirm that our method works well on the convolutional layers of VGG and ResNet in this work. We believe it can be applied more broadly and future work can be done to evaluate its effectiveness on other models or different types of layers. Second, since our method uses only local loss and does not require labeled data, we plan to further investigate if our method can work with unlabeled data and unsupervised learning.

## 6 ACKNOWLEDGEMENT

We would like to thank the anonymous reviewers for their valuable comments. The work reported in this paper is supported by the NSF Grant No. CNS-1908658, the NSF

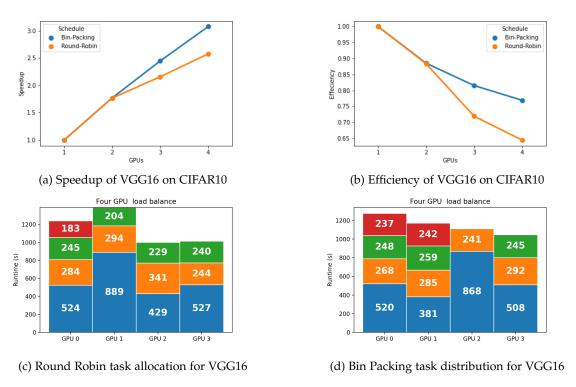


Fig. 6: Comparison of VGG16 speedup when using Round Robin or Bin Packing to schedule layers.

sponsored Chameleon system [42], and the Texas State University Research Enhancement Program. The opinions expressed in this paper are from the authors and do not reflect the views of the sponsors.

## REFERENCES

- Hajin Lim, Dan Cosley, and Susan R. Fussell. Beyond translation: Design and evaluation of an emotional and contextual knowledge interface for foreign language social media posts. In *Proceedings* of the 2018 CHI Conference on Human Factors in Computing Systems, CHI '18, page 1–12, New York, NY, USA, 2018. Association for Computing Machinery.
- [2] Yonghui Wu, Mike Schuster, Zhifeng Chen, Quoc V Le, Mohammad Norouzi, Wolfgang Macherey, Maxim Krikun, Yuan Cao, Qin Gao, Klaus Macherey, et al. Google's neural machine translation system: Bridging the gap between human and machine translation. arXiv preprint arXiv:1609.08144, 2016.
- [3] Lucas Theis, Iryna Korshunova, Alykhan Tejani, and Ferenc Huszár. Faster gaze prediction with dense networks and fisher pruning. arXiv preprint arXiv:1801.05787, 2018.
- [4] Neal Wadhwa, Rahul Garg, David E Jacobs, Bryan E Feldman, Nori Kanazawa, Robert Carroll, Yair Movshovitz-Attias, Jonathan T Barron, Yael Pritch, and Marc Levoy. Synthetic depthof-field with a single-camera mobile phone. ACM Transactions on Graphics (TOG), 37(4):1–13, 2018.
- [5] Ibraheem Alhashim and Peter Wonka. High quality monocular depth estimation via transfer learning. *arXiv preprint arXiv:1812.11941*, 2018.
- [6] Yunchao Gong, Liu Liu, Ming Yang, and Lubomir Bourdev. Compressing deep convolutional networks using vector quantization. *arXiv preprint arXiv:1412.6115*, 2014.
- [7] Jiaxiang Wu, Cong Leng, Yuhang Wang, Qinghao Hu, and Jian Cheng. Quantized convolutional neural networks for mobile devices. In *Proceedings of the IEEE Conference on Computer Vision* and Pattern Recognition, pages 4820–4828, 2016.
- [8] Vincent Vanhoucke, Andrew Senior, and Mark Z Mao. Improving the speed of neural networks on cpus. 2011.
- [9] Song Han, Huizi Mao, and William J Dally. Deep compression: Compressing deep neural networks with pruning, trained quantization and huffman coding. arXiv preprint arXiv:1510.00149, 2015.

- [10] Emily L Denton, Wojciech Zaremba, Joan Bruna, Yann LeCun, and Rob Fergus. Exploiting linear structure within convolutional networks for efficient evaluation. In Advances in neural information processing systems, pages 1269–1277, 2014.
- [11] Max Jaderberg, Andrea Vedaldi, and Andrew Zisserman. Speeding up convolutional neural networks with low rank expansions. arXiv preprint arXiv:1405.3866, 2014.
- [12] Vadim Lebedev, Yaroslav Ganin, Maksim Rakhuba, Ivan Oseledets, and Victor Lempitsky. Speeding-up convolutional neural networks using fine-tuned cp-decomposition. *arXiv preprint arXiv:*1412.6553, 2014.
- [13] Song Han, Jeff Pool, John Tran, and William Dally. Learning both weights and connections for efficient neural network. In *Conference* on Neural Information Processing Systems(NIPS), 2015.
- [14] Wonyong Sung Sajid Anwar, Kyuyeon Hwang. Structured pruning of deep convolutional neural networks. ACM Journal on Emerging Technologies in Computing Systems, 2017.
- [15] Geoffrey Hinton, Oriol Vinyals, and Jeff Dean. Distilling the knowledge in a neural network. arXiv preprint arXiv:1503.02531, 2015.
- [16] Angshuman Parashar, Minsoo Rhu, Anurag Mukkara, Antonio Puglielli, Rangharajan Venkatesan, Brucek Khailany, Joel Emer, Stephen W Keckler, and William J Dally. Scnn: An accelerator for compressed-sparse convolutional neural networks. In 2017 ACM/IEEE 44th Annual International Symposium on Computer Architecture (ISCA), pages 27–40. IEEE, 2017.
- [17] Song Han, Junlong Kang, Huizi Mao, Yiming Hu, Xin Li, Yubin Li, Dongliang Xie, Hong Luo, Song Yao, Yu Wang, et al. Ese: Efficient speech recognition engine with sparse lstm on fpga. In *Proceedings of the 2017 ACM/SIGDA International Symposium on Field-Programmable Gate Arrays*, pages 75–84. ACM, 2017.
- [18] Shijin Zhang, Zidong Du, Lei Zhang, Huiying Lan, Shaoli Liu, Ling Li, Qi Guo, Tianshi Chen, and Yunji Chen. Cambricon-x: An accelerator for sparse neural networks. In *The 49th Annual IEEE/ACM International Symposium on Microarchitecture*, page 20. IEEE Press, 2016.
- [19] Hui Wang, Hanbin Zhao, Xi Li, and Xu Tan. Progressive blockwise knowledge distillation for neural network acceleration. In *International Joint Conference on Artificial Intelligence (IJCAI)*, pages 2769–2775, 2018.
- [20] Danny Hernandez Dario Amodei. Ai and compute. In Blog post, 2018.

- [21] Emma Strubell, Ananya Ganesh, and Andrew McCallum. Energy and policy considerations for deep learning in nlp. arXiv preprint arXiv:1906.02243, 2019.
- [22] Suyog Gupta, Ankur Agrawal, Kailash Gopalakrishnan, and Pritish Narayanan. Deep learning with limited numerical precision. *Proceedings of the 32nd International Conference on International Conference on Machine Learning*, 2015.
- [23] Philipp Gysel, Jon Pimentel, Mohammad Motamedi, and Soheil Ghiasi. Ristretto: A framework for empirical study of resourceefficient inference in convolutional neural networks. *IEEE Transactions on Neural Networks and Learning Systems*, 2018.
- [24] Huizi Mao, Song Han, Jeff Pool, Wenshuo Li, Xingyu Liu, Yu Wang, and William J Dally. Exploring the regularity of sparse structure in convolutional neural networks. *arXiv preprint* arXiv:1705.08922, 2017.
- [25] Cristian Buciluă, Rich Caruana, and Alexandru Niculescu-Mizil. Model compression. In Proceedings of the 12th ACM SIGKDD international conference on Knowledge discovery and data mining, pages 535–541. ACM, 2006.
- [26] Hokchhay Tann, Soheil Hashemi, R Iris Bahar, and Sherief Reda. Hardware-software codesign of accurate, multiplier-free deep neural networks. In 2017 54th ACM/EDAC/IEEE Design Automation Conference (DAC), pages 1–6. IEEE, 2017.
- [27] Asit Mishra and Debbie Marr. Apprentice: Using knowledge distillation techniques to improve low-precision network accuracy. arXiv preprint arXiv:1711.05852, 2017.
- [28] Antonio Polino, Razvan Pascanu, and Dan Alistarh. Model compression via distillation and quantization. *arXiv preprint arXiv:1802.05668*, 2018.
- [29] Anubhav Ashok, Nicholas Rhinehart, Fares Beainy, and Kris M Kitani. N2n learning: Network to network compression via policy gradient reinforcement learning. arXiv preprint arXiv:1709.06030, 2017.
- [30] Tal Ben-Nun and Torsten Hoefler. Demystifying parallel and distributed deep learning: An in-depth concurrency analysis. In ACM Computing Surveys, 2019.
- [31] Nitish Shirish Keskar, Dheevatsa Mudigere, Jorge Nocedal, Mikhail Smelyanskiy, and Ping Tak Peter Tang. On large-batch training for deep learning: Generalization gap and sharp minima. *arXiv preprint arXiv:1609.04836*, 2016.
- [32] Dominic Masters and Carlo Luschi. Revisiting small batch training for deep neural networks. arXiv preprint arXiv:1804.07612, 2018.
- [33] A. Coates, B. Huval, T. Wang, D. J. Wu, A. Y. Ng, and B. Catanzaro. Deep learning with cots hpc systems. In *Proc. 30th International Conference on Machine Learning*, 2013.
- [34] S. Lee, S. Purushwalkam, M. Cogswell, D. J. Crandall, and D. Batra. Why m heads are better than one: Training a diverse ensemble of deep networks. *arXiv preprint arXiv:1511.06314*, 2015.
- [35] Stefanie Gunther, Lars Ruthotto, Jacob B Schroder, Eric C Cyr, and Nicolas R Gauger. Layer-parallel training of deep residual neural networks. *SIAM Journal on Mathematics of Data Science*, 2(1):1–23, 2020.
- [36] Mengya Gao, Yujun Shen, Quanquan Li, Junjie Yan, Liang Wan, Dahua Lin, Chen Change Loy, and Xiaoou Tang. An embarrassingly simple approach for knowledge distillation. arXiv preprint arXiv:1812.01819, 2018.
- [37] Akshay Kulkarni, Navid Panchi, and Shital Chiddarwar. Stagewise knowledge distillation. arXiv preprint arXiv:1911.06786, 2019.
- [38] Andrew G Howard, Menglong Zhu, Bo Chen, Dmitry Kalenichenko, Weijun Wang, Tobias Weyand, Marco Andreetto, and Hartwig Adam. Mobilenets: Efficient convolutional neural networks for mobile vision applications. arXiv preprint arXiv:1704.04861, 2017.
- [39] Cody Blakeney, Xiaomin Li, Yan Yan, and Ziliang Zong. Craft distillation: Layer-wise convolutional neural network distillation. In Proceedings of the IEEE International Conference on Edge Computing and Scalable Cloud, 2020.
- [40] Benjamin F. Maie. bin packing python library. https://pypi.org/ project/binpacking/, 2019.
- [41] Dask Development Team. Work stealing. https://distributed. dask.org/en/latest/work-stealing.html, 2016.
- [42] Nsf chameleon cloud system. https://www.chameleoncloud. org/.
- [43] Karen Simonyan and Andrew Zisserman. Very deep convolutional networks for large-scale image recognition. *arXiv preprint arXiv:*1409.1556, 2014.

- [44] Kaiming He, Xiangyu Zhang, Shaoqing Ren, and Jian Sun. Deep residual learning for image recognition. In *Proceedings of the IEEE* conference on computer vision and pattern recognition, pages 770–778, 2016.
- [45] Alex Krizhevsky, Geoffrey Hinton, et al. Learning multiple layers of features from tiny images. 2009.
- [46] Olga Russakovsky, Jia Deng, Hao Su, Jonathan Krause, Sanjeev Satheesh, Sean Ma, Zhiheng Huang, Andrej Karpathy, Aditya Khosla, Michael Bernstein, et al. Imagenet large scale visual recognition challenge. *International journal of computer vision*, 115(3):211– 252, 2015.
- [47] Sarah Abdulsalam, Ziliang Zong, Qijun Gu, and Meikang Qiu. Using the greenup, powerup, and speedup metrics to evaluate software energy efficiency. In 2015 Sixth International Green and Sustainable Computing Conference (IGSC), pages 1–8. IEEE, 2015.



**Cody Blakeney** recieved his B.S. in Computer Science from Texas State University in 2018. He is now a Ph.D Student at Texas State University. His research interests are Mobile/Edge Computer Vision and Al.



Xiaomin Li received her B.S. in Computer Science from Lanzhou University, China in 2018. She is now a Ph.D. student at Texas State University. Her research interests are mainly on green Al development, energy-efficient deep neural networks design, and machine learning implementation on recourse-constraint systems. Other than that, she also has strong backgrounds in high-performance computing, parallel programming, and GPU programming.



Yan Yan received his Ph.D. in computer science from the University of Trento and is an Assistant Professor of the Computer Science Department at Texas State University. His research interests include computer vision, machine learning, and multimedia. He has been PC members for several major conferences and reviewers for referred journals in computer vision and multimedia.



Ziliang Zong received his Ph.D. degree from Auburn University and is an Associate Professor of the Computer Science Department at Texas State University. His research interests include energy-efficient computing and systems, big data analytics, machine learning, and edge computing. He serves as the Associate Editor of the Sustainable Computing Journal, co-chairs and committee members of numerous conferences and workshops, and reviewers for referred journals and conferences in high performance

computing, green computing, and edge computing.