FinnSentiment – A Finnish Social Media Corpus for Sentiment Polarity Annotation

Krister Lindén

Tommi Jauhiainen

Sam Hardwick

December 7, 2020

University of Helsinki {krister.linden,tommi.jauhiainen,sam.hardwick}@helsinki.fi

Abstract

Sentiment analysis and opinion mining is an important task with obvious application areas in social media, e.g. when indicating hate speech and fake news. In our survey of previous work, we note that there is no large-scale social media data set with sentiment polarity annotations for Finnish. This publications aims to remedy this shortcoming by introducing a 27,000 sentence data set annotated independently with sentiment polarity by three native annotators. We had the same three annotators for the whole data set, which provides a unique opportunity for further studies of annotator behaviour over time. We analyse their inter-annotator agreement and provide two baselines to validate the usefulness of the data set.

1 Introduction

Sentiment analysis and opinion mining is an important task that has its roots in market analysis where the market sentiment may determine the direction of the stock market. Customer sentiment analysis has gained traction in commercial product and brand name monitoring. With an increasing use of social media, opinion mining has an obvious application area in indicating hate speech and fake news.

An abundance of research has gone into sentiment analysis and data set creation in various languages. In Section 2, we give a brief overview of the situation in various languages. Lately, shared tasks in sentiment research have become common place in various data genres. In Section 3, we in particular look at research using or creating Finnish sentiment data and find that a large data set for Finnish social media polarity sentiment data is lacking.

To remedy the situation, we picked 100,000 random sentences from a leading Finnish social media site – Suomi24. A brief inspection found that

most of the data would likely be neutral, so to save manual annotation time we bootstrapped the procedure by creating two external methods for indicating the likely sentiment of all the sentences as described in Section 4. We picked half of the data to be manually annotated from sentences with sentiment indications that both methods agreed on and the rest of the data from the remaining portions of the data set. We selected 27,000 sentences and divided them into 9 work packages as outlined in Section 5.

We used three Finnish native speakers as manual annotators of the data set. After an initial training session, the annotators were instructed to work individually. They all received the same data packages with 3,000 sentences for which to indicated a positive, negative or neutral sentiment. All work packages were completed by all three annotators, and in Section 6, we analyse the individual sentiment indications over time as well as their mutual agreement. We also take a closer look at some examples on which the annotators disagree. As described in Section 7, based on the annotator indications for each sentence in the data set, we provide the majority vote and a derived 5-grade sentiment scale often used in shared tasks. We split the data into 20-folds for performing cross-validation. Finally, we describe the file format in which each sentence and the scores are provided.

To demonstrate the usefulness of the data set, we perform two baseline experiments with the data set in Section 8. We use one lexicon-based method, which is independent of the data set, and one neural network based model, which we train on our data set and use cross-validation for testing. We also perform some initial analysis of where the models diverge from the human analysis, and conclude the paper with a discussion and conclusion in Section 9.

2 Previous work

For an introduction to sentiment analysis, we refer the reader to the survey by Pang and Lee in 2008. Their work was followed by Liu (2012), who gives an in-depth introduction to sentiment analysis and opinion mining and presents a comprehensive survey of all important research topics up until 2012.

Feldman (2013) reviews some of the main research questions for sentiment analysis. In 2014, Medhat et al. (2014) surveyed the algorithms and applications for sentiment analysis. Their intention was to update the earlier work and give newcomers a panoramic view of the field. They also categorize the available benchmark data sets at the time. Later, also Ravi and Ravi (2015) give a survey on opinion mining and sentiment analysis and list publicly available data sets known to them.

Later additions to surveys concerning sentiment analysis have been made by Giachanou and Crestani (2016), who discuss sentiment analysis for Twitter, and by Zhang et al. (2018), who make a survey of deep learning techniques used in sentiment analysis. Mäntylä et al. (2018) present a computerassisted review of the evolution of sentiment analysis analyzing 6,996 papers from Scopus.

Out of this vast number of articles, we have ourselves collected information concerning some of the previously published sentiment annotated data sets. These lists function as an easy access point to data sets available for different languages.¹ In Section 2.1, we describe language specific data sets and in Section 2.2 multilingual data sets.

2.1 Language specific data sets for sentiment analysis

In this Section, we first introduce data sets for English as English has the largest variation. We then briefly mention data sets in other languages in alphabetical order according to language.

Bostan and Klinger (2018) compare several **English** emotion corpora in a systematic manner. They perform cross-corpus classification experiments using the available data sets, some of which are mentioned next. Wiebe et al. (2005) describe a 10,000-sentence corpus in English annotated with opinions, emotions, sentiments, etc. From these sentences, they annotated "direct subjective frames", 1689 in total, with values positive (8%), negative (23%), both (<1%), or neither (69%). The corpus was collected as part of the Multi-Perspective Question Answering (MPQA) workshop. Deng and Wiebe (2015) present an entity/event-level annotation scheme for the MPQA 2.0 corpus (Wilson, 2008) and use it to create the MPQA 3.0 corpus. For the SemEval-2007 Task 14: Affective Text, Strapparava and Mihalcea (2007) made available a manually annotated set of 1,250 news headlines. Kessler et al. (2010) describe a large data set consisting of blog posts in English annotated with sentiment expressions, among others. Maas et al. (2011) introduce a data set of 50,000 movie reviews from IMDB. Saif et al. (2013) present a manually annotated data set of tweets called STS-Gold. The tweets for the data set were randomly collected from a larger corpus of tweets. As part of the Concept Level Sentiment Analysis challenge, Recupero and Cambria (2014) introduce a manually labeled data set in English. The data set includes 2,322 sentences tagged either as negative or positive. Takala et al. (2014) annotated a collection of financial news samples from the Thomson Reuters news wire. The collection included 297 documents and over 9,000 sentences. Liu et al. (2019) introduce DENS, a data set for emotions of narrative sequences. They used Amazon Mechanical Turk to crowd-source the annotations of Plutchik's eight core emotions (Plutchik, 1980). Demszky et al. (2020) published a manually annotated

¹The newest data set descriptions for a language usually refer to the older ones and are findable, e.g. using Google Scholar.

data set of 58,000 Reddit comments using 27 emotion categories in addition to neutral.

Abdulla et al. (2014) present a manually annotated data set for Arabic.

Ku et al. (2007) annotated a set of documents from the NTCIR CIRB020 and CIRB040 traditional **Chinese** test collections (Sasaki et al., 2007). Each sentence of the 843 documents was tagged with information relating to 32 different topics and in case of opinions, their polarities. All together 11,907 sentences were tagged. Each sentence was annotated by three annotators with respect to being *positive*, *negative*, or *neutral*. Ku et al. (2010) constructed the Chinese Opinion Treebank. It contains 18,782 sentences, which are annotated as positive, neutral or negative in addition to other annotations.

Apidianaki et al. (2016) describe data sets for aspect-based sentiment analysis in **French**.

Clematide et al. (2012) describe a publicly available reference corpus for sentiment analysis in **German**.

Boland et al. (2013) introduce an annotated data set for German product reviews. Ruppenhofer et al. (2014) present the German sentiment analysis data set used in the GESTALT shared task.

Szabó et al. (2016) present a manually annotated sentiment corpus for **Hungarian**.

Bosco et al. (2013) and Bosco et al. (2015) present Senti-TUT, a corpus of tweets in **Italian** annotated with sentiment polarity. They used five separate tags in annotation: positive, negative, ironic, mixed, and objective (neutral). Basile et al. (2014) present the data set used in Evalita 2014 SENTIment POLarity Classification Task and Barbieri et al. (2016) and Basile et al. (2016) present the 2016 edition of the task. The task focused on sentiment classification of Italian tweets. Stranisci et al. (2016) present a linguistic resource for sentiment analysis in Italian.

Tokuhisa et al. (2008) collected 1.3 million **Japanese** texts from the Internet using an emotion lexicon and lexical patterns.

Shin et al. (2012) and Shin (2013) describe the work of constructing a sentiment corpus for **Korean**. Jang et al. (2013) introduces a sentiment analysis corpus for Korean. Chae et al. (2016) describe the methodology for constructing MUSE, a sentiment-annotated corpora for Korean created from the social-web.

Velldal et al. (2018) describe the **Norwegian** Review Corpus (NoReC) for training and evaluating models for document-level sentiment analysis. Mæhlum et al. (2019) present a Norwegian data set for fine-grained sentiment analysis.

Hosseini et al. (2018) describe a sentiment analysis corpus for **Persian**. The corpus containing more than 26,0000 sentences is annotated on the document-, sentence-, and entity/aspect-level.

Carvalho et al. (2011) introduce *SentiCorpus-PT*, a corpus of 2,795 online news comments comprising approx. 8,000 sentences in **Portuguese**. de Arruda et al. (2015) describe a corpus in Brazilian Portuguese annotated with paragraph polarity.

Koltsova et al. (2016) describe a publicly available **Russian** test collection with sentiment markup and a crowd-sourcing website for such markup. Rogers et al. (2018) present RuSentiment, a data set for sentiment analysis of social media posts in Russian.

Navas-Loro and Rodríguez-Doncel (2019) provide a survey of **Spanish** corpora for sentiment analysis.

Grubenmann et al. (2018) describe the **Swiss German** SB-CH corpus with sentiment annotations.

Cuo et al. (2017) introduce TSTD, a data set for **Tibetan** sentiment analysis consisting of 10,000 tweets classified as positive, negative, and neutral.

Omurca et al. (2017) describe a **Turkish** sentiment analysis corpus annotated at sentence level.

2.2 Multilingual data sets for sentiment analysis

In this Section, we first present some multilingual sentiment analysis related shared tasks and their data sets. Then, we list some other multilingual data sets in chronological order grouped by the domain of the texts.

Seki et al. (2007, 2008, 2010) give overviews of the **Opinion Analysis Pilot Tasks at the NT-CIR Workshops**.

Nakov et al. (2013, 2019) and Rosenthal et al. (2014, 2015, 2017) describe the data sets used in **SemEval Sentiment Analysis in Twitter** tasks 2013-2017. Nakov et al. (2016) describe how the data sets were created for the 2013-2015 editions of the task. Pontiki et al. (2014, 2015, 2016) describe training and test data sets for the **SemEval task: Aspect Based** Sentiment Analysis 2014-2016. In 2016, there were 39 data sets for 8 languages. Ghosh et al. (2015) introduce the data set used in **SemEval-2015** Task 11: Sentiment Analysis of Figurative Language in Twitter.

Hänig et al. (2014) present PACE, a multilingual evaluation corpus for phrase-level sentiment analysis. The corpus contains 2,000 posts from English and German Internet forums.

Klinger and Cimiano (2014) introduce the Bielefeld University Sentiment Analysis Corpus for German and English (USAGE) containing **product reviews** from Amazon. Jiménez-Zafra et al. (2015) present a manually annotated multi-lingual data set of hotel reviews.

Uryupina et al. (2014) present SenTube, a data set of **YouTube comments** annotated with sentiment polarity. The corpus includes English, Italian, Spanish, and Dutch. Roman et al. (2015) describe an annotated corpus for **dialogue summaries** in English and Portuguese.

Rei et al. (2016) introduce a multilingual **Twitter corpus** which includes annotation on sentiment polarity on the message-level. These tweets in German, Italian, and Spanish were also annotated with Part-of-Speech and Named Entity information.

3 Previous research in or using Finnish language sentiment analysis

In this Section, we present the previous research and data sets used on sentiment analysis for Finnish.

Tiia Leuhu's master's thesis (Leuhu, 2014) is the earliest work we have identified that discusses automatic sentiment analysis for the Finnish language. Tweets in Finnish were manually annotated so that the collection consisted of 700 tweets in each of the three categories: positive, neutral, or negative. Using 10% of the data for testing, she evaluated three machine learning algorithms: k-nearest neighbor, multinomial naïve Bayes, and random forest. Naïve Bayes proved to be the best algorithm for sentiment classification attaining the accuracy of 0.84. The annotated data set was not published.

Paavola and Jalonen (2015) used sentiment analysis in order to detect trolling behavior in tweets in Finnish during the 2014 Ukrainian crisis. They used a social media analysis tool developed in the NEMO project detecting the polarity (positive-neutral-negative) of the messages. The tool uses pre-defined positive and negative words and emoticons together with decision-tree and logic regression. The work was continued by Paavola et al. (2016a,b) who analyzed Finnish tweets during the Syrian refugee crisis in order to detect bots. The tool is not currently available.

Ohman et al. (2016) used the NRC Word-Emotion Association Lexicon (Mohammad and Turney, 2013) to study the preservation of sentiments in translation in the Opensubtitles parallel corpus of movie subtitles (Lison and Tiedemann, 2016) as well as the Europarl corpus in OPUS (Tiedemann, 2012). The wordemotion association lexicon was used to label sentences with one of the eight core emotions from Plutchik's wheel (Plutchik, 1980) in addition to being generally negative or positive. The language pairs investigated were English - Finnish, English - Swedish, and Spanish - Portuguese. Using manually annotated sentences, they found that the Spanish - Portuguese pair has a higher cross-language agreement than the other two pairs.

Ohman and Kajava (2018) and Ohman et al. (2018) introduce a webbased annotation tool called *Sentimentator*.² Sentimentator uses a tendimensional model based on Plutchik's core emotions. Annotating sentences

²https://github.com/Helsinki-NLP/sentimentator

using a ten dimensional scheme requires more reflection from the annotator than simply tagging the sentence as positive, negative, or neutral. The authors set out to solve this by gamifying the process. In order to avoid domain bias, they set out to annotate the texts at sentence-level without a larger context as suggested by Boland et al. (2013). They used the Opensubtitles data set from OPUS with an initial focus on English and Finnish.

Kajava (2018) and Kajava et al. (2020) investigated sentiment preservation in translations and transfer learning. Continuing the utilization of the Opensubtitles corpus, they used English sentences as the source and their Finnish, French, and Italian translations as targets. Each sentence was labeled with one of the Plutchik's core emotions using the Sentimentator annotation tool (Ohman and Kajava, 2018). Once labeled, the English sentences were exported from Sentimentator and manually revised by a native English speaker who removed ambiguous or neutral sentences from the data set. The translations of the remaining sentences in Finnish, French, and Italian were similarly annotated by competent speakers, two for each language, and labeled with exactly one of the core emotions according to the speakers own judgment. The categorization of each sentence as negative or positive was then derived from these labels. In total, the data set consists of 6,427 sentences for each language. Cohen's Kappa coefficient was used as a measure for inter-annotator reliability (Cohen, 1960). The sentiment preservation accuracy between English sentences and the translated sentences ranged from 0.82 for Italian to 0.86 for Finnish, indicating that sentiment is quite well preserved in translations. Kajava (2018) also created an evaluation data set with training and testing partitions and evaluated four machine learning classification algorithms: multilayer perceptron (MLP), multinomial naïve Bayes (MNB), support vector machine (LinearSVC), and maximum entropy (MaxEnt).³ Depending on the language, the best classification results were given by MNB, LinearSVC, or MaxEnt classifiers.

Ohman (2020) presents a continuation of the work using Sentimentator and the OPUS Movie Subtitle parallel corpus to annotate individual subtitle lines with Plutchik's core sentiments. She especially focuses on describing and evaluating the annotation process in detail. The result of the annotation work was over 56,000 annotated sentences in Finnish, Swedish, or English by roughly 100 separate annotators. Öhman et al. (2020) published the XED data set with 25,000 Finnish and 30,000 English sentences annotated with Plutchik's core emotions.⁴ This is the largest data set release from the Helsinki-based research group so far continuing the work with Sentimentator (Öhman and Kajava, 2018) and open movie subtitle data from OPUS (Tiedemann, 2012). In addition to Finnish and English, the release includes projected annotations for 30 other languages. Öhman (forthcoming) is cur-

 $^{^3 \}rm The \ data \ is \ available \ at \ https://github.com/cynarr/MA-thesis/tree/master/data-raw <math display="inline">^4 \rm https://github.com/Helsinki-NLP/XED$

rently preparing manually verified versions of Finnish sentiment and emotion lexicons originally published by Mohammad and Turney (2013).

Jussila et al. (2017) investigated the reliability of two sentiment analysis tools for Finnish when compared with human evaluators. The two analysis tools were the SentiStrength (Thelwall et al., 2010, 2012) and the Nemo Sentiment and Data Analyzer (Paavola and Jalonen, 2015). The Nemo Sentiment and Data Analyzer tool can also be used to collect tweets and it was used to collect a set of 509 tweets in Finnish. Two human annotators independently classified each of the tweets as positive, negative, or neutral. The Nemo Sentiment Analyzer can use one out of two separate algorithms to analyze sentiments: logistic regression and random forest. The SentiStrength returns the strength of positive and negative sentiment of the text on a scale from one to five. The values given by the three algorithms were used to classify the tweets as positive, negative, or neutral. The automatic classifications were then compared with the classifications of two human annotators. They used Krippendorff's alpha (Krippendorff, 2011) for evaluating the inter-annotator agreement and reliability of the annotations. The annotated data set was not published.

Kaustinen (2018) used a Finnish data set with 14,332 movie reviews rated from 1 to 10. The data was gathered from leffatykki.com on November 2017. He investigated what kind of effect linguistic differences between English and Finnish have on sentiment analysis.

Nukarinen (2018) used deep learning, Long Short-Term Memory (LSTM) recurrent neural networks, in experimenting with sentiment analysis in Finnish. For his experiments, he gathered over 50,000 product reviews from www.verkkokauppa.com. When classifying into categories from one to five, his classifier achieved an overall accuracy of 53.6%.

Einolander (2019) analyzed textual customer feedback from Telia Finland. Several classification models were compared and a deep learning model utilizing LSTM networks performed the best.

Vankka et al. (2019) implemented polarity lexicons for Finnish. They used reviews written in Finnish from the Trustpilot and TripAdvisor websites. The reviews were rated with values from 1 to 5. They created a hybrid algorithm using the polarity lexicons together with word embeddings. They found that using the headlines of the reviews instead of their content was less noisy as the content often describes both negative and positive sides of the reviewed item. The corpus they used is not currently available.

According to our review, currently the only available Finnish language data sets with manual sentiment annotations are those published by Kajava (2018) and Öhman et al. (2020) based on movie subtitles.

4 Preliminary Sentiment Annotations

Prior to our current work, we implemented a CNN sentence classifier (Kim, 2014) for classifying texts for sentiment polarity, and trained this architecture on two data sets: a collection of product reviews scraped from online web stores, and sentences from the *Suomi24* corpus containing emoticons. Emoticons were used as distant supervision similar to Read (2005), Pak and Paroubek (2010), and Abdul-Mageed and Ungar (2017). We pretrained word embeddings for the model with word2vec (Mikolov et al., 2013).

4.1 Product Review-based Annotator

The product reviews contained a review text and a star rating, from 1 to 5 stars, reflecting total product satisfaction. We mapped this rating to a three-way sentiment classification by assigning 3 as neutral, < 3 as negative and > 3 as positive.

4.2 Smiley-based Annotator

We took the intentionally naïve approach of directly taking a very limited interpretation of smileys as cues of sentiment in sentences. Those texts containing only positive smileys were assessed as positive, texts containing only negative smileys were assessed as negative and texts containing neither were assessed as neutral. Texts containing both positive and negative smileys were entirely discarded.

4.3 Applying the pre-annotators

These tools were initially tested by external users, but their reliability were deemed rather low. For some tasks like psychological priming experiments, the analyzer based on product reviews was felt to correlate better with human evaluations. This lead us to embark on a more extensive manual effort to annotate social media sentences with sentiment polarity. However, despite some social media discussions being inflamed, much of the text is still rather neutral, so to use the human annotation effort efficiently, we decided that the preliminary sentiment analyzers could be used to weed out some of the neutral sentences and raise the odds that there was at least a considerable number of sentences with sentiment polarity in the data to be given to the human annotators.

5 Corpus

The original corpus consists of sentences from the social media site Suomi24⁵ which is available as a corpus through the Language Bank of Finland. From this corpus we randomly selected sentences and pre-annotated them with the pre-annotators for screening purposes. Based on the pre-annotations, we composed a corpus that was likely to have a higher proportion of non-neutral sentences which were annotated by human annotators for sentiment polarity.

5.1 Text Selection Procedure

First, we built a pre-selection corpus of 100,000 random sentences from the *Suomi24* corpus (data set release 2017H2 by Aller Media Ltd. (2019)), without filtering on the basis of length or other criteria.

We pre-evaluated our sample with our two automatic annotators, *Prod*uct review and *Smiley*, and selected the sentences for human evaluation based on this pre-evaluation. The sentences in the pre-selected corpus were classified by the automated annotators as shown in Table 1.

	Smiley		
	POS	NEUTR	NEG
POS	4,861	24,984	895
Product review NEUTR	$3,\!007$	$18,\!914$	1,891
NEG	4,494	$35,\!274$	$5,\!680$

Table 1: Distribution of pre-selected sentences

The automated pre-evaluation annotators completely agreed on 29,455 sentences, slightly disagreed (one was neutral and the other was not) on 65,156 sentences and strongly disagreed on 5,389 sentences.

This pre-selection corpus was then divided into four categories, which were used for selection into the final corpus in desired proportions. Well aware that annotating may sometimes be a time-consuming task, we also wanted to divide the work into work packages for the human annotators to let them feel that they had made visible progress when a work package had been completed. In each work package of 3,000 sentences, we included sentences evaluated by both our automated pre-evaluation annotators, of which

- 500 had an agreed on positive sentiment,
- 500 had an agreed on neutral sentiment,
- 500 had an agreed on negative sentiment, and

⁵www.suomi24.fi

	Smiley		
	POS	NEUTR	NEG
POS	4,500	4,797	170
Product review NEUTR	573	4,500	356
NEG	869	6,735	4,500

Table 2: Distribution of selected sentences

• 1,500 on which the automated annotators disagreed

As a result, the sentiment corpus of 27,000 sentences had 4,500 sentences with potentially positive, neutral, and negative evaluations each, respectively, and 13,500 sentences with potentially no clear sentiment polarity. The corpus with potentially enriched polarity data had the distribution shown in Table 2.

The 27,000 sentences comprised a total of 346,937 tokens and 2,052,900 (Unicode) characters, which is an average of 12.8 tokens per sentence and 76 characters per sentence.

5.2 Annotators and annotation schema

The annotators were students of language technology at the University of Helsinki. They were, however, unaccustomed to sentiment annotation, and we determined that in the interest of being able to obtain a sufficiently large corpus in a reasonable amount of time, it would be best to perform only a three-way annotation: positive, negative and neutral. Following Boland et al. (2013) and Öhman and Kajava (2018) we decided that the sentences would be annotated without context.

5.3 Annotation Process

We assigned the 9 work packages of 3,000 sentences to each of our annotators. As described, each package contained the same distribution of sentences from our pre-selection categories, but the sentences within each package were randomly shuffled, i.e. the sentences from each category did not appear consecutively. The work packages given to each annotator were identical.

After a brief initial meeting, the annotators worked independently of each other. They used a spreadsheet program to input their single-character annotation in column A for the sentence in column B.

There was no schedule set except a final deadline, and the bulk of the annotations was performed closer to the deadline than the beginning of the project.

To kick off the annotation task, we invited the annotators to a briefing. We described the task and advised the annotators that human agreement in this task is normally in the 70% range. We explained that since the sentences were being presented out of context, it would not always be possible to judge the intended sentiment accurately, but they should avoid *overthinking* and make a quick judgement call as to whether sentiment was either explicitly present or overwhelmingly likely in context.

After some discussion, the annotators did a trial run of 100 sentences to make sure they had some shared understanding of the task. We went over these annotations together.

6 Analysis of the Annotations

To see how well the annotation schema was adhered to and how the perception of sentiment may vary between individuals, we look at the overall distribution of sentiment ratings, make an overview of the annotations by individual for each sentence in the corpus over time, and finally look at some annotated examples where the annotators totally agreed or disagreed.

6.1 Distribution of annotations

In Table 3, we see the corpus distribution of perceived sentence polarity for each annotator. Both annotators A and B find more negative than positive statements whereas annotator C finds a roughly equal amount of them. In Figure 1, we see a tendency that is consistent for all three annotators over time, i.e. the number of statements perceived to be neutral grows towards the end of the task, but their ratio of positive vs. negative remains largely the same.

Annotator	Positive	Neutral	Negative	Pos-neg ratio
Α	4,576~(17.0%)	15,927~(59.0%)	6,497~(24.1%)	70.4%
В	3,267~(12.1%)	18,459~(68.4%)	5,274~(19.5%)	61.9%
\mathbf{C}	2,118~(7.8%)	22,954 (85.0%)	1,928~(7.1%)	109.9%
Average	3,320~(12.3%)	19,113~(70.8%)	4,566~(16.9%)	72.2%

Table 3: Distribution of annotations

6.2 Inter-Annotator Agreement

We computed *agreement*, i.e. how often annotators made the same annotation, *strong disagreement*, i.e. how often one annotator annotated a sentence as positive and another as negative, and *Krippendorff's alpha* (Krippendorff, 2011).

Krippendorff's alpha is convenient because it generalises to scoring the agreement between more than two annotators. Because the human annotators had the task of making a categorical judgement, rather than using

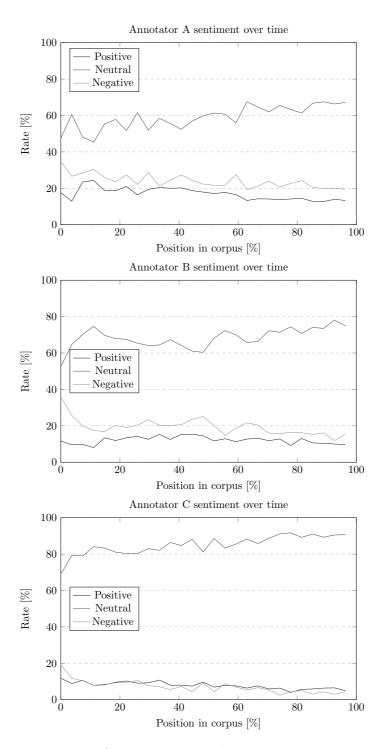


Figure 1: Annotator-assigned sentiment over time

a finer scale, we have used the nominal level of measurement in calculating Krippendorff's alpha, meaning that all disagreements have the same weight, whether between negative and neutral or between negative and positive.

		А				
	POS	NEUTR	NEG			
POS	$2,\!651$	552	64			
B NEUTR	$1,\!621$	$14,\!109$	2,729			
NEG	304	1,266	3,704			
		А				
	POS	NEUTR	NEG			
POS	1,868	133	177			
C NEUTR	$2,\!631$	$15,\!571$	4,752			
NEG	77	223	$1,\!628$			
		В				
	POS	NEUTR	NEG			
POS	1,619	310	189			
C NEUTR	$1,\!641$	17,779	$3,\!534$			
NEG	7	370	$1,\!551$			

In Table 4, we see how the annotators agreed, on the data set level.

-

Table 4: Coincidence matrix of annotator pairs

In Table 5, we calculated the agreement, strong agreement and Krippendorf's alpha between the annotators on the data set level.

Annotators	Agreement	Strong disagreement	Krippendorff's alpha
\mathbf{A} and \mathbf{B}	20,464~(75.8%)	368~(1.4%)	0.54
\mathbf{A} and \mathbf{C}	19,067~(70.6%)	194~(0.7%)	0.34
${f B}$ and ${f C}$	20.949~(77.6%)	196~(0.7%)	0.44
$\mathbf{A}, \mathbf{B} \text{ and } \mathbf{C}$	$16,866\ (62.5\%)$	505~(1.9%)	0.44

 Table 5: Annotator agreements

Out of the 505 instances of strong disagreement among human annotators, 252 were cases where each of the three possible annotations was selected by an annotator, meaning that in these cases there was no majority opinion.

6.3 Inter-Annotator Agreement Timeline

Figure 2 shows how the inter-annotator agreement developed over time. When more than half of the corpus had been annotated, there seems to be more agreement between the annotators whereas their agreement on sentence polarity is less in the initial part of the corpus.

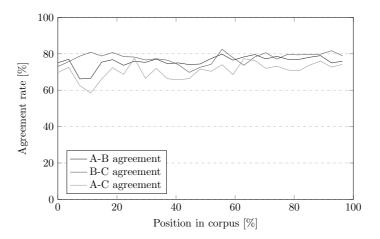


Figure 2: Annotator agreement over time

6.4 Some example annotations

To illustrate the content of the corpus and the task that the annotators were faced with, we provide some examples from the corpus of some cases we consider indicative of non-obvious choices made by the annotators.

All human annotators tended to agree on a positive sentiment when the sentence contained only a positive assessment of something, whether the commentator's mood, some topic of conversation, or another commentator, even if the sentiment was only a minor part of the comment:

"no mielestäni kuulostat mielenkiintoiselta, olen itse samankaltaisista asioista kiinnostunut nainen, en pidä baareista, kesällä kun on vapaata olen mieluummin puistossa tai rannalla, mutta puistoista lähden sitten siinä vaiheessa kun muut tulevat sinne ryyppäämään."

Well, I think you sound interesting, I'm a woman interested in similar things, I don't like bars, in the summer when I have spare time I prefer to spend time in a park or on the beach, but I leave the parks when other people get there to booze.

A pos, B pos, C pos

Annotators also agreed on the positive sentiment of sentences in cases where there was a clear and unambiguous expression of tone, by using words indicating politeness or smiley faces. Eg:

"Kiitos kaikille vastaajille!"

Thanks to everyone who replied!

A pos, B pos, C pos

Here is a positively annotated case with no explicitly positive content, but which is conciliatory in tone:

"Itse asiassa pystymetsäläiset ja kruunuhakalaiset on ihan yhtä hyvää jengiä, ei tee tiukkaa."

Actually people from the countryside and the city are just as good people, no doubt.

A pos, B pos, C pos

This direct statement of the commentator's own satisfaction with his situation was annotated as positive:

"Joo kyllä itse olen ihan tyytyväinen palkkaani."

Yeah, I'm quite satisfied with my salary.

A pos, B pos, C pos

Negative mood, even when not directly indicating sentiment, was annotated as negative, as in the following example which all human annotators marked as negative:

"Nuku hyvin, Viivuska :'(♡"

Sleep well, Viivuska :'(\heartsuit

A neg, B neg, C neg

This comment indicating that an argument is taking place was annotated as negative:

"Missä kohtaa olen sinua nimitellyt?"

Where exactly did I call you names?

A neg, B neg, C neg

Some annotations, such as this negative one, require considerable knowledge about the world to interpret and assess:

"Vihreä puolue ei ole edustanut vihreitä arvoja enää ainakaan puoleen vuosikymmeneen."

The green party hasn't represented green values for at least half a decade.

A neg, B neg, C neg

Annotators selected differing annotations especially in cases where multiple sentiments were expressed, as in this case where each of positive, negative and neutral sentiments were selected:

"Haastattelu meni tosi hyvin ja portfolioon olen panostanut paljon mutta en siltikään usko että pääsen koska en ole käynyt lukiota eikä ne mielellään ota meikäläisiä :/"

The interview went really well and I put a lot of work into my portfolio but I still don't think I'll get in because I didn't go to secondary school and they don't like to pick people like us :/

A pos, B neg, C neu

7 Data Set

Based on the annotations we had obtained, we proceeded to create two gold standard data sets of the annotations. One took the majority vote of the annotations and the other derived a 5-grade scale that is often used in shared tasks.

7.1 Majority vote

The easiest way to form a gold standard of a polarity annotated corpus of three annotators is to take the majority polarity of the manual annotators, and give a neutral reading for cases where all the annotators disagree. The distribution of the majority vote is shown in Table 6 and the distribution over time is shown in Figure 3.

	#
Positive	3,066~(11.4%)
Neutral	19,825~(73.4%)
Negative	4,109~(15.2%)

Table 6: Majority vote distribution

7.2 Derived Categories (1-5)

For compatibility with other sources, we also report sentiment on a 1-5 scale for each sentence. With +1 signifying positive sentiment, -1 signifying negative sentiment and 0 signifying neutral sentiment by a human annotator, we sum the three human scores and map them to the 1-5 scale according to Table 7. This is illustrated in Figure 4.

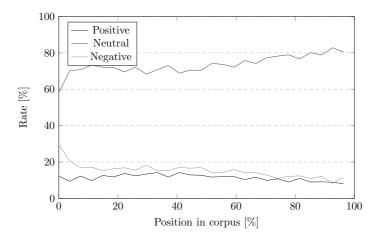


Figure 3: Majority vote sentiment over time

Sum of evaluations in this corpus	Derived category	Number in corpus
-3	1	1,387~(5.1%)
-2 or -1	2	6,422~(23.8%)
0	3	14,195~(52.6%)
1 or 2	4	3,460~(12.8%)
3	5	$1,536\ (5.7\%)$

Table 7: Derived score distribution

7.3 Splitting the data set

We created a split of the data to enable a 20-fold cross-validation corresponding to randomly shuffling the sentences and splitting them into 20 equally-sized portions. In each validation run, a different 5% section can be used for testing, another for development and the remaining 90% as training data. In the gold standard data file, we indicate which split each sentence ended up in for comparability with our test results. If a cross-validation with fewer splits is preferred, one can simply use several splits for testing and development and the remaining portions for training.

7.4 File Format

The corpus is available in a utf-8 encoded TSV (tab-separated values) file with columns as indicated in Table 8. In the table, *split* refers to the cross-validation split to which a sentence belongs, and *batch* to the work package the sentence belongs to. Indexes to the original corpus are strings consisting of a filename, like comments2008c.vrt, a space character, and a sentence id number in the file.

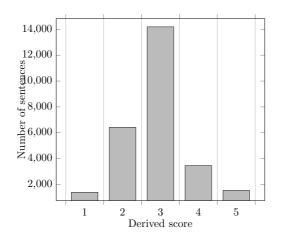


Figure 4: Derived score sentiment over time

Column #	Column name	Range / data type
1	A sentiment	[-1, 1]
2	B sentiment	[-1,1]
3	C sentiment	[-1, 1]
4	majority value	[-1,1]
5	derived value	[1,5]
6	pre-annotated sentiment smiley	[-1,1]
7	pre-annotated sentiment product review	[-1,1]
8	split $\#$	[1, 20]
9	batch $\#$	[1, 9]
10	index in original corpus	Filename & sentence id
11	sentence text	Raw string

Table 8: Data set format

8 Initial Experiments with the data set

To evaluate the usefulness of the gold standard data set with a majority vote and the derived scores of the manually annotated corpus, we tested the data set with SentiStrength (Thelwall et al., 2010) which is a lexiconbased sentiment analysis program using word lists for various languages. It also has word lists for Finnish. To evaluate the performance of our baseline CNN architecture on different splits of the data set, we used the 20-fold cross-validation split to train separate models.

8.1 Evaluation Measures

As evaluation measures, we use agreement, strong agreement and Krippendorf's alpha as indicators of inter-annotator agreement.

8.2 Testing a lexicon-based model

We obtained the SentiStrength (Thelwall et al., 2010) rule-based sentiment analysis program and word lists for analysing Finnish texts from its authors. It provides for each sentence both a positive and negative sentiment score between 1 and 5. Taking $score = score_{positive} - score_{negative}$, we convert between scales to be compatible with the majority vote and the derived score. The conversion to polarity sentiment is shown in Table 9.

score	Polarity sentiment
< 0	Negative
0	Neutral
> 0	Positive

Table 9: Sentistrength conversion to polarity sentiment

We obtained the results displayed in Table 10 and illustrated in Figure 5.

Annotator	Positive		Neutral		Negative		os-neg ratio					
SentiStrength	7,163~(26.5%)	17,586~(65.1%) 2		17,586~(65.1%) 2		17,586 (65.1%) 2,		$2,251 \ (8.3\%)$			318.2%	
Annotators			Agreement		Strong		Krippendor	:ff's				
					disagreement		alpha					
SentiStrength and Majority vote		17,248 (63.9%	$(,248 \ (63.9\%) \ 1,133 \ (4.2\%)$		0.23							

Table 10: SentiStrength polarity distribution and majority vote agreement

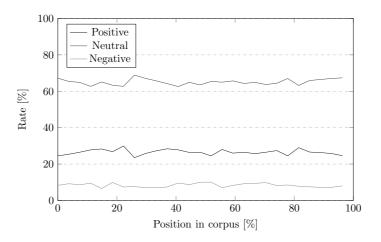


Figure 5: SentiStrength polarity sentiment over time

The conversion of SentiStrength scores to derived score is shown in Table 11.

We obtained the results displayed in Table 12 and illustrated in Figure 6.

score	Derived score
$-4 \leq score \leq -3$	1
$-2 \leq score \leq -1$	2
score = 0	3
$1 \leq score \leq 2$	4
$3 \leq score \leq 4$	5

Table 11: SentiStrength conversion to derived score

Annotator	1	2	3	4	5
Senti-	368	1,883	$17,\!586$	7,015	148
Strength	(1.4%)	(7.0%)	(65.1%)	(26.0%)	(0.55%)

Annotators	Agreement	Agreement with margin of 1	Krippendorff's alpha	
SentiStrength and Derived score	13,429 (49.7%)	2,735 (10.1%)	0.15	
and Derived score	(49.770)	(10.170)		

Table 12: SentiStrength derived score distribution and derived score agreement

8.3 A CNN baseline model

To evaluate the average performance of the baseline CNN architecture on the data set, we used the 20-fold cross-validation split of the data set to train 20 different CNN models.

In the first model, we used sentences belonging to splits 1 for testing and 2 for development and 3-20 for training. We then gradually shifted the testing and development splits over the whole corpus until we had trained 20 models.

We trained each CNN model with the same architecture as in the preliminary annotations, fitting a mean square error function obtaining the following results, when the regression output value has been scaled to the range [1,5] and rounded to the nearest integer.

Using the human majority vote in the gold standard data set as training and test data, we obtained the following results for the 20-fold crossvalidation as shown in Table 13 and illustrated in Figure 7.

Using the derived score of the gold standard data set as training and test data, we obtained the following results for the 20-fold cross-validation as shown in Table 14 and illustrated in Figure 8. The mean absolute error averaged over all cross-validation runs was 0.54 and the standard deviation was 0.04.

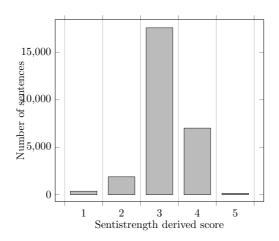


Figure 6: SentiStrength derived score distribution

Annotator	Positive	Neutral	Negative	Pos-neg ratio	
CNN 3-class classifier 2,559 (9.5%)		21,668 (80.3%)	2773 (10.3%)	92%	

Annotators	Agreement	Strong	Krippendorff's	
Amotators	Agreement	disagreement	alpha	
CNN 3-class classifier	16,691	658	0.45	
and Majority vote	(61,8%)	(2,4%)		

Table 13: CNN polarity distribution and majority vote agreement

8.4 Error Analysis

A vocabulary-based annotator such as SentiStrength is easily fooled by its inability to detect negation:

"Mutta ei siellä mitään kamalaa ole!"

But there is nothing horrible!

A pos, B pos, C pos, SentiStrength maximally negative

Or lacking understanding of compounds, as in this case where it responds to the "horror" in "horror movies":

"Kiistämättä kyllä parhaita kauhuelokuva aikakausia!"

Undeniably one of the best periods for horror movies!

A pos, B pos, C pos, SentiStrength maximally negative

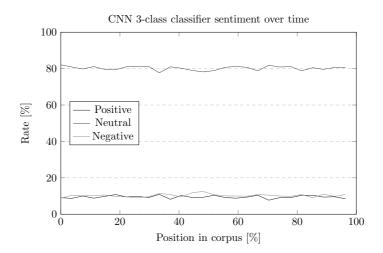


Figure 7: CNN polarity sentiment over time

	Annotator	1 483		2		3			5	
	CNN			6,425		$15,\!493$	3,74	14	855	
	architecture	(1.8%)		(23.8%)		(57.4%)	(13.9%)		(3.2%)	
							r ,			
	Annotators	$\Delta \sigma r$		eement	P	Agreement with		Krippendorff's		ťs
	11110000015		rigiteinent			margin of 1		alpha		
С	NN architectu	ure 14		14,294		$25,\!351$		0.24		
	and Derived score		(52.9%)			(90.2%)				

Table 14: CNN derived distribution and derived score agreement

Errors made by neural networks, such as our baseline CNN model, are harder to interpret, except that they do not appear to be due to the limitation of a finite convolution kernel (up to a maximum of 5 words).

In the following example, one could even argue that the CNN model is correct and that all three human annotators are wrong, because the underlying sentiment is a sad perhaps even depressed longing to be happy. This example appears to contain the word "iloinen" *happy* that often appears in positive sentences but has a frowny face:

"Haluan olla se iloinen tyttö pitkästä aikaa. :("

I want to be that happy girl I haven't been for a long time :(

A pos, B pos, C pos, CNN negative

The corpus contains quite a few examples of sarcasm and jest, and one sometimes wonders if the CNN models did not in fact get this more often than the human annotators:

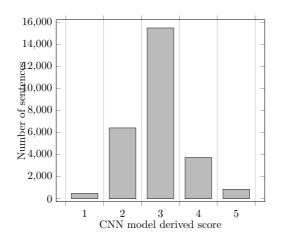


Figure 8: CNN derived score distribution

"Äänekäs sovinistiörkki!;)"

You loud chauvinist orc! ;)

A neg, B neg, C neg, CNN positive

9 Discussion and Conclusion

In our survey of previous work, we noted that there were only two data sets for sentiment analysis of movie subtitles available for Finnish, but no largescale social media data set with sentiment polarity annotations. This publication remedies this short coming by introducing a 27,000-sentence data set annotated independently with sentiment polarity by three native annotators. The same three annotators annotated the whole data set. This is in contrast to other data sets which have usually been annotated piecemeal by a large number of annotators. Our data set provides a unique opportunity for further studies of annotator behaviour over time, e.g. human inter-annotator agreement seems to increase without coordination. One can speculate that the annotators become more proficient in their opinion mining towards the end leading to a convergence in their judgements. In addition, we test the data set by providing two baselines validating the usefulness of the data set. The data set is distributed through the Language Bank of Finland.⁶

10 Acknowledgements

We would like to thank the annotators for their time and FIN-CLARIN and the Language Bank of Finland for access to the data.

⁶http://urn.fi/urn:nbn:fi:lb-2015120101

References

- Muhammad Abdul-Mageed and Lyle Ungar. 2017. Emonet: Fine-grained emotion detection with gated recurrent neural networks. In *Proceedings* of the 55th annual meeting of the association for computational linguistics (volume 1: Long papers), pages 718–728.
- Nawaf A Abdulla, Mahmoud Al-Ayyoub, and Mohammed Naji Al-Kabi. 2014. An extended analytical study of arabic sentiments. *International Journal of Big Data Intelligence 1*, 1(1-2):103–113.
- Aller Media Ltd. 2019. The Suomi24 Sentences Corpus 2001-2017, Korp version 1.1. Http://urn.fi/urn:nbn:fi:lb-2020021803.
- Marianna Apidianaki, Xavier Tannier, and Cécile Richart. 2016. Datasets for aspect-based sentiment analysis in French. In *Proceedings of the Tenth International Conference on Language Resources and Evaluation (LREC* 2016), Paris, France. European Language Resources Association (ELRA).
- Gabriel Domingos de Arruda, Norton Trevisan Roman, and Ana Maria Monteiro. 2015. An annotated corpus for sentiment analysis in political news. In Anais do X Simpósio Brasileiro de Tecnologia da Informação e da Linguagem Humana, pages 101–110. SBC.
- Francesco Barbieri, Valerio Basile, Danilo Croce, Malvina Nissim, Nicole Novielli, and Viviana Patti. 2016. Overview of the evalita 2016 sentiment polarity classification task. In Proceedings of Third Italian Conference on Computational Linguistics (CLiC-it 2016) & Fifth Evaluation Campaign of Natural Language Processing and Speech Tools for Italian. Final Workshop (EVALITA 2016), Napoli, Italy.
- Valerio Basile, Andrea Bolioli, Malvina Nissim, Viviana Patti, and Paolo Rosso. 2014. Overview of the Evalita 2014 SENTIment POLarity Classification Task. In Proceedings of the 4th evaluation campaign of Natural Language Processing and Speech tools for Italian (EVALITA'14), Pisa, Italy.
- Valerio Basile, Andrea Bolioli, Malvina Nissim, Viviana Patti, and Paolo Rosso. 2016. Evalita 2016 sentipolc task: Task guidelines. Technical report, Technical report.
- Katarina Boland, Andias Wira-Alam, and Reinhard Messerschmidt. 2013. Creating an Annotated Corpus for Sentiment Analysis of German Product Reviews, volume 2013/05 of GESIS-Technical Reports. GESIS - Leibniz-Institut für Sozialwissenschaften, Mannheim.

- Cristina Bosco, Viviana Patti, and Andrea Bolioli. 2013. Developing corpora for sentiment analysis: The case of irony and senti-tut. *IEEE intelligent* systems, 28(2):55–63.
- Cristina Bosco, Viviana Patti, and Andrea Bolioli. 2015. Developing corpora for sentiment analysis: The case of irony and Senti-TUT (extended abstract). In *Proceedings of the Twenty-Fourth International Joint Conference on Artificial Intelligence (IJCAI 2015)*, pages 4158–4162.
- Laura-Ana-Maria Bostan and Roman Klinger. 2018. An analysis of annotated corpora for emotion classification in text. In *Proceedings of the 27th International Conference on Computational Linguistics*, pages 2104–2119.
- Paula Carvalho, Luís Sarmento, Jorge Teixeira, and Mário J Silva. 2011. Liars and saviors in a sentiment annotated corpus of comments to political debates. In Proceedings of the 49th Annual Meeting of the Association for Computational Linguistics: Human Language Technologies: short papers-Volume 2, pages 564–568. Association for Computational Linguistics.
- Byoung-Yeol Chae, Dong-Hee Cho, Sairom Kim, Eric Laporte, and Jeesun Nam. 2016. A semi-automatic method for constructing MUSE sentimentannotated corpora. In *Proceedings of the International Conference on Asian Linguistics (ICAL2016@HCMC)*, pages 17–18, Ho Chi Minh City, Vietnam.
- Simon Clematide, Stefan Gindl, Manfred Klenner, Stefanos Petrakis, Robert Remus, Josef Ruppenhofer, Ulli Waltinger, and Michael Wiegand. 2012.
 MLSA — a multi-layered reference corpus for German sentiment analysis. In Proceedings of the Eighth International Conference on Language Resources and Evaluation (LREC'12), pages 3551–3556, Istanbul, Turkey. European Language Resources Association (ELRA).
- Jacob Cohen. 1960. A coefficient of agreement for nominal scales. Educational and psychological measurement, 20(1):37–46.
- Yong Cuo, Xiaodong Shi, Nyima Trashi, and Yidong Chen. 2017. A microblog dataset for Tibetan sentiment analysis. In 2017 International Conference on Asian Language Processing (IALP), pages 395–398. IEEE.
- Dorottya Demszky, Dana Movshovitz-Attias, Jeongwoo Ko, Alan Cowen, Gaurav Nemade, and Sujith Ravi. 2020. Goemotions: A dataset of finegrained emotions. arXiv preprint arXiv:2005.00547.
- Lingjia Deng and Janyce Wiebe. 2015. Mpqa 3.0: An entity/event-level sentiment corpus. In Proceedings of the 2015 conference of the North American chapter of the association for computational linguistics: human language technologies, pages 1323–1328.

- Johannes Einolander. 2019. Deeper customer insight from NPS-questionnaires with text mining con G2 pro gradu, diplomityö, Aalto University.
- Ronen Feldman. 2013. Techniques and applications for sentiment analysis. Commun. ACM, 56(4):82–89.
- Aniruddha Ghosh, Guofu Li, Tony Veale, Paolo Rosso, Ekaterina Shutova, John Barnden, and Antonio Reyes. 2015. Semeval-2015 task 11: Sentiment analysis of figurative language in twitter. In *Proceedings of the 9th International Workshop on Semantic Evaluation (SemEval 2015)*, pages 470–478.
- Anastasia Giachanou and Fabio Crestani. 2016. Like it or not: A survey of twitter sentiment analysis methods. ACM Computing Surveys (CSUR), 49(2):1–41.
- Ralf Grubenmann, Don Tuggener, Pius Von Däniken, Jan Milan Deriu, and Mark Cieliebak. 2018. Sb-ch: A swiss german corpus with sentiment annotations. In Proceedings of the Eleventh International Conference on Language Resources and Evaluation (LREC 2018).
- Christian Hänig, Andreas Niekler, and Carsten Wünsch. 2014. Pace corpus: a multilingual corpus of polarity-annotated textual data from the domains automotive and cellphone. In *LREC*, pages 2219–2224.
- Pedram Hosseini, Ali Ahmadian Ramaki, Hassan Maleki, Mansoureh Anvari, and Seyed Abolghasem Mirroshandel. 2018. Sentipers: A sentiment analysis corpus for persian. arXiv preprint arXiv:1801.07737.
- Hayeon Jang, Munhyong Kim, and Hyopil Shin. 2013. Kosac: A full-fledged korean sentiment analysis corpus. In Proceedings of the 27th Pacific Asia Conference on Language, Information, and Computation (PACLIC 27), pages 366–373.
- Salud María Jiménez-Zafra, Giacomo Berardi, Andrea Esuli, Diego Marcheggiani, M Teresa Martín-Valdivia, and Alejandro Moreo Fernández. 2015. A multi-lingual annotated dataset for aspect-oriented opinion mining. In Proceedings of the 2015 Conference on Empirical Methods in Natural Language Processing, pages 2533–2538.
- Jari Jussila, Vilma Vuori, Jussi Okkonen, and Nina Helander. 2017. Reliability and perceived value of sentiment analysis for twitter data. In *Strategic Innovative Marketing*, pages 43–48. Springer.
- Kaisla Kajava. 2018. Cross-lingual sentiment preservation and transfer learning in binary and multi-class classification. Master's thesis, University of Helsinki.

- Kaisla Kajava, Emily Öhman, Hui Piao, and Jörg Tiedemann. 2020. Emotion preservation in translation: Evaluating datasets for annotation projection. In *DHN*, pages 38–50.
- John Kaustinen. 2018. Sentiment analysis of Finnish movie reviews: Extracting sentiment from texts in a morphologically rich language. Master's thesis, Åbo Akademi.
- Jason S Kessler, Miriam Eckert, Lyndsay Clark, and Nicolas Nicolov. 2010. The 2010 icwsm jdpa sentment corpus for the automotive domain. In 4th Int'l AAAI Conference on Weblogs and Social Media Data Workshop Challenge (ICWSM-DWC 2010).
- Yoon Kim. 2014. Convolutional neural networks for sentence classification. In Proceedings of the 2014 Conference on Empirical Methods in Natural Language Processing (EMNLP), pages 1746–1751, Doha, Qatar. Association for Computational Linguistics.
- Roman Klinger and Philipp Cimiano. 2014. The usage review corpus for finegrained, multi-lingual opinion analysis. In *Proceedings of the Language Resources and Evaluation Conference*.
- O Yu Koltsova, S Alexeeva, and S Kolcov. 2016. An opinion word lexicon and a training dataset for russian sentiment analysis of social media. *Computational Linguistics and Intellectual Technologies: Materials of DI-ALOGUE 2016 (Moscow)*, pages 277–287.
- Klaus Krippendorff. 2011. Computing krippendorff's alpha-reliability. Technical report, University of Pennsylvania.
- Lun-Wei Ku, Ting-Hao (Kenneth) Huang, and Hsin-Hsi Chen. 2010. Construction of a chinese opinion treebank. In *LREC*.
- Lun-Wei Ku, Yong-Sheng Lo, and Hsin-Hsi Chen. 2007. Test collection selection and gold standard generation for a multiply-annotated opinion corpus. In Proceedings of the 45th Annual Meeting of the Association for Computational Linguistics Companion Volume Proceedings of the Demo and Poster Sessions, pages 89–92.
- Tiia Leuhu. 2014. Sentiment analysis using machine learning. Master's thesis, Tampere University of Technology.
- Pierre Lison and Jörg Tiedemann. 2016. Opensubtitles2016: Extracting large parallel corpora from movie and tv subtitles. In Proceedings of the Tenth International Conference on Language Resources and Evaluation (LREC 2016), pages 923–929. European Language Resources Association.

- Bing Liu. 2012. Sentiment analysis and opinion mining. Synthesis lectures on human language technologies, 5(1):1–167.
- Chen Liu, Muhammad Osama, and Anderson De Andrade. 2019. DENS: A dataset for multi-class emotion analysis. In Proceedings of the 2019 Conference on Empirical Methods in Natural Language Processing and the 9th International Joint Conference on Natural Language Processing (EMNLP-IJCNLP), pages 6293–6298, Hong Kong, China. Association for Computational Linguistics.
- Andrew L. Maas, Raymond E. Daly, Peter Τ. Pham, Dan Υ. 2011.Huang, Andrew Ng, and Christopher Potts. Learning word vectors for sentiment analysis. In Proceedings of the 49th Annual Meeting of the Association for Computational Linguistics: Human Language Technologies, pages 142–150, Portland, Oregon, USA. Association for Computational Linguistics.
- Petter Mæhlum, Jeremy Claude Barnes, Lilja Øvrelid, and Erik Velldal. 2019. Annotating evaluative sentences for sentiment analysis: a dataset for norwegian. In *Linköping Electronic Conference Proceedings*, pages 121–130. Linköping University Electronic Press.
- Mika V Mäntylä, Daniel Graziotin, and Miikka Kuutila. 2018. The evolution of sentiment analysis—a review of research topics, venues, and top cited papers. *Computer Science Review*, 27:16–32.
- Walaa Medhat, Ahmed Hassan, and Hoda Korashy. 2014. Sentiment analysis algorithms and applications: A survey. *Ain Shams engineering journal*, 5(4):1093–1113.
- Tomas Mikolov, Kai Chen, Greg Corrado, and Dean Jeffrey. 2013. Efficient Estimation of Word Representations in Vector Space. ArXiv:1301.3781 [cs.CL].
- Saif M Mohammad and Peter D Turney. 2013. Crowdsourcing a wordemotion association lexicon. *Computational Intelligence*, 29(3):436–465.
- Preslav Nakov, Alan Ritter, Sara Rosenthal, Fabrizio Sebastiani, and Veselin Stoyanov. 2013. Semeval-2013 task 2: Sentiment analysis in twitter. In SemEval@NAACL-HLT.
- Preslav Nakov, Alan Ritter, Sara Rosenthal, Fabrizio Sebastiani, and Veselin Stoyanov. 2019. Semeval-2016 task 4: Sentiment analysis in twitter. arXiv preprint arXiv:1912.01973.
- Preslav Nakov, Sara Rosenthal, Svetlana Kiritchenko, Saif M Mohammad, Zornitsa Kozareva, Alan Ritter, Veselin Stoyanov, and Xiaodan Zhu. 2016.

Developing a successful semeval task in sentiment analysis of twitter and other social media texts. Language Resources and Evaluation, 50(1):35-65.

- María Navas-Loro and Víctor Rodríguez-Doncel. 2019. Spanish corpora for sentiment analysis: a survey. *Language Resources and Evaluation*, pages 1–38.
- Ville Nukarinen. 2018. Automated text sentiment analysis for Finnish language using deep learning. Master's thesis, Tampere University of Technology.
- Emily Öhman. 2020. Challenges in annotation: Annotator experiences from a crowdsourced emotion annotation task. In *DHN*, pages 293–301.
- Emily Öhman. forthcoming. SELF & FEIL: Sentiment and Emotion Lexicons for Finnish. Personal communication.
- Emily Öhman, Timo Honkela, and Jörg Tiedemann. 2016. The challenges of multi-dimensional sentiment analysis across languages. In *Proceedings* of the Workshop on Computational Modeling of People's Opinions, Personality, and Emotions in Social Media (PEOPLES), pages 138–142.
- Emily Ohman and Kaisla Kajava. 2018. Sentimentator: Gamifying finegrained sentiment annotation. In *DHN*, pages 98–110.
- Emily Ohman, Kaisla Kajava, Jörg Tiedemann, and Timo Honkela. 2018. Creating a dataset for multilingual fine-grained emotion-detection using gamification-based annotation. In Proceedings of the 9th Workshop on Computational Approaches to Subjectivity, Sentiment and Social Media Analysis, pages 24–30.
- Emily Ohman, Marc Pàmies, Kaisla Kajava, and Jörg Tiedemann. 2020. Xed: A multilingual dataset for sentiment analysis and emotion detection. In *The 28th International Conference on Computational Linguistics* (COLING 2020).
- S I Omurca, Ekin Ekinci, and Hazal Türkmen. 2017. An annotated corpus for turkish sentiment analysis at sentence level. In 2017 International Artificial Intelligence and Data Processing Symposium (IDAP), pages 1– 5. IEEE.
- Jarkko Paavola, Tuomo Helo, Harri Jalonen, Miika Sartonen, and AM Huhtinen. 2016a. Understanding the trolling phenomenon: The automated detection of bots and cyborgs in the social media. *Journal of Information Warfare*, 15(4):100–111.

- Jarkko Paavola, Tuomo Helo, Harri Jalonen1 Miika Sartonen, and Aki-Mauri Huhtinen. 2016b. The automated detection of trolling bots and cyborgs and the analysis of their impact in the social media. In ECCWS2016-Proceedings fo the 15th European Conference on Cyber Warfare and Security, page 237. Academic Conferences and publishing limited.
- Jarkko Paavola and Harri Jalonen. 2015. An approach to detect and analyze the impact of biased information sources in the social media. In ECCWS2015-Proceedings of the 14th European Conference on Cyber Warfare and Security, page 213.
- Alexander Pak and Patrick Paroubek. 2010. Twitter as a corpus for sentiment analysis and opinion mining. In Proceedings of the Seventh International Conference on Language Resources and Evaluation (LREC'10), Valletta, Malta. European Language Resources Association (ELRA).
- Bo Pang and Lillian Lee. 2008. Opinion mining and sentiment analysis. Information Retrieval, 2(1-2):1–135.
- Robert Plutchik. 1980. A general psychoevolutionary theory of emotion. In *Theories of emotion*, pages 3–33. Elsevier.
- Maria Pontiki, Dimitrios Galanis, Haris Papageorgiou, Ion Androutsopoulos, Suresh Manandhar, Mohammad Al-Smadi, Mahmoud Al-Ayyoub, Yanyan Zhao, Bing Qin, Orphée De Clercq, et al. 2016. Semeval-2016 task 5: Aspect based sentiment analysis. In 10th International Workshop on Semantic Evaluation (SemEval 2016).
- Maria Pontiki, Dimitrios Galanis, Harris Papageorgiou, Suresh Manandhar, and Ion Androutsopoulos. 2015. Semeval-2015 task 12: Aspect based sentiment analysis. In *Proceedings of the 9th international workshop on semantic evaluation (SemEval 2015)*, pages 486–495.
- Maria Pontiki, Dimitris Galanis, John Pavlopoulos, Harris Papageorgiou, Ion Androutsopoulos, and Suresh Manandhar. 2014. SemEval-2014 task 4: Aspect based sentiment analysis. In Proceedings of the 8th International Workshop on Semantic Evaluation (SemEval 2014), pages 27–35, Dublin, Ireland. Association for Computational Linguistics.
- Kumar Ravi and Vadlamani Ravi. 2015. A survey on opinion mining and sentiment analysis: tasks, approaches and applications. *Knowledge-Based* Systems, 89:14–46.
- Jonathon Read. 2005. Using emoticons to reduce dependency in machine learning techniques for sentiment classification. In *Proceedings of the ACL* student research workshop, pages 43–48.

- Diego Reforgiato Recupero and Erik Cambria. 2014. Eswc'14 challenge on concept-level sentiment analysis. In Semantic Web Evaluation Challenge, pages 3–20. Springer.
- Luis Rei, Dunja Mladenic, and Simon Krek. 2016. A multilingual social media linguistic corpus. In *Proceedings of the 4th Conference on CMC and Social Media Corpora for the Humanities, Ljubljana, Slovenia.*
- Anna Rogers, Alexey Romanov, Anna Rumshisky, Svitlana Volkova, Mikhail Gronas, and Alex Gribov. 2018. Rusentiment: An enriched sentiment analysis dataset for social media in russian. In *Proceedings of the 27th International Conference on Computational Linguistics*, pages 755–763.
- Norton Trevisan Roman, Paul Piwek, Ariadne Maria Brito Rizzoni Carvalho, and Alexandre Rossi Alvares. 2015. Sentiment and behaviour annotation in a corpus of dialogue summaries. J. UCS, 21(4):561–586.
- Sara Rosenthal, Noura Farra, and Preslav Nakov. 2017. Semeval-2017 task4: Sentiment analysis in twitter. arXiv preprint arXiv:1912.00741.
- Sara Rosenthal, Saif M Mohammad, Preslav Nakov, Alan Ritter, Svetlana Kiritchenko, and Veselin Stoyanov. 2015. Semeval-2015 task 10: Sentiment analysis in twitter. arXiv preprint arXiv:1912.02387.
- Sara Rosenthal, Alan Ritter, Preslav Nakov, and Veselin Stoyanov. 2014. SemEval-2014 task 9: Sentiment analysis in twitter. In Proceedings of the 8th International Workshop on Semantic Evaluation (SemEval 2014), pages 73–80, Dublin, Ireland. Association for Computational Linguistics.
- Josef Ruppenhofer, Roman Klinger, Julia Maria Struß, Jonathan Sonntag, and Michael Wiegand. 2014. Iggsa shared tasks on german sentiment analysis (gestalt). In Workshop Proceedings of the 12th Edition of the KONVENS Conference.
- Hassan Saif, Miriam Fernandez, Yulan He, and Harith Alani. 2013. Evaluation datasets for twitter sentiment analysis. *Emotion and Sentiment in Social and Expressive Media*, page 9.
- Yutaka Sasaki, Chuan-Jie Lin, Kuang-hua Chen, and Hsin-Hsi Chen. 2007. Overview of the ntcir-6 cross-lingual question answering task. In Proceedings of the 6th NTCIR Workshop Meeting on Evaluation of Information Access Technologies: Information Retrieval, Question Answering and Cross-Lingual Information Access, May 15-18, pages 153–163. Citeseer.
- Yohei Seki, David Kirk Evans, Lun-Wei Ku, Hsin-Hsi Chen, Noriko Kando, and Chin-Yew Lin. 2007. Overview of opinion analysis pilot task at ntcir-6. In *NTCIR*.

- Yohei Seki, David Kirk Evans, Lun-Wei Ku, Le Sun, Hsin-Hsi Chen, Noriko Kando, and Chin-Yew Lin. 2008. Overview of multilingual opinion analysis task at ntcir-7. In NTCIR.
- Yohei Seki, Lun-Wei Ku, Le Sun, Hsin-His Chen, and Noriko Kando. 2010. Overview of multilingual opinion analysis task at ntcir-8. In *Proc. of the Seventh NTCIR Workshop*.
- Hyopil Shin. 2013. Specifications and analysis of the korean sentiment analysis corpus. *Language Research*.
- Hyopil Shin, Munhyong Kim, Hayeon Jang, and Andrew Cattle. 2012. Annotation scheme for constructing sentiment corpus in korean. In Proceedings of the 26th Pacific Asia Conference on Language, Information, and Computation, pages 181–190.
- Marco Stranisci, Cristina Bosco, HERNANDEZ FARIAS, DELIA IRAZU, and Viviana Patti. 2016. Annotating sentiment and irony in the online italian political debate on# labuonascuola. In *Tenth International Conference on Language Resources and Evaluation LREC 2016,*, pages 2892– 2899. elra.
- Carlo Strapparava and Rada Mihalcea. 2007. Semeval-2007 task 14: Affective text. In *Proceedings of the Fourth International Workshop on Semantic Evaluations (SemEval-2007)*, pages 70–74.
- Martina Katalin Szabó, Veronika Vincze, Katalin Ilona Simkó. Viktor Varga, and Viktor Hangva. 2016.A Hungarian sentiment corpus manually annotated at aspect level. In Proceedings of the Tenth International Conference on Language Resources and Evaluation (LREC'16), pages 2873-2878, Portorož, Slovenia. European Language Resources Association (ELRA).
- Pyry Takala, Pekka Malo, Ankur Sinha, and Oskar Ahlgren. 2014. Goldstandard for topic-specific sentiment analysis of economic texts. In *LREC*, volume 2014, pages 2152–2157.
- Mike Thelwall, Kevan Buckley, and Georgios Paltoglou. 2012. Sentiment strength detection for the social web. *Journal of the American Society for Information Science and Technology*, 63(1):163–173.
- Mike Thelwall, Kevan Buckley, Georgios Paltoglou, Di Cai, and Arvid Kappas. 2010. Sentiment strength detection in short informal text. *Journal of* the American society for information science and technology, 61(12):2544– 2558.
- Jörg Tiedemann. 2012. Parallel data, tools and interfaces in opus. In *Lrec*, volume 2012, pages 2214–2218.

- Ryoko Tokuhisa, Kentaro Inui, and Yuji Matsumoto. 2008. Emotion classification using massive examples extracted from the web. In *Proceedings of* the 22nd International Conference on Computational Linguistics (Coling 2008), pages 881–888.
- Olga Uryupina, Barbara Plank, Aliaksei Severyn, Agata Rotondi, and Alessandro Moschitti. 2014. Sentube: A corpus for sentiment analysis on youtube social media. In *LREC*, pages 4244–4249.
- Jouko Vankka, Heikki Myllykoski, Tuomas Peltonen, and Ken Riippa. 2019. Sentiment analysis of finnish customer reviews. In 2019 Sixth International Conference on Social Networks Analysis, Management and Security (SNAMS), pages 344–350. IEEE.
- Erik Velldal, Lilja Øvrelid, Eivind Alexander Bergem, Cathrine Stadsnes, Samia Touileb, and Fredrik Jørgensen. 2018. Norec: The norwegian review corpus. In Proceedings of the Eleventh International Conference on Language Resources and Evaluation (LREC 2018).
- Janyce Wiebe, Theresa Wilson, and Claire Cardie. 2005. Annotating expressions of opinions and emotions in language. Language resources and evaluation, 39(2-3):165–210.
- Theresa Ann Wilson. 2008. Fine-grained subjectivity and sentiment analysis: recognizing the intensity, polarity, and attitudes of private states. Ph.D. thesis, University of Pittsburgh.
- Lei Zhang, Shuai Wang, and Bing Liu. 2018. Deep learning for sentiment analysis: A survey. Wiley Interdisciplinary Reviews: Data Mining and Knowledge Discovery, 8(4):e1253.