Accelerating Text Mining Using Domain-Specific Stop Word Lists

Farah Alshanik, Amy Apon, Alexander Herzog, Ilya Safro, Justin Sybrandt

School of Computing

Clemson University

Clemson, USA

{falshan, aapon, aherzog, isafro, jsybran}@clemson.edu

Abstract—Text preprocessing is an essential step in text mining. Removing words that can negatively impact the quality of prediction algorithms or are not informative enough is a crucial storagesaving technique in text indexing and results in improved computational efficiency. Typically, a generic stop word list is applied to a dataset regardless of the domain. However, many common words are different from one domain to another but have no significance within a particular domain. Eliminating domainspecific common words in a corpus reduces the dimensionality of the feature space, and improves the performance of text mining tasks. In this paper, we present a novel mathematical approach for the automatic extraction of domain-specific words called the hyperplane-based approach. This new approach depends on the notion of low dimensional representation of the word in vector space and its distance from hyperplane. The hyperplanebased approach can significantly reduce text dimensionality by eliminating irrelevant features. We compare the hyperplanebased approach with other feature selection methods, namely χ^2 and mutual information. An experimental study is performed on three different datasets and five classification algorithms, and measure the dimensionality reduction and the increase in the classification performance. Results indicate that the hyperplanebased approach can reduce the dimensionality of the corpus by 90% and outperforms mutual information. The computational time to identify the domain-specific words is significantly lower than mutual information.

Reproducibility: code and results can be found at https://github.com/FarahAlshanik/Domain-Specific-Word-List

Index Terms—Domain-Specific Words; Hyperplane; Dimensionality Reduction; Feature Selection; Text Classification;

I. INTRODUCTION

The amount of raw text data produced in science, finance, social media, and medicine is growing at an unprecedented pace. Without effective preprocessing, the raw text data typically introduces major computational and analytical obstacles (e.g., extremely high dimensionality) to data mining and machine learning algorithms. Hence, text preprocessing has become an essential step to better manage and handle various challenges inherent with the raw data before it is ready for text mining tasks. Stop word removal is one of the most important steps in text preprocessing. Stop words are those that appear frequently and commonly and contribute little analytical meaning and value in text mining tasks [1], [2].

Elimination of stop words reduces text count in the corpus typically by 35% to 45% and makes the application of text mining methods more effective [3]. In the majority of text mining tasks, preprocessing begins with eliminating stop words

without considering the domain of application. For example, in the popular Python Natural Language ToolKit (nltk) module, the English stop words list contains frequent words such as "the", "and", "to", "a", and "is" [4]. However, there may exist many domain-specific words that do not add value in a text mining application but that increase the computational time. For instance, the word "protein" is likely to add little value in text mining of bioinformatics articles, but not for a collection of political articles. Reduction in running time is also extremely important for such tasks as streaming and sliding window text mining [5], [6].

The objective of this paper is to present the hyperplanebased approach for detecting and eliminating domain-specific common words in a corpus of documents in addition to (or in some cases instead of) commonly-used stop words. Our approach aims to enhance the performance of binary text classification and to reduce the dimensionality. In binary text classification, the documents are grouped into two classes. The trained classifier's role is to predict the document class. However, the domain-specific words often mislead the classifiers' prediction. The hyperplane-based approach employs the principle of low dimensional representation of words using the word2vec skip-gram model. The main idea of our approach is to project in the vector space both centroids of the two classes and each word in the corpus. The method constructs a hyperplane perpendicular to the normalized vector between the centroids of the two classes such that the words closer to the perpendicular hyperplane are selected as domain-specific common words.

To justify the proposed approach and to demonstrate the contextual difference with other traditional feature elimination methods, we eliminate a varying count of the detected domain-specific words from the corpus and observe the accuracy of five different classifiers: Naive Bayes, Logistic Regression, Random Forest, Support Vector Machine (SVM), and Classification and Regression Trees (CART). We evaluate the five approaches on three different datasets: (1) Pubmed [7], (2) IMDB movie reviews [8], and (3) Hansard Speeches 1979–2018 [9].

Two major experiments were performed. First, we observed the performance of our approach before and after eliminating domain-specific words on the classification accuracy and execution time. Secondly, we compared the classifier accuracy and validate our results with other feature selection methods namely χ^2 and mutual information. The classifiers are used to predict the journal name for the Pubmed dataset, sentiment for the IMDB movie review dataset, and party for the Hansard Speeches. Also, we found the size of the overlap of the remaining words after eliminating the domain-specific words between our approach and the χ^2 or mutual information.

The results show that the hyperplace-based approach has improved performance in terms of accuracy and execution time with respect to feature selection methods. Through our proposed approach we identify that a significant number of stopwords can be removed without reducing the accuracy of any classifier we considered. On the contrary, we determine that after removing 90% of the words within the Hansard Speeches dataset according to our method, the accuracy of a Random Forest classifier increases by 4%, and a Naive Bayes classifier increases by 12%.

II. RELATED WORK

Stop word removal has been an active area of research and several studies have sought an automated method for generating a stop word list for different languages. Some studies try to find a generic stop word list that is domain independent. Others focus on finding domain-specific words that are document-dependent [10]. One method, term frequency, was the first automated process for identifying and extracting stop words. The term frequency approach produces valuable results for the words that have the highest frequency in the corpus, but term frequency does not take into account the words that occur frequently in only some documents. Also, the term frequency does not consider the words that rarely occur in the corpus but still meaningless for the classification. [11]. Our work differs from this approach by returning the domain-specific common words with respect to the document collection.

In [12] the authors used term frequency for word elimination and studied its effect on the similarity of Hindi text documents. They found that the removal of stop words based on term frequency decreased the similarity of documents. In [13] authors used term frequency with Punjabi texts. They identified 615 stop words in a corpus of more than 11 million words. However, in later work they found that the frequency count cannot be taken as the true measure of stop word identification [14]. To overcome the drawback of the frequency words the authors used a statistical model based on the distribution of words in documents along with the frequency count to generate an aggregated stop word list for the Punjabi language.

Word entropy is another method. It was used in [11] to generate web-specific stop lists for web document analysis. This research aimed to eliminate common web-specific terms such as 'email', 'contact', etc. The words with the lowest entropy were considered to be stop words. The method was evaluated using the web document dataset and the BankSearch dataset. The authors successfully extracted the web-specific stop list from the web document dataset. However, the results on the BankSearch dataset, which consists of 10 different categories, showed a bias towards low entropies for words that are category-related and frequent in a large number of

documents. The authors claimed that to use the word entropy the dataset should be unbiased towards any subject category. In [15] the authors used word entropy to generate a Mongolian stopword list.

Other research has combined the term frequency and word entropy approaches. In [16] the authors used strategies focused on statistical methods and knowledge-based measures for creating generic stop words for Hindi text. The objective is to measure the information content of each word in the corpus, which is measured using word entropy. The main advantage of this method is to overcome the problem inherited by manually picking stop words, which takes a lot of time. Authors in [17] aggregate term frequency and entropy value to construct the first stop word list for the Amharic text.

A Chinese corpus consisting of Xinhua News and People's Daily News is used in [18] to find a generic stop word list aggregated from two models: a statistical model that measures the combination of mean probability and variance of probability, and an information model that measures the informativity of words using the words' entropy in the corpus. The generated Chinese stop word list had a high intersection with the English stop words. Also, compared with other Chinese stop lists, this method was more effective, and it was faster than manual generation [18]. The methodology was used to generate an Arabic stop word list in [19] with superior performance.

Authors in [20] present the term-based random sampling approach in which they generated a list of stop words based on the importance of terms using Kullback-Leibler divergence measure, which models how informative a term is. They show that term-based random sampling outperforms the rank-frequency approach in terms of computational effort to derive the stop word list. However, using the term-based random sampling approach on DOTGOV and the WT10G collections to obtain the stop word list did not provide better results than baseline approaches.

A dictionary approach is used in [21] to generate the first Sanskrit stop word list. However, this method of generating the stop word list is both resource intensive and time consuming [17]. The hyperplane-based approach does not require a dictionary to return the domain-specific words. A rule-based approach using static eleven rules was used in [22] to automatically develop a stop word list for the Gujarati language. The main limitation of this approach, as described in the paper, appears when the stop words contain more than three characters. In the hyperplane-based approach there is no limitation based on the length of the domain-specific word.

A method based on the weighted χ^2 was used to generate the Chinese stop word list [23]. The method considers the high document frequency and the low statistical correlations with all the classification categories. This is the first list that uses the dependent relationship between a word and all categories in a set of documents. This approach inputs a threshold to specify the size of the stop word list. The Naive Bayes classifier tested the performance of the generated stop words before and after elimination, and tested stop word lists of various lengths. The study eliminated the words based on some threshold. However,

there is no guidance on the optimal elimination percentages of the detected domain-specific words. In our work we have performed extensive experiments to find and provide guidance on the best percentage of elimination.

III. BACKGROUND

The low-dimensional representation method, word2vec, is utilizing the skip-gram model. The word2vec maps words into a low-dimensional space revealing non-trivial context based relationships between them. Many syntactic and semantic relationships between words can be defined by using simple algebraic operations on the word vectors. For example, the word vector "King" - word vector "Man" + word vector "Woman" results in a word vector similar to vector representation of the word vector "Queen" [24].

Naive Bayes classifier [25], a probabilistic model based on Bayes theorem, is a supervised learning technique broadly used for text clasification. The method is, in practice, extremely sensitive to preprocessed data quality and other factors. Here we mostly use it as a baseline technique to reflect the sensitivity of the preprocessing.

Support Vector Machine (SVM) is a quadratic optimization-based technique that, in its simplest form, maximizes the margin between classes using the optimized separating hyperplane. While having fast performance, the linear SVM is known to be sensitive to hard classification problems. Slower nonlinear (aka kernel based) SVM often produces higher quality results but requires suboptimal heuristics to achieve linearly scalability. [26]. Here we use the Thunder SVM package [27] which provides a good quality/performance trade-off.

We also use three other broadly applicable classification techniques, namely, Logistic Regression [28], Random Forest [29], and Classification and Regression Trees (CART) [30]. These are methods of comparable quality when applied in the text mining domain. Their implementation is available inside Python's module called Scikit-learn [31].

IV. DOMAIN-SPECIFIC WORD DETECTION

A. Simplified Example

The basics of our approach are best understood with a simple example on a synthetic dataset. Suppose a synthetic binary class dataset of total of 40,000 documents is generated in which the two classes have an equal number of documents. The length of each document from both classes is 300 words. The words are chosen randomly from predefined dictionary that has been created for this experiment. Dictionaries of classes A and B consist of 2000 words each represented by w_i , and v_i , respectively, where $1 \le i \le 2000$. The classes are disjoint and any classifier will result in a 100% accuracy. Now, in order to include common words between the classes, a dictionary of 300 words m_i is created, $1 \le i \le 300$. Then, $10 m_i$ words are randomly added to each document in the two class. The word2vec skip-gram is applied on the synthetic data corpus to project the words into a vector space using 100-dimensional word vectors. After that the centroid of each class is calculated by averaging the word embedding

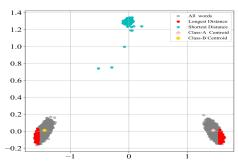


Fig. 1. PCA-based visualization of the synthetic dataset embedding. The closest words to hyperplane are marked in blue (300 words). The words that have a largest distance are marked in red (300 words), the centroid embedding of the class A and class B are marked in pink and gold, respectively

in each class. We found that the common words m_i exist in the middle between the two classes as shown in Fig. 1 (blue points). Accordingly, we decided to create a perpendicular hyperplane on the normalized vector between the centroid of the two classes (pink and gold). Additionally, we calculated the distance between each unique word in the corpus and the hyperplane, such that the words that have the shortest distance will be the domain-specific common words, and the words that have the longest distance will be the words that are used to distinguish between the two classes (red).

B. Overview of the Approach

We introduce the hyperplane-based approach to detect the domain-specific words. It is based on the distance of the word from the separating hyperplane with the notion of a low dimensional vector representation of the words using the word2vec model [32]. The domain-specific words are determined as the words that have the *shortest distance* from the hyperplane.

This approach aims to enhance the performance of binary text classification and reduce the execution time of the classifier. The goal is to eliminate the features (i.e., words) that are not used to distinguish between the two classes. The flowchart of the approach is presented in Fig. 2. The hyperplane-based method consists of four main steps: 1) text prepossessing, 2) centroid embedding, 3) computing the tokens' distances from an orthogonal hyperplane, and 4) sorting and detecting the domain-specific common words list. These steps are explained in the following subsections.

C. Text Preprocessing

The text preprocessing step starts by tokenizing the text, then converting the words to lower case, and finally removing the special characters as shown in Fig. 2. Traditional stop words (such as those that are given in Python nltk module) are not removed. Rather, some or all of the stop words are anticipated to be removed as a result of our method which indeed happens in the end of the entire process.

D. Centroid Embedding

The centroids of class are the averages over the corresponding word embeddings precomputed usign word2vec skip-gram model. This results that the semantically similar words are




Fig. 2. Hyperplane-based approach steps

mapped together in a vector space. This representation is also known as distributed numerical representations of word features.

Given two disjoint classes of n documents, namely, A and B. The centroid of a class is defined using the following steps. First, the word2vec skip-gram model is utilized to construct a k-dimensional representation of each word, i.e., each embedded word, or token, t is represented as a vector $emb(t) = (t_1, t_2, t_3, ..., t_k)$. Then, the centroid of each class is computed as the average of the embeddings of words from that class:

$$Center_X = \frac{\sum_{t \in X} emb(t)}{M},$$
(1)

where X is a class, emb(t) is an embedding function, and M is the total number of unique words in class X. In Fig. 3, we visualize the example of embedding using the 2D PCA dimensionality reduction from the initial 100-dimensional embedding space. In this example, the corpus of documents for classification contains abstracts of two journals, Cell and Journal of Prosthetic Dentistry, extracted from the Pubmed dataset. The figure illustrates the two-dimensional visualization of the individual journals' centroids and the stop words in nltk module, represented by diamonds and stars, respectively.

E. Distance from Hyperplane

In this paper, the separating hyperplane non-strictly defines the boundary between the two classes and their centroids, nanemly, A ($Center_A$) and class B ($Center_B$). It is orthogonal to the line connecting the centroids, and passes through its middle. It is defined by the linear equation:

$$w'x + b = 0 (2)$$

where w is the slope of the plane, b the offset. The first step is to find the slope of the plane, i.e. the normal

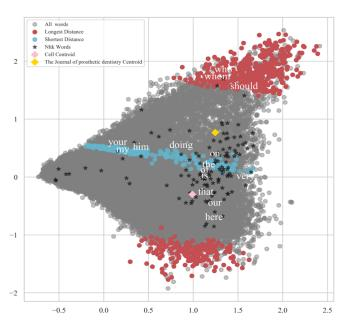


Fig. 3. PCA-based visualization of the Cell and Journal of Prosthetic Dentistry from Pubmed dataset. The closest words to hyperplane are marked in blue (300 words), the words that have a largest distance are marked in red (300 words), the centroid embedding of the cell and Journal of Prosthetic Dentistry journals are marked in pink and gold respectively, some nltk stop words are plotted in white.

vector perpendicular to the plane (w), which is defined as the difference between the two centroids A and B as appear in equation (3).

$$w = Center(A) - Center(B) \tag{3}$$

The offset point (b) will be equal to the negative dot product of the normal vector by the coordinate of any point on the plane as expressed in equation (4).

$$b = -w \cdot x_0 \tag{4}$$

The predefined point at this stage is the mid point between the two centroids (x_0) , which can be calculated using:

$$x_0 = \frac{Center_A - Center_B}{2} \tag{5}$$

After defining the hyperplane equation, the distance between any point (embedded words in space) to the hyperplane is calculated as:

$$d = \frac{|w \cdot x_0 + b|}{||w||} \tag{6}$$

Fig. 3 shows that the shortest distance words (blue points) are clustered around the hyperplane which are the domain-specific words. The longest distance words (red points) are far away from the hyperplane which are the words that used to distinguish between the two classes.

Fig. 3 also includes the 127 stop words from the Python nltk (black stars). It can be noticed that the majority of these words are near the hyperplane, however, few of them defined as longest distance words. To explain such behavior, a sample of nltk stop words which positioned on various distances

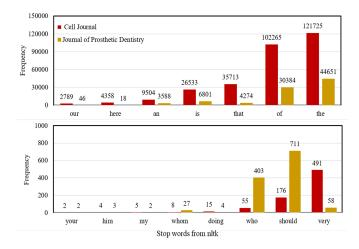


Fig. 4. nltk stop Words frequency in Cell and Journal of Prosthetic Dentistry.

with respect to the hyperplane is picked as shown in Fig. 3. These words are: "our", "here", "an", "is", "that", "of", "the", "your", "him", "my", "whom", "doing", "who", "should", and "very". Then, the frequency of these words is calculated as shown in Fig. 4. The histogram shows a high discrepancy in the longest distance words' frequency between the two classes (two journals) such as "who", "should", and "whom", that means these words are most likely to appear in one journal rather than the other.

In this surprising example, some differences are quite significant and indicate that they can be used in determining the classes of papers. Thus, some of them should not be eliminated by simple traditional stop word removal.

F. Detect domain-specific words

Domain-specific words can be defined in this approach as the words with the shortest distance from the hyperplane. Therefore, the final step is to sort the words' distances in ascending order such that the words that have the shortest distance from the hyperplane can be detected.

V. Data Sources for Experiments

We tested our approach on three datasets. These are chosen to vary in size and complexity for testing the limitations of the approach.

Hansard Speeches 1979–2018: This is a public dataset of speeches from the UK House of Commons, extracted from Hansard, the official public records [9]. This data set includes the text for every speech made in the House of Commons between the 1979 general election and the end of 2017, with information for each speaker, including their party affiliation. We reduce the set of speeches to speakers from the two largest parties, Labour and Conservative. The resulting dataset consists of 1,608,012 speeches. We picked the Hansard Speeches because the baseline accuracy of the classifiers applied to these data is much lower than the other datasets, meaning the classification task is more difficult.

IMDB Movie Review Dataset: This is a dataset for binary sentiment classification containing 50,000 positive and negative reviews [8].

Pubmed: The Pubmed dataset [7] provides public information by the National Library of Medicine (NLM). It contains more than 26 million citations for biomedical literature from MEDLINE, life science journals, and online books. Our knowledge base starts as XML files provided by Pubmed, from which we extract each publication abstract, year, and journal. In this work we focus on the journal abstracts, treating journal names as the categories into which we categorize the abstracts. To ensure higher quality in the word embeddings, we only consider journals with at least 10,000 abstracts. From these journals, many pairs were generated then tested using the Logistic Regression classifier. The pairs that have an accuracy lower than 98% were picked to efficiently test the proposed approach. The curated dataset contains 100 pairs of journals and 2,694,790 abstracts.

VI. VALIDATION EXPERIMENTS AND RESULTS

We conduct our experiments in two parts: First, the validation of the proposed approach is studied on the classification accuracy by eliminating three types of words: (1) the words with the shortest distance from the hyperplane (domain-specific words); (2) the words with the longest distance from the hyperplane (distinguishable words); (3) random words. Second, we compare the hyperplane-based approach against two feature selection methods: χ^2 and Mutual Information (MI).

 χ^2 is used as a dimensionality reduction feature selection method which evaluates the independence of the feature and the class. The higher the χ^2 value, the more class information the feature contains. Mutual Information (MI) is another dimensionality reduction feature selection method. MI is used to measure the dependencies between two random variables, which are class and feature. The higher the MI value, the more information content exists between the feature and the class. Accordingly, a low χ^2 or MI value indicates that a word is a domain-specific common word. The most distinguishable words are those that have a high χ^2 or MI. For our proposed hyperplane method, domain-specific words are those that have the shortest distance from the hyperplane.

Our experimental scheme is illustrated in Fig. 5. In this study, 138 different sub-corpora from the Hansard speeches, IMDB movie review, and Pubmed datasets are tested per different feature selection methods, percentages of domain-specific words elimination, and classifiers. For each feature selection approach, 11 percentages of domain-specific words are eliminated in increments of 10 from 0% to 99%. The 0% is selected as a reference category because it represents the performance of a classifier before any words are eliminated.

For each case, five classifiers are applied: Naive Bayes, Thunder SVM, Logistic Regression, Random Forest, and CART. The performance of a classifier is quantified by its prediction accuracy, calculated as the ratio of correctly predicted instances to all instances in the experiment, and estimated

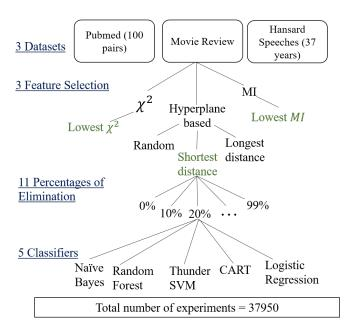


Fig. 5. Experimental scheme

using 10-fold cross validation. Overall, we conduct a total of 37,950 experiments to test the hyperplane-based approach.

A. Hansard Speeches

The Hansard data spans the time period from 1979-2018. We calculate the accuracy for all five classifiers, three feature selection approaches, and 11 elimination percentages for each year. We then calculate average accuracy across all years included in our data. Hyperplane-based approach validation starts with comparing the performance of the classifiers when eliminating three criteria: the shortest distance, longest distance, and random words. Fig. 6 presents the average accuracy of classifiers per each selection criterion. As expected the highest accuracy is obtained when removing the domainspecific words (shortest distance), and the lowest accuracy when removing the distinguishable words (longest distance). Also, when the percentage of distinguishable words elimination increases, accuracy drops significantly. The accuracy of the classifiers when removing random words is in between the accuracy when removing the shortest or longest distance words. Additionally, we note that the accuracy of all classifiers when eliminating from 10 to 90% of words will maintain about the same level if not increase compared to the reference category (0% elimination).

Fig. 7 presents the average accuracy of the classifiers per hyperplane-based, χ^2 and MI approach on the Hansard Speeches dataset. The hyperplane-based approach improved the average accuracy of the Naive Bayes classifier by 8% (from 0.66 to 0.74) when eliminating 90% of domain-specific words with respect to the reference category (0% elimination). Further, our proposed approach outperforms the χ^2 and MI approaches from 60% to 90% elimination. The average accuracy of the Naive Bayes classifier increased at 99% elimination with respect to the reference experiment in all approaches, where the hyperplane-based approach had the same average accuracy as the χ^2 and higher than MI approach. The average

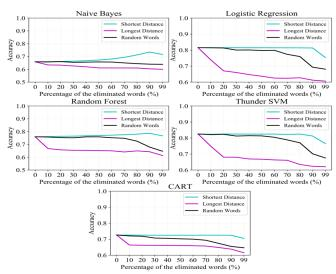


Fig. 6. Classifier performance on Hansard Speeches dataset when eliminating different percentages of words based on three different criteria: shortest distance from hyperplane, longest distance from hyperplane, and random word elimination.

accuracy of the Random Forest classifier is increased by 2%, and 3% when removing 90% of domain-specific words using our proposed approach, and χ^2 approach, respectively. MI, in conrast, increased the Random Forest accuracy with less than 1%. The accuracy of other classifiers (Logistic Regression, Thunder SVM, and CART) stay the same after any elimination percentage. In the case of removing 90% of domain-specific words, the χ^2 approach and hyperplane-based enhanced the accuracy of both Naive Bayes and Random Forest classifiers compared with the reference experiment.

To further investigate the performance of our proposed hyperplane-based approach, we break the estimation of accuracy down by year instead of calculating the average across years. Fig. 8 shows trends in accuracy for two classifiers, Naive Bayes and Random Forest, for two elimination categories: 90% of domain-specific words vs 0% elimination (our reference category). We notice that the accuracy of both classifiers using our hyperplane-based approach outperform the χ^2 for the years from 1980 to 1999, and outperforms MI for all the years. Our approach further increases the performance of Naive Bayes by 12% for the year 1992 from 0.64 to 0.76. For Random Forest, our proposed approach increases the accuracy by 4% in 1981.

Overall, the three approaches play a key role in reducing the dimensionality of the corpus, which means reducing the execution time of the classification problem, and the hyperplane-based approach achieved comparable results with χ^2 and MI. We demonstrate the impact of feature elimination on execution time in Tables I. Table I presents the average execution time for all years of the five classifiers per elimination percentage. We can see from this table that when the percentage of elimination increases, the drop in the average execution time increases dramatically. We further compare the execution time for the

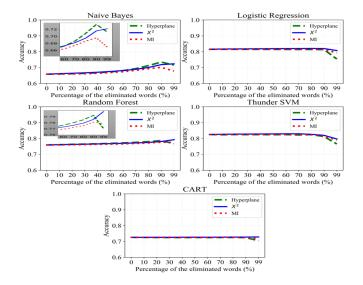


Fig. 7. Average classifier accuracy comparison on Hansard Speeches for all the years, using three different approach: hyperplane-based, χ^2 and MI by eliminating different percentages of words starting from shortest to longest distance from hyperplane, lowest to highest χ^2 value and lowest to highest mutual information.




Fig. 8. Classifier accuracy on Hansard Speeches dataset per year, using three different approach: hyperplane-based, χ^2 , and MI by eliminating 90% of words and keeping the words that have longest distance from hyperplane, highest χ^2 value and highest mutual information, and compare it with classifiers accuracy before any elimination.

three elimination strategies hyperplane-based, χ^2 , and MI. We find that the χ^2 approach has the lowest execution time 8 seconds, while MI has the highest. Our approach outperforms the MI, which only needs 152 seconds to generate the list of words for each year, while MI needs 1743 seconds, more than ten times longer.

Finally, we investigate the extent to which our approach generates word lists that are different from those generated by the two other approaches. To this end, we look at the intersection of the word sets generated by the three approaches,

TABLE I
AVERAGE EXECUTION TIME FOR EACH CLASSIFIER IN SECONDS

Percentage of elimination	NB	LR	RF	SVM	CART
0%	0.37	35	1296	733	533
10%	0.36	31	1260	686	525
20%	0.35	28	1191	661	521
30%	0.33	26	1127	643	506
40%	0.33	24	1099	626	502
50%	0.31	22	1034	611	488
60%	0.29	21	989	602	480
70%	0.28	19	977	589	477
80%	0.27	18	946	575	475
90%	0.25	15	830	556	448
99%	0.09	4	565	213	77

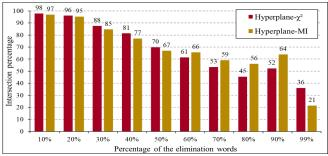


Fig. 9. Intersection between Hyperplane-based approach with the χ^2 and MI approach against the range of elimination percentages.

comparing our method against the other two for different percentage categories of elimination – see Fig. 9. The intersection is defined by the percentage of identical words between two approaches that remain after elimination, divided by the total number of remaining words after elimination. Fig. 9 shows that the overlap between the methodologies is not high when eliminate 99% of words, which means our hyperplane-based approach extracts words that are different from those extracted by the other two approaches, while maintaining the same accuracy. We present sample of the words that used to distinguish between two classes after eliminating 99% of words in Table II. We present examples of the remaining words after eliminating 99% of words per approach for the year 1980. These are the words with the largest distance from the hyperplane, highest χ^2 , and highest MI.

TABLE II PRESENTS WORDS FROM HANSARD SPEECHES DATASET FOR THE YEAR 1980 that are deemed most important by the hyperplane, χ^2 , and Mutual Information

Hyperplane words	χ^2	MI words
sparkbrook	minister	not
disservice	friend	for
benchers	secretary	hon
dispatch	state	and
duchy	he	is
sidcup	you	in
engagements	state	that
orme	conservative	to
mislead	she	of

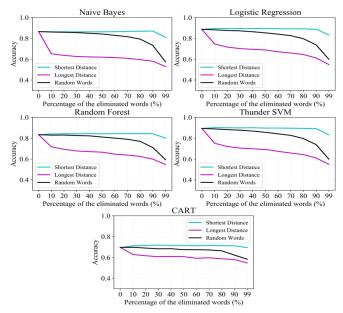


Fig. 10. Classifiers performance on IMDB movie review dataset by eliminating different percentage of words that have shortest, longest distance from hyperplane and by eliminating random words.

B. IMDB Movie Review Dataset

The accuracy of the five classifiers with respect to the range elimination percentages for the shortest distance, longest distance, and random words estimated from this dataset show the same trend as the Hansard Speeches dataset, as is illustrated in Fig. 10. Fig. 11 shows the classifier performance of testing the IMDB movie review dataset for the hyperplane-based approach and the two feature selection methods using five classifiers. It can be noticed that the accuracy for the Naive Bayes and Thunder SVM classifiers are improved by using the three approaches when eliminating 90% of words. The hyperplanebased approach performs better than the MI approach when eliminating 90% of the domain-specific words under Naive Bayes. The χ^2 is slightly higher than the hyperplane-based approach and the MI at all elimination percentages under Naive Bayes. The accuracy of the other classifiers (Logistic Regression, Random Forest, and CART) is stable before and after eliminating 90% of words using all approaches.

When removing 99% of domain-specific words, only χ^2 maintains the same accuracy, while the performance of the other two approaches drops. We note that the drop in performance cannot be explained by the small number of data points at this elimination level alone. After eliminating 99% of the words, there are 2,221 words remaining, with an average of 45-80 words per review, depending on which approach is being used, which should be enough distinguishable words to classify the data. As such, the drop in performance is a shortcoming of the two methods, though only at this high level of word elimination.

The intersection of the remaining words between the proposed approach with the χ^2 and MI approach against the range of elimination show the same trend as we observed in the Hansard Speeches dataset, which is illustrated in Fig. 12.

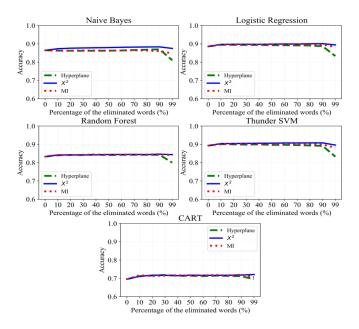


Fig. 11. Classifier performance comparison on IMDB movie review dataset using three different approach: hyperplane-based, χ^2 and MI by eliminating different percentages of words starting from shortest to longest distance from hyperplane, lowest to highest χ^2 value and lowest to highest mutual information.

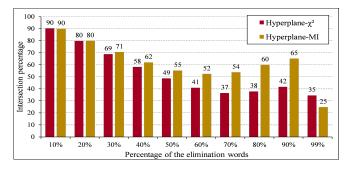


Fig. 12. Intersection between Hyperplane-based approach with the χ^2 and MI approach against the range of elimination percentages.

We also again present examples of the remaining words after eliminating 99% in Table III.

TABLE III Presents words from IMDB Movie Review Dataset that are deemed most important by the hyperplane, χ^2 , and Mutual Information

Hyperplane words	χ^2 words	MI words	
waste	bad	the	
renting	worst	and	
crap	waste	of	
stupid	awful	to	
suck	great	this	
bother	terrible	is	
unwatchable	horrible	in	
pile	excellent	It	

C. Pubmed

The curated Pubmed dataset includes abstracts from 100 pairs of different journals. For each pair, the accuracy of all

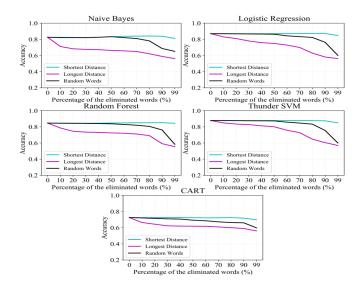


Fig. 13. Classifiers performance on 100 pairs of Pubmed dataset by eliminating different percentage of words that have shortest, longest distance from hyperplane and by eliminating random words

classifiers is calculated per all elimination percentages. Then, the average accuracy for all pairs is calculated and presented. Fig. 14 presents the average accuracy of the five classifiers with respect to the range of elimination percentages for the shortest distance, longest distance, and random words to the Pubmed dataset have the same trend to the Hansard Speeches dataset and the IMDB movie review dataset.

Fig. 14 shows the average classifier accuracy of testing the 100 pairs of Pubmed dataset for the hyperplane-based and two feature selection methods and five classifiers. The classifying accuracy for the Naive Bayes is improved by using the hyperplane-based and χ^2 . The hyperplane-based approach outperforms the MI approach when eliminating 90% of the domain-specific words for Naive Bayes, Logistic Regression and Thunder SVM. The accuracy of the other classifiers (Random Forest, and CART) is stable before and after eliminating 90% of words using all approaches.

We present the intersection of the remaining words between the proposed approach with the χ^2 and MI approach against the range of elimination on one pair, Cell and Journal of Prosthetic Dentistry, in Fig. 15. We find that the intersections have the same trend as those observed on the two other datasets. We present a sample of the remaining words after eliminating 99% of words in Table IV.

TABLE IV PRESENTS WORDS OF THE CELL AND JOURNAL OF PROSTHETIC DENTISTRY FROM PUBMED DATASET THAT ARE DEEMED MOST IMPORTANT BY THE HYPERPLANE, χ^2 , AND MUTUAL INFORMATION

Hyper plane words	χ^2 words	MI words
computeraided	denture	the
restorations	cell	of
provisional	we	and
castings	dental	in
impressions	implant	to
crowns	resin	that
fabrication	teeth	is

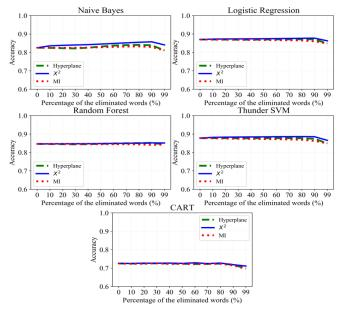


Fig. 14. Classifier performance comparison on 100 pairs of Pubmed datasets using three different approach: hyperplane-based, χ^2 and MI by eliminating different percentages of words starting from shortest to longest distance from hyperplane, lowest to highest χ^2 value and lowest to highest mutual information

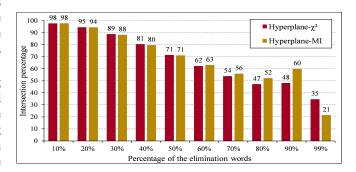


Fig. 15. Intersection between Hyperplane-based approach with the χ^2 and MI approach against the range of elimination percentages.

VII. CONCLUSION

This study proposed a novel mathematical approach for detecting domain-specific words called the Hyperplane-based approach. This new approach depends on the notion of low dimensional representation of the word in vector space and its distance from the hyperplane, where the domain-specific words are defined as the words with the shortest distance from the separating hyperplane. The performance of the proposed approach is quantified by the accuracy and the execution time of five classifiers: (1) Naive Bayes, (2) Random Forest, (3) Logistic Regression, (4) Thunder SVM, and (5) CART. This approach is validated using 138 sub-corpora from three datasets (Hansard Speeches, IMDB Movie Review, and Pubmed). Also, it is compared with two feature selection approaches, namely χ^2 and MI. For each feature selection method including the hyperplane-based approach and each corpus, various word elimination percentages are considered to find the optimal elimination percentage for each classifier and approach. The hyperplane-based approach generally improves the performance of the classifier and it achieved comparable performance with the χ^2 and MI. However, our experiments indicate that qualitatively the eliminated words significantly differ from other approaches. In addition, the method is more robust to the erroneous elimination of important words. The performance of our approach varies with respect to the classifier and the elimination percentages. For example, the Naive Bayes classifier presented the best improvement of accuracy before and after the elimination using our approach, and the optimal elimination percentage per our approach is 90% for all datasets. Finally, the proposed approach plays a key role in reducing the dimensionality of the corpus, which means reducing the classification execution time. The implementation of the hyperplane-based approach in different datasets is straight-forward and merging the hyperplane baseddomain words with other feature selection domain words is a future research recommendation. Replicability: Our code and results will be made available online when the paper is published.

ACKNOWLEDGEMENTS: This research has been supported by NSF grants #1405767, #2027864 and #1725573.

REFERENCES

- F. Zou, F. L. Wang, X. Deng, S. Han, and L. S. Wang, "Automatic construction of chinese stop word list," in *Proceedings of the 5th WSEAS* international conference on Applied computer science, 2006, pp. 1010– 1015.
- [2] T. Y. Chong, R. E. Banchs, and E. S. Chng, "An empirical evaluation of stop word removal in statistical machine translation," in *Proceedings* of the Joint Workshop on Exploiting Synergies between Information Retrieval and Machine Translation (ESIRMT) and Hybrid Approaches to Machine Translation (HyTra), 2012, pp. 30–37.
- [3] V. Jha, N. Manjunath, P. D. Shenoy, and K. Venugopal, "Hsra: Hindi stopword removal algorithm," in 2016 international conference on microelectronics, computing and communications (MicroCom). IEEE, 2016, pp. 1–5.
- [4] T. C. Bell, J. G. Cleary, and I. H. Witten, *Text compression*. Prentice-Hall, Inc., 1990.
- [5] N. Avudaiappan, A. Herzog, S. Kadam, Y. Du, J. Thatche, and I. Safro, "Detecting and summarizing emergent events in microblogs and social media streams by dynamic centralities," in 2017 IEEE International Conference on Big Data (Big Data). IEEE, 2017, pp. 1627–1634.
- [6] C. Gropp, A. Herzog, I. Safro, P. W. Wilson, and A. W. Apon, "Clustered latent Dirichlet allocation for scientific discovery," in 2019 IEEE International Conference on Big Data (Big Data), 2019, pp. 4503– 4511.
- [7] 2016. PubMed. (2016). https://www.ncbi.nlm.nih.gov/pubmed/.
- [8] A. L. Maas, R. E. Daly, P. T. Pham, D. Huang, A. Y. Ng, and C. Potts, "Learning word vectors for sentiment analysis," in *Proceedings of the 49th Annual Meeting of the Association for Computational Linguistics: Human Language Technologies*. Portland, Oregon, USA: Association for Computational Linguistics, June 2011, pp. 142–150. [Online]. Available: http://www.aclweb.org/anthology/P11-1015
- [9] E. Odell, "Hansard Speeches V2.6.0 [dataset]." [Online]. Available: https://evanodell.com/projects/datasets/hansard-data/
- [10] J. Kaur and P. K. Buttar, "A systematic review on stopword removal algorithms," *Int. J. Futur. Revolut. Comput. Sci. Commun. Eng*, vol. 4, no. 4, 2018.
- [11] M. P. Sinka and D. W. Corne, "Towards modernised and web-specific stoplists for web document analysis," in *Proceedings IEEE/WIC Inter*national Conference on Web Intelligence (WI 2003), 2003, pp. 396–402.
- [12] U. Garg, V. Goyal, U. Garg, and V. Goyal, "Effect of stop word removal on document similarity for hindi text," An Int. Journal Eng. Sci., vol. 2, no. December, 2014.

- [13] V. Gupta and G. S. Lehal, "Preprocessing phase of punjabi language text summarization," in *International Conference on Information Systems for Indian Languages*. Springer, 2011, pp. 250–253.
- [14] R. Puri, R. Bedi, and V. Goyal, "Automated stopwords identification in punjabi documents," *An Int. J. Eng. Sci.*, vol. 8, no. June, pp. 119–125, 2013
- [15] G. Zheng and G. Gaowa, "A comparative study on between mongolian stop words and english stop words," *Journal of chinese information* processing, vol. 4, pp. 35–38, 2011.
- [16] R. Rani and D. Lobiyal, "Automatic construction of generic stop words list for hindi text," *Procedia computer science*, vol. 132, pp. 362–370, 2018.
- [17] S. G. Miretie and V. Khedkar, "Automatic generation of stopwords in the amharic text," *International Journal of Computer Applications*, vol. 975, p. 8887, 2018.
- [18] F. Zou, F. L. Wang, X. Deng, S. Han, and L. S. Wang, "Stop word list construction and application in chinese language processing," WSEAS Transactions on Information Science and Applications, vol. 3, no. 6, pp. 1036–1044, 2006.
- [19] A. Alajmi, E. Saad, and R. Darwish, "Toward an arabic stop-words list generation," *International Journal of Computer Applications*, vol. 46, no. 8, pp. 8–13, 2012.
- [20] R. T.-W. Lo, B. He, and I. Ounis, "Automatically building a stopword list for an information retrieval system," in *Journal on Digital Informa*tion Management: Special Issue on the 5th Dutch-Belgian Information Retrieval Workshop (DIR), vol. 5, 2005, pp. 17–24.
- [21] J. K. Raulji and J. R. Saini, "Stop-word removal algorithm and its implementation for sanskrit language," *International Journal of Computer Applications*, vol. 150, no. 2, pp. 15–17, 2016.
- [22] R. M. Rakholia and J. R. Saini, "A rule-based approach to identify stop words for gujarati language," in *Proceedings of the 5th International Conference on Frontiers in Intelligent Computing: Theory and Applications*. Springer, 2017, pp. 797–806.
- [23] L. Hao and L. Hao, "Automatic identification of stop words in chinese text classification," in 2008 International Conference on Computer Science and Software Engineering, vol. 1, 2008, pp. 718–722.
- [24] T. Mikolov, W.-t. Yih, and G. Zweig, "Linguistic regularities in continuous space word representations," in *Proceedings of the 2013 conference of the north american chapter of the association for computational linguistics: Human language technologies*, 2013, pp. 746–751.
- [25] D. D. Lewis, "Naive (bayes) at forty: The independence assumption in information retrieval," in *European conference on machine learning*. Springer, 1998, pp. 4–15.
- [26] E. Sadrfaridpour, T. Razzaghi, and I. Safro, "Engineering fast multilevel support vector machines," *Machine Learning*, vol. 108, no. 11, pp. 1879– 1917, 2019.
- [27] Z. Wen, J. Shi, Q. Li, B. He, and J. Chen, "ThunderSVM: A fast SVM library on GPUs and CPUs," *Journal of Machine Learning Research*, vol. 19, pp. 797–801, 2018.
- [28] J. Lever, M. Krzywinski, and N. Altman, "Logistic regression," 2016.
- [29] T. K. Ho, "Random decision forests," in *Proceedings of 3rd international conference on document analysis and recognition*, vol. 1. IEEE, 1995, pp. 278–282.
- [30] L. Breiman, J. Friedman, C. J. Stone, and R. A. Olshen, Classification and regression trees. CRC press, 1984.
- [31] F. Pedregosa, G. Varoquaux, A. Gramfort, V. Michel, B. Thirion, O. Grisel, M. Blondel, P. Prettenhofer, R. Weiss, V. Dubourg, J. Vanderplas, A. Passos, D. Cournapeau, M. Brucher, M. Perrot, and E. Duchesnay, "Scikit-learn: Machine learning in Python," *Journal of Machine Learning Research*, vol. 12, pp. 2825–2830, 2011.
- [32] T. Mikolov, K. Chen, G. Corrado, and J. Dean, "Efficient estimation of word representations in vector space," arXiv preprint arXiv:1301.3781, 2013.