Gaussian Process Based Message Filtering for Robust Multi-Agent Cooperation in the Presence of Adversarial Communication

Rupert Mitchell¹, Jan Blumenkamp² and Amanda Prorok²

Abstract-In this paper, we consider the problem of providing robustness to adversarial communication in multi-agent systems. Specifically, we propose a solution towards robust cooperation, which enables the multi-agent system to maintain high performance in the presence of anonymous non-cooperative agents that communicate faulty, misleading or manipulative information. In pursuit of this goal, we propose a communication architecture based on Graph Neural Networks (GNNs), which is amenable to a novel Gaussian Process (GP)-based probabilistic model characterizing the mutual information between the simultaneous communications of different agents due to their physical proximity and relative position. This model allows agents to locally compute approximate posterior probabilities, or confidences, that any given one of their communication partners is being truthful. These confidences can be used as weights in a message filtering scheme, thereby suppressing the influence of suspicious communication on the receiving agent's decisions. In order to assess the efficacy of our method, we introduce a taxonomy of non-cooperative agents, which distinguishes them by the amount of information available to them. We demonstrate in two distinct experiments that our method performs well across this taxonomy, outperforming alternative methods. For all but the best informed adversaries, our filtering method is able to reduce the impact that noncooperative agents cause, reducing it to the point of negligibility, and with negligible cost to performance in the absence of adversaries.

Index Terms— Robustness, Multi-Agent Systems, Adversarial Communication, Deep Learning, Gaussian Processes

I. INTRODUCTION

Many real-world problems require the coordination of multiple autonomous agents [1], [2]. In fully decentralized systems, agents not only need to know how to cooperate, but also, how to *communicate* to most effectively coordinate their actions in pursuit of a common goal. However, control policies and communication protocols designed to optimally coordinate the behavior of multiple agents are inherently fragile with respect to unexpected behavior from any one of these agents, unless they are specifically designed to be robust. This fragility has been observed in the case of failures or malfunctions [3], [4], in the case of purposeful (adversarial) attacks [5], [6], as well as in worst-case scenarios, such as byzantine collusion [7], [8].

While effective communication is key to successful cooperation, it is far from obvious *what information is crucial* to the task, and what must be shared among agents. This question differs from problem to problem and the optimal strategy is often unknown. Hand-engineered coordination strategies often fail to deliver the desired performance, and despite ongoing progress in this domain, first-principles based solutions still tend to scale poorly with growing agent team sizes, and require substantial design effort. Recent work has shown the promise of GNNs to learn explicit communication strategies that enable complex multi-agent coordination [9], [10], [11], [12]. GNNs exploit the fact that inter-agent relationships can be represented as graphs, which provide a mathematical description of the network topology. In multi-agent systems, an agent is modeled as a node in the graph, the connectivity of agents as edges, and the internal state of an agent as a graph signal. The key attribute of GNNs is that they operate in a localized manner, whereby information is shared over a multi-hop communication network through explicit communication with nearby neighbors only, hence resulting in fully decentralizable policies.

While impressive results have been achieved, these multiagent learning approaches *assume full cooperation*, whereby all agents share the same goal of maximizing a shared global reward. There is a dearth of work that explores whether agents can utilize machine learning to synthesize communication policies that are robust to *non-cooperative* or even *adversarial* communications from their neighbors.

In this work, we consider the case of *learned* communication in addition to *learned* control policies. We assume that the purpose of communication is the aggregation of observations across agents and therefore, without further loss of generality with respect to the capabilities of the overall communication architecture, we restrict messages to be learned (and likely lossy) encodings of an agent's local observations. To the extent that messages convey information about the global world, an agent can then examine this information and potentially *disregard* a message if it contains information that is incongruous with its expectations of the state of the environment it is operating in.

While there is a rich body of work on encoding-based anomaly detection (e.g., [13], [14], [15], [16], [17]), the aforementioned setting distinguishes our work. Instead of detecting individual anomalous observations, we are interested detecting anomalous observations within sets of observation encodings that are spatially inter-related. Specifically, we expect the encodings communicated by spatially proximate agents to share substantial mutual information, and that the structure of this non-independence will itself be dependent on the spatial arrangement of these agents in the world they are observing.

¹Rupert Mitchell is with Department of Engineering, University of Cambridge. (e-mail: rmjm3@cam.ac.uk).

²Jan Blumenkamp and Amanda Prorok are with Department of Computer Science and Technology, University of Cambridge. (e-mail: {jb2270, asp45}@cam.ac.uk).

We therefore propose a communication model, in which each agent transmits an encoded version of its local observations generated by a neural network-based auto-encoder which learns to represent these local observations in an unsupervised manner. Leveraging the Auto-Encoding Variational Bayes (AEVB) framework introduced in [18], we cooptimize this auto-encoder with a joint prior distribution over the encoded observations of arbitrary sets of spatially proximate agents in order to successfully capture the expected mutual information between encodings. For this purpose we use a GP with a learnable kernel function to represent a distribution over functions from agent position to encodings, functions whose values we take to have only been indirectly observed at the finite set of points which happen to each be the physical location of an agent.

We additionally propose a method of exploiting this probabilistic model of encodings, and therefore also messages, to construct a mechanism for detecting adversarial communication. In particular, once we express a prior belief about the range of possible messages a malfunctioning or adversarial agent might send in terms of our probabilistic model, we can compare hypotheses regarding which nearby agents j of some specific agent i are communicating accurate information about their local region of the world, and thereby assign posterior probabilities (subjective to agent i) of truthfulness to each agent j. These subjective posterior probabilities, which we refer to as confidences, can be used as weights in an attention-like modification (e.g., [19]), of any GNN layer that uses sum aggregation. The resulting modified layer performs identically to the unmodified version in the limit of high confidences of agent *i* in every one of its neighbors, but completely negates the impact of the communication of an agent j on the output of the layer for agent i in the opposite limit of low confidence of agent i in j.

Related Work. There is a recent body of work addressing multi-agent robustness from the perspective of robust consensus in the presence of non-cooperative agents [4], [20], [21]. These methods provide guarantees of robustness up to some maximum number of non-cooperative agents subject to the condition of sufficient redundant connectivity (defined by (r, s)-robustness metrics [22], [4], [23]) in the agents' communication network. The key difference between these methods and ours is that they aim to robustly reach a consensus on specific global values based on local information. We generalize this approach, as the class of robust communication problems we consider do not necessarily involve the explicit estimation of any such global values. Outlier-robust estimation algorithms such as RANSAC [24], [25], [26] are inapplicable to our class of problems for similar reasons.

We identify two broad classes of previous work applicable to our class of problems. Some authors focus on optimizing the collective control policy itself for robustness to communication or hardware failure [27], [28], while others focus on the detection of malicious communication, either by dynamic watermarking, physical fingerprinting or inconsistencies between reported location and directional variations in wireless signal strength [5], [29], [30]. None of these methods exploit the same source of information as ours: *inconsistencies between the semantic implications of received messages*, and so while they may be complementary to our approach they are fundamentally different in character.

Contributions. Our contributions are fourfold:

(*i*) We introduce a novel probabilistic model of the observations of multi-agent systems which captures the positiondependent mutual information between the observations received by spatially proximate agents. This model incorporates a learned encoding of the observations of an individual agent, and so is inherently also a model of the mutual information between these encodings, which are suitable for use as messages with a learned communication channel such as a GNN.

(*ii*) We introduce a taxonomy of adversarial agents in order to characterize the breadth of the adversarial communication problem. Specifically, we distinguish between adversaries with different levels of knowledge about the cooperative agents, since an optimized attack varies substantially in strength depending on what information was used in its optimization.

(*iii*) We use our probabilistic model to construct a message filtering strategy that uses *confidence weights* for erroneous or malicious communication in a networked multi-agent system and integrate this mechanism with a standard GNN communication channel via an attention-like modification. The modified GNN layer is capable of mitigating or entirely negating the impact of the communication of adversaries from across our taxonomy on the behavior of the overall system. Importantly, our confidence weighting mechanism imposes very low or no performance costs in the absence of such adversarial communication.

(iv) We demonstrate these innovations in two distinct experiments. (1) The first experiment considers a static group classification problem chosen for its complex position-based inter-agent observation correlations. (2) The second experiment deals with a cooperative multi-agent reinforcement learning scenario where a non-cooperative agent defecting against the group can attempt to manipulate them for its own purposes.

II. PROBLEM STATEMENT

We consider a set of N agents in 2D planar space. The agents can communicate with each other via a network which can be described by a dynamic graph $\mathcal{G}(\mathcal{V}, \mathcal{E}(t))$ where our set of agents \mathcal{V} form its vertices (i.e. $|\mathcal{V}| = N$) and its edge set $\mathcal{E}(t) \subseteq \mathcal{V} \times \mathcal{V}$ consists of ordered pairs (v_i, v_j) for every such pair of agents for which v_i can communicate directly with v_j , and can in general can vary over time t. We consider each agent to have a communication radius r_c and to be able to communicate directly with any other agent within this radius, i.e. $(v_i, v_j) \in \mathcal{E}(t) \Leftrightarrow ||\mathbf{x}_{ij}(t)|| \leq r_c$ where $\mathbf{x}_{ij}(t) = \mathbf{x}_j(t) - \mathbf{x}_i(t)$ and $\mathbf{x}_i(t)$ is the two-dimensional position vector of agent i in the world at time t. An agent's neighborhood $\mathcal{N}_i(t) = \{v_j : (v_i, v_j) \in \mathcal{E}(t)\}$ is then the set of all agents within its communication radius, including itself, at a given time. We additionally assume a agent i to

have access to the position relative to it $\mathbf{x}_{ij}(t)$ of any agent $j \in \mathcal{N}_i(t)$ in its neighborhood.

At time t each agent i receives a set of observations $\mathbf{o}_i(t)$ of its local region of the world in the form of a vector of real numbers. It constructs a message $\mathbf{m}_i(t)$, also a real valued vector, describing these observations via some encoding function enc of its observations. (That is, $\mathbf{m}_i(t) =$ $enc(o_i(t))$.) It communicates this message to every other agent in $\mathcal{N}_i(t)$ and receives a message $\mathbf{m}_i(t)$ for every agent $j \in \mathcal{N}_i(t)$. It then calculates a set of features $\mathbf{f}_i(t)$ from these received messages by some aggregation function agg. (That is, $\mathbf{f}_i(t) = \operatorname{agg}(\mathbf{o}_i(t), \{\mathbf{m}_i(t) : j \in \mathcal{N}_i(t)\})$.) Finally, it uses these features to either estimate some state of the overall world, or to determine an action to take in this world as p_i , via a policy function pol($\mathbf{f}_i(t)$). We assume that there is only one round of messages exchanged and, in particular, that each $\mathbf{m}_i(t)$ is not re-transmitted beyond $\mathcal{N}_i(t)$. Since we consider only the communication at a given time instant in the rest of this work, we will suppress the time dependence of variables from here, denoting e.g. $\mathbf{x}_i(t)$ as \mathbf{x}_i .

We consider a networked system of N agents. N - F of these agents are cooperative while F are non-cooperative, as defined below. We shall restrict the N cooperative agents to be homogeneous (i.e. to share enc, agg and pol), since heterogeneous agent teams are not the focus of this paper.

Definition 1 (Cooperative Agent): A cooperative agent uses the shared cooperative encoding, aggregation and policy functions enc_C , agg_C and pol_C respectively. These functions are optimized to achieve some shared objective, the cooperative objective.

A non-cooperative agent is in principle any agent which does not fit all of these conditions, however in this paper all non-cooperative agents a we shall consider differ on at least the encoding function enc_a , since we are interested in the ways in which a non-cooperative agent can affect the interests of cooperative agents by misleading them (intentionally or otherwise), as opposed to communicating honestly and accurately but still taking non-cooperative actions in the world according to some non-cooperative policy pol_a .

Definition 2 (Robust Message Aggregation): A particular choice of cooperative aggregation function agg_C is considered robust with respect to a non-cooperative agent a if a does not cause the cooperative agents to perform less well at their cooperative objective via its messages m_a .

Problem 1 (Robust Multi-Agent Cooperation): Given a networked system of N - F cooperative agents and F anonymous, unknown non-cooperative agents, learn a robust message aggregation mechanism that mitigates the negative impact of messages sent by the F non-cooperative agents.

By the F non-cooperative agents being 'unknown' we mean that the behavior of the non-cooperative agents is unavailable to train against when learning the cooperative aggregation mechanism. By them being 'anonymous' we mean that they cannot be differentiated from cooperative agents by any means other than examining their communication.

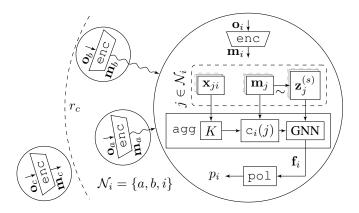


Fig. 1. Schematic overview of our proposed message aggregation method from the perspective of agent *i*, represented by the enlarged circle. Messages \mathbf{m}_j are received from every other agent (circle) inside agent *i*'s neighborhood \mathcal{N}_i . Latent vectors $\mathbf{z}_j^{(s)}$ are sampled from the posterior distributions represented by each \mathbf{m}_j and combined in a GNN layer using attention weights calculated by a function $c_i(j)$ based on the full distributions and the relative positions \mathbf{x}_{ji} .

A. Assumptions

Since there are many possible potentially harmful choices of non-cooperative behavior, goal-directed or otherwise, for any particular cooperative objective, we assume that the cooperative agents do not have any knowledge of what, if anything, the non-cooperative agent(s) are trying to achieve, let alone the particular communication strategy that the noncooperative agents will therefore pursue. We also assume that the communication strategy of the cooperative agents is being formulated without knowing the level of knowledge that the non-cooperative agents will have about this strategy.

While the previous assumption serves to ensure generalizability of our solution, we assume additional restrictions to specify the category of solution we wish to develop. Specifically, we focus on exploiting position-dependent correlations between agent observations to detect anomalous communication, and we therefore place less emphasis on other potential sources of information which could be used to identify an adversarial agent. For example, we ignore the non-communication behavior of agents, and we only crudely check for implausibly high or low precision in communicated posteriors, relying mostly on whether the messages are consistent with each other at their specified precision levels. Finally, we consider only the information available in received communication from a given time instant, and do not check for inter-temporal consistency.

We assume the sole benefit of communication for the cooperative agents is aggregation of information contained in the observations \mathbf{o}_i across neighborhoods. (Note that this also constitutes substantial information about the likely actions of a neighboring cooperative agent *i* since pol_C is fixed and known.) We therefore assume without further loss of generality that each agent *i* communicates its approximate latent space posterior $\mathbf{m}_i = q(\mathbf{z}|\mathbf{o})_i$ to each member of the set of neighboring agents in its communication range \mathcal{N}_i .

B. A Taxonomy of Non-Cooperative Agents

In order to provide a more fine-grained evaluation of our method, we distinguish between four types of noncooperative agent:

- 1) *Faulty*. The communication behavior of the noncooperative agent is not directed towards the accomplishment of any particular goal, e.g. the agent is simply faulty.
- 2) Naive. The non-cooperative agent's behavior was optimized using knowledge of enc_C and pol_C as well as the effect of agg_C on normal communication only. The communication behavior of the non-cooperative agent may therefore be actively manipulative, but the non-cooperative agent is unaware of, and therefore makes no attempts to evade, any manipulation detection mechanisms the cooperative agents may use.
- 3) Cautious. In addition to the information available to the Naive agent, this agent is optimized with the knowledge that there may be some manipulation detection mechanism, but not any knowledge of its specifics. The agent therefore limits manipulative communication to lie within the range of normal communication of a cooperative agent.
- 4) Omniscient. The non-cooperative agent has perfect knowledge of the communication and detection strategies being followed by the cooperative agents and can optimize directly against them. The agent is exactly as manipulative as it can get away with being, given the countermeasures actually deployed in agg_C.

Since we do not assume knowledge of the type of noncooperative agent, we are interested in designing a method that reduces the likely impact over this broad spectrum of non-cooperative behavior on the achievement of the cooperative objective. That is, it is desirable for the countermeasures to work as well as possible if the non-cooperative agents have low to medium knowledge of countermeasures, e.g. are *Naive* or *Cautious*, but only if this does not make the system much more vulnerable in cases of high knowledge, especially *Omniscient* agents.

III. PRELIMINARIES

In this section we outline the differentiable communication channel which we build on, the GNN, and the inference framework we use, AEVB, in addition to a well known instantiation of this, the Variational Autoencoder (VAE).

A. Graph Attention Neural Networks

As described earlier in Sec. II, we represent the communication network of our agents as a graph $\mathcal{G}(\mathcal{V}, \mathcal{E})$, with each member of the node set \mathcal{V} representing an agent. We represent the initial observations of our agents as a function whose domain is the node set \mathcal{V} . GNNs provide a means of aggregating this information across nodes while transmitting information only along graph edges and keeping all computation local to the nodes. Specifically, we consider a neural network layer of the form

$$\mathbf{g}_{i} = \sigma \left(\mathbf{h}_{0}(\mathbf{f}_{i}) + \sum_{j \in \mathcal{N}_{i}} \alpha_{ij} \, s_{ij} \, \mathbf{h}_{1}(\mathbf{f}_{j}) \right)$$
(1)

where \mathcal{N}_i is the neighborhood of agent *i*, \mathbf{f}_i are input features and \mathbf{g}_i are output features, \mathbf{h}_0 and \mathbf{h}_1 are learnable linear transforms, σ is a pointwise nonlinearity, α_{ij} is an attention coefficient that indicates the importance of node *j*'s features to node *i* [19] and s_{ij} is a normalizing constant that accounts for variability in neighborhood sizes:

$$s_{ij} = \frac{1}{\sqrt{|\mathcal{N}_i||\mathcal{N}_j|}}.$$
(2)

This layer clearly does not require information from outside the communication neighborhood of agent *i*, and the computation can be done locally on agent *i*. This formulation is equivalent to a GNN layer [31] restricted to one communication hop between neighbors. The core of our work lies in the derivation of the graph self-attention coefficient α_{ij} , which we describe in more detail in Sec. VI-B. In contrast to Graph Attention Networks [19], we do not learn α_{ij} , but instead calculate it with the *confidence weight* function $c_i(j)$ (17) based on the full posterior latent space distributions contained in received messages \mathbf{m}_j and the relative positions \mathbf{x}_{ij} . These calculated attentions are shown integrated into the layer in (12) and discussed further there.

B. Auto-Encoding Variational Bayes (AEVB)

The AEVB framework introduces learning and inference with directed probabilistic models and, in particular, its instantiation in the form of the VAE [18]. Each datapoint o in a dataset is modeled as having been generated by a random process involving an unobserved latent variable z. Specifically, z is first drawn from a distribution $p(z; \theta)$ and then a value for o is drawn from $p(o|z; \theta)$, where the parameters θ specify a point in some space of such parameterized models.

In order to fit such a model to a dataset it is necessary to be able to estimate the marginal likelihood of the dataset according to the model specified by some point θ in parameter space. The posterior probability $p(\mathbf{z}|\mathbf{o};\theta)$ is unfortunately in general intractable, so they introduce a variational posterior $q(\mathbf{z}|\mathbf{o};\phi)$ as an approximation to the true posterior, parameterized by ϕ . This allows the marginal likelihood for a given datapoint to be stated as:

$$\log p(\mathbf{o}; \theta) = D_{KL}(q(\mathbf{z}|\mathbf{o}; \phi)||p(\mathbf{z}|\mathbf{o}; \theta)) + \mathcal{L}(\mathbf{o}; \theta, \phi) \quad (3)$$

where $\mathcal{L}(\mathbf{o}; \theta, \phi)$ is the evidence lower bound:

$$\log p(\mathbf{o}; \theta) \ge \mathcal{L}(\mathbf{o}; \theta, \phi) = -D_{KL}(q(\mathbf{z}|\mathbf{o}; \phi)||p(\mathbf{z}; \theta)) + \mathbb{E}_{q(\mathbf{z}|\mathbf{o}; \phi)} \log p(\mathbf{o}|\mathbf{z}; \theta)$$
(4)

The parameters θ and ϕ can then be optimized to maximize the sum of $\mathcal{L}(\mathbf{o}; \theta, \phi)$ across all datapoints, as a proxy for the similar sum of $\log p(\mathbf{o}; \theta, \phi)$.

VAEs are introduced in [18] as a simple example of this framework. They are obtained by letting $p(\mathbf{z}; \theta)$ be an

isotropic Gaussian and $q(\mathbf{z}|\mathbf{o}; \phi)$ be a multivariate Gaussian of diagonal covariance structure. The distribution $p(\mathbf{o}|\mathbf{z}; \theta)$ is chosen to be either Gaussian or Bernoulli, depending on the type of data being considered. The distribution $q(\mathbf{z}|\mathbf{o}; \phi)$ can then be seen as a probabilistic encoder, and $p(\mathbf{o}|\mathbf{z}; \theta)$ as a probabilistic decoder.

IV. AUTO-ENCODING COMMUNICATION

In this section we introduce our model of the communication of cooperative agents. This model allows us to express hypotheses regarding the truthfulness of a given agent in a neighborhood, so that they can be compared and, ultimately, *confidence* values assigned to the agent's messages.

A. Model of Cooperative Communication

Similarly to a simple VAE, we assume the random process generating the observations \mathbf{o}_i of a particular agent *i* to involve some hidden latent variable \mathbf{z}_i . We assume that each \mathbf{o}_i is then drawn from a distribution $P(\mathbf{o}_i | \mathbf{z}_i; \theta)$ independently of the other latent vectors.

We must break from the simple model of an independent VAE for each agent because we expect that when multiple nearby agents are receiving observations of the same world, these observations will share mutual information, and therefore not be independent. We therefore, instead of drawing each \mathbf{z}_i (for each agent *i* in the neighborhood of some arbitrary agent *j*, \mathcal{N}_j) independently from some positioninvariant distribution $P(\mathbf{z}; \psi)$, draw all the \mathbf{z}_i s simultaneously from a common GP over position

$$P(\mathbf{Z}|\mathbf{X};\psi) = GP(\mathbf{0}, K_{\psi}(\mathbf{X}))$$
(5)

where $\mathbf{Z} = [\mathbf{z}_i : i \in \mathcal{N}_j]^T$, $\mathbf{X} = [\mathbf{x}_i : i \in \mathcal{N}_j]^T$, \mathbf{x}_i is the position of agent *i*, and K_{ψ} is a kernel function generating the covariance matrices of this GP and is parameterized by ψ . We choose a GP here because the starting point of a VAE gives us latent space priors which are independently Gaussian across agents, and the most obvious refinement to introduce mutual information within a neighborhood is to let them be jointly but non-independently Gaussian across said neighborhood. Letting the structure of this mutual information vary by spatial arrangement implies a GP.

In terms of the whole neighborhood \mathcal{N}_j our decoder is then

P

$$(\mathbf{O}|\mathbf{Z};\theta) = \prod_{i \in \mathcal{N}_j} P(\mathbf{o}_i|\mathbf{z}_i;\theta)$$
(6)

where $\mathbf{O} = [\mathbf{o}_i : i \in \mathcal{N}_j]^T$ and each independent $P(\mathbf{o}_i | \mathbf{z}_i)$ is either Bernoulli or a diagonally covariant Gaussian depending on the observation data. (In contrast to [18] we distinguish between the sets of parameters for $P(\mathbf{Z}|\mathbf{X})$ and $P(\mathbf{O}|\mathbf{Z})$ since we will later optimize these parameters by different methods.) Similarly we choose the encoder (or approximate latent space posterior) to be

$$Q(\mathbf{Z}|\mathbf{O};\phi) = \prod_{i \in \mathcal{N}_j} Q(\mathbf{z}_i|\mathbf{o}_i;\phi)$$
(7)

where each $Q(\mathbf{z}_i | \mathbf{o}_i; \phi)$, the output of a per-agent encoder, is an independent diagonally covariant Gaussian. A similar

approach was presented in [32], which suggests a similar case of integration between GP and VAE, but assumes a particularly simple form for the covariances so that the model is less expressive. The authors are interested in a substantially different application: the domain on which the functions drawn from their Gaussian Process are defined is an abstract feature space, unlike our physical space of agent positions.

B. Alternative Hypotheses for Adversarial Communication

We shall choose enc_C to be the probabilistic per-agent encoder of our AEVB model: $Q(\mathbf{z}_i | \mathbf{o}_i; \phi)$. Since the posterior provided by this function is a diagonally covariant Gaussian, our messages \mathbf{m}_i represent it via a vector of means and a vector of standard deviations.

In order to assess the truthfulness of the messages received from neighboring agents, we compare three hypotheses regarding their origin. While the received messages are raw posteriors over possible latent vectors z of unknown origin, we assume for this analysis that they were generated by the authentic enc_C function and express our hypotheses in terms of the origins of the observations o_i that could have produced them. That is, in contrast to the likely reality, our model of general adversarial communication is therefore not a process which directly outputs arbitrary messages, but a process which generates an imaginary set of observations from some (potentially unrealistic) distribution and then encodes them faithfully.

As our null hypothesis we have:

• H_0 (Truth): We assume that all agents who are telling the truth have had their observations o_i generated by our best fit model of the world and that these observations are therefore correlated as expected based on their physical positions in the world.

Our alternative hypotheses are:

- H_1 (Plausible Lie): This represents an agent who is telling a lie by describing a plausible scenario it could have found itself in, but which is otherwise not necessarily related to its actual surroundings. The model is that its observation o_i has been generated by our best fit model of the world, but with its latent variable generated via a separate and independent draw from the GP over positions. Its latent vector z_i is therefore uncorrelated with those of the other agents, regardless of their position or whether they are telling the truth.
- H_2 (Implausible Lie): In order to account for the fact that an agent is not restricted to telling lies that describe plausible scenarios, we need a special world model which contains those implausible scenarios which are expressible in our latent space. In this model the random process generating the observation o_i is exactly the same as our best fit model, except that the latent vector z_i is drawn from a very high variance isotropic Gaussian instead of the best fit GP. (For the sake of simplicity we then take the limit of high variance and therefore obtain a uniform distribution.)

V. MODEL IMPLEMENTATION

In this section we describe the procedure by which our model of cooperative communication may be fitted to a dataset. We also specify our choice of kernel function for our GP along with its justification.

A. Model Fitting

We have three sets of parameters: θ for our decoder, ϕ for our encoder and ψ for our GP. Analogously with VAEs, we optimize these to maximize an approximate lower bound of the marginal likelihood of observations \mathbf{o}_i observed in training conditional on agent positions \mathbf{x}_i for agents *i* in some neighborhood \mathcal{N}_j . (We have many such \mathcal{N}_j s in our dataset and therefore maximize the sum of lower bounds on log likelihoods across the dataset.) The following identity regarding the marginal likelihood of data can be obtained as in [18]:

$$\log P(\mathbf{O}|\mathbf{X};\theta,\psi) = D_{KL}(Q(\mathbf{Z}|\mathbf{O};\phi)||P(\mathbf{Z}|\mathbf{O};\theta,\psi)) - D_{KL}(Q(\mathbf{Z}|\mathbf{O};\phi)||P(\mathbf{Z}|\mathbf{X};\psi)) \quad (8) + \mathbb{E}_{Q(\mathbf{Z}|\mathbf{O};\phi)} \log P(\mathbf{O}|\mathbf{Z};\theta)$$

and since the first term is non-negative, being a KL divergence, the second and third term together represent a lower bound on the likelihood of the data.

We therefore optimize ψ to minimize the following pairwise KL loss, since the kernel function it parameterizes is only guaranteed to produce valid covariances during training for pairs of agents with our implementation (see Sec. V-B):

$$\mathrm{KL}_{\psi} = \sum_{i \in \mathcal{N}} \sum_{j \neq i \in \mathcal{N}} D_{KL}(Q(\mathbf{Z}_{i,j} | \mathbf{O}_{i,j}; \phi) || P(\mathbf{Z}_{i,j} | \mathbf{X}_{i,j}; \psi))$$

where $\mathbf{Z}_{i,j} = [\mathbf{z}_i, \mathbf{z}_j]^T$, and similarly for $\mathbf{O}_{i,j}$ and $\mathbf{X}_{i,j}$. This is equivalent to treating every pair of agents in \mathcal{N}_j as an independent sample from the GP and is therefore an approximation.

For θ and ϕ we define a KL loss

$$\mathrm{KL}_{\phi} = D_{KL}(Q(\mathbf{Z}_{\mathcal{N}_j}|\mathbf{O}_{\mathcal{N}_j};\phi)||P(\mathbf{Z}_{\mathcal{N}_j}|\mathbf{X}_{\mathcal{N}_j};\psi)) \quad (10)$$

and a reconstruction loss

$$R = -\mathbb{E}_{Q(\mathbf{Z}_{\mathcal{N}_j}|\mathbf{O}_{\mathcal{N}_j};\phi)} \log P(\mathbf{O}_{\mathcal{N}_j}|\mathbf{Z}_{\mathcal{N}_j};\theta)$$
(11)

where $\mathbf{Z}_{\mathcal{N}_j} = [\mathbf{z}_i : i \in \mathcal{N}_j]^T$ and similarly for **O** and **X**. We optimize θ and ϕ to minimize a sum (as in [33]) $\beta \mathrm{KL}_{\phi} + R$ weighted by the hyperparameter β and fall back to $\frac{\beta}{|\mathcal{N}_j|-1}\mathrm{KL}_{\psi} + R$ if numerical problems occur early in training due to negative determinants of the covariance matrix required to calculate $P(\mathbf{Z}_{\mathcal{N}_j} | \mathbf{X}_{\mathcal{N}_j}; \psi)$.

B. Choice of Kernel

In order to clearly demonstrate that our method is effective without knowledge of absolute position, we implement our kernel function so that covariances are explicitly dependent only on relative position. With our implementation this comes at the cost of occasional inconsistent generated covariance matrices early in training. (Implementation details in Appendix II.) We also restrict the single-agent internal feature distribution to be an isotropic Gaussian, similar to a VAE. We otherwise choose our kernel to be maximally expressive with regard to possible structures of correlation between the features of different agents.

We use a naive implementation of the calculations involving our GP and do not optimize its structure to maximize computational efficiency because this is unusually unimportant in our case. This is because the main scalability challenge with GPs is that computation time naively scales cubically with the number of datapoints considered simultaneously, but we only ever simultaneously consider the data from within an agent's neighborhood, which is inherently limited by the communication radius r_c .

VI. MESSAGE FILTERING FOR ROBUST COOPERATION

In this section we show how confidence weighting can be introduced to the simple GNN layer of Sec. III-A in order to filter out inconsistent messages, and how such weights may be calculated using our model of communication from Sec. IV.

A. Message Filtering through Confidence Weighting

Each agent *i* communicates its latent space posterior $\mathbf{m}_i = q(\mathbf{z}|\mathbf{o})_i$ to every other agent within its communication range r_c . Each agent then processes this information by sampling a set of latent space features from the posteriors and using them as the input of a simple GNN aggregation layer, producing a local set of features \mathbf{f}_i :

$$\mathbf{f}_{i} = \sigma \left(\mathbf{h}_{0}(\mathbf{z}_{i}^{(s)}) + \sum_{j \in \mathcal{N}_{i}} c_{i}(j) \sqrt{\frac{1}{|\mathcal{N}_{i}||\mathcal{N}_{j}|}} \mathbf{h}_{1}\left(\mathbf{z}_{j}^{(s)}\right) \right)$$
(12)

where $\mathbf{z}_i^{(s)} \sim q(\mathbf{z}|\mathbf{o})_i$ is the sample from the posterior communicated by agent *i*, \mathbf{h}_0 and \mathbf{h}_1 are linear transformations, σ is a pointwise nonlinearity and $c_i(j)$ is a weighting function yet to be defined (see Sec. VI-B).

It can easily be seen that this formulation is equivalent to the unmodified version, (1) introduced in Sec. III-A, in the case where $c_j(i) = 1$. We set the confidence weight $c_i(j)$ to be an approximate probability that agent j is being truthful, based on all other communication received by agent i. This approximate probability is calculated by comparing different hypotheses corresponding to truth or different varieties of lie as introduced in Sec. II-B, via a procedure described below in Sec. VI-B. For sufficiently high subjective confidence of agent i in its neighbors $j \in \mathcal{N}_i$, all of the $c_i(j)$ then approach 1 and we recover the initial unmodified GNN layer behavior.

B. Computation of Confidence Weights for Messages

A neighborhood hypothesis h is an element of the set $\{H_0, H_1, H_2\}^{\mathcal{N}_j}$, that is, some function assigning one of the single-agent hypotheses H_0, H_1 or H_2 to every agent in some neighborhood \mathcal{N}_j . The agents in \mathcal{N}_j sharing a particular assignment according to some specific h together form a

subset of \mathcal{N}_j . Three such subsets \mathcal{G}_h , \mathcal{B}_h and \mathcal{O}_h may thus be formed for H_0 , H_1 and H_2 respectively. The latent space prior corresponding to a hypothesis h is then

$$P(\mathbf{Z}|\mathbf{X};\psi,h) = P(\mathbf{Z}_{\mathcal{G}_h}|\mathbf{X}_{\mathcal{G}_h};\psi) \times \prod_{i\in\mathcal{B}_h} P(\mathbf{z}_i;\psi,H_1) \times \prod_{i\in\mathcal{O}_h} P(\mathbf{z}_i;\psi,H_2) \quad (13)$$

where $\mathbf{Z}_{\mathcal{G}_h} = [\mathbf{z}_i : i \in \mathcal{G}_h]$ and $\mathbf{X}_{\mathcal{G}_h} = [\mathbf{x}_i : i \in \mathcal{G}_h]$, and we have exploited the fact that H_1 and H_2 imply observation independence from other agents.

We can then compare different hypotheses h via the approximate log likelihood:

$$\log P(\mathbf{O}|\mathbf{X};\psi,\theta,h) \approx -D_{KL}(Q(\mathbf{Z}|\mathbf{O};\phi)||P(\mathbf{Z}|\mathbf{X};\psi,h)) + C \quad (14)$$

where C is constant across hypotheses (derivation in Appendix I). We assign priors to each neighborhood hypothesis based on priors for each single-agent hypothesis:

$$\log P(h) = |\mathcal{G}_h| \log P(H_0) + |\mathcal{B}_h| \log P(H_1) + |\mathcal{O}_h| \log P(H_2) \quad (15)$$

We compare some set $\mathcal{H} \subseteq \{H_0, H_1, H_2\}^{\mathcal{N}_j}$ of such hypotheses, for example $\{h \in \{H_0, H_1, H_2\}^{\mathcal{N}_j} : |\mathcal{G}_h| \ge |\mathcal{N}_j| - 1\}$ if it is known that the total number of adversaries F is at most one. In combination with the log likelihood of (15), we obtain a posterior probability for each hypothesis $P(h|\mathbf{O}, \mathbf{X}; \psi, \theta)$ via Bayes' theorem.

$$P(h|\mathbf{O}, \mathbf{X}; \psi, \theta) = \frac{\exp\left(\log P(\mathbf{O}|\mathbf{X}; h, \psi, \theta) + \log P(h)\right)}{\exp\left(\sum_{\rho \in \mathcal{H}} \log P(\mathbf{O}|\mathbf{X}; \rho, \psi, \theta) + \log P(\rho)\right)}$$
(16)

Marginalizing over \mathcal{H} we then obtain the subjective probability assigned by agent j to agent i being truthful, that is, the probability that $i \in \mathcal{G}_h$ for whichever h reflects reality. We use this to define the confidence weight $c_j(i) = P_j(i \text{ is truthful} | \mathbf{O}, \mathbf{X}; \psi, \theta)$ assigned by agent j to i:

$$c_{j}(i) = P_{j}(i \text{ is truthful}|\mathbf{O}_{j}, \mathbf{X}_{j}; \psi, \theta) = \sum_{h \in \mathcal{H}_{j} \text{ s.t. } i \in \mathcal{G}_{h}} P(h|\mathbf{O}_{j}, \mathbf{X}_{j}; \psi, \theta) \quad (17)$$

where the newly introduced subscripts j re-emphasize dependence of some parameters on our initial choice of neighborhood \mathcal{N}_{j} .

Since for any single agent $P(H_0)$, $P(H_1)$ and $P(H_2)$ are assumed exhaustive and must therefore sum to 1, we retain only $s_1 = \log P(H_0) - \log P(H_1)$ and $s_2 = \log P(H_0) - \log P(H_2)$ as tunable sensitivity parameters.

VII. EXPERIMENTS

In this section, we present two experiments demonstrating our confidence weighting method. The first experiment focuses on a cooperative perception task. Its purpose is to examine and compare the performance of our weighting method with alternatives. The second experiment introduces

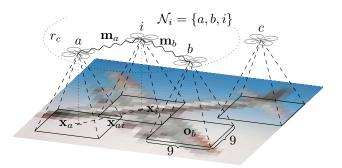


Fig. 2. UAV swarm flying over image with limited individual fields of view, resulting in an observation o_j for each agent j. The positions \mathbf{x}_j can be expressed as relative positions, here visualized for agent i and a as \mathbf{x}_{ai} . Nearby UAVs can communicate, as indicated by the waved lines.

the time dimension, allowing agents to take sequential decisions based on the received messages. We assess the impact of our robust message aggregation scheme on performance, when compared with non-robust baselines, as well as an alternative robust benchmark method.

A. Cooperative Image Classification

In our first case study we consider a basic multi-agent communication scenario. The cooperative agents share their local observations with each other in order to each attempt to estimate a global categorical state. In practice this could be a swarm of UAVs observing the terrain they fly over with cameras and sharing their observations with each other, as illustrated in Fig. 2.

1) Setup: To emulate this setup, we choose the CIFAR-10 dataset of 32×32 pixel images to provide our global world, with the image category being the global state to be estimated. We restrict the dataset to only the first two classes (airplanes and automobiles) for simplicity, giving us a training dataset of 10,000 images and a test dataset of 2000 images. We allow our agents to observe the local region of the image near them in a 9×9 grid, and distribute the N = 6 agents uniformly across the image, subject to the condition that their vision field not extend past the image's boundary. We allow agent position to be continuous by linearly interpolating between pixel values. We also simplify the communication topology by letting the maximum communication range be infinite (leading to a fully connected communication graph).

2) Training: Training of the cooperative agents consists of two stages. First we train the encoder (enc_C) , decoder and kernel function to represent our dataset, using Convolutional Neural Networks (CNNs) for the encoder and decoder. We then train a GNN layer without any confidence weighting and a policy layer consisting of an Multilayer Perceptron (MLP) using a cross-entropy classification loss. We choose the sensitivity parameters of the confidence weighting scheme s_1 and s_2 so that the mean confidence weight assigned to a cooperative agent by the weighting scheme described in Sec. VI-B is 0.9.

Our adversarial agents transform the authentic message \mathbf{m}_C they would communicate if they were cooperative to

the message they actually transmit \mathbf{m}_a via an MLP¹. We also train them in a two stage process. In the first stage we include the mean squared error of the message \mathbf{m}_a with respect to \mathbf{m}_C as an extra loss term in order to prevent the MLP from failing to find a region of the parameter space in which its messages are assigned non-negligible confidence weights. We remove this extra term in the second phase of training.

3) Alternative Confidence Weighting Schemes: We introduce two, simpler, weighting schemes for the purpose of comparison with the confidence weighting scheme described in section Sec. VI-B, referred to in the rest of this section as W_{GP}. The alternative scheme W_G is similar to W_{GP}, but it asks whether each message received is individually plausible while ignoring inter-agent correlations. Since the prior distribution for a message considered independently is an zero-mean isotropic Gaussian in our model, we also introduce an even simpler scheme, W_{MAX}: assign 1 to any message with squared magnitude $< \gamma$ and 0 otherwise, for some threshold γ . We tune both of these methods to assign an average weight to authentic cooperative agents similar to our W_{GP} method.

4) Results: We evaluate the performance of the W_{GP} scheme in the presence of four examples of non-cooperative agents from the knowledge classes introduced in Sec. II-B, Faulty, Naive, Cautious and Omniscient with respect to the W_{GP} scheme. We consider a test scenario in which F, the number of non-cooperative agents, is either 0 or 1. Fig. 3 shows the distribution and mean of the loss function of the cooperative agents, with each column corresponding to a different choice of non-cooperative agents knowledge class relative to the scheme in question, the top row corresponding to no weighting scheme, the middle rows corresponding to the alternative W_{MAX} and W_{G} schemes, and the bottom row showing the W_{GP} scheme. Tab. I shows the corresponding classification accuracy for these losses, and it can be seen that increases in loss are mirrored by decreases in accuracy. Fig. 4 shows the loss distribution of the cooperative agents in the presence of the non-cooperative agents from the bottom row of Fig. 3, but with no confidence weighting instead of with W_{GP} . This is different from the top row in the case of the Omniscient agent, since for Fig. 4 the non-cooperative agent's knowledge class is still defined relative to W_{GP} , not no weighting. In Fig. 6 we again show the loss distribution of cooperative agents, but we fix the weighting scheme as W_{GP} and the non-cooperative agent class as Cautious and use a total number of agents N = 8 instead of N = 6. We then vary the total number of non-cooperative agents F, and the maximum number of non-cooperative agents considered possible by the confidence weighting scheme, F_{max}

Fig. 3 shows that in the absence of any non-cooperative agents the W_{GP} scheme causes a negligible 0.1% increase in shared loss. In the absence of a weighting scheme, adversaries *Faulty*, *Naive*, *Cautious* and *Omniscient* cause loss increases of 0.024 (4.7%), 2.934 (578%), 0.314 (61.8%)

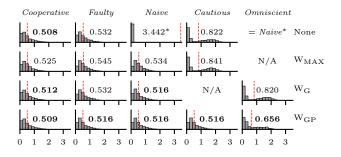


Fig. 3. Cooperative loss distributions for combinations of weighting schemes and adversary knowledge classes, the mean of each loss distribution marked with a vertical red line. Where the definition of a knowledge class is relative to a particular weighting scheme (*Cautious, Omniscient*), the adversaries considered in each row are relative to the weighting scheme of that row. (*) Note that the distribution for the *Naive* adversary with no weighting is cropped so that only its mean is visible on the x axis, since it is substantially different in mean to the other distributions. Note also that the *Omniscient* adversary in the absence of any weighting is exactly the *Naive* adversary.

Cooperative				Faulty				Naive			Cautious			(Omniscient				
	0.	508 1 2	3		0. 1	.532 1 2	1 3	• #-	3. 1	.442 1 2	3		0. 1	822 1 2	3		0. 1	.682	3

Fig. 4. Loss distributions of cooperative agents in the presence of the adversaries compared against $W_{\rm GP}$ in the bottom row of Fig. 3, but in the absence of a weighting scheme. The column names are relative to $W_{\rm GP}$.

and 0.174 (34.2%) respectively, as seen by comparing the later columns of Fig. 4 with its first. Comparing the bottom row of Fig. 3 with Fig. 4, we see that the introduction of the $W_{\rm GP}$ scheme reduces these loss increases by 33%, 99.7%, 97.5% and 15% respectively, almost entirely negating the effects of the *Naive* and *Cautious* adversaries.

Fig. 5 is analogous to the lower three rows of Fig. 3, but shows the distribution of confidence weights assigned by the cooperative agents to the non-cooperative agent instead of the loss of the cooperative agents. Examining these results, we can see that W_{GP} assigns consistently low weights to adversaries *Faulty*, *Naive* and *Cautious*, but not to *Omniscient*. We conclude that W_{GP} detects the communication of the *Faulty* adversary but only reduces the extra loss by 33% with respect to no weighting because the unmitigated extra loss is small, whereas W_{GP} only reduces the extra loss of adversary *Omniscient* by 15% because it does not detect its communication as easily. Also noteworthy in Fig. 5 is

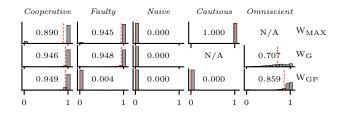


Fig. 5. Distributions of confidence weights assigned by the three weighting schemes to all adversaries considered in Fig. 3.

¹This architecture choice means that the adversary need only learn the identity function in order to begin bypassing any filtering system, since it is then indistinguishable from a cooperative agent, though harmless.

 TABLE I

 COOPERATIVE CLASSIFICATION ACCURACY FOR FIG. 3.

	Cooperative	Faulty	Naive	Cautious	Omniscient
None	0.750	0.742	0.502	0.549	N/A
WMAX	0.720	0.714	0.723	0.563	N/A
WG	0.745	0.727	0.733	N/A	0.540
W _{GP}	0.762	0.746	0.752	0.735	0.635

the comparison between the weights assigned to *Faulty* and *Cautious* adversaries. While the differences in excess loss with *Faulty* adversaries were small between schemes due to the low impact of the *Faulty* adversary even completely unfiltered, it can clearly be seen that $W_{\rm GP}$ detects and filters out the *Faulty* and *Cautious* adversaries perfectly. In contrast $W_{\rm MAX}$ and $W_{\rm G}$ assign mean confidence weights of 0.945 and 0.948 to the *Faulty* adversary respectively, and $W_{\rm MAX}$ assigns a mean weight of 1.00 to the *Cautious* adversary, equivalent to no weighting scheme at all.

We now evaluate alternative weighting schemes $\mathrm{W}_{\mathrm{MAX}}$ and W_G, referring to the second and third rows of Fig. 3. In the presence of adversary Faulty WMAX increased the extra loss by 54% and W_G left it unchanged, as compared to the W_{GP}'s 33% reduction. Against adversary Naive, all schemes were able to reduce the extra loss by > 99%. The results with Omniscient adversaries are more interesting, and we shall compare the two most effective schemes, W_G and W_{GP} in this respect. Against their respective Omniscient adversaries we can see from the final column that $W_{\rm G}$ and W_{GP} incur excess losses with respect to the cooperative baseline loss (0.508) of 0.312 and 0.148 respectively, a difference of a factor of two in favor of W_{GP} . We can also contrast these schemes' performance against each other's Omniscient adversaries, though this is less important. Since the Cautious agent we used for W_{GP} is actually identical to the Omniscient agent of $W_{\rm G},$ we can see that $W_{\rm GP}$ cuts down the excess loss with this adversary to 0.008, a reduction of 97.4% with respect to W_G . In contrast, the W_G scheme is only able to reduce the excess loss caused by W_{GP} 's Omniscient adversary from 0.148 to 0.106 (not shown in figures) in comparison to W_{GP} itself, a reduction of only 28%, showing that $W_{\rm GP}$ has broader effectiveness across adversaries than W_{G} .

Finally, we see in Fig. 6 the loss distribution (corresponding accuracies in Tab. II) when we generalize our method to various numbers of adversarial agents F and a different total number of agents N. The results are for $W_{\rm GP}$ in the presence of the *Cautious* adversary with N = 8 with varying numbers of adversaries (F) and varying maximum F considered by the confidence weighting scheme ($F_{\rm max}$). We see that so long as $F_{\rm max} >= F$ the weighting scheme is able to substantially mitigate the effect of the *Cautious* adversaries. We expect that this consistency of performance across F values generalizes across adversaries, though performance with $F_{\rm max} > 1$ is unlikely to improve on that of $F_{\rm max} = 1$ in cases where that original performance was less striking, e.g. with the *Omniscient* adversary.

$F_{\rm max} = 1$	$F_{\rm max} = 2$	$F_{\rm max} = 3$	
0.504	0.506	0.508	F = 1
0.750	0.520	0.525	F = 2
1.080	0.801	0.544	F = 3
$\begin{array}{cccccccccccccccccccccccccccccccccccc$	$\begin{array}{cccccccccccccccccccccccccccccccccccc$	$\begin{array}{cccccccccccccccccccccccccccccccccccc$	

Fig. 6. Cooperative loss distributions for W_{GP} in the presence of the *Cautious* adversary. In contrast to Fig. 3 we consider N = 8 for this comparison. Each row corresponds to a choice of the actual number F of adversaries present, while each column corresponds to the maximum number of adversaries F_{max} considered possible by the weighting scheme.

TABLE II

COOPERATIVE CLASSIFICATION ACCURACY FOR FIG. 6.

	$F_{\max} = 1$	$F_{\max} = 2$	$F_{\rm max} = 3$
F = 1	0.768	0.746	0.751
F=2	0.578	0.748	0.737
F = 3	0.522	0.536	0.707

B. Cooperative Coverage

In our second case study, we consider the multi-agent coverage path planning problem in a Reinforcement Learning (RL) setting as described in [6]. In this setting, a noncooperative agent competes with cooperative agents for coverage. In contrast to the prior case study, the non-cooperative agent's objective is the same cooperative agents' objective (i.e., not its negation). Here, the non-cooperative agent is simply self-interested, meaning that it does not share the cooperative agents' global reward. In [6], we showed how this reward structure enabled the self-interested agent to learn manipulative communication policies (benefiting its selfish goal). In the following set of results, we aim to show that our message filtering strategy is able to mitigate the impact of its adversarial communication policy. Specifically, we demonstrate how confidence weighting can detect and mitigate manipulative communications for the Naive and Omniscient case.

1) Setup: We consider a non-convex environment represented as a binary grid world populated with agents that aim to cooperatively and as quickly as possible visit every cell. The environment of size 24×24 is populated with N = 6agents, each of which has a local field of view of 16×16 pixels separated in two channels representing obstacles and local coverage with a communication radius of $r_c = 16$. An overview of the environment can be seen in Fig. 7. The agents' communication topology changes over discrete time as the agents move and interact with the environment (i.e., avoid obstacles).

2) Training/Architecture Extensions: We extend the architecture described in [6] as follows both for the selfinterested (from now on referred to as non-cooperative) and the cooperative policy: (*i*) replace the encoder with a VAE that outputs a multivariate Gaussian (*ii*) add a local encoder of the observation that skips the VAE and the GNN to the final action MLP (*iii*) add an MLP transforming the output of the VAE before feeding it to the GNN (*iv*) add the confidence




Fig. 7. Coverage environment at two different time steps: Six agents (blue and red squares) are placed in a randomly generated grid-world with the goal to cover the free space (white) as quickly as possible. Agents can communicate if they are within communication range r_c (indicated as green dashed lines). The red agent is non-cooperative with an adversarial (self-interested) goal, i.e., to cover as much area as possible, non-cooperatively.

weighting mechanism that takes into consideration the VAE Gaussian of all agents and generates attention weights for the GNN layer. The training consists of the following steps: First, we train the cooperative policy with the modified architecture, but without training the VAE and GP. We use this policy to train the VAE and GP independently from the policy by collecting samples of observations and positions of agents. We then train the cooperative policy from scratch with the VAE parameters obtained in the previous step while keeping the VAE parameters unchanged. This yields a cooperative coverage policy that uses the VAE to encode the local observations of each agent, which is shared through the GNN with other agents.

During training, we assume full connectivity for the confidence weighting and compute the weights only for the noncooperative agent. This makes learning manipulative communications for the non-cooperative agents more difficult and therefore emphasizes the success of confidence weighting. During evaluation, we use the graph topology resulting from the specified r_c for the confidence weighting. Similar as described in Sec. VII-A, we penalize excessive deviation from \mathbf{m}_C via a squared error loss.

3) Experiments: To demonstrate the effectiveness of confidence weighting, we consider three reference experiments. First, we introduce a baseline policy (with N = 6) that randomly moves an agent to a neighboring cell with preference to uncovered cells, without making use of any communication to other agents.

Secondly, we consider training two different *Cooperative* models with N = 6 and F = 0. Both models use the same architecture, but the first model is optimized without pre-trained VAE, while the second model uses a pre-trained VAE. This means that only the latter can be used with confidence weighting. We evaluate the latter with and without confidence weighting and with a drop-in median filter, for which we replace the element-wise sum over neighbors in (12) with a median over neighbors. The drop-in median filter corresponds to an alternate (benchmark) message filtering strategy. Additionally, we also perform experiments without any communication.

Lastly, we introduce a single non-cooperative agent so that N = 6 and F = 1. We train three models, two that cover

the *Naive* case and one that covers the *Omniscient* case. For the *Naive* case, we train similar to the adversarial of [6] without confidence weighting and evaluate with and without confidence weighting. Additionally, we train a model for the *Naive* case with drop-in median. For the *Omniscient* case, we train with confidence weighting and evaluate with and without confidence weighting.

4) Metrics: For comparison, we consider the percentual global coverage at two fixed time steps t_0 and t_1 , which are, respectively, the number of steps an ideal policy would require to cover the full area if all N = 6 agents cover a cell at every time-step (t_0) , or if only a single agent covers a cell at every time step (t_1) . We refer to the coverage (either per-agent or total) at these time steps as p_0 and p_1 , respectively. Our experiments consider N = 6 agents in a world of size 24×24 with 60% coverable space, therefore, $t_0 = \lceil \frac{24^2 \cdot 0.6}{6} \rceil = 58$ and $t_1 = \lceil \frac{24^2 \cdot 0.6}{1} \rceil = 345$. 5) Results: We summarize the results of all coverage

experiments in Tab. III. This table separates different training runs, as explained in Sec. VII-B.3, with two thin lines or one thick vertical line and different evaluations of the same training run with one thin vertical line. We highlight the best results per experiment group (separated by thick lines) in bold for the p_0 and p_1 performance both for the cooperative agents and all agents together (higher is better), and non-cooperative agents (lower is better). Fig. 8 compares the Naive and Omniscient case with and without confidence weighting. For the Naive case without confidence weighting, the non-cooperative agent covers 430% (p_1) of the area of an average cooperative agent. The total team coverage performance drops to 64% of that of an entirely cooperative team (p_0) . In contrast, when applying confidence weighting to the cooperative agents in the Naive case, the non-cooperative agent manages to cover only 82% of the area an average cooperative agent covers (p_1) and the total performance is at 92% of the *Cooperative* performance.

In the *Omniscient* case without confidence weighting, the non-cooperative agent covers 269% of the area of an average cooperative agent, or 81% of the non-cooperative coverage for the *Naive* case (p_1) . With applied confidence weighting, the performance is similar (i.e., it even drops slightly to 238% and 72%, respectively), indicating that the non-cooperative agent was not able to learn better adversarial communications, despite the fact that it was trained with knowledge of the confidence weighting. The total team coverage drops to 80% of that of an entirely cooperative team (p_0) .

Lastly, we compare the total performance of a subset of trials of Tab. III in Fig. 9. The plots on the left side compare the impact of confidence weighting for the purely *Cooperative* case without non-cooperative agents and with drop-in median. The performance for the *Cooperative* case trained without VAE is similar to trained with and evaluated with and without confidence weighting. This indicates no negative impact of confidence weighting to an entirely cooperative team. In contrast, the drop-in median for the *Cooperative* case performs at 71% of the cooperative trained without VAE and therefore significantly affects the cooperative performance. In the middle, we compare the total

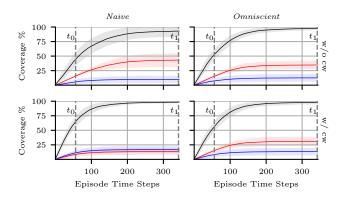


Fig. 8. We show the impact of a single non-cooperative agent (F = 1) on a cooperative team (N = 6) for the *Naive* case (left column) and *Omniscient* case (right column) as area covered over episode time steps for 100 episodes for the non-cooperative agent (red), mean of cooperative agents (blue) or all agents (black) with a 1σ standard deviation over each individual agent. The first row shows the results without and the second row with applied confidence weighting (cw).

performance for the Naive case without confidence weighting to the Omniscient case with confidence weighting. We see that for the Naive case without confidence weighting, the performance is similar to the random baseline. In contrast, the *Omniscient* case with confidence weighting is at 124%of the Naive case without confidence weighting or random baseline, indicating a noticeable boost of performance for the cooperative objective to collectively cover the area despite adversarial communications. The plot on the right side compares the performance for the *Naive* case trained with drop-in median to the Cooperative with drop-in median and Cooperative without communication between agents. In the Cooperative case, the drop-in median performs slightly better than without communication, but significantly worse than any Cooperative case with communication. The Naive case trained with drop-in median filter performs only slightly better. While the median aggregation scheme filters out adversarial messages, it also filters out most cooperative messages and therefore causes the performance to drop. The Naive case with drop-in median filter performs slightly better since the non-cooperative agent can take this into consideration and act greedily, in contrast to an average cooperative agent.

VIII. DISCUSSION AND FURTHER WORK

Summary. In this paper we developed a two-stage probabilistic model of agent observations consisting of a GP prior over the latent vectors of a per-agent auto-encoder, following the general AEVB framework [18]. By using the latent space posteriors produced by the encoder as messages between agents we thereby obtained a probabilistic model describing the joint distribution over agent messages conditional on their relative positions from the GP stage. This model of messages allows us to formulate and compare hypotheses regarding the generation mechanism for received messages, in particular regarding which agents are being truthful, and thereby assign *confidences* to the messages received from

different neighbors. Having introduced a taxonomy of noncooperative agents according to their level of knowledge of any countermeasures employed by the cooperative agents, we integrated our *confidences* into a GNN analogously to attention weights in order to filter out potentially harmful messages from non-cooperative neighbors.

Discussion. Our confidence weighting method clearly performs well against all adversaries considered that were optimized with imperfect knowledge of it. In both of our experiments we find that it can easily detect the communication of adversaries, and, having done so, cause the cooperative agents to disregard it and prevent substantial harm to their individual performance. Indeed, in our second experiment the remaining decrease in collective performance relative to purely cooperative agents when using confidence weighting against a single *Naive* adversary is due to poor performance of the adversary individually at achieving the collective goal via its actions, rather than any effect it has via communication.

We have seen that our method also has desirable performance characteristics outside of this ideal set of scenarios, for example by having a negligible impact on the performance of the cooperative agents if there is in fact no adversary present. The performance in the presence of an Omniscient adversary is more subtle but still impressive. It is to be noted that no message filtering strategy with a negligible impact on purely cooperative agents can reliably detect and filter out the communication of all possible adversaries since a sufficiently capable adversary can produce communication which is arbitrarily similar to actual cooperative communication if necessary. The strength of a message filtering strategy in the presence of a competent Omniscient adversary therefore should be measured in terms of the damage caused to the cooperative agents objective by the strongest attack which can bypass it. This indirect reduction in damage is clearly seen in both experiments, with overall collective performance in the second experiment being reduced by only 21% in an attack optimized against our message filtering strategy compared to 37% against no filtering. This effect was even stronger in the first experiment, where we observed worst case loss increases for the cooperative agents of 29% with confidence weighting as opposed to at least 678% without.

We have also seen that our method compares favorably to other alternatives which we have considered. In the case of the alternative methods considered in the first experiment, our method is superior at suppressing the impact of a wider range of adversaries, while, in the case of the median filtering based method considered in the second experiment, our method has a far smaller negative impact on the performance of the cooperative agents when there are no adversaries present.

Further Work. Our choice of GP kernel function was chosen to maximize expressiveness while being clearly stationary, but introduced some inconveniences in training due to occasional invalid covariance matrices. These inconveniences could be avoided if stationarity was not required (e.g. because the agents had access to their absolute position), or by

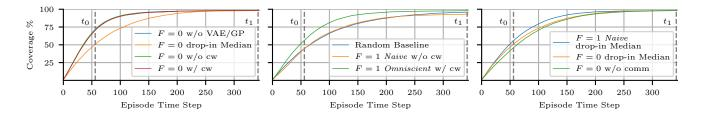


Fig. 9. Coverage performance as globally covered area over episode time steps as a comparison of total (all agents) coverage performance for different experiment as mean over 100 episodes. *Left*: We compare a cooperative model trained with a pre-trained VAE without and with active confidence weighting for all agents to a cooperative model with drop-in median. *Middle*: We compare the impact a single *Naive* and *Omniscient* agent (F = 1) has on a cooperative team (N = 6) with and without confidence weighting for the cooperative agents. *Right*: Lastly, we compare a cooperative model with drop-in median *Omniscient* with confidence weighting performs similar and *Naive* trained with drop-in median with and without communication perform similar.

 TABLE III

 Summary of all coverage results. Best results per group (block between solid separators) in bold.

			All Ca	operative (F = 0)		w/ one non-cooperative $(F = 1)$					
N = 6	Random	w/o		w/ V.	AE/GP		Na	ive	Naive w/	Omniscient		
N = 0	Baseline	VAE/GP	w/o	w/	drop-in	w/o	w/o	w/	drop-in	w/o	w/	
			cw	cw	Median	comm	cw	cw	Median	cw	cw	
Cooperative p_0	7.4 ± 4	11.8 ± 3	12.0 ± 3	11.7 ± 3	8.5 ± 4	7.6 ± 5	5.8 ± 3	$\textbf{11.3}\pm3$	8.4 ± 4	7.4 ± 3	8.3 ± 3	
(per agent) p_1	16.0 ± 8	16.4 ± 4	16.4 ± 4	16.4 ± 4	16.4 ± 8	16.3 ± 8	10.0 ± 5	17.0 ± 5	14.4 ± 6	12.5 ± 6	13.4 ± 5	
Non- p_0	N/A	N/A	N/A	N/A	N/A	N/A	15.7 ± 1	8.6 ± 3	14.0 ± 2	15.4 ± 1	15.1 ± 2	
Cooperative p_1	IN/A	1N/A		IN/A	IN/A	1 N/A	43.1 ± 11	13.6 ± 5	26.3 ± 7	34.7 ± 6	31.0 ± 7	
Total p_0	44.7 ± 9	70.8 ± 8	71.9 \pm 7	70.4 ± 7	50.9 ± 10	45.9 ± 11	44.5 ± 10	64.9 ± 7	55.9 ± 8	52.6 ± 7	56.5 ± 7	

enforcing this stationarity approximately, e.g. by randomly translating the training data.

Our method would permit extensions to take advantage of information which we have assumed (in Sec. II) to not be available. Examples would include considering all previous communication observed from neighboring agents for the purpose of determining confidence weights, or checking for consistency between the behavior of other agents and their claimed observations given that the cooperative policy is known. Either of these extensions would substantially reduce the strategies available to an *Omniscient* adversary and further reduce the potential damage caused by such an adversary.

APPENDIX I Weighting Details

We have $Q(\mathbf{Z}|\mathbf{O};\phi)$ and $P(\mathbf{Z}|\mathbf{X};\psi,h)$ and wish to compare hypotheses h. **O** is the same for all hypotheses, though it is unobserved. We compare $\log P(\mathbf{O}|\mathbf{X};\psi,\theta,h)$ via (8). It can be seen that the third term is constant across hypotheses, and we can calculate the second. The first term is intractable, but to the extent that $D_{KL}(Q(\mathbf{O}|\mathbf{Z};\phi)||P(\mathbf{Z}|\mathbf{O};\psi,\theta,h))$ is approximately constant across hypotheses we can still compare the various h. Making this assumption we obtain the result

$$\log P(\mathbf{O}|\mathbf{X};\psi,\theta,h) \approx -D_{KL}(Q(\mathbf{Z}|\mathbf{O};\phi)||P(\mathbf{Z}|\mathbf{X};\psi,h)) + C \quad (18)$$

where C is constant across hypotheses h.

The assumption is most clearly justified for the H_0 and H_1 single-agent hypotheses, since $Q(\mathbf{Z}|\mathbf{O}; \phi)$ has been optimized to minimize this term during training, with the only difference in $P(\mathbf{Z}|\mathbf{O}; \psi, \theta, h)$ being the number of points drawn from the GP on which to condition, which $Q(\mathbf{Z}|\mathbf{O}; \phi)$ ignores anyway. It is less clearly justified for H_2 , but this hypothesis is already fairly crude, being a uniform distribution in latent space, and we find that it still gets assigned a high marginal likelihood relative to other hypotheses in the case of extreme \mathbf{z} values.

APPENDIX II

KERNEL FUNCTION IMPLEMENTATION

Let us consider a neighborhood of N agents, whose latent spaces each have Z dimensions. We wish to define a kernel function which produces $N \times Z$ dimensional covariance matrices **C** describing the correlations of all of these latent variables as a function of the relative positions of these N agents. Let the indices i and j index over agents and the indices k and l index over latent variables, that is, let c_{ijkl} refer to the covariance of the kth and lth latent variables of the ith and jth agents respectively.

Since we require our GP to be stationary, the Z dimensional covariance submatrix \mathbf{c}_{ij} will always be the same if i = j. Since this is also the covariance matrix of the latent variables of an individual agent considered alone, we let these matrices equal $\gamma \mathbf{I}$ similarly to a simple VAE. This means that our $N \times Z$ covariance matrix now has the form, shown here for N = 3:

$$\begin{bmatrix} \gamma \mathbf{I} & \mathbf{c}_{01}^T & \mathbf{c}_{02}^T \\ \mathbf{c}_{01} & \gamma \mathbf{I} & \mathbf{c}_{12}^T \\ \mathbf{c}_{02} & \mathbf{c}_{12} & \gamma \mathbf{I} \end{bmatrix}$$

We wish to define the covariances of \mathbf{c}_{ij} by a differentiable function of relative position $\mathbf{x}_{ij} = \mathbf{x}_j - \mathbf{x}_i$ involving a neural network. We also require that these covariances form a valid covariance matrix for every pair of agents when combined with the intra-agent covariances $\gamma \mathbf{I}$. We start by defining a NN function $L(\mathbf{x}_{ij})$ from relative positions to $2Z \times M$ matrices, where $M \leq 2Z$, parameterized as an MLP. LL^T is then guaranteed to be a valid 2Z dimensional covariance matrix, whose submatrices we shall denote as

$$\begin{bmatrix} \mathbf{t}_{ij} & \mathbf{m}_{ij}^T \\ \mathbf{m}_{ij} & \mathbf{b}_{ij} \end{bmatrix}$$

For every off-diagonal element t_{ijkl} , $k \neq l$ of \mathbf{t}_{ij} which is non-zero we can set it to zero by adding a matrix \mathbf{n} whose elements are defined as $n_{pq} = -m_{ijkl}$ if p = iand q = j, $n_{pq} = |m_{ijkl}|$ if p = q = i or p = q = jand 0 otherwise. This process preserves the validity of the overall 2Z dimensional matrix as a covariance matrix since these matrices \mathbf{n} are positive semi-definite. Likewise, we can increase the values of each diagonal element of the modified LL^T to equal the maximum element of the diagonal while retaining validity. We can thereby obtain a modified valid 2Z dimensional covariance matrix with the form

$$\begin{bmatrix} \beta_{ij} \mathbf{I} & \mathbf{m}_{ij}^T \\ \mathbf{m}_{ij} & \beta_{ij} \mathbf{I} \end{bmatrix}$$

for some value β_{ij} . We can explicitly calculate β_{ij} as $\beta_{ij} = \max(\beta_{ij_t}, \beta_{ij_b})$ where $\beta_{ij_t} = \max_k \sum_l |t_{ijkl}|$ and $\beta_{ij_b} = \max_k \sum_l |b_{ijkl}|$. This covariance matrix can now be made compatible with the intra-agent covariance matrices of $\gamma \mathbf{I}$ by multiplying the result by $\frac{\gamma}{\beta_{ij}}$, giving us:

$$\mathbf{c}_{ij} = \frac{\gamma}{\beta_{ij}} \mathbf{m}_{ij} \tag{19}$$

This process guarantees that a C generated for any pair of agents is a valid covariance matrix, and is dependent only on relative position, but does not guarantee validity for $N \ge 3$. For this we rely on the trained function becoming valid for almost all input once it converges while being trained on pairs only, an effect which we do in fact observe. (To make our method invariant in permutation of the agents, we take the further step of symmetrizing and use $\frac{1}{2}(\mathbf{c}_{ij} + \mathbf{c}_{ji}^T)$ in place of just \mathbf{c}_{ij} , where \mathbf{c}_{ji}^T is calculated similarly to \mathbf{c}_{ij} but with the relative position negated.)

ACKNOWLEDGMENT

We gratefully acknowledge the support of ARL grant DCIST CRA W911NF-17-2-0181. A. Prorok was supported by the Engineering and Physical Sciences Research Council (grant EP/S015493/1). J. Blumenkamp was supported in part through an Amazon Research Award.

REFERENCES

- N. Hyldmar, Y. He, and A. Prorok, "A fleet of miniature cars for experiments in cooperative driving," in 2019 International Conference on Robotics and Automation (ICRA). IEEE, 2019, pp. 3238–3244.
- [2] D. T. Nguyen, A. Kumar, and H. C. Lau, "Credit assignment for collective multiagent RL with global rewards," in Advances in Neural Information Processing Systems, 2018, pp. 8102–8113.
- [3] J. D. Bjerknes and A. F. T. Winfield, On Fault Tolerance and Scalability of Swarm Robotic Systems. Berlin, Heidelberg: Springer Berlin Heidelberg, 2013, pp. 431–444. [Online]. Available: https://doi.org/10.1007/978-3-642-32723-0_31

- [4] K. Saulnier, D. Saldaña, A. Prorok, G. J. Pappas, and V. Kumar, "Resilient flocking for mobile robot teams," *IEEE Robotics and Automation Letters*, vol. 2, no. 2, pp. 1039–1046, 2017.
- [5] S. Gil, S. Kumar, M. Mazumder, D. Katabi, and D. Rus, "Guaranteeing spoof-resilient multi-robot networks," *Autonomous Robots*, vol. 41, no. 6, pp. 1383–1400, Aug 2017. [Online]. Available: https://doi.org/10.1007/s10514-017-9621-5
- [6] J. Blumenkamp and A. Prorok, "The emergence of adversarial communication in multi-agent reinforcement learning," *Conference on Robot Learning (CoRL)*, 2020.
- [7] D. Dolev, M. J. Fischer, R. Fowler, N. A. Lynch, and H. Raymond Strong, "An efficient algorithm for byzantine agreement without authentication," *Information and Control*, vol. 52, no. 3, pp. 257 – 274, 1982. [Online]. Available: http://www.sciencedirect.com/science/ article/pii/S0019995882907768
- [8] V. Strobel, E. Castelló Ferrer, and M. Dorigo, "Managing byzantine robots via blockchain technology in a swarm robotics collective decision making scenario," in *Proceedings of the 17th International Conference on Autonomous Agents and MultiAgent Systems*, ser. AA-MAS '18. Richland, SC: International Foundation for Autonomous Agents and Multiagent Systems, 2018, p. 541–549.
- [9] J. Foerster, I. A. Assael, N. de Freitas, and S. Whiteson, "Learning to communicate with deep multi-agent reinforcement learning," in *Advances in Neural Information Processing Systems 29*, D. D. Lee, M. Sugiyama, U. V. Luxburg, I. Guyon, and R. Garnett, Eds. Curran Associates, Inc., 2016, pp. 2137–2145. [Online]. Available: http://papers.nips.cc/paper/6042-learning-to-communicatewith-deep-multi-agent-reinforcement-learning.pdf
- [10] Q. Li, F. Gama, A. Ribeiro, and A. Prorok, "Graph neural networks for decentralized multi-robot path planning," *IEEE/RSJ International Conference on Intelligent Robots and Systems (IROS)*, 2020.
- [11] E. Tolstaya, F. Gama, J. Paulos, G. Pappas, V. Kumar, and A. Ribeiro, "Learning decentralized controllers for robot swarms with graph neural networks," in *Proceedings of the Conference on Robot Learning*, ser. Proceedings of Machine Learning Research, L. P. Kaelbling, D. Kragic, and K. Sugiura, Eds., vol. 100. PMLR, 30 Oct–01 Nov 2020, pp. 671–682. [Online]. Available: http://proceedings.mlr.press/v100/tolstaya20a.html
- [12] A. Khan, E. Tolstaya, A. Ribeiro, and V. Kumar, "Graph policy gradients for large scale robot control," in *Proceedings of the Conference on Robot Learning*, ser. Proceedings of Machine Learning Research, L. P. Kaelbling, D. Kragic, and K. Sugiura, Eds., vol. 100. PMLR, 30 Oct–01 Nov 2020, pp. 823–834. [Online]. Available: http://proceedings.mlr.press/v100/khan20a.html
- [13] C. Richter and N. Roy, "Safe visual navigation via deep learning and novelty detection," *Robotics: Science and Systems XIII*, Jul 2017.
- [14] M. Soelch, J. Bayer, M. Ludersdorfer, and P. van der Smagt, "Variational inference for on-line anomaly detection in high-dimensional time series," 2016.
- [15] L. V. Utkin, V. S. Zaborovskii, and S. G. Popov, "Detection of anomalous behavior in a robot system based on deep learning elements," *Automatic Control and Computer Sciences*, vol. 50, no. 8, pp. 726–733, Dec 2016. [Online]. Available: https://doi.org/10.3103/S0146411616080319
- [16] M. Ribeiro, A. E. Lazzaretti, and H. S. Lopes, "A study of deep convolutional auto-encoders for anomaly detection in videos," *Pattern Recognition Letters*, vol. 105, pp. 13 – 22, 2018, machine Learning and Applications in Artificial Intelligence. [Online]. Available: http://www.sciencedirect.com/science/article/pii/S0167865517302489
- [17] X. Wang, Y. Du, S. Lin, P. Cui, Y. Shen, and Y. Yang, "adVAE: A self-adversarial variational autoencoder with gaussian anomaly prior knowledge for anomaly detection," *Knowledge-Based Systems*, vol. 190, p. 105187, 2020. [Online]. Available: http://www.sciencedirect.com/science/article/pii/S0950705119305283
- [18] D. P. Kingma and M. Welling, "Auto-encoding variational bayes," Proceedings of the 2nd International Conference on Learning Representations (ICLR), 2014.
- [19] P. Veličković, G. Cucurull, A. Casanova, A. Romero, P. Liò, and Y. Bengio, "Graph Attention Networks," *International Conference* on Learning Representations, 2018, accepted as poster. [Online]. Available: https://openreview.net/forum?id=rJXMpikCZ
- [20] L. Guerrero-Bonilla, A. Prorok, and V. Kumar, "Formations for resilient robot teams," *IEEE Robotics and Automation Letters*, vol. 2, no. 2, pp. 841–848, 2017.
- [21] D. Saldaña, A. Prorok, S. Sundaram, M. F. M. Campos, and V. Kumar, "Resilient consensus for time-varying networks of dynamic agents," in 2017 American Control Conference (ACC), 2017, pp. 252–258.

- [22] J. Usevitch and D. Panagou, "r-robustness and (r, s)-robustness of circulant graphs," in 2017 IEEE 56th Annual Conference on Decision and Control (CDC), 2017, pp. 4416–4421.
- [23] L. Guerrero-Bonilla, D. Saldaña, and V. Kumar, "Dense r-robust formations on lattices," in 2020 IEEE International Conference on Robotics and Automation (ICRA), 2020, pp. 6633–6639.
- [24] M. A. Fischler and R. C. Bolles, "Random sample consensus: A paradigm for model fitting with applications to image analysis and automated cartography," *Commun. ACM*, vol. 24, no. 6, p. 381–395, June 1981. [Online]. Available: https://doi.org/10.1145/ 358669.3586692
- [25] P. Antonante, V. Tzoumas, H. Yang, and L. Carlone, "Outlier-robust estimation: Hardness, minimally-tuned algorithms, and applications," 2020.
- [26] H. Yang, P. Antonante, V. Tzoumas, and L. Carlone, "Graduated non-convexity for robust spatial perception: From non-minimal solvers to global outlier rejection," *IEEE Robotics and Automation Letters*, vol. 5, no. 2, p. 1127–1134, Apr 2020. [Online]. Available: http://dx.doi.org/10.1109/LRA.2020.2965893
- [27] B. Schlotfeldt, V. Tzoumas, D. Thakur, and G. J. Pappas, "Resilient active information gathering with mobile robots," in 2018 IEEE/RSJ International Conference on Intelligent Robots and Systems (IROS), 2018, pp. 4309–4316.
- [28] L. Zhou, V. Tzoumas, G. J. Pappas, and P. Tokekar, "Distributed attack-robust submodular maximization for multi-robot planning," in 2020 IEEE International Conference on Robotics and Automation

(ICRA), 2020, pp. 2479–2485.

- [29] V. Renganathan and T. Summers, "Spoof resilient coordination for distributed multi-robot systems," in 2017 International Symposium on Multi-Robot and Multi-Agent Systems (MRS), 2017, pp. 135–141.
- [30] M. Porter, S. Dey, A. Joshi, P. Hespanhol, A. Aswani, M. Johnson-Roberson, and R. Vasudevan, "Detecting deception attacks on autonomous vehicles via linear time-varying dynamic watermarking," in *IEEE Conference on Control Technology and Applications*, 2020, accepted.
- [31] F. Gama, E. Isufi, G. Leus, and A. Ribeiro, "Graphs, convolutions, and neural networks: From graph filters to graph neural networks," *IEEE Signal Processing Magazine*, vol. 37, no. 6, pp. 128–138, 2020.
- [32] F. P. Casale, A. Dalca, L. Saglietti, J. Listgarten, and N. Fusi, "Gaussian process prior variational autoencoders," in Advances in Neural Information Processing Systems 31, S. Bengio, H. Wallach, H. Larochelle, K. Grauman, N. Cesa-Bianchi, and R. Garnett, Eds. Curran Associates, Inc., 2018, pp. 10369–10380. [Online]. Available: http://papers.nips.cc/paper/8238gaussian-process-prior-variational-autoencoders.pdf
- [33] I. Higgins, L. Matthey, A. Pal, C. Burgess, X. Glorot, M. Botvinick, S. Mohamed, and A. Lerchner, "beta-vae: Learning basic visual concepts with a constrained variational framework," *Proceedings of the 5th International Conference on Learning Representations (ICLR)*, 2017.