Incorporating Hidden Layer representation into Adversarial Attacks and Defences

Haojing Shen, xxx, xxx, Member, IEEE, xxx, Fellow, IEEE

Abstract—In this paper, we propose a defence strategy to improves adversarial robustness incorporating hidden layer representation. The key of this defence strategy aims to compress or filter input's information including adversarial perturbation. And this defence strategy can be regarded as an activation function which can be applied any kind of neural networks. We also prove theoretically the effectiveness of this defense strategy under certain conditions. Besides, incorporating hidden layer representation we propose three types of adversarial attacks to generate three types of adversarial examples, respectively. The experiments show that our defence method can significantly improve the adversarial robustness of deep neural networks which achieves the state-of-the-art performance even though we do not adopt adversarial training.

Index Terms—Adversarial examples, adversarial attacks, adversarial defenses, Hidden layer representation.

I. INTRODUCTION

Recent deep neural networks (DNNs) make breakthroughs in many areas such as computer vision, speech recognition and so on. The power of DNNs brings people infinite reverie. Many significant and interesting works on DNNs bursting out. There are many kinds of DNNs as such convolution neural network (e.g. LeNet [1], AlexNet [2], ResNet [3]), recurrent neural network (e.g. LSTM [4]). As the rapid development of DNNs, more and more people focus on the security of DNNs. In particular, creating adversarial examples and defending adversarial attack are crucial techniques in the security of DNNs.

The vulnerability [5] of DNNs receives great attention since it has been found. Many works are focusing on this topic in literature. These researches can be roughly classified into two categories, such as adversarial attacks [5–15] and adversarial defences [5, 16–22]. The methods of adversarial attack always want to create the adversarial examples which can fool the DNNs. Furthermore, the adversarial examples are usually imperceptible to a human. Inversely, adversarial defences make DNNs more robustness to adversarial examples. The adversarial attacks and adversarial defences just like a zerosum game.

Corresponding author: Xizhao Wang.

Many works follow such definition of adversarial example that adversarial example is very close to original natural images but fool the DNNs [5]. In the context of this definition, an adversarial example is imperceptible to human (We call it imperceptible adversarial example). However, there are some other forms of adversarial examples. For example, some researches add some patches to the original image for fooling the DNNs [23-26]. These examples are called adversarial patches which can fool the DNNs though they are perceptive to human. Moreover, the adversarial noise images manipulated willfully by humans can fool the DNNs [27]. Though these noise images are no meaning for human, DNNs still classify them as a certain class with high confidence (we call them as unrecognizable adversarial examples). It is worth-noted that the above works mainly focus on image perturbations designed to produce mistake class label. Therefore, Sabour et al. [28] concentrate on the hidden layers of DNN representations and propose a method to construct an adversarial example which is perceptually similar to one image, but its hidden layer representation appears remarkably similar to a different image, one from a different class. Their works raise questions about DNN representation, as well as the explanation of adversarial examples. It is worth further study how adversarial disturbance is represented in the hidden layer and whether the information in the hidden layer can be used to construct stronger adversarial defense strategy.

Based on above works, in this paper, we analyze the characteristics of different types of adversarial examples. And we find that whether the sample is an imperceptible adversarial example, a adversarial patch or unrecognizable adversarial examples, there is an uncertainty (correct or incorrect) in the prediction results for the machine. But for human beings, as long as the disturbance does not change the original objective reality, human judgment is basically not wrong. We emphasize that it is significantly different between human vision and DNNs to recognize the images. The human recognizes an image in pixel space while the machine does that in a special space (hidden layer) which is a machine "vision" space. Therefore, we propose a conjecture that, without changing the objective reality, the influence of adversarial disturbance on the prediction results depends on whether the original characteristic semantics are changed in the hidden layer propagation process.

Based on this assumption, we propose a defence mechanism, which corporating hidden layer representation to improve the adversarial robustness of the model. Our defence strategy will compress the information of input and filter many of that, including the adversarial perturbation. In fact, the

Haojing Shen, Sihong Chen, and Xizhao Wang are with Big Data Institute, College of Computer Science and Software Engineering, Guangdong Key Lab. of Intelligent Information Processing, Shenzhen University, Shenzhen 518060, Guangdong, China (Email: winddyakoky@gmail.com; 2651713361@qq.com; xizhaowang@ieee.org).

Ran Wang is with the College of Mathematics and Statistics, Shenzhen University, Shenzhen 518060, China and also with the Shenzhen Key Laboratory of Advanced Machine Learning and Applications, Shenzhen University, Shenzhen 518060, China. (e-mail: wangran@szu.edu.cn).

proposed defense method can be regarded as an activation function, which acts in the hidden layer of the neural network and plays a role in improving the adversarial robustness of the model. And we theoretically certify the effectiveness of the defence under a simple case. Besides, we provide a certain defensive function and empirically verify the effectiveness of our defence mechanism. It is noteworthy that our defensive model achieves state-of-the-art performance. Finally, we discuss how to construct imperceptible adversarial examples, adversarial patches and unrecognizable adversarial examples by using the representation of hidden layers.

The contributions are listed as below:

- We discuss the characteristics of different types of adversarial examples (Imperceptible adversarial example, Adversarial patch and Unrecognizable adversarial example) and propose a conjecture that the representation of adversarial perturbation in hidden layer is much different with that of clean example.
- 2) Based on this conjecture, we propose an effective and efficient defence method to improve the adversarial robustness of the model. The proposed defence strategy will compress the information of input and filter many of that, including the adversarial perturbation. This defense strategy is also regarded as an activation function, and we prove the effectiveness of this defense strategy theoretically.
- Incorporating the representation in hidden layer, we provide three types of adversarial attack to generate imperceptible adversarial examples, unrecognizable adversarial examples and adversarial patches, which are shown in Fig. 6.
- Our defence method, which achieves state-of-the-art performance, has 97.09% accuracy under CW on MNIST, 89.03% accuracy under CW on CIFAR10 and 64.38% under CW on ImageNet.

In the rest of this paper, Section II introduce the related work in literature. In Section III, we disscuss three types of adversarial examples and propose a conjecture. In Section IV, we propose a defence strategy and a certain defence function (activation function). In Section V, incorporating the representation in hidden layer, we introduce three advesarial attacks to generate three types of adversarial examples, respectively. In Section VI, we conduct large experiments and confirm that our methods are effective. Finally, Section VII concludes the paper.

II. RELATED WORKS

A. Threat model

Recently DNNs are powerful function and have made the advanced achievements in many domains such as Image Classify [2, 29], NLP [30, 31], Object Detection [23, 32, 33], Semantic classification [32, 34, 35] and many more. With the burst spread of DNNs, more and more people pay attention to the security of DNNs. We may want to (or not want to) apply the DNNs depends on the extent to which the adversary generates the adversarial examples. Natural language processing (NLP) make great progress in recent years. The model based on DNNs achieves state-of-theart performance in various fields such as language modelling [36, 37], syntactic parsing [38], machine translation [30, 39] and many more. Then, the attention has transformed the risk of the DNNs in NLP. Recent work has shown [40] it is possible to generate adversarial examples by adding noises into texts, which fool the DNNs. This work firstly finds adversarial examples in texts, leading an arm begins between attack and defence in texts.

In the context of object detection, recent works find various interesting adversarial examples [32]. For example, C. Xie et al. propose an algorithm called Dense Adversary Generation (DAG) to generate imperceptible adversarial examples. To decrease computing time, They utilize regional proposal network to produce the possible targets and then sum up the loss from these targets. Another form of adversarial examples in object detection is an adversarial patch [23] which generate a small image to stick it on the original image. Even these adversarial examples can attack the physical world (e.g. attacking Yolo [33]).

In the semantic classification domain, the adversary is allowed manipulating fewer pixels than other domain since each perturbation is responsible for at least one-pixel segmentation [32, 34, 35]. These attacks include non-targeted attacks and targeted attacks. However, they generate adversarial examples which are imperceptible to humans.

This paper focuses on image classification. The model based on DNNs makes excellent progress in image classification since Olga Russakovsky et al. created AlexNet [41] which achieved champion in ILSVRC 2010. After that, many excellent DNNs (such as GoogleNet [42], VGG [43], ResNet [3] etc.) are proposed in this domain. However, when people indulge in the feast of DNNs, it is found that the DNNs are incredibly vulnerable to adversarial examples [5]. The study of adversarial examples becomes significant in this domain.

Usually, the successful rate of adversarial attack is related to how much distortion adversary can manipulate in original images. Szegedy et al. [5] use L2-norm to quantify the difference between adversarial images and original images. However, this metric is not necessarily applicable in other domain such as NLP.

According to the knowledge of adversary, adversarial attacks can be classified as white-box attacks and black-box attacks. In this paper, We suppose the adversary can access the detail of DNNs, including parameters and framework. With this strong assumption, we can construct aggressive adversarial examples and then also utilize them to black-box attacks since previous work [17] find the adversarial examples have a property called transferability that perturbations crafted on an undefended model often transfer to an adversarially trained one.

B. Adversarial example

Szegedy et al. [5] firstly find the vulnerability of the DNNs. They show that original image added small perturbation, called adversarial example, can fool DNNs. They firstly describe searching adversarial examples as a box-constrained optimization problem:

min
$$||r||_2$$

s.t. $f(x+r) = l$ (1)
 $x+r \in [0,1]^m$

f means a classifier (the DNN) mapping pixel space to a discrete category set. x is the raw image and r is the perturbation which is limited in [0, 1]. Moreover, l is a targeted label. Solving this formula, we can construct the adversarial example which the model classifies x + r as l.

This intriguing property rises significant attention on the security of the DNNs. Then, a significant number of works [5– 15] try to generate all kinds of adversarial examples which can fool the DNNs such as Fast Gradient Sign Method [6], Basic Iterative Method [7], Jacobian-based Saliency Map Attack [8], DeepFool [9], CW [10], PGD [16], One Pixel Attack [13] and so on. Goodfellow et al. [6] firstly propose based-gradient attack, which updates along the direction of the signal function of the pixel gradient to obtain the adversarial examples. It is a fast method since it updates one step. Based on FGSM, Kurakin et al. [7] propose a more powerful attack method which is multi-update to generate adversarial examples. Also using multiple iterations, Deepfool [9] utilize a linear approximation method to produce adversarial examples by searching the minimum distance from a clean example to an adversarial example. Looking for more powerful and non-gradient based attack method, Carlini et al. [10] propose various objective functions and distance metrics to generate adversarial examples which can disable the Distillation Defense [18]. PGD [16] is the first-order adversary which is the most potent attack method among the first-order attack methods. Madry et al. [16] study the adversarial robustness of DNNs and utilize projected gradient descent to search for more aggressive adversarial examples. Their method can significantly improve resistance to most of the adversarial attacks. However, most of the researches search the adversarial examples follow the definition of adversarial examples [5] which are imperceptible to humans but can fool DNNs. Those researches focus on studying the small perturbation.

Some particular adversarial examples have been found as the development of adversarial examples. Brown et al. [23] firstly introduce adversarial patch attacks for image classifiers. They design a small patch than the size of the original image and put the small patch into the original image. Those adversarial examples are called adversarial patches those that are applied in object detection [24, 25, 44, 45]. Moreover, many works find that adversarial patches exist in the physical world [26, 33, 46, 47]. The adversarial patch is not imperceptible to humans. And the perturbation usually does not confuse humans judge. However, it can fool the DNNs.

Anh et al. [27] find that some unrecognizable for humans can be classified as a class with high confidence by DNNs. Based evolutionary algorithms algorithm, they proposed a new algorithm called the multi-dimensional archive of phenotypic elites MAP-Elites [48], enable them to evolve the population better. Sara et al. [49] show that the representation of the raw image in a DNN can be operated to approximate those of other natural images by adding a minor, imperceptible perturbation to the original image. They focus on the internal layers of DNN representations. They create an adversarial example which approximated the original image, but its internal representation appears remarkably different from the original image. These researches are of great significance and raise some questions about DNN representations, as well as the vulnerability of DNN.

C. Adversarial Defense

Adversarial defence [5, 16–22] makes DNNs more robust to adversarial examples. Papernot et al. [18] propose Defensive Distillation to defence DNN against adversarial examples. By controlling the temperature in the distillation network, they train a DNN with hard-label and train other DNN with soft-label. And the two networks have the same framework. However, this defence will fail under CW [10] attack method. Adversarial training is one of the most effective defence methods. Szegedy et al. [5] and Madry et al. [16] use their attack method to generate adversarial examples. Then combining clean examples and adversarial examples, they utilize them to train a DNN, which can significant improve adversarial robustness of the DNN. However, such defence method will fail under more powerful attack methods and is time-consuming. Tramer et al. [17] generate adversarial examples by various adversarial attacks and propose adversarial ensemble training which augments training data with perturbations transferred from other models. However, recent work [50] points out that adversarial training would cause obfuscated gradients that lead to a false sense of security in defences against adversarial examples. They propose three types of obfuscated gradients and design adversarial attacks that successfully attack all defensive papers in ICLR 2018 except that for CW [10].

III. ADVERSARIAL EXAMPLE GENERATION

In this section, to begin, we introduce three existed types of adversarial attack. These three types of adversarial attack include most of the current adversarial attack methods. By analyzing the characters of these attacks, we propose an assumption. Based this assumption, we try to explain the existent of adversarial examples in DNNs and propose three adversarial attacks and defences.

Many works follow the definition of adversarial examples drawn by Szedegy et al. [5]. We refer to this type of adversarial examples as imperceptible adversarial examples which is very close to the original image but can fool the DNN. Moreover, Nguyen et al. [27] find a new type of adversarial examples which are unrecognizable to human. We refer to it as unrecognizable adversarial examples that are hard to understand for human but is classified by a DNN with high confidence. Another type of adversarial examples is adversarial patches which are created by adding some small patches to original images [23]. These adversarial examples have a familiar character that can fool the DNN, but their original images are classified correctly by DNNs. The difference between these

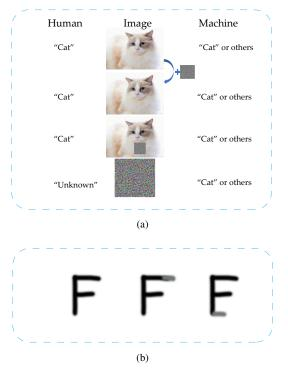


Fig. 1. (a) The difference between human and machine in recognition. (b) An example of perturbation changing the objective reality (For better understanding, we exaggerate the effect of the perturbation). Left: That is a English Word called "F". Middle: An image is generated by combining left picture and small perturbation. The perturbation does not change the objective reality of left picture. Right: An image is generated by combining left picture and small perturbation. However, the perturbation does change the objective reality of the original picture.

adversarial examples is the magnitude of change in input. The details are shown below:

- Imperceptible adversarial examples: allows the adversary to change the whole image limiting in bounded-norm.
- Unrecognizable adversarial examples: allows the adversary to change the whole image without limiting, but the adversarial examples after adding perturbation should be unrecognizable to human.
- Adversarial patches: allows the adversary to change the image in a confined region.

First of all, let's think about the problem: If an example of A class become an example of B class after adding perturbation and the DNNs misclassify it, is it an adversarial example? we argue that the adversary cannot change the objective reality since all machine tasks are in the service of humanity, and the humans understand the world according to the objective reality. In practice, an adversarial example usually consists of a clean sample with a slight perturbation, e.g., imperceptible adversarial sample. It is this imperceptibility that makes it difficult for the perturbation to change the objective reality of the original example. However, the adversarial patch does not take into account this imperceptibility, which may cause the sample to become another type of sample after adding disturbance. For example, as shown in Fig. 1b, the left subfigure is an English word, called "F". We assume it is an objective reality (e.g. human and machine all called it as "F"). Then we get medial subfigure by adding little pixel in the left subfigure.

Secondly, it is obvious that we can perceive the perturbation of adversarial patches and unrecognizable adversarial examples. Furthermore, for imperceptible adversarial examples, if the limitation of perturbation is relaxed enough, we also can perceive the small perturbation. We point out that it is significantly different between human vision and DNNs to recognize the images. It is a common phenomenon that the perturbation that hard to recognize by human but may be easy to recognize for a DNN. Inversely, the perturbation such as adversarial patches that are easy to recognize by human but maybe are hard to recognize for a DNN. As shown in Fig. 1a, we find that when humans identify clean or disturbing images, the answer is always unique, whereas DNN cannot give a definite answer. If the machine misidentified the disturbing image, such a sample is known as an adversarial example. Besides, if an adversarial example is imperceptible to human, the "imperceptibility" is defined in pixel space.

By summarizing the adversarial examples above, we draw the following conclusions about the adversarial examples:

- The adversarial example cannot change the objective reality.
- The imperceptibility of the adversarial example is relative.

Therefore, we have the follow assumption:

Assumption 1. Without changing the objective reality, the influence of adversarial disturbance on the prediction results depends on whether the original characteristic semantics are changed in the hidden layer propagation process.

With this opinion, an effective adversarial perturbation means that it can affect the prediction result through the propagation of hidden layer without changing the original label in pixel space.

IV. DEFENSE MECHANISM

In this section, we introduce a defence mechanism against adversarial examples based on our assumption. In our hypothesis, the adversarial disturbance propagates through the hidden layer and finally affects the prediction results. Therefore, it is a natural idea to prevent the propagation of adversarial disturbance in the hidden layer by setting special operation in the hidden layer, so as to achieve the purpose of improving the adversarial robustness.

We use the notation from Carlini et al. [10]: define F to be the full neural network including the softmax function, Z(x) = z to be the output of all layers except the softmax, and

$$F(x) = softmax(Z(x)) = y$$
⁽²⁾

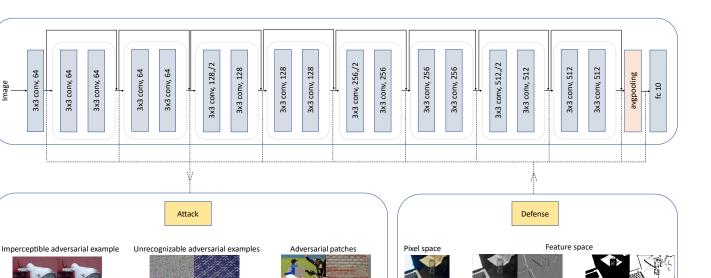


Fig. 2. An overview of our attacks and defending strategy based the definition of generalized adversarial examples. Let Resnet18 [3] as example. In Resnet18, we do not manipulate in residual block. We search adversarial examples (*Imperceptible adversarial examples, Unrecognizable adversarial examples and adversarial patch*) by controlling the feature between residual blocks. And when defending, we add our defending strategy (e.g. *Sign function*) after the first convolution which achieves the best performance. As shown in the lower right corner of the figure, the front part of the network performs feature extraction on pixel space. And the feature extraction is redundant. And our defense strategy can compress information so much that in the process we lose some information, including perturbations.

Left: Racket

Right: Crane

A neural network typically consists of layers

Left: Ori. Electric fai

Right: Adv. Pencil sharpene

$$F = softmax \circ F_n \circ F_{n-1} \circ \dots \circ F_1 \tag{3}$$

Left: Crane (97.93%)

Right: Keeshond (99.99%)

where $F_i(x) = \sigma(W_i \cdot x) + b_i$ for some activation function σ , some model weights W_i , and some model biases b_i .

According to our assumption that adversarial perturbation can be propageted through the hidden layer, if we can prevent the disturbance from propagating forward, then the model will naturally be adversarial robust. The simple idea is to design a filter like a function and then deploy it between hidden layers. The purpose of this function is to filter and compress input information. Because DNNs usually have multiple convolution kernels, the extracted features are redundant, which provides feasible conditions for this design scheme.

We suppose that there is a function D which satisfies above characters. When D compresses the input information, it would lose some of the original information, including adversarial perturbation. However, because the input information is redundant, this function D does not have much impact on the performance of the model. Therefore, we can construct the defence strategy as below:

$$FD^{i}(x) = softmax(Z^{i}(x))$$

= $softmax \circ F_{n} \circ F_{n-1} \circ \cdots \circ F_{i+1} \circ D$ (4)
 $\circ F_{i} \circ \cdots \circ F_{1}$

where i means that the defence strategy (D) is deployed in the front of *i*-th hidden layers.

Next, we discuss two property of D. Firstly, D must be sufficient smoothness. The training of neural network depends on the calculation of gradient. If the function D is not

differentiable, then the whole network is not differentiable, and then network training becomes a difficult task. Therefore, in order not to change the original training mechanism of the network, we hope that the function D is uniform continuity or uniform continuity in segments. Secondly, the range of Dis a denumerable finite set. In traditional DNNs, the input and output are real numbers and belong to an uncountable set. The critical problem of adversarial defence is how to prevent the small perturbations slowly amplifying in a DNN. If the interval of the domain of D contains the interval of the range, the perturbations will be compressed. This compression naturally leads to the loss of information. However, it is this compression effect that makes the impact of small perturbations on the results even smaller.

T(I)

D(F) = sign(F)

Let $A = F_i \circ \cdots \circ F_1$ and $B = F_n \circ \cdots \circ F_{i+1}$. The function A is the front part of the DNNs. The function B is the back part of the DNNs. Then, we have the following theorem:

Theorem 1. Suppose $F_j(x) = W_j x + b_j$, $j = 1, 2, \dots, i$, D satisfies the Lipschitz continuity condition, then $D \cdot A$ also satisfies the Lipschitz continuity condition. Existing a constant K, we have

$$|D(A(x+\Delta)) - D(A(x))||_{2} \le K \cdot ||W_{i}W_{i-1} \cdots W_{1}||_{2} \cdot ||\Delta||_{2}$$

Proof. Since
$$F_j(x) = W_j x + b_j, j = 1, 2, \cdots, i$$
, we have
 $A(x) = F_i \cdot F_{i-1} \cdots F_1(x)$
 $= F_i \cdot F_{i-1} \cdots F_2(W_1 x + b_1)$
 $= F_i \cdot F_{i-1} \cdots F_3(W_2 W_1 x + W_2 b_1 + b_2)$
 $= \cdots$
 $= W_i W_{i-1} \cdots W_1 x + W_i W_{i-1} \cdots W_2 b_1 + \cdots + W_i b_{i-1} + (5)$

, and

$$A(x + \Delta) = F_i \cdot F_{i-1} \cdots F_1(x + \Delta)$$

= $F_i \cdot F_{i-1} \cdots F_2(W_1 x + b_1 + W_1 \Delta)$
= $F_i \cdot F_{i-1} \cdots F_3(W_2 W_1 x + W_2 b_1 + b_2 + W_2 W_1 \Delta)$
= \cdots
= $W_i W_{i-1} \cdots W_1 x + W_i W_{i-1} \cdots W_2 b_1 + \cdots W_i b_{i-1} + b_i + W_i W_{i-1} \cdots W_1 \Delta$
(6)

D satisfies the Lipschitz continuity condition, then we have

$$\|D(A(x + \Delta)) - D(A(x))\|_{2} \leq K \cdot \|A(x + \Delta) - A(x)\|_{2}$$

= $K \cdot \|W_{i}W_{i-1} \cdots W_{1}\Delta\|_{2}$
= $K \cdot \|W_{i}W_{i-1} \cdots W_{1}\|_{2} \cdot \|\Delta\|_{2}$
(7)

Proof done.

In Theorem 1, we give a strong supposition that D satisfies the Lipschitz continuity condition, leading $D \cdot A$ also satisfies the Lipschitz continuity condition. With this conclusion, the effect of perturbation can be under-control within $K \cdot ||W_iW_{i-1}\cdots W_1||_2 \cdot ||\Delta||_2$ where $K \cdot ||W_iW_{i-1}\cdots W_1||_2$ is a constant for a trained DNN. It is easy to infer that as $K \cdot ||W_iW_{i-1}\cdots W_1||_2 \rightarrow 0$, the adversarial perturbation would be filtered out after D. But for a trained model, the $||W_iW_{i-1}\cdots W_1||_2$ is fixed. Therefore, we suggest that the $||W_iW_{i-1}\cdots W_1||_2$ can be used to measure the adversarial robustness of the model.

According to Theorem 1, we know that when there is no nonlinear activation function in the front part of the network, the disturbance of the input can be limited to a finite range $(K \cdot ||W_iW_{i-1}\cdots W_1||_2)$. Therefore, we propose a more general defense model:

$$FD^{*}(x) = softmax(Z^{i}(x))$$

= softmax \circ F_{n} \circ F_{n-1} \circ \dots \circ F_{i+1} \circ (8)
$$D \circ Z_{i} \circ D \circ Z_{i-1} \circ \dots \circ D \circ Z_{1}(x)$$

where Z_i is the output of the *i*-th layer without activate function, $F_i = \sigma \circ Z_i$. In essence, we have replaced the activation function in the previous part of the network with the *D* function. Therefore, we treat *D* as a special activation function.

Next, we will show how to design a reasonable function D. For satisfying the above two property, and we propose a specific function:

$$D(\boldsymbol{x}) = sign(\boldsymbol{x}) = \begin{cases} 1, & \boldsymbol{x}_i \ge 0\\ -1, & \boldsymbol{x}_i < 0 \end{cases}$$
(9)

Since Eq. 9 is bounded, D satisfies Lipschitz continuity condition. And the range of D is $\{1, -1\}$. In section VI, we will show that applying Eq. 9 can significantly improve the adversarial robustness of the model at the same time, keeping accuracy on clean examples.

By observing Eq. 9, it is found that the equation is + b_i^a piecewise differentiable function whose non-differentiable point is the origin. The defence function D is too simplistic and extreme. Because the input is all integers or all negative Numbers, the model loses all available information through this function, resulting in network convergence failure. In the experiment section VI, we will introduce that the deeper the network layer where function D (Eq. 9) is located, the worse the performance of the network under clean samples. Therefore, based on equation Eq. 9, we propose a more general defence function as following:

$$D(\boldsymbol{x}) = sign(\boldsymbol{x}) = \begin{cases} b_u, & \boldsymbol{x}_i \in [a_u, +\infty] \\ \dots, & \boldsymbol{x}_i \in [\dots, \dots] \\ b_l, & \boldsymbol{x}_i \in [a_l, -\infty] \end{cases}$$
(10)

where b_u is the upper bound, b_l is the lower bound, and $\{a_u, ..., a_l\}$ are the non-differentiable points. The details are 2 shown in Algorithm 1. And the overview are shown in Fig. 2.

Algorithm 1 Defense Algorithm

Require: An dataset $\mathcal{D} = \{(\boldsymbol{x}^{(i)}, y^{(i)})\}_{i=1}^N$; A network $FD^l = softmax \circ F_n \circ \cdots \circ F_{l-1} \circ D \circ F_l \cdots \circ F_1$

- 1: Initialize hyperparameter including learnig rate, epoches, optimizer, batchsize m.
- 2: for i=1 to epoches do
- 3: for k steps do

- 4: Sample *m* samples $d = \{x^{(1)}, x^{(2)}, \dots, x^{(m)}\}$
- 5: Update the parameters by descending its stochastic gradient:

$$\nabla \frac{1}{m} \sum_{i=1}^{m} y^{(i)} \cdot log(FD^{l}(\boldsymbol{x}^{(i)}))$$

- 6: end for
- 7: end for
- 8: Output FD^l

V. ATTACK MECHANISM

In this section, we introduce how to generate imperceptible adversarial examples, adversarial patches and unrecognizable adversarial example by incorporating hidden layer representation in a DNN. The key idea is maximizing distance between clean example and adversarial example in hidden layer.

In Section IV, a fully neural network consists of layers

$$F(x) = softmax \circ B \circ A(x) \tag{11}$$

where $A = F_i \circ \cdots \circ F_1$ and $B = F_n \circ \cdots \circ F_{i-1}$. Then, adversarial example can be easily generated as follows:

$$\max_{\substack{x \in A, x \in A}} \|A(x + \Delta) - A(x)\|_p$$

s.t. $F(x + \Delta) \neq y$ (12)

It is noteworthy that the adversarial example generated by Eq. 12 is unknown, e.g, the pixel value can be any value. It is significantly different with imperceptible adversarial example, adversarial patch and unrecognizable adversarial example. However, we can construct these three types of adversarial example by adding additional restricted conditions. For example, Imperceptible Adversarial Example can be generated by the following formulation:

where α is the hyperparameter and δ is the small value for humans perception. Eq. 13 try to find an adversarial example which is imperceptible to human by minimizing δ and maximize $||A(x + \Delta) - A(x)||_p$.

The second adversarial attack, which generate unrecognizable adversarial example, makes a DNN classifies a natural unrecognized image for human or a natural image from other domain with high confidence. The detailed formula is described as below:

$$\min_{\substack{\|A(x_{in}) - A(x_{out} + \Delta)\|_p \\ s.t. \quad F(x + \Delta) \neq y}}$$
(14)

 x_{in} represents a natural image which comes from the original domain. And x_{out} represents an image which comes from some domain or original domain. If x_{out} is unrecognizable to human, then we can create an adversarial example which is unrecognizable for human but is classified by a DNN with high confidence. In that case, the attack is similar to the work [27] that produces images that are unrecognizable for humans, but a DNN believes to be recognizable objects with high confidence. If x_{out} came from original domain, then this type attack is similar to the work [49] which shows that the representation of a raw image in a DNN can be operated to approximate those of other natural images by adding a minor, imperceptible perturbation to the original image. Referring to [49], x_{in} is guided image, and x_{out} is the source image.

The third version is adversarial patch attack described as below:

$$\min \quad - \|A(x) - A(x + P_{\Delta})\|_{p}$$
s.t.
$$F(x + P_{\Delta}) \neq y$$

$$P_{\Delta} is \ a \ small \ patch$$

$$(15)$$

In Eq. 15, P_{Δ} is a smaller patch than the original image. This attack allows an adversary to manipulate pixels in the confined region (e.g. P_{Δ}) but is no limit to choose the values yielding the max or min value. Moreover, P_{Δ} has a specific shape such as square, circle and so on. In practical, when optimizing the Eq. 15, we need to know where P_{Δ} locate in and what size that is. Usually, the position and size of P_{Δ} can be randomly initialized as long as the patch does not change the objective reality of the original image. Therefore, the size of P_{Δ} always is much smaller than that of the original image.

VI. EXPERIMENTS

In this section, we use Python 3.6 to conduct the proposed defence strategy and three types of adversarial attack methods. Using toolbox Advertorch [51], we implement several

adversarial attack methods as a baseline. Firstly, we evaluate the proposed defence strategy on MNIST [52], CIFAR10 [53] and IMAGENET [41]. Then, for imperceptible adversarial examples, we compared our method with existed attack methods. For unrecognizable adversarial examples and adversarial patches, we generate various types of them using the proposed method.

MNIST dataset consists of 60,000 training samples and 10,000 samples, each of which is a 28x28 pixel handwriting digital image. CIFAR10 dataset is composed of 60,000 32x32 colour image, 50,000 for training and 10,000 for testing. ImageNet is large colour image dataset which consists of more than 1,400,000 natural images and 1000 classes.

For any sample from MNIST, CIFAR10 and ImageNet, we make a preprocess on it, e.g., normalization described as below:

$$I = rac{I-\mu}{\sigma}$$

where μ is the mean pixel value of the whole dataset and σ is the standard deviation of that. The detail is showed in Table I.

TABLE I THE MEAN VALUE AND STANDARD DEVIATION IN MNIST, CIFAR10 AND IMAGENET

	μ	σ
MNIST	[0.1307]	[0.3081]
CIFAR10	[0.4914, 0.4822, 0.4465]	[0.2023, 0.1994, 0.2010]
ImageNet	[0.485, 0.456, 0.406]	[0.229, 0.224, 0.225]

A. Adversarial Defense

a) MNIST: We use the part of convolution layers as function T and use the part of linear layers as classifier f. We set epochs as 30. The learning rate is 0.01 at the beginning, and then half every 10 epochs. The momentum is 0.95. The batch size is 64. The results of the experiment are shown in Tabel II. We find that our defence strategy almost invalidates all adversaries. At the same setting, our defending method can effectively defence gradient-based attacks (such as PGD) or non-gradient-based attacks (such as CW).

TABLE II Defense on MNIST: Performance of our defending strategy against different adversaries for $\epsilon=0.3$

Method	Steps	ϵ	Natural	Adv. Training [1	6] Our
Natural	-	-	0.9849	0.9923	0.9711
FGSM	-	0.3	0.8239	0.9795	0.9712
L2BIA	100	0.3	0.9758	0.9503	0.9712
PGD	100	0.3	0.5838	0.9507	0.9547
CW	100	0.3	0.6052	0.7813	0.9709

b) CIFAR10: Considering a more complicated case, we use ResNet18 as our basic neural network to train on CI-FAR10. We set epochs as 30. The learning rate is 0.01 at the beginning, and then half every 10 epochs. The momentum is 0.95. The batch size is 64. We try to insert function D into

ResNet18. The part of ResNet18 before D is considered as T. Moreover, the part of ResNet18 after D is considered as f. The results of the experiment are shown in Tabel III. As Table III showed, all adversaries fail to attack our model.

TABLE III Defense on CIFAR10: Performance of our defending strategy against different adversaries for $\epsilon = 0.03$

Method	Steps	ϵ	Natural	Adv. Training [16]	Our
Natural FGSM L2BIA PGD CW	- 100 100 100		0.8892 0.743 0.8775 0.4586 0.3595	0.8613 0.7151 0.8595 0.6943 0.0185	0.892 0.8930 0.8766 0.8927 0.8903

c) ImageNet: In this part, we apply our defence method in ImageNet dataset. We adopt ResNet50 as our model and set epochs as 90. Then learning rate is 0.01 at the beginning and then is adjusted according to this formulation $lr = 0.01 * 0.1^{\lfloor epoch/30 \rfloor}$. The momentum is 0.95. The batch size is 256. The defensive function is deployed in the back of the first convolutional layer. The detail results of the experiments are shown in Table IV. As a result, all adversaries fail to attack our defensive model. It is noted that the accuracy under different attacks is almost the same with that on clean samples. It demonstrates that our defence method can successfully extend more realistic and complicated case.

TABLE IV Defense on ImageNet: Performance of our defending strategy against different adversaries for $\epsilon = 0.03$

Method	Steps	ϵ	Natural	Adv. Training [16]	Our
Natural FGSM PGD CW	- 100 100	- 0.03 0.03 0.03	0.7198 0.05 0.0003 0.0003	0.4922 0.0010 0.0010 0.0009	0.6453 0.6443 0.6372 0.6438

d) Analysis: We find that our defending method will decrease the accuracy of the model on clean samples. And all adversaries fail to attack our model. Therefore, if we can prevent the drop in the accuracy of the model on clean samples, the adversarial robustness of the model can be further improved. To search the best position where the function D is, we do a simple test in the network layers of LeNet and ResNet18. As shown in Fig. 3, we find that our defence strategy is best deployed at the front of the network. The further function D is deployed, the lower the recognition rate of the model on clean samples, and the ability of the model to resist the attack decreases accordingly.

Moreover, the recognition rate of our defence model for clean samples is very similar to that of the model for adversarial samples. This indicates that the adversaries have failed to attack the defence model. We present that function D acts to compress the information. After the feature passes through the function D, much information is lost, including adversarial perturbation. In the latter part of the neural network, information is extracted step by step. If the function D is placed in the back half of the neural network, a large amount of useful

information will be lost, making the performance of the model worse.

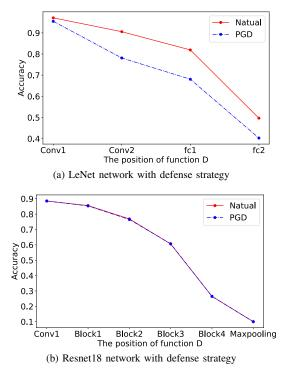


Fig. 3. The effect of setting location of function D on network performance. (a) Lenet have five layers include two convolutions and three connective layers. (b) ResNet18 have a convolution layer, a fully connective layer and four blocks.

Moreover, we analyze why function D can effectively play a defensive role by visualizing the changes in the input found after convolution. We use the trained ResNet50 network to visualize the input, the output of the first layer of convolution, and the output after function D. Function D is Eq. 9. We compare the degree of contamination of inputs under different disturbances. As Fig. 4 shown, when function D filters the information, it filters the adversarial perturbations to some extent. When $\epsilon \leq 0.06$, function D filters out adversarial perturbations almost entirely (Columns 2 and 3). In the case without function D, the input is heavily contaminated (column 1 and column 4).

B. Imperceptible Adversarial Examples

TABLE V A COMPARISON OF IMPERCEPTIBLE ADVERSARIAL EXAMPLES WITH VARIOUS ADVERSARIAL ATTACKS ON MNIST.

Method	Steps	Epsilon	Accuracy
Vatural	-	-	0.9849
FGSM	-	0.3	0.8239
PGD	100	0.3	0.5838
SinglePixel	-	-	0.9556
CŴ	100	0.3	0.6052
LBFGS	100	0.3	0.9972
L2BIA	100	0.3	0.9758
Our	100	0.3	0.5995




Fig. 4. We use the trained ResNet50 network to visualize the input, the output of the first layer of convolution and the output after function D. Function D is Eq. 9. We compare the degree of contamination of inputs under different disturbances.

TABLE VI A COMPARISON OF IMPERCEPTIBLE ADVERSARIAL EXAMPLES WITH VARIOUS ADVERSARIAL ATTACKS ON CIFAR10.

Method	Steps	Epsilon	Accuracy	Epsilon	Accuracy
Natural	-	-	0.8892	-	-
FGSM	-	0.3	0.4221	0.03	0.743
PGD	100	0.3	0.0049	0.03	0.4586
SinglePixel	-	-	0.8814	-	0.8818
CW	100	0.3	0.3604	0.03	0.3595
LBFGS	100	0.3	0.9361	0.03	0.9361
L2BIA	100	0.3	0.7739	0.03	0.8775
Our	100	0.3	0.0303	0.03	0.4669

In this subsection, we test the first attack method (e.g. Eq. 13) on MNIST, CIFAR10 and ImageNet. Our tiny attack method is a novel adversarial attack method. We compare it with existed methods such as FGSM [6], PGD [16], SinglePixel [13], CW [10], LBFGS [5] and L2BIA [7]. We utilize the LeNet [1], ResNet18 [3] and pre-trained VGG19 [43] to test MNIST, CIFAR10 and ImageNet, respectively. We set ϵ as 0.3 when attacking on MNIST and 0.03 on ImageNet. Moreover, we set respectively α as 0.3 and 0.03 when attacking CIFAR10. For multi-step attacks, let the number of iterations uniformly to 100 steps.

In the best case, our attack method can drop the accuracy down to 59.95% (Table V) with ϵ =0.3 on MNIST. Our attack method is second only PGD. For more challenging cases,

TABLE VII A COMPARISON OF IMPERCEPTIBLE ADVERSARIAL EXAMPLES WITH VARIOUS ADVERSARIAL ATTACKS ON IMAGENET.

Method	Steps	Epsilon	Accuracy
Natural	-	-	0.696
FGSM	-	0.03	0.08
PGD	100	0.03	0.005
SinglePixel	-	-	0.6957
CŴ	100	0.03	0.4797
LBFGS	100	0.03	0.7929
L2BIA	100	0.03	0.692
Our	100	0.03	0.4907

such as imperceptible adversarial examples on CIFAR10, our method drop the accuracy down to 3.03%, with ϵ =0.3 (Table VI) which is second only PGD, and 46.69% with ϵ =0.03 (Table VI) which is second only PGD and CW. Moreover, we test our tiny attack method on ImageNet with ϵ =0.03. The adversary drops the accuracy down to 49.07% (Table VII), which is second only PGD and CW.

To validate the effectivity of our attack method, we repeat experiments by adjusting the α value of Eq. 13. Fig. 5 shows the effectivity of attack with different α . It can be seen that the closer α is to zeros, the worse the performance of attack. Moreover, we find that when locating in [0,1], the attack achieves the best performance. As α gradually increases, the success of the attack first rises rapidly and then becomes stable.

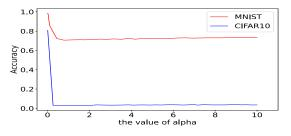


Fig. 5. A trend of attack's power with various α values. We find that closer α to zero, worse performance of attack.

C. Unrecognizable Adversarial Examples

In this subsection, we utilize Eq. 14 to create unrecognizable adversarial examples to fool VGG19 neural network, which is trained with ImageNet. We regard the images which came from ImageNet as an image from the domain (labelled as I_{in}). And any images which do not belong to I_{in} are out of the domain (labelled as I_{out}). Our goal is creating some noise images and regular images which are classified by DNNs as a class with high confidence.

a) Irregular image: Firstly, we randomly generate a noise image. Then randomly choosing an image in the domain to guide the noise to close each other in *Feature Space*. We find that it is easy to create such a noise image. And the DNN classifies it as a class with high confidence (Fig. 6).

b) regular image: Once again, we utilize Eq. 14 to generate unrecognizable adversarial examples. However, those are regular images rather than noise images. To find suitable

images from out of domain, we utilize the Colored Brodatz Texture (CBT) database and the Multiband Texture (MBT) database [54]. CBT is a coloured version of the original 112 Brodatz grayscale texture images. And MBT is a collection of 154 colour images. The colour of the MBT images is mainly the result of inter-band and intra-band texture variation. Based on those images, we search unrecognizable adversarial examples in the out domain by minimizing the gay between the image from domain and the image from out domain in *Feature Space*. Though those images are very different from that from ImageNet, the DNN still mostly believes that they are from the domain (Fig. 6).

D. Adversarial Patch

In this subsection, we try to generate adversarial patches. Adopting the setting in [23], we set the patch size as $q \times q$ where $q = \lfloor ((Length \ of \ image)^2 * c)^{0.5} \rfloor$. And c is a constant. Because the image size in MNIST and CIFR10 datasets are relatively small, the generated adversarial patches are easy to modify the objective reality, so we only generate the adversarial patches to attack VGG19 network on ImageNet. The pixel of the patch can be manipulated freely. And the position of the patch is randomly located. Some examples are shown in Fig. 6.

We show that our method can successfully generate adversarial patches. Since limiting facility, we randomly choose 1,000 images from validation dataset of ImageNet to generate their adversarial patches. Moreover, we test the accuracy in a different setting. The details are described in Fig. 7. We find that our attack can effectively generate adversarial patches and is better than the Baseline [23] in most of the setting.

VII. CONCLUSION

We show that, it is significantly different between human recognizes an image and DNNS to recognize the image. The influence on the prediction results depends on whether the original characteristic semantics are changed in the hidden layer under the condition that adversarial perturbation does not change objective reality. Therefore, based on this conjecture, incorporating hidden layer representation we propose a defence strategy and three types of adversarial attacks.

Our defence strategy achieves state-of-the-art performance and is less time-consuming than adversarial training. However, even if our defence method can defend against the attack, the improper setting will lead to the model's accuracy decreased in the clean sample. Therefore, there is room for improvement in our defence in the future.

ACKNOWLEDGMENT

This work was supported in part by Key Project of Natural Science Foundation of China (Grant 61732011), in part by the National Natural Science Foundation of China (Grants 61976141, 61772344 and 61732011), in part by the Natural Science Foundation of SZU (827-000230), and in part by the Interdisciplinary Innovation Team of Shenzhen University.




Fig. 6. There are three types of adversarial examples (e.g. imperceptible adversarial examples, unrecognizable adversarial examples and adversarial patch). (a) Some imperceptible adversarial examples are generated from ImageNet by the attack method of the first version (Eq. 13). (b) Some unrecognizable adversarial examples are generated by the attack method of the second version (Eq. 14). We utilize the noisy image and the image from the Colored Brodatz Texture (CBT) and the Multiband Texture (MBT) dataset [54] to produce the unrecognizable adversarial example which is classified a class with high confidence. (c) Some adversarial patch examples are generated by the attack method of the third version (Eq. 15).

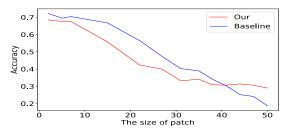


Fig. 7. A trend of attack's power with various sizes of patch. We find that our attack can effectively generate adversarial patches and is better than the Baseline [23] in most of setting.

References

- Y. LeCun, L. Bottou, Y. Bengio, and P. Haffner, "Gradient-based learning applied to document recognition," <u>Proceedings of the IEEE</u>, vol. 86, no. 11, pp. 2278– 2324, 1998.
- [2] A. Krizhevsky, I. Sutskever, and G. E. Hinton, "Imagenet classification with deep convolutional neural networks," in <u>Advances in neural information processing systems</u>, 2012, pp. 1097–1105.
- [3] K. He, X. Zhang, S. Ren, and J. Sun, "Deep residual learning for image recognition," in <u>Proceedings of</u> the IEEE conference on computer vision and pattern recognition, 2016, pp. 770–778.
- [4] C. Olah, "Understanding lstm networks," 2015.
- [5] C. Szegedy, W. Zaremba, I. Sutskever, J. Bruna, D. Erhan, I. J. Goodfellow, and R. Fergus, "Intriguing properties of neural networks," in <u>2nd International</u> <u>Conference on Learning Representations, ICLR 2014,</u> <u>Banff, AB, Canada, April 14-16, 2014, Conference</u> <u>Track Proceedings</u>, Y. Bengio and Y. LeCun, Eds., 2014. [Online]. Available: http://arxiv.org/abs/1312.6199
- [6] I. J. Goodfellow, J. Shlens, and C. Szegedy, "Explaining and harnessing adversarial examples," in <u>3rd</u> <u>International Conference on Learning Representations,</u> <u>ICLR 2015, San Diego, CA, USA, May 7-9,</u> <u>2015, Conference Track Proceedings, Y. Bengio</u> and Y. LeCun, Eds., 2015. [Online]. Available: <u>http://arxiv.org/abs/1412.6572</u>
- [7] A. Kurakin, I. J. Goodfellow, and S. Bengio, "Adversarial examples in the physical world," in <u>5th International</u> Conference on Learning Representations, ICLR 2017, <u>Toulon, France, April 24-26, 2017, Workshop</u> <u>Track Proceedings</u>. OpenReview.net, 2017. [Online]. Available: https://openreview.net/forum?id=HJGU3Rodl
- [8] N. Papernot, P. McDaniel, S. Jha, M. Fredrikson, Z. B. Celik, and A. Swami, "The limitations of deep learning in adversarial settings," in <u>2016 IEEE European symposium</u> on security and privacy (EuroS&P). IEEE, 2016, pp. 372–387.
- [9] S.-M. Moosavi-Dezfooli, A. Fawzi, and P. Frossard, "Deepfool: a simple and accurate method to fool deep neural networks," in <u>Proceedings of the IEEE conference</u> on computer vision and pattern recognition, 2016, pp. 2574–2582.
- [10] N. Carlini and D. Wagner, "Towards evaluating the

robustness of neural networks," in 2017 ieee symposium on security and privacy (sp). IEEE, 2017, pp. 39–57.

- [11] P.-Y. Chen, H. Zhang, Y. Sharma, J. Yi, and C.-J. Hsieh, "Zoo: Zeroth order optimization based black-box attacks to deep neural networks without training substitute models," in <u>Proceedings of the 10th ACM Workshop on</u> <u>Artificial Intelligence and Security</u>, 2017, pp. 15–26.
- [12] S.-M. Moosavi-Dezfooli, A. Fawzi, O. Fawzi, and P. Frossard, "Universal adversarial perturbations," in <u>Proceedings of the IEEE conference on computer vision</u> and pattern recognition, 2017, pp. 1765–1773.
- [13] J. Su, D. V. Vargas, and K. Sakurai, "One pixel attack for fooling deep neural networks," <u>IEEE Transactions on</u> <u>Evolutionary Computation</u>, vol. 23, no. 5, pp. 828–841, 2019.
- [14] Z. Zhao, D. Dua, and S. Singh, "Generating natural adversarial examples," <u>arXiv preprint arXiv:1710.11342</u>, 2017.
- [15] P. Tabacof, J. Tavares, and E. Valle, "Adversarial images for variational autoencoders," <u>arXiv preprint</u> arXiv:1612.00155, 2016.
- [16] A. Madry, A. Makelov, L. Schmidt, D. Tsipras, and A. Vladu, "Towards deep learning models resistant to adversarial attacks," in <u>6th International Conference</u> on Learning Representations, ICLR 2018, Vancouver, BC, Canada, April 30 - May 3, 2018, Conference <u>Track Proceedings</u>. OpenReview.net, 2018. [Online]. Available: https://openreview.net/forum?id=rJzIBfZAb
- Tramèr, A. Kurakin, N. Papernot, I. J. [17] F. Goodfellow, D. Boneh, and P. D. McDaniel, "Ensemble adversarial training: Attacks and defenses," International 6th Conference on Learning in Representations, ICLR 2018, Vancouver, BC, Canada, April 30 -May 3, 2018, Conference Track Proceedings. OpenReview.net, 2018. [Online]. Available: https://openreview.net/forum?id=rkZvSe-RZ
- [18] N. Papernot, P. McDaniel, X. Wu, S. Jha, and A. Swami, "Distillation as a defense to adversarial perturbations against deep neural networks," in <u>2016 IEEE Symposium</u> on Security and Privacy (SP). IEEE, 2016, pp. 582–597.
- [19] R. Huang, B. Xu, D. Schuurmans, and C. Szepesvári, "Learning with a strong adversary," <u>arXiv preprint</u> <u>arXiv:1511.03034</u>, 2015.
- [20] M. Cheng, Q. Lei, P.-Y. Chen, I. Dhillon, and C.-J. Hsieh, "Cat: Customized adversarial training for improved robustness," arXiv preprint arXiv:2002.06789, 2020.
- [21] C. Song, K. He, L. Wang, and J. E. Hopcroft, "Improving the generalization of adversarial training with domain adaptation," in <u>7th International Conference on Learning</u> <u>Representations, ICLR 2019, New Orleans, LA, USA,</u> <u>May 6-9, 2019</u>. OpenReview.net, 2019. [Online]. <u>Available: https://openreview.net/forum?id=SyfIfnC5Ym</u>
- [22] H. Zhang, Y. Yu, J. Jiao, E. P. Xing, L. E. Ghaoui, and M. I. Jordan, "Theoretically principled tradeoff between robustness and accuracy," <u>arXiv preprint</u> <u>arXiv:1901.08573</u>, 2019.
- [23] T. B. Brown, D. Mané, A. Roy, M. Abadi, and J. Gilmer, "Adversarial patch," CoRR, vol. abs/1712.09665, 2017.

[Online]. Available: http://arxiv.org/abs/1712.09665

- [24] X. Liu, H. Yang, Z. Liu, L. Song, Y. Chen, and H. Li, "DPATCH: an adversarial patch attack on object detectors," in Workshop on Artificial Intelligence Safety 2019 co-located with the Thirty-Third AAAI Conference on Artificial Intelligence 2019 (AAAI-19), Honolulu, Hawaii, January 27, 2019, ser. CEUR Workshop Proceedings, H. Espinoza, S. Ó. hÉigeartaigh, X. Huang, J. Hernández-Orallo, and M. Castillo-Effen, Eds., vol. 2301. CEUR-WS.org, 2019. [Online]. Available: http://ceur-ws.org/Vol-2301/paper_5.pdf
- [25] D. Karmon, D. Zoran, and Y. Goldberg, "Lavan: Localized and visible adversarial noise," in <u>Proceedings</u> of the 35th International Conference on Machine Learning, ICML 2018, Stockholmsmässan, Stockholm, <u>Sweden, July 10-15, 2018</u>, ser. Proceedings of Machine Learning Research, J. G. Dy and A. Krause, Eds., vol. 80. PMLR, 2018, pp. 2512–2520. [Online]. Available: http://proceedings.mlr.press/v80/karmon18a.html
- [26] M. Lee and Z. Kolter, "On physical adversarial patches for object detection," <u>arXiv preprint arXiv:1906.11897</u>, 2019.
- [27] A. Nguyen, J. Yosinski, and J. Clune, "Deep neural networks are easily fooled: High confidence predictions for unrecognizable images," in <u>Proceedings of the IEEE</u> <u>conference on computer vision and pattern recognition</u>, 2015, pp. 427–436.
- [28] S. Sabour, Y. Cao, F. Faghri, and D. J. Fleet, "Adversarial manipulation of deep representations," in <u>4th</u> <u>International Conference on Learning Representations</u>, <u>ICLR 2016, San Juan, Puerto Rico, May 2-4</u>, <u>2016, Conference Track Proceedings</u>, Y. Bengio and Y. LeCun, Eds., 2016. [Online]. Available: <u>http://arxiv.org/abs/1511.05122</u>
- [29] S. Ren, K. He, R. Girshick, and J. Sun, "Faster r-cnn: Towards real-time object detection with region proposal networks," in <u>Advances in neural information processing</u> systems, 2015, pp. 91–99.
- [30] I. Sutskever, O. Vinyals, and Q. V. Le, "Sequence to sequence learning with neural networks," in <u>Advances in</u> <u>neural information processing systems</u>, 2014, pp. 3104– 3112.
- [31] H. Xu, M. Dong, D. Zhu, A. Kotov, A. I. Carcone, and S. Naar-King, "Text classification with topic-based word embedding and convolutional neural networks," in <u>Proceedings of the 7th ACM International Conference</u> on Bioinformatics, Computational Biology, and Health Informatics, 2016, pp. 88–97.
- [32] C. Xie, J. Wang, Z. Zhang, Y. Zhou, L. Xie, and A. Yuille, "Adversarial examples for semantic segmentation and object detection," in <u>Proceedings of the IEEE</u> <u>International Conference on Computer Vision</u>, 2017, pp. 1369–1378.
- [33] S. Thys, W. Van Ranst, and T. Goedemé, "Fooling automated surveillance cameras: adversarial patches to attack person detection," in <u>Proceedings of the IEEE</u> <u>Conference on Computer Vision and Pattern Recognition</u> Workshops, 2019, pp. 0–0.

- [34] V. Fischer, M. C. Kumar, J. H. Metzen, and T. Brox, "Adversarial examples for semantic image segmentation," in <u>5th International Conference on</u> Learning Representations, ICLR 2017, Toulon, France, April 24-26, 2017, Workshop Track Proceedings. OpenReview.net, 2017. [Online]. Available: https: //openreview.net/forum?id=S1SED1MYe
- [35] —, "Adversarial examples for semantic image segmentation," arXiv preprint arXiv:1703.01101, 2017.
- [36] T. Mikolov, S. Kombrink, L. Burget, J. Černocký, and S. Khudanpur, "Extensions of recurrent neural network language model," in <u>2011 IEEE international conference</u> on acoustics, speech and signal processing (ICASSP). IEEE, 2011, pp. 5528–5531.
- [37] R. Jozefowicz, O. Vinyals, M. Schuster, N. Shazeer, and Y. Wu, "Exploring the limits of language modeling," arXiv preprint arXiv:1602.02410, 2016.
- [38] E. Kiperwasser and Y. Goldberg, "Simple and accurate dependency parsing using bidirectional lstm feature representations," <u>Transactions of the Association for</u> <u>Computational Linguistics</u>, vol. 4, pp. 313–327, 2016.
- [39] D. Bahdanau, K. Cho, and Y. Bengio, "Neural machine translation by jointly learning to align and translate," in <u>3rd International Conference on Learning</u> Representations, ICLR 2015, San Diego, CA, USA, May <u>7-9, 2015, Conference Track Proceedings</u>, Y. Bengio and Y. LeCun, Eds., 2015. [Online]. Available: http: //arxiv.org/abs/1409.0473
- [40] N. Papernot, P. McDaniel, A. Swami, and R. Harang, "Crafting adversarial input sequences for recurrent neural networks," in <u>MILCOM 2016-2016 IEEE Military</u> <u>Communications Conference</u>. IEEE, 2016, pp. 49–54.
- [41] O. Russakovsky, J. Deng, H. Su, J. Krause, S. Satheesh, S. Ma, Z. Huang, A. Karpathy, A. Khosla, M. Bernstein <u>et al.</u>, "Imagenet large scale visual recognition challenge," <u>International journal of computer vision</u>, vol. 115, no. 3, pp. 211–252, 2015.
- [42] C. Szegedy, W. Liu, Y. Jia, P. Sermanet, S. Reed, D. Anguelov, D. Erhan, V. Vanhoucke, and A. Rabinovich, "Going deeper with convolutions," in Proceedings of the IEEE conference on computer vision and pattern recognition, 2015, pp. 1–9.
- [43] K. Zisserman, "Very Simonyan and A. deep convolutional networks for large-scale image recognition," in 3rd International Conference on Learning Representations, ICLR 2015, San Diego, CA, USA, May 7-9, 2015, Conference Track Proceedings, Y. Bengio and Y. LeCun, Eds., 2015. [Online]. Available: http://arxiv.org/abs/1409.1556
- [44] M. Sharif, S. Bhagavatula, L. Bauer, and M. K. Reiter, "Accessorize to a crime: Real and stealthy attacks on state-of-the-art face recognition," in <u>Proceedings</u> of the 2016 acm sigsac conference on computer and communications security, 2016, pp. 1528–1540.
- [45] K. Eykholt, I. Evtimov, E. Fernandes, B. Li, A. Rahmati, C. Xiao, A. Prakash, T. Kohno, and D. Song, "Robust physical-world attacks on deep learning visual classification," in Proceedings of the IEEE Conference

on Computer Vision and Pattern Recognition, 2018, pp. 1625–1634.

- [46] A. Liu, X. Liu, J. Fan, Y. Ma, A. Zhang, H. Xie, and D. Tao, "Perceptual-sensitive gan for generating adversarial patches," in <u>Proceedings of the AAAI Conference</u> on Artificial Intelligence, vol. 33, 2019, pp. 1028–1035.
- [47] S.-T. Chen, C. Cornelius, J. Martin, and D. H. P. Chau, "Shapeshifter: Robust physical adversarial attack on faster r-cnn object detector," in Joint European <u>Conference on Machine Learning and Knowledge</u> <u>Discovery in Databases</u>. Springer, 2018, pp. 52–68.
- [48] A. Cully, J. Clune, and J.-B. Mouret, "Robots that can adapt like natural animals," <u>arXiv preprint</u> arXiv:1407.3501, vol. 2, 2014.
- [49] S. Sabour, Y. Cao, F. Faghri, and D. J. Fleet, "Adversarial manipulation of deep representations," in <u>4th</u> <u>International Conference on Learning Representations</u>, <u>ICLR 2016, San Juan, Puerto Rico, May 2-4,</u> <u>2016, Conference Track Proceedings</u>, Y. Bengio and Y. LeCun, Eds., 2016. [Online]. Available: <u>http://arxiv.org/abs/1511.05122</u>
- [50] A. Athalye, N. Carlini, and D. A. Wagner, "Obfuscated gradients give a false sense of security: Circumventing defenses to adversarial examples," in <u>Proceedings</u> of the 35th International Conference on Machine Learning, ICML 2018, Stockholmsmässan, Stockholm, <u>Sweden, July 10-15, 2018</u>, ser. Proceedings of Machine Learning Research, J. G. Dy and A. Krause, Eds., vol. 80. PMLR, 2018, pp. 274–283. [Online]. Available: http://proceedings.mlr.press/v80/athalye18a.html
- [51] G. W. Ding, L. Wang, and X. Jin, "AdverTorch v0.1: An adversarial robustness toolbox based on pytorch," <u>arXiv</u> preprint arXiv:1902.07623, 2019.
- [52] L. Deng, "The mnist database of handwritten digit images for machine learning research [best of the web]," <u>IEEE Signal Processing Magazine</u>, vol. 29, no. 6, pp. 141–142, 2012.
- [53] A. Krizhevsky, G. Hinton <u>et al.</u>, "Learning multiple layers of features from tiny images," 2009.
- [54] S. Abdelmounaime and H. Dong-Chen, "New brodatzbased image databases for grayscale color and multiband texture analysis," <u>ISRN Machine Vision</u>, vol. 2013, 2013.