# **CoRe: An Efficient Coarse-refined Training Framework for BERT**

Cheng Yang \*, Shengnan Wang \*, Yuechuan Li, Chao Yang, Ming Yan, Jingqiao Zhang, Fangquan Lin

Alibaba Group

{charis.yangc, shengnan.wsn, yuechuan.lyc, xiuxin.yc, ym119608, jingqiao.zhang, fangquan.linfq}@alibaba-inc.com

#### Abstract

In recent years, BERT has made significant breakthroughs on many natural language processing tasks and attracted great attentions. Despite its accuracy gains, the BERT model generally involves a huge number of parameters and needs to be trained on massive datasets, so training such a model is computationally very challenging and time-consuming. Hence, training efficiency should be a critical issue. In this paper, we propose a novel coarse-refined training framework named CoRe to speed up the training of BERT. Specifically, we decompose the training process of BERT into two phases. In the first phase, by introducing fast attention mechanism and decomposing the large parameters in the feed-forward network sub-layer, we construct a relaxed BERT model which has much less parameters and much lower model complexity than the original BERT, so the relaxed model can be quickly trained. In the second phase, we transform the trained relaxed BERT model into the original BERT and further retrain the model. Thanks to the desired initialization provided by the relaxed model, the retraining phase requires much less training steps, compared with training an original BERT model from scratch with a random initialization. Experimental results show that the proposed CoRe framework can greatly reduce the training time without reducing the performance.

# 1 Introduction

Large-scale pre-trained language models, such as BERT [Devlin *et al.*, 2018], XLNet [Yang *et al.*, 2019], GPT [Radford *et al.*, 2018], have achieved great success in Natural Language Processing (NLP). In recent years, a lot of BERT based deep models were proposed, such as RoBERTa [Liu *et al.*, 2019b], ALBERT [Lan *et al.*, 2019], Structbert [Wang *et al.*, 2019a], etc., most of which yielded new state-of-the-art results in many NLP tasks. In addition to NLP, the BERT structure is also applied to computer vision [Su *et al.*, 2019], speech recognition [Lin *et al.*, 2019], recommendation systems [Sun *et al.*, 2019], and many other engineering fields. All of these BERT models follow the pre-training paradigm: pre-trained on massive unlabeled datasets and fine-tuned on a small downstream labeled dataset for a specific task.

Though significant improvements are obtained by BERT models, they usually involve over hundreds of millions of parameters and training such models is very time-consuming. For example, BERT-Base has more than 110M parameters, and training BERT-Base takes 4 days on 4 TPUv3 [Devlin *et al.*, 2018]. Such a drawback may restrict its practical application. Hence, training efficiency should be an important issue.

It should be mentioned that many well known model compression [Han *et al.*, 2015a; Han *et al.*, 2015b] techniques, including knowledge distillation [Yim *et al.*, 2017; Hinton *et al.*, 2015], quantization [Shen *et al.*, 2020], pruning [Gordon *et al.*, 2020; McCarley, 2019], can only be used for speedup in the inference stage. Namely, these methods are implemented after the model has been fully trained. In addition, to ensure performance, it is usually encouraged to first train a very large model and then heavily compress [Li *et al.*, 2020], which makes the training stage even more challenging. In contrast, we focus on the speedup of the training stage, which is generally a more difficult task.

In this paper, we propose an efficient coarse-refined training framework named CoRe to accelerate BERT training. Specifically, we decompose the training process of BERT into two phases. In the first phase, we design a relaxed model by introducing a fast self-attention mechanism and factorizing the large parameters in the feed-forward network sublayer. The relaxed model has a similar structure but much lower model complexity and much less parameters compared with the original standard BERT, so it can be quickly trained. In the second phase, we recover the original BERT from the trained relaxed model, and further retrain the model to make the network better behaved. Thanks to the desired initialization provided by the relaxed model, retraining the recovered model is much more time-efficient than training an original BERT from scratch using a random initialization.

We provide extensive experiments on NLP benchmarks to show the effectiveness and efficiency of the proposed CoRe training method. The results demonstrate that 1) using the same training steps, the accelerated method achieves sim-

<sup>\*</sup>Equivalent contribution

ilar performance, compared with the original method, but consumes much less training time; 2) using the same training time, the accelerated method achieves better performance than the original method. In addition, we show that the proposed CoRe training framework can be combined with the other training speedup methods to further improve the training efficiency.

The rest of the paper is organized as follows. In Section 2, we briefly review the related work. In Section 3, we introduce the main architecture of BERT. In Section 4, we propose the CoRe training method. In Section 5, we present experimental results to show the efficiency and effectiveness of the proposed method. Finally, we draw the conclusion in Section 6.

# 2 Related Work

Bidirectional Encoder Representations from Transformers, which is called BERT [Devlin et al., 2018], has shown its powerful representative ability and achieved state-of-the-art results in eleven NLP tasks. Following BERT, many highperformance models were proposed. By using more training data and more training steps, RoBERTa [Liu et al., 2019b] achieved better performance than BERT. KBERT [Liu et al., 2019a] injected domain knowledge into the BERT model and outperformed BERT in many domain-specific tasks. Struct-BERT [Wang et al., 2019a] replaced the next sentence prediction task by a three-way classification task during pretraining and achieved state-of-the-art results on many downstream tasks, including GLUE and SQuAD v1.1. ELECTRA [Clark et al., 2020] and MC-BERT [Xu et al., 2020] further introduced more effective pre-training task and achieved better performance.

However, almost all the BERT models involve a huge number of parameters, which makes training such models both computationally and storage challenging. Some pioneering attempts have been made to accelerate the training of BERT.

# 2.1 BERT Training Speedup

A direct way to accelerate BERT training is to increase the batch size by using more machines and train the model in a distributed manner. However, traditional stochastic optimization methods, such as the stochastic gradient descent (SGD), perform poorly in large mini-batches training. Naively increasing the batch size generally leads to degraded performance and reduced computational benefits [Goyal et al., 2017]. To tackle this issue, in [You et al., 2019], the authors proposed a layerwise adaptive large batch optimization method, named LAMB, which is able to train the BERT model with extremely large mini-batches. By using 1024 TPUv3 chips, the training time of BERT was reduced from 3 days to 76 minutes. Though tens of times speedup is achieved, such a method requires a huge amount of computing and storage resources, which are unavailable for common users.

ALBERT [Lan *et al.*, 2019] introduced two parameter reduction techniques, namely factorized embedding parameterization and cross-layer parameter sharing, which significantly reduced the memory consumption. In addition, ALBERT also achieved training speedup due to less communication in the distributed training setting, since the communication overhead mainly depends on the number of parameters. However, ALBERT has the same architecture and almost the same computational complexity as BERT, so the speedup is limited and training ALBERT is still very time-consuming.

To accelerate the BERT training in an algorithmic sense, in [Gong *et al.*, 2019], the authors proposed a progressively stacking method, which trains a deep network by repeatedly stacking from a shallow one. This method is based on the observation that different layers in a trained BERT model have similar attention distributions. Utilizing the natural similarity characteristic, progressively stacking achieved training speedup without performance degradation.

# **Efficient Attention Mechanisms**

In the literature, there are also some researches focusing on improving the computational efficiency of self-attention. which is the main component of BERT. The standard contentbased attention mechanism is usually computationally expensive especially when the input sequence is long. In [Zhuoran et al., 2019], the authors proposed an efficient attention mechanism, which has substantially less memory and computational costs than the traditional dot-product attention. In [Wang et al., 2019b], the authors modified the self-attention module in the generative adversarial networks, which also improves the network training efficiency. In [Katharopoulos et al., 2020], the authors expressed self-attention as a linear dotproduct of kernel feature maps, which reduces the complexity of self-attention from  $\mathcal{O}(n^2)$  to  $\mathcal{O}(n)$ , where n is the input sequence length. However, most of these modifications dramatically change the original structure of the attention module, which may make the attention layer less effective. In addition, these methods were only demonstrated to be useful in the field of computer vision. It is still unclear whether they can be used in the BERT models for dealing with the NLP tasks.

# 2.2 Similarity Matrix Approximation

In this paper, we propose a fast self-attention mechanism for the BERT model. Some techniques in our method is inspired by the anchor graph hashing method [Liu et al., 2011]. Graph hashing is an efficient method used for retrieval [Weiss et al., 2009]. Generally, it needs to construct a large graph matrix to store the similarity information among the data, which is very similar to the query-key similarity matrix in the selfattention mechanism. Directly computing the graph matrix is inefficient in terms of both computation and storage. Anchor graph hashing addresses this problem by selecting some anchor points from the data and utilizing the anchor points to approximate the graph matrix. Similar idea can also be used to accelerate the computing of the query-key similarity matrix self-attention mechanism. For more details about anchor graph hashing, one can refer to [Liu et al., 2011; Wang et al., 2018b].

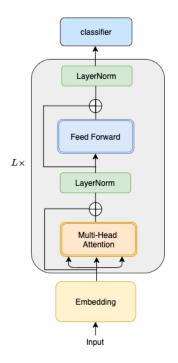


Figure 1: The BERT model architecture.

# **3** Introduction of BERT and Complexity Analyses

In this section, we give a brief introduction of BERT, and analyze the computational complexity of the its components. In general, the BERT model consists of an embedding layer (input layer), a classifier (output layer), and multiple encoder layers. Each encoder layer involves a multi-head selfattention sub-layer and a feed forward network (FFN) sublayer. The architecture of BERT is shown in Figure 1.

# 3.1 Multi-head Self-attention

Multi-head self-attention module is a key component of the BERT encoder layer. A self-attention function can be formulated as

$$Att(Q, K, V) = \operatorname{softmax}\left(\frac{QK^{T}}{\sqrt{d_{k}}}\right)V,$$
where  $Q \in \mathbb{R}^{n \times d_{k}}, K \in \mathbb{R}^{n \times d_{k}}, V \in \mathbb{R}^{n \times d_{v}}.$ 
(1)

Here, we call  $Q = [q_1, q_2, \ldots, q_n]^T$ ,  $K = [k_1, k_2, \ldots, k_n]^T$ , and  $V = [v_1, v_2, \ldots, v_n]^T$  the query, key, value matrix, respectively, and  $q \in \mathbb{R}^{d_k}$ ,  $k \in \mathbb{R}^{d_k}$ ,  $v \in \mathbb{R}^{d_v}$  denote a query, key, value vector, respectively. In the BERT model, we set  $d_k = d_v = d' = d/h$  [Devlin *et al.*, 2018], where *d* is the hidden size. We call the matrix

$$S = \operatorname{softmax}(QK^T / \sqrt{d_k}) \tag{2}$$

the query-key similarity matrix, which is a stochastic matrix, i.e. the entries are all non-negative and the sum of each row is 1. We call each row of S the similarity vector, which defines the relative similarity between a query and all the keys. From (1), we can see that the output of self-attention for a

query vector q (a row of Q) is a weight average of the value vectors (rows of V) with the corresponding row of S as the coefficient.

The multi-head self-attention sub-layer involves h independent self-attention modules. Let  $X \in \mathbb{R}^{n \times d}$  denote the input sequence of the encoder layer. The output of multi-head self-attention is formulated as

$$MulHeadAtt(X) = Concat(Z_1, Z_2, \dots, Z_h)W^O, \quad (3)$$

where  $Z_i = Att(Q_i, K_i, V_i)$  is the output of the *i*-th head. Here  $Q_i = XW_i^Q, K_i = XW_i^K, V_i = XW_i^V$  and  $W_i^Q, W_i^K \in \mathbb{R}^{d \times d_k}, W_i^V \in \mathbb{R}^{d \times d_v}, W^O \in \mathbb{R}^{d \times d}$ .

#### 3.2 Position-wise Feed-forward Network

The FFN sub-layer includes two linear transformations with a ReLU activation in between, which can be formulated by the following function

$$FFN(x) = max(0, xW_1 + b_1)W_2 + b_2,$$
  
where  $W_1 \in \mathbb{R}^{d \times d_f}, W_2 \in \mathbb{R}^{d_f \times d}.$  (4)

The feed-forward network is applied to each position separately and identically. In the literature, most BERT models set  $d_f = 4d$  [Devlin *et al.*, 2018; Lan *et al.*, 2019].

# 3.3 Add-normalization

In the BERT model structure, both multi-head self-attention sub-layer and FFN sub-layer are followed by an add-norm operation, which is a residual connection [He *et al.*, 2016] with a layer normalization [Ba *et al.*, 2016], defined as

$$AddNorm(x) = LayerNorm(x + Sublayer(x)),$$
 (5)

where x is the input of the sub-layer and Sublayer(x) is the output.

#### 3.4 Computational Complexity

Here we give the computational complexity analysis of BERT. The computation of BERT mainly comes from the encoder layers. In the multi-head self-attention sub-layer, the computational complexity of self-attention operation (Equation (1)) is  $\mathcal{O}(n^2d)$  and the computational complexity of the multi-head projection operation (Equation (3)) is  $\mathcal{O}(nd^2)$ . In the FFN sub-layer, the computational complexity is  $\mathcal{O}(nd^2)$ 

# 4 Methodology

In this section, we propose a two-phase coarse-refined training framework named CoRe, to speed up the training process of BERT.

## 4.1 Coarse Train: Pre-training Relaxed BERT

As stated above, the computation of BERT mainly comes from the encoder layer, specifically, the multi-head selfattention sub-layer and FFN sub-layer. In the following, we devise a relaxed BERT model, which has similar structure but much lower model complexity, compared with the original BERT. Speicifically, we introduce a fast self-attention mechanism in the multi-head self-attention sub-layer and apply parameter factorization to the FFN sub-layer to simplify the two computationally expensive modules.

#### Fast Multi-head Self-attention Mechanism

According to equation (1), we see that for each query vector  $q \in \mathbb{R}^{d_k}$ , self-attention mechanism computes the similarity vector of q and all the keys in K by

$$s(q,K) = \operatorname{softmax}\left(\frac{q^T K^T}{\sqrt{d_k}}\right) \tag{6}$$

as the weights on the values. Since there are totally  $n^2$  querykey pairs, such a step is a heavy task when n is large. We hope to compute the query-key similarities in a more efficient way. Note that if  $q_1$  and  $q_2$  are close, namely  $||q_1 - q_2||$  is very small, the dot-products  $q_1^T k$  and  $q_2^T k$  should also be close, for any key k from K. Hence, the similarity between  $q_1$  and K can be approximated by the similarity between  $q_2$  and K. Inspired by the idea of anchor graph hashing method shown in Section 2.2, for a query sequence  $Q = [q_1, q_2, \dots, q_n]^T$ with length n, we also consider to select  $m(m \ll n)$  anchor queries  $A = [a_1, a_2, \ldots, a_m]$  from Q, and then utilize them to approximate the query-key similarities. Before giving the method, we normalize the query vectors  $q \in Q$  and anchor vectors  $a \in A$  to unit length, namely q = q/||q|| and a = a/||a||. Then large dot product  $q^T a$  implies small distance ||q - a||. Instead of directly computing the query-key similarity matrix, we first compute the query-anchor similarity by

$$S_1(Q, A) = \operatorname{softmax}(QA^T * \sqrt{d_k}), \tag{7}$$

and the anchor-key similarity by

$$S_2(A,K) = \operatorname{softmax}(AK^T), \tag{8}$$

where  $S_1(Q, A)$  and  $S_2(A, K)$  are matrices of size  $n \times m$ and  $m \times n$ , respectively. Note that we use the scaling factor  $\sqrt{d_k}$  in (7) and 1 in (8) instead of  $1/\sqrt{d_k}$  used in the standard self-attention (1). That is because the values in q and a will be very small after normalization, especially when  $d_k$  is large. Equation (7) uses larger scaling factor than (8), since K is not normalized. The query-key similarity matrix is approximated by

$$\tilde{S}(Q,K) = S_1(Q,A) * S_2(A,K).$$
 (9)

It can be verified that  $\tilde{S}(Q, K)$  is still a stochastic matrix, since both  $S_1(Q, A)$  and  $S_2(A, K)$  are stochastic matrices. One can see that for any query  $q_i$  from Q, the query-key similarity vector  $\tilde{s}(q_i, K)$  (the *i*-the row of  $\tilde{S}(Q, K)$ ) is computed by

$$\tilde{s}(q_i, K) = s_1(q_i, A) * S_2(A, K),$$
 (10)

where  $s_1(q_i, A)$  is the *i*-th row of  $S_1(Q, A)$ , which stores the relative similarity between the query vector  $q_i$  and all the anchor vectors. Denote  $s_1(q_i, A)$  by  $s_1(q_i, A) = [\lambda_1, \lambda_2, \ldots, \lambda_m]$ , where  $\lambda_j$  denotes the relative similarity between  $q_i$  and  $a_j$ . Then equation (10) can be represented by

$$\tilde{s}(q_i, K) = \sum_{j=1}^{m} \lambda_j s_2(a_j, K),$$
 (11)

where  $s_2(a_j, K)$  is the *j*-th row of  $S_2(A, K)$ , which stores the relative similarity between the anchor vector  $a_j$  and all the

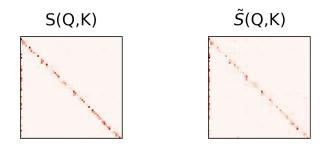


Figure 2: Visualization of S(Q, K) and  $\tilde{S}(Q, K)$ . For a randomly chosen sample, we randomly chose an attention head and respectively compute S(Q, K) by (2) and  $\tilde{S}(Q, K)$  by (9), where the anchor set A is randomly selected from Q. The figure shows that S(Q, K) and  $\tilde{S}(Q, K)$  are very close.

keys. Hence the query-key similarity vector is approximated by a weight average of the anchor-key similarity vectors, and large weight  $\lambda_j$  will be assigned if the anchor  $a_j$  is close to the query  $q_i$ . As stated above, the similarity between q and K is close to the similarity between a and K if q and a are close. Therefore, equation (9) gives a desired approximation of the query-key similarity matrix S(Q, K).

Anchor selection To make the approximation accurate, the anchor points should be representative such that for most query vectors q in Q, there exists at least one neighbor anchor point a which is close to q. To achieve this goal, an effective and simple way is that for each given query set  $Q \in \mathbb{R}^{n \times d_k}$ , we can randomly select m vectors from Q as the anchor queries. Namely, each query set Q has its own anchor set A. For more accurate approximation, we can first cluster the *n* query vectors from the given *Q*, and then select representative anchor queries from all the clusters. Since the clustering step will introduce more computation, in our experiments, we adopt the random selection strategy. We randomly chose an attention head, and visualize  $\tilde{S}(Q, K)$  and S(Q, K)for a randomly chosen sample in Figure 2. We can see that the approximate similarity matrix  $\tilde{S}(Q, K)$  is close to the real similarity matrix S(Q, K).

Based on (9), the self-attention function (1) can be rewritten as

$$FastAtt(Q, K, V; A) = S_1(Q, A)S_2(A, K)V = S_1(Q, A)(S_2(A, K)V).$$
(12)

By first computing  $S_2(A, K)V$ , the complexity of selfattention is reduced to  $\mathcal{O}(mnd)$ . Further, we also consider to reduce the complexity of the multi-head projection, namely function (3). Denote the output of head *i* by  $Z_i = FastAtt(Q_i, K_i, V_i; A_i)$ , and denote  $W^O$  in (3) by

$$W^{O} = [W_{1}^{O}; W_{2}^{O}; \dots; W_{h}^{O}],$$

where  $W_i^O \in \mathbb{R}^{d' \times d}$ . Then the fast multi-head self-attention

can be formulated by

$$FastMulHeadAtt(Q, K, V; A) = Concat(Z_1, Z_2, ..., Z_h)W^O = \sum_{i=1}^{h} Z_i W_i^O = \sum_{i=1}^{h} S_1(Q_i, A_i)(S_2(A_i, K_i)V_i)W_i^O = \sum_{i=1}^{h} S_1(Q_i, A_i)(S_2(A_i, K_i)V_iW_i^O).$$
(13)

By first computing  $S_2(A_i, K_i)V_iW_i^O$ , the  $\mathcal{O}(d^2n)$  complexity is also avoid. The fast multi-head self-attention (13) merges the two steps, namely self-attention and multi-head projection.

**Complexity Comparison** In the original multi-head selfattention mechanism shown in Section 3.1, the time complexity for each head i to compute the similarity matrix  $S(Q_i, K_i)$ is  $\mathcal{O}(n^2 d)$ . The time complexity to compute the output of self-attention by  $Z_i = S(\hat{Q}_i, K_i) * V_i$  is  $\mathcal{O}(n^2 d)$ . The time complexity of multi-head projection (3) is  $\mathcal{O}(nd^2)$ . So the total time complexity of the original multi-head self-attention mechanism is  $\mathcal{O}(n^2d + nd^2)$ . In the proposed fast multihead self-attention mechanism, the time complexity for each head i to compute the similarity matrices  $S_1(Q_i, A_i)$  and  $S_2(A_i, K_i)$  are both  $\mathcal{O}(mnd)$ . The time complexity to compute  $U_i = S_2(A_i, K_i) * V_i$  is  $\mathcal{O}(mnd)$  and the time complexity to compute  $\Phi_i = U_i * W_i^O$  is  $\mathcal{O}(md^2)$ . The time complexity to compute  $\Gamma_i = S_1(Q_i, A_i) * \Phi_i$  is  $\mathcal{O}(mnd)$ . So the total time complexity for the proposed fast multi-head self-attention is only  $\mathcal{O}(mnd+md^2)$ , which is much smaller than  $\mathcal{O}(n^2d + nd^2)$  since  $m \ll n$ . Note that in the fast multihead self-attention mechanism, the computation of each step is still in parallel, so complexity reduction implies training time reduction.

#### Fast Position-wise FFN

The huge size of the parameters in the position-wise FFN sublayers is another reason that makes the network training time consuming. In addition, such a large number of the parameters will also take up a lot of storage resources. In [Lan et al., 2019], the authors factorized the parameter in the embedding layer (input layer) and greatly reduced the number of parameters. However, such an operation cannot bring significant training speed up since most computation comes from the hidden encoder layers. In the relaxed BERT model, we also apply parameter factorization to the FFN sub-layers. By factorizing the  $d \times d_f$  large matrix  $W_1$  into two small matrices of size  $d \times d_r(d_r \ll d)$  and  $d_r \times d_f$ , and factorizing the  $d_f \times d$  matrix  $W_2$  into matrices of size  $d_f \times d_r$  and  $d_r \times d$ , we can reduce the  $\mathcal{O}(nd^2)$  time complexity in (4) to  $\mathcal{O}(ndd_r)$ . In addition, the time of communication in distributed training is also reduced, since the communication overhead mainly depends on the number of parameters.

Nevertheless, as shown in [Lan *et al.*, 2019], the input layer is only used for learning context-independent representations, while the encoder layers are meant to learn context-dependent representations. The powerful representational ability of BERT mainly comes from the process of learning the context-dependent representations [Liu *et al.*, 2019b]. So reducing the parameters in the input layer will not significantly affect the model performance while the encoder layer's parameters reduction may lead to model degradation and hence worse performance. In addition, the above-mentioned fast self-attention mechanism may also make the model less effective, since it loses some detailed information. Such a problem can be well addressed in the retraining phase.

# 4.2 Refined Training: Model Transformation and Retraining

In the coarse training phase, we trained a relaxed BERT model, which is not directly used for dealing with specific NLP tasks. Our goal is still to train an original standard BERT. We show that the relaxed BERT model can be transformed into an original BERT model, and meanwhile the performance is inherited. Then we will retrain the model to further improve its performance. In the following, we specifically describe how to restore the original BERT model from the trained relaxed model.

**Embedding and classifier layers:** since the relaxed BERT model does not make any change of the Embedding (input) and Classifier (output) layers, these parts can be directly used for the original BERT.

**Multi-head self-attention sub-layer:** note that the weight parameters themselves in this part of the relaxed model are not changed. The proposed fast multi-head self-attention mechanism only modifies the way of computation, including introducing some approximate calculations and changing calculation order, so the parameters of this part can also be directly used when recovering the original BERT. The only modification is that we will revert to the standard multi-head self-attention mechanism when retraining the model.

**Feed-forward network sub-layer:** the FFN sub-layer cannot be directly used since the parameter size does not match. In the relaxed model, we decomposed each large weight matrix of the FFN sub-layer into two relatively small weight matrices. Now we recover the large weight matrix by multiplying the two small matrices back. The recovered FFN sub-layer has exactly the same functionality as FFN sub-layer of the trained relaxed model, namely it inherits the performance of the FFN sub-layer in the relaxed model. In addition, since the number of parameters increases, better performance can be achieved by further training.

Now we have successfully transformed the trained relaxed BERT model into an original BERT model. Since the original BERT model has more precise attention computing and higher model complexity, better performance can be achieved if we further retrain the model. In addition, due to the desired initialization provided by the relaxed model, the training process is greatly shortened. Compared with directly training an original BERT model from scratch with a random initialization, our method requires much less training time, since we can quickly reach a near-optimal state.

# 4.3 Combining with The Existing Speedup Techniques

The proposed CoRe training framework is orthogonal to most of the other speedup strategies mentioned in Section 2.1, namely, it can be used in conjunction with ALBERT and progressively stacking.

**Combined with ALBERT** For ALBERT, the proposed CoRe framework can be directly applied. Specifically, we only need to decompose the training process of ALBERT into two phase. In the first phase, we will train an relaxed ALBERT model. The only difference between the relaxed ALBERT model. and the relaxed BERT model is that in ALBERT the parameters in the encoder layers are shared and the embedding parameter in the input layer is factorized. When the relaxed ALBERT model using a similar way as stated above and further train the model in the second phase.

**Combined with progressively stacking** Combined with the idea of progressively stacking, we can firstly training shallow relaxed BERT model and gradually stacking it to a deep relaxed model. When the performance of the deep relaxed BERT model does not improve any more, then we can restore a deep original BERT model as stated in last subsection and further retrain the model.

# **5** Experiments

In this section, we evaluate the proposed CoRe training method on NLP tasks.

# 5.1 Experimental Setting

Following the setup in [Devlin *et al.*, 2018], we use English Wikipedia (2,500M words) corpus and BookCorpus (800M words) as the datasets for pre-training the models. We set the maximum length n of each input sequence to be 512. The experiments are performed on a distributed computing cluster consisting of 64 Telsa V100 GPU cards with 32G memory, and the batch size is 64\*16=1024 sequences (1024\*512=524,000 tokens/batch). We use Adam optimizer with learning rate of 2e - 4,  $\beta_1 = 0.9$ ,  $\beta_2 = 0.999$ , L2 weight decay of 0.01, learning rate warmup over the first 10,000 steps, and linear decay of the learning rate. All the other settings are the same as [Devlin *et al.*, 2018], including the data preprocessing.

We test the proposed CoRe method on the BERT-Base model, in which the number of hidden encoder layers is L = 12, the hidden size is d = 768, the number of heads is h = 12. In the CoRe framework, we set the number of anchors m = 32, and the factorized size  $d_r = 64$ .

We denote the BERT-Base model trained using the proposed CoRe framework by  $\text{BERT}_{fast}$  and the model trained using the original method [Devlin *et al.*, 2018] by  $\text{BERT}_{ori}$ , which is the baseline.

Table 1: Dev set results on SQuAD v1.1. The total training steps differ from 100,000 to 400,000.

Models	Steps	Time (hours)	F1 score
BERT <sub>ori</sub>	100,000	6.64	84.2
BERT <sub>fast</sub>	100,000	4.92	84.4
BERT <sub>ori</sub>	200,000	14.24	87.5
BERT <sub>fast</sub>	200,000	10.58	87.3
BERT <sub>ori</sub>	300,000	20.16	88.1
BERT <sub>fast</sub>	300,000	15.21	88.6
BERT <sub>ori</sub>	400,000	26.67	88.2
BERT <sub>fast</sub>	400,000	19.43	88.8

# 5.2 Evaluation on SQuAD

SQuAD v1.1 is a machine reading comprehension consisting of 100,000+ questions created by crowd workers on 536 Wikipedia articles [Rajpurkar *et al.*, 2016a]. We fine-tune the pre-trained models on SQuAD v1.1 for two epochs with a batch size of 12 and learning rate of 3e-5.

We report the results in terms of the training time and the F1 score in Table 1. The F1 scores are the median of the development set results of five random initializations. To make a fully comparison, we show the performance for different training steps. The total training steps differ from 100,000 to 400,000, and for fairness, in every comparison, the total training steps for BERT<sub>ori</sub> and BERT<sub>fast</sub> are same. For each BERT<sub>fast</sub> model, we use half steps for training the relaxed model at the first phase, and use the remaining steps for refined retraining. Note that we do not use enough time to train the models, otherwise the models will not have significant differences if all of them are trained to converge. Moreover, the training speedup has more significance when the training time and available computation resource are limited.

From Table 1, we see that with the same training steps,  $BERT_{fast}$  achieves comparable performance to  $BERT_{ori}$ , but consumes much less training time (about 25% shorter). Note that both  $BERT_{ori}$  and  $BERT_{fast}$  obtain similar results to the BERT-Base model in [Devlin *et al.*, 2018] after training for 300,000 steps, which makes these results more convincing.

Next, we compare the performance of the BERT<sub>*fast*</sub> and BERT<sub>*ori*</sub> models trained for the same training time. We train a BERT<sub>*fast*</sub> model for totally 400,000 training steps, and among them 100,000 steps are used for the first phase. The baseline is the BERT<sub>*ori*</sub> model trained for 400,000 steps. We show the curves of the F1 scores with respect to the training time in Figure 3. We can see that, for the same training time, BERT<sub>*fast*</sub> always performs better than BERT<sub>*ori*</sub>. Note that BERT<sub>*fast*</sub> trained for about 15 hours achieves better performance than BERT<sub>*ori*</sub> trained for 25 hours (reduce about 40% training time), which demonstrate the effectiveness and efficiency of the proposed method.

# 5.3 Evaluation on GLUE

The General Language Understanding Evaluation (GLUE [Wang *et al.*, 2018a]) benchmark consists of nine natural language understanding tasks, namely Corpus of Linguistic Acceptability (CoLA [Warstadt *et al.*, 2019]), Microsoft

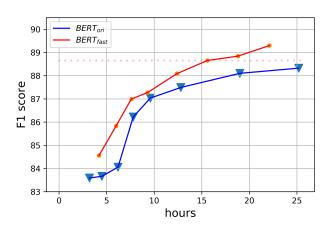


Figure 3: The F1 score curves of  $\text{BERT}_{ori}$  and  $\text{BERT}_{fast}$  on SQuAD v1.1. The x-axis denotes the wall time of training.

Research Paraphrase Corpus (MRPC [Dolan and Brockett, 2005]), Semantic Textual Similarity Benchmark (STS [Cer et al., 2017]), Stanford Sentiment Treebank (SST [Socher et al., 2013]), Multi-Genre NLI (MNLI [Williams et al., 2017]), Quora Question Pairs (QQP [Iyer et al., 2017]), Question NLI (QNLI [Rajpurkar et al., 2016b]), Recognizing Textual Entailment (RTE [Bentivogli et al., 2009]), and Winograd NLI (WNLI [Levesque et al., 2012]). Following [Devlin et al., 2018], we also exclude the problematic WNLI task. For each task, we fine-tune the pre-trained model for 3 epochs with batch size 32, and we perform a grid search on the learning rate set [5e-5, 4e-5, 3e-5, 2e-5]. Table 2 shows the median of development set results over five different initializations. Further, we report the online test results of the BERT-Base models pre-trained for 400,000 steps, which are shown in Table 3. Both the development and test results show that with the same training steps, our method can achieve similar performance to the original BERT, while the training time is greatly reduced. The results are in line with those shown in Subsection 5.2.

# 5.4 Combined with ALBERT and Progressively Stacking

As stated before, our method can be well combined with the existing training speedup methods, including ALBERT [Lan et al., 2019] and progressively stacking [Gong et al., 2019]. Table 4 shows the performance in terms of accuracy and speed. All the models adopt the BERT-Base hyperparameter setting. We training each model for totally 400,000 step. For ALBERT, we first train a relaxed ALBERT model for 200,000 steps and use the remaining steps for refined training. In [Gong et al., 2019], progressively stacking trains a BERT-Base model by first training a 3-layer BERT for 50,000 steps. Then the 3-layer model is stacked into a 6-layer BERT, which is trained for 70,000 steps. Finally, the 6-layer BERT is stacked into a 12-layer BERT, and the 12-layer BERT is trained for 280,000 steps. Combining with our method and progressively stacking, we first train a 3-layer relaxed BERT for 50,000 steps. Then we stack it into a 6-layer relaxed BERT and train the 6-layer model for 70,000 steps. Next, we further stick the model into a relaxed 12-layer BERT and train the relaxed 12-layer model for 80,000 steps. Finally, we restore the original BERT-Base model from the trained relaxed 12-layer BERT, and retrain the model for the remaining 200,000 steps. We also train the models using the original ALBERT and progressively stacking methods as the baselines. From Table 4, we can see that for both ALBERT and progressively stacking, when they are used in conjunction with our method, the training speed can be further improved without performance degradation.

#### 5.5 Ablation Study

From Subsection 5.2, we can see that with totally 400,000 training steps, the BERT  $_{fast}$  model with 100,000 steps used for the first phase performs better than that with 200,000 steps used for the first phase (89.2955 F1 score vs 88.8421 F1 score on SQuAD v1.1). However, the former consumes more training time than the latter (22.36 hours vs 19.43 hours). So in limited training time, the allocation of the time for coarse training and refined training is a key factor that determines the performance of the model. In this subsection, we investigate the effect of the allocation proportion. For clarity, we denote the models trained with 50000, 100000, 150000, and 200000 steps in the first phase by  $BERT_{fast} - 5$ ,  $BERT_{fast} - 10$ ,  $BERT_{fast} - 15$ , and  $BERT_{fast} - 20$ , respectively. We first show the pre-training loss curves of these BERT<sub>fast</sub> models in Figure 4 (for clarity, only a part of loss is presented). From the figure, we see that for each  $BERT_{fast}$  model, its loss curve has an inflection point (marked by a small circle), which corresponds to point-in-time that the training process switches from the coarse pre-training phase to the refined retraining phase. Note that after the inflection point the loss does not increase significantly but rapidly decreases, which demonstrates that in the retraining phase, the recovered original BERT model inherits the performance of the relaxed model. In addition, we see that the loss curves of  $BERT_{fast} - 5$  and  $BERT_{fast} - 10$  are close and are lower than those of  $\text{BERT}_{fast} - 15$  and  $\text{BERT}_{fast} - 20$  in most instances. That is because the relaxed BERT model is much more simple than the original BERT, and it can only learn some coarse information from the data. After a period of time, the relaxed model quickly achieves convergence and further training cannot bring performance improvement. So it is not a good choice to spend too much time in the first phase training the relaxed BERT model. We should switch the training mode to the second phase when the loss does not decrease significantly for a period of time.

Further, we show the F1 scores on SQuAD v1.1 of these  $BERT_{fast}$  models in Figure 5. For all the models, we only show the results after the first phase is finished, since the relaxed model is not used for dealing with downstream tasks. The results shown in Figure 5 is in line with those shown in Figure 4. The performance of  $BERT_{fast} - 5$  and  $BERT_{fast} - 10$  is similar and is always better than the performance of  $BERT_{fast} - 20$ .

# 6 Conclusion

In this paper, we proposed an efficient method named CoRe, to speed up the training of BERT. We decomposed the train-

Table 2: Dev set results of GLUE tasks (except WNLI) for the pre-trained models. F1 scores are reported for QQP, MRPC, and Spearman correlations are reported for STS-B. The accuracy scores are reported for the other tasks.

Model	Steps	MNLI	QQP	QNLI	SST-2	CoLA	STS-B	MRPC	RTE	Avg
BERT <sub>ori</sub>	100,000	81.9/81.6	87.1	89.2	90.9	49.9	87.9	89.2	66.4	80.5
$BERT_{fast}$	100,000	81.5/81.2	87.2	88.9	90.7	49.2	87.5	89.5	65.7	80.2
BERT <sub>ori</sub>	200,000	82.8/83.3	87.7	89.8	90.6	51.7	88.6	89.5	65.3	81.0
$BERT_{fast}$	200,000	82.8/83.1	87.6	89.9	90.3	51.3	88.4	89.4	67.5	81.1
BERT <sub>ori</sub>	300,000	83.4/83.8	88.2	90.8	91.2	56.5	88.9	89.8	65.3	82.0
$BERT_{fast}$	300,000	83.2/83.5	87.9	90.2	90.9	56.0	88.7	89.6	66.2	81.8
BERT <sub>ori</sub>	400,000	83.8/84.2	88.5	91.1	91.6	57.1	89.2	90.4	68.1	82.7
$BERT_{fast}$	400,000	83.6/83.9	88.4	90.8	91.4	56.8	89.3	90.1	67.5	82.4

Table 3: Online test results of GLUE tasks.

Model	MNLI	QQP	QNLI	SST-2	CoLA	STS-B	MRPC	RTE	Avg
BERT <sub>ori</sub>	84.2/82.9	71.4	90.2	92.9	53.9	84.6	88.3	65.5	79.3
BERT <sub>fast</sub>	83.9/82.7	71.0	90.0	92.6	52.8	84.2	88.5	64.9	79.0

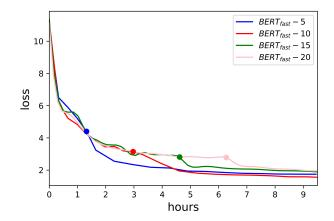


Figure 4: This figure shows the loss curves of  $BERT_{fast}$  models with various training time in the first phase. The x-axis is the wall time of training.

ing process into two phases. In the first phase, we constructed a relaxed substitute for the original BERT model. The relaxed model has much lower model complexity so that it can be quickly trained. When the first phase is finished, we transfer its knowledge to an original standard BERT model, and in the second phase, we further retrain the original BERT on this basis. Due to the good initialization provided by the relaxed model, the training process is greatly accelerated. Experimental results showed that compared with the original method that trains the model from scratch with a random initialization, the proposed CoRe method can achieve competitive performance, but consumes much less training time. In addition, CoRe method can be used in conjunction with the other training speed up techniques to achieve higher training efficiency.

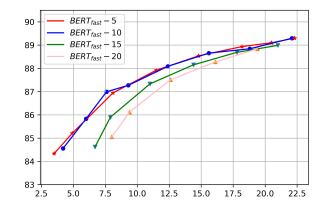


Figure 5: The F1 score curves of BERT<sub>fast</sub> models on SQuAD v1.1 with different training steps used in the first phase. The total steps are 400,000. The x-axis denotes the wall time of training.

# References

- [Ba *et al.*, 2016] Jimmy Lei Ba, Jamie Ryan Kiros, and Geoffrey E Hinton. Layer normalization. *arXiv preprint arXiv:1607.06450*, 2016.
- [Bentivogli *et al.*, 2009] Luisa Bentivogli, Peter Clark, Ido Dagan, and Danilo Giampiccolo. The fifth pascal recognizing textual entailment challenge. In *TAC*, 2009.
- [Cer *et al.*, 2017] Daniel Cer, Mona Diab, Eneko Agirre, Inigo Lopez-Gazpio, and Lucia Specia. Semeval-2017 task 1: Semantic textual similarity-multilingual and cross-lingual focused evaluation. *arXiv preprint arXiv*:1708.00055, 2017.
- [Clark et al., 2020] Kevin Clark, Minh-Thang Luong, Quoc V Le, and Christopher D Manning. Electra: Pre-training text encoders as discriminators rather than generators. arXiv preprint arXiv:2003.10555, 2020.

Model	Total step	Time	MNLI	QNLI	SST-2	STS-B	MRPC	SQuAD	Avg	Speedup
ALBERT	400,000	22.25 h	81.4/82.1	89.2	89.6	87.8	87.4	87.2	86.4	1.0  imes
ALBERT+CoRe	400,000	17.42 h	81.1/82.0	89.4	89.3	87.9	87.3	87.4	86.3	1.3×
Stacking	400,000	20.12 h	83.6/84.1	91.2	91.8	88.4	89.9	89.5	88.4	$1.1 \times$
Stacking+CoRe	400,000	17.01 h	83.4/83.9	91.0	91.5	88.3	89.5	89.7	88.2	$1.3 \times$

- [Devlin et al., 2018] Jacob Devlin, Ming-Wei Chang, Kenton Lee, and Kristina Toutanova. Bert: Pre-training of deep bidirectional transformers for language understanding. arXiv preprint arXiv:1810.04805, 2018.
- [Dolan and Brockett, 2005] William B Dolan and Chris Brockett. Automatically constructing a corpus of sentential paraphrases. In *Proceedings of the Third International Workshop on Paraphrasing (IWP2005)*, 2005.
- [Gong et al., 2019] Linyuan Gong, Di He, Zhuohan Li, Tao Qin, Liwei Wang, and Tieyan Liu. Efficient training of bert by progressively stacking. In *International Conference on Machine Learning*, pages 2337–2346, 2019.
- [Gordon *et al.*, 2020] Mitchell A Gordon, Kevin Duh, and Nicholas Andrews. Compressing bert: Studying the effects of weight pruning on transfer learning. *arXiv preprint arXiv:2002.08307*, 2020.
- [Goyal et al., 2017] Priya Goyal, Piotr Dollár, Ross Girshick, Pieter Noordhuis, Lukasz Wesolowski, Aapo Kyrola, Andrew Tulloch, Yangqing Jia, and Kaiming He. Accurate, large minibatch sgd: Training imagenet in 1 hour. arXiv preprint arXiv:1706.02677, 2017.
- [Han et al., 2015a] Song Han, Huizi Mao, and William J Dally. Deep compression: Compressing deep neural networks with pruning, trained quantization and huffman coding. arXiv preprint arXiv:1510.00149, 2015.
- [Han et al., 2015b] Song Han, Jeff Pool, John Tran, and William Dally. Learning both weights and connections for efficient neural network. In Advances in neural information processing systems, pages 1135–1143, 2015.
- [He *et al.*, 2016] Kaiming He, Xiangyu Zhang, Shaoqing Ren, and Jian Sun. Deep residual learning for image recognition. In *Proceedings of the IEEE conference on computer vision and pattern recognition*, pages 770–778, 2016.
- [Hinton *et al.*, 2015] Geoffrey Hinton, Oriol Vinyals, and Jeff Dean. Distilling the knowledge in a neural network. *arXiv preprint arXiv:1503.02531*, 2015.
- [Iyer *et al.*, 2017] Shankar Iyer, Nikhil Dandekar, and Kornél Csernai. First quora dataset release: Question pairs. *data. quora. com*, 2017.
- [Katharopoulos *et al.*, 2020] Angelos Katharopoulos, Apoorv Vyas, Nikolaos Pappas, and François Fleuret. Transformers are rnns: Fast autoregressive transformers with linear attention. *arXiv preprint arXiv:2006.16236*, 2020.
- [Lan et al., 2019] Zhenzhong Lan, Mingda Chen, Sebastian Goodman, Kevin Gimpel, Piyush Sharma, and Radu Sori-

cut. Albert: A lite bert for self-supervised learning of language representations. *arXiv preprint arXiv:1909.11942*, 2019.

- [Levesque et al., 2012] Hector Levesque, Ernest Davis, and Leora Morgenstern. The winograd schema challenge. In Thirteenth International Conference on the Principles of Knowledge Representation and Reasoning. Citeseer, 2012.
- [Li et al., 2020] Zhuohan Li, Eric Wallace, Sheng Shen, Kevin Lin, Kurt Keutzer, Dan Klein, and Joseph E Gonzalez. Train large, then compress: Rethinking model size for efficient training and inference of transformers. arXiv preprint arXiv:2002.11794, 2020.
- [Lin et al., 2019] Hsiao-Yun Lin, Tien-Hong Lo, and Berlin Chen. Enhanced bert-based ranking models for spoken document retrieval. In 2019 IEEE Automatic Speech Recognition and Understanding Workshop (ASRU), pages 601–606. IEEE, 2019.
- [Liu et al., 2011] Wei Liu, Jun Wang, Sanjiv Kumar, and Shih-Fu Chang. Hashing with graphs. In *ICML*, 2011.
- [Liu *et al.*, 2019a] Weijie Liu, Peng Zhou, Zhe Zhao, Zhiruo Wang, Qi Ju, Haotang Deng, and Ping Wang. K-bert: Enabling language representation with knowledge graph. *arXiv preprint arXiv:1909.07606*, 2019.
- [Liu et al., 2019b] Yinhan Liu, Myle Ott, Naman Goyal, Jingfei Du, Mandar Joshi, Danqi Chen, Omer Levy, Mike Lewis, Luke Zettlemoyer, and Veselin Stoyanov. Roberta: A robustly optimized bert pretraining approach. arXiv preprint arXiv:1907.11692, 2019.
- [McCarley, 2019] J Scott McCarley. Pruning a bertbased question answering model. *arXiv preprint arXiv:1910.06360*, 2019.
- [Radford *et al.*, 2018] Alec Radford, Karthik Narasimhan, Tim Salimans, and Ilya Sutskever. Improving language understanding by generative pre-training, 2018.
- [Rajpurkar et al., 2016a] Pranav Rajpurkar, Jian Zhang, Konstantin Lopyrev, and Percy Liang. Squad: 100,000+ questions for machine comprehension of text. arXiv preprint arXiv:1606.05250, 2016.
- [Rajpurkar et al., 2016b] Pranav Rajpurkar, Jian Zhang, Konstantin Lopyrev, and Percy Liang. Squad: 100,000+ questions for machine comprehension of text. arXiv preprint arXiv:1606.05250, 2016.
- [Shen *et al.*, 2020] Sheng Shen, Zhen Dong, Jiayu Ye, Linjian Ma, Zhewei Yao, Amir Gholami, Michael W Mahoney, and Kurt Keutzer. Q-bert: Hessian based ultra low precision quantization of bert. In *AAAI*, pages 8815–8821, 2020.

- [Socher *et al.*, 2013] Richard Socher, Alex Perelygin, Jean Wu, Jason Chuang, Christopher D Manning, Andrew Y Ng, and Christopher Potts. Recursive deep models for semantic compositionality over a sentiment treebank. In *Proceedings of the 2013 conference on empirical methods in natural language processing*, pages 1631–1642, 2013.
- [Su et al., 2019] Weijie Su, Xizhou Zhu, Yue Cao, Bin Li, Lewei Lu, Furu Wei, and Jifeng Dai. Vl-bert: Pre-training of generic visual-linguistic representations. arXiv preprint arXiv:1908.08530, 2019.
- [Sun *et al.*, 2019] Fei Sun, Jun Liu, Jian Wu, Changhua Pei, Xiao Lin, Wenwu Ou, and Peng Jiang. Bert4rec: Sequential recommendation with bidirectional encoder representations from transformer. *arXiv preprint arXiv:1904.06690*, 2019.
- [Wang *et al.*, 2018a] Alex Wang, Amanpreet Singh, Julian Michael, Felix Hill, Omer Levy, and Samuel R Bowman. Glue: A multi-task benchmark and analysis platform for natural language understanding. *arXiv preprint arXiv:1804.07461*, 2018.
- [Wang *et al.*, 2018b] Shengnan Wang, Chunguang Li, and Hui-Liang Shen. Distributed graph hashing. *IEEE transactions on cybernetics*, 49(5):1896–1908, 2018.
- [Wang et al., 2019a] Wei Wang, Bin Bi, Ming Yan, Chen Wu, Zuyi Bao, Liwei Peng, and Luo Si. Structbert: Incorporating language structures into pre-training for deep language understanding. arXiv preprint arXiv:1908.04577, 2019.
- [Wang et al., 2019b] Zheng Wang, Jianwu Li, Ge Song, and Tieling Li. Less memory, faster speed: Refining selfattention module for image reconstruction. arXiv preprint arXiv:1905.08008, 2019.
- [Warstadt *et al.*, 2019] Alex Warstadt, Amanpreet Singh, and Samuel R Bowman. Neural network acceptability judgments. *Transactions of the Association for Computational Linguistics*, 7:625–641, 2019.
- [Weiss et al., 2009] Yair Weiss, Antonio Torralba, and Rob Fergus. Spectral hashing. In Advances in neural information processing systems, pages 1753–1760, 2009.
- [Williams *et al.*, 2017] Adina Williams, Nikita Nangia, and Samuel R Bowman. A broad-coverage challenge corpus for sentence understanding through inference. *arXiv preprint arXiv:1704.05426*, 2017.
- [Xu et al., 2020] Zhenhui Xu, Linyuan Gong, Guolin Ke, Di He, Shuxin Zheng, Liwei Wang, Jiang Bian, and Tie-Yan Liu. Mc-bert: Efficient language pre-training via a meta controller. arXiv preprint arXiv:2006.05744, 2020.
- [Yang et al., 2019] Zhilin Yang, Zihang Dai, Yiming Yang, Jaime Carbonell, Russ R Salakhutdinov, and Quoc V Le. Xlnet: Generalized autoregressive pretraining for language understanding. In Advances in neural information processing systems, pages 5754–5764, 2019.
- [Yim *et al.*, 2017] Junho Yim, Donggyu Joo, Jihoon Bae, and Junmo Kim. A gift from knowledge distillation: Fast optimization, network minimization and transfer learning.

In Proceedings of the IEEE Conference on Computer Vision and Pattern Recognition, pages 4133–4141, 2017.

- [You et al., 2019] Yang You, Jing Li, Sashank Reddi, Jonathan Hseu, Sanjiv Kumar, Srinadh Bhojanapalli, Xiaodan Song, James Demmel, and Cho-Jui Hsieh. Large batch optimization for deep learning: Training bert in 76 minutes. arXiv preprint arXiv:1904.00962, 1(5), 2019.
- [Zhuoran *et al.*, 2019] Shen Zhuoran, Zhang Mingyuan, Zhao Haiyu, Yi Shuai, and Li Hongsheng. Efficient attention: Attention with linear complexities. 2019.