UNDERSTANDING DOPING OF QUANTUM MATERIALS

Alex Zunger* and Oleksandr I. Malyi

Energy Institute, University of Colorado, Boulder, Colorado 80309

Abstract

Doping mobile carriers into ordinary semiconductors such as Si, GaAs, and ZnO was the enabling step in the electronic and optoelectronic revolutions. The recent emergence of a class of "Quantum Materials", where uniquely quantum interactions between the components produce specific behaviors such as topological insulation, unusual magnetism, superconductivity, spin-orbit-induced and magnetically-induced spin splitting, polaron formation, and transparency of electrical conductors, pointed attention to a range of doping-related phenomena associated with chemical classes that differ from the traditional semiconductors. These include wide-gap oxides, compounds containing open-shell d electrons, and compounds made of heavy elements yet having significant band gaps. The atomistic electronic structure theory of doping that has been developed over the past two decades in the sub-field of semiconductor physics has recently been extended and applied to quantum materials. The present review focuses on explaining the main concepts needed for a basic understanding of the doping phenomenology and indeed peculiarities in quantum materials from the perspective of condensed matter theory, with the hope of forging bridges to the chemists that have enabled the synthesis of some of the most interesting compounds in this field.

TABLE OF CONTENTS

1.	Introduction	3	
2.	Doping phenomenology and doping peculiarities	5	
3.	Determining if an undoped compound is a metal or insulator: The needed theoretical framework	8	
	3.1 What is the minimal theoretical level needed to explain gapping, hence dopability of d-electron insulators		
	3.2 Naïve DFT often predicts false metallic states in numerous quantum materials		
	3.3 Symmetry-broken DFT distinguishes false metals from dopable insulators and explains other previously attributed exclusively to correlation		
4.	Doping concepts underlying the modern theory of doping	15	
	4.1 Formation energy of dopant	16	
	4.2 Charged dopant and charge transition level	17	
	4.3 The diagram of allowed domains of chemical potential	18	
	4.4 Equilibrium Fermi level	19	
	4.5. The equilibrium concentration of dopants and defects	20	
5.	Theoretical doping concepts explain doping phenomenology and doping peculiarities	21	
	5.1 The self-regulating response: Doping creates antibodies to doping	21	
	5.2 Asymmetry between tendencies for electron vs. hole doping reflects different efficiencies of the regulating response		
	5.3 Doping to the target Fermi level	25	
	5.4 "Doping rules" and "designer dopants"	26	
	5.5 Doping by non-stoichiometry	27	
	5.6 Symmetry lowering by spontaneous defect formation can destroy exotic topological features	27	
	5.7 The coexistence of transparency and conductivity as a special form of doping with impunity	27	
	5.8 Electronic impurities: Polarons and split-off in-gap intermediate bands	28	
	5.9 When isolated localized insulating polarons coalesce into a percolating network	31	
	5.10 Electronic defects: Antidoping of polaron-like states	33	
	5.11 The presence of polarity in films can change the thermodynamics of defects and doping	34	
	5.12 Interstitial hydrogen doping leads to a universal doping pinning level	35	
6.	Summary and conclusions	36	
A	uthor information	38	
	Corresponding author	38	
	Authors	38	
	Notes	38	

Biographies	38
Acknowledgment	39
References	39

1. Introduction

Doping and doping bottlenecks: Doping is the creation of ionizable entities within the solid, leading to mobile free carriers and the ensuing shift of the Fermi level E_F. Failure to position the Fermi level in a solid via doping at a target energy often disables carrier transport, superconductivity, topological insulation, and other effects predicated at the occupation of target energy levels. This article will explain how the "modern quantum theory of doping" developed in semiconductor physics demystified many peculiarities and misconceptions regarding doping bottlenecks. This will provide a better understanding of the main "design principles" needed for successful doping and point to strategies of carrier insertion in difficult to dope compounds, turning, for example, "Mott insulators" into "Mott semiconductors".

Doping can be attempted by *impurities*¹⁻³, or via the formation of carrier-producing *structural defects* (e.g., vacancies or anti-site defects)^{4,5}, or by direct carrier injection (gating)⁶, or via the creation of a transient carrier concentration by photoexcitation ("photodoping")⁷. Alloying or plain chemical substitution that does not produce free carriers will not be considered here as doping. Impurities can either become an integral part of the skeletal host crystal structure (as in substitutional impurities in semiconductors²), or they can become more weakly interacting entities, not forming direct bonds with the host crystal as in interstitial alkali atom doping in organic compounds⁸⁻¹⁰, or as in interstitial doping (e.g., hydrogen) in inorganic solids¹¹⁻¹⁶, or as in "modulation doping"¹⁷, where the doped ions are confined to a neighboring layer.

Not all such chemical insertions result in doping because of a variety of "doping bottlenecks", e.g., (i) the impurity might have limited solid solubility, thus precipitate as a secondary phase without forming electrically active states¹⁸; what's worse, the selected dopant might be reactive, forming unwanted compounds with the host elements¹⁹; (ii) even if the impurity atom does enter the solid network, it might form an amphoteric center, creating both donor and acceptor levels as Cu in Bi₂Se₃²⁰ or Au in Ge²¹ that compensate each other; (iii) even if the substituted impurity does form either a donor or an acceptor, its ionization energy level might be energetically too deep in the gap (with carriers strongly bound to the impurity as in Mott insulators²²) preventing ionization at relevant temperatures; (iv) even if the impurity forms levels that are energetically not deep, their wave functions might be localized (e.g., forming localized polaronic states²³ that trap carriers), thus not contributing *free* carriers. Finally, (v) even if substitution does form initially mobile free carriers, the sheer existence of free carriers in a solid can induce a structural change in the solid (the "self-regulation response" 24-26) that compensates the deliberately introduced free carriers, leaving the system carrier-free. Whereas obstacles (i)-(iv) can often be overcome by selecting different impurities or optimizing the growth method, the last mechanism (v) is often the final frontier, setting up insurmountable doping bottlenecks, because in this case, the very existence of free carriers above a certain threshold causes their demise. Thus, the wish often expressed in the literature to dope a material to a qiven Fermi level (by counting how many added carriers would be needed to place E_F at a given energy) is often just wishful thinking, as one of the doping bottlenecks—often (v)—can set in, bringing doping to a halt. Indeed, the ability to create free carriers and an ensuing shift of the Fermi-level via doping is the defining aspect of a gaped solid being a semiconductor²⁷; an insulator is then functionally a gapped solid that failed doping. Successful doping—such as the case in the classic semiconductors Si or GaAs is generally a rare event, in particular, for ambipolar doping of both for electrons (n-type) and holes (p-type).

Relevance of understanding doping and doping bottlenecks: Technologies that are based on carrier transport in gapped materials (e.g., transistors, light-emitting diodes, photovoltaic cells, and sensors) are rendered useless if the active material in them cannot be doped because of any of the mechanisms (i)-(v) above. Not just technology

may be affected by failure to dope. There are cases where theoretically predicted interesting effects such as Rashba spin splitting²⁸, Dirac points in topological systems²⁹⁻³², band inversions in topological insulators³⁰⁻³³, or quantum spin liquids that can model high-temperature superconductivity physics³⁴ could be explored only if the Fermi level coincides with a certain region in the band structure. Yet, to reach such points, one would often need to dope the material to reach that target Fermi level. This target may sometimes require significant shifts in E_F that may not be granted by the host compound. Indeed, the material base amenable to transport technologies has been historically severely limited by the inability to induce free carriers in large classes of materials. Not surprisingly, a central question hovering over this field is *Are doping bottlenecks an intrinsic propensity of compounds encoded in their structure and electronic makeup or a temporary setback that can be overcome by clever growth tricks?* This is a consequential issue because the answer determines the essential strategy of the successful design of functional materials and the technologies based on them.

New classes of Quantum Materials now call for a deeper understanding of doping: Historically, the study of doping was limited to traditional semiconductors such as Si, Ge, GaAs, or CuInSe₂ because of their early rise in electronics and optoelectronic devices associated, in part, with the ease of doping them. Our general understanding of doping bottlenecks (i)-(v) above is primarily based on studying various would-be semiconductors. But rising interest in chemically different groups of compounds may now bring up different doping issues. Indeed, until recently, the condensed matter community used to refer to interesting materials as "highly correlated materials", i.e., those that presumably cannot be understood via the traditional mean-field band structure theory. This position is changing because of two realizations: (a) our condensed matter community found out that there is exciting quantum physics even in highly uncorrelated materials, all based on s-p electron bonding, such as topological insulators and semimetals illustrated by HgTe^{35,36}, Bi₂Se₃³⁷, or spin-orbit controlled Dresselhaus and Rashba materials illustrated by GeTe^{38,39} and BiTel⁴⁰; (b) many of the interesting effects associated previously with explicit correlation effects in d- or f-electron chalcogenides and pnictides have now been addressed also by mean-field theory (provided that electronic and structural symmetry is allowed to break—see Sec. 2). 27,41-53 As the exclusive allure of "correlated materials" is diminishing, it has become more pragmatic to refer to interesting materials as "quantum materials" whether they are correlated or not. This changed material focus is no longer restricted to compounds containing "correlation agents" such as open-shell d- or f- electron elements but now has a different sort of structural and spin-orbit complexity that adds interesting doping challenges. The recent emergence of "quantum materials" including Mott insulators, new superconductors, spinorbit dominated Rashba and Dresselhaus compounds, unusual magnets, qubit-enabling structures (e.g., hosting Majorana Fermions or point defect complexes in diamond), transparent conductors, topological insulators, Dirac and Weyl semimetals/metals, spin-liquids, and many more have quickly raised both practical and scientific questions regarding the possibilities of doping them.

Current definition of Quantum Materials: Definitions of quantum materials can be broad "...encompassing all materials whose properties are largely determined by quantum mechanical principles and phenomena. A key distinction of quantum materials from other materials lies in the manifestation of quantum mechanical effects at macroscopic length scales". On the other hand, the Report of the Basic Energy Sciences Roundtable on Opportunities for Basic Research for Next-Generation Quantum Systems, 2017⁵⁵ is a bit more specific, regarding quantum materials as "Assemblies of materials or arrangements of trapped ions or electrons in which the uniquely quantum interactions between the components are tuned to produce a specific behavior". The report cited above states that implementing quantum information science "remains a significant challenge for the scientific community", ...listing as some of the critical challenges "how to allow quantum systems to interact and ultimately transfer information to their classical environments without interfering with their quantum coherence. This challenge requires a new understanding of what types of defects are allowed in these systems, and how these defects evolve during the synthesis and fabrication of Quantum systems, including the controlled introduction and manipulation of complex defect systems".

Classes of Quantum Materials that encounter doping challenges vary. A few illustrative cases include:

- (i) Pristine insulators that would become *superconductors* if successfully doped, including CsTlF₃⁵⁶, La₂CuO₄⁵⁷, Nd₂CuO₄⁵⁸, or odd-parity topological superconductors such as $Sr_2RuO_4^{59}$.
- (ii) Topological insulators such as in $Bi_2Se_3^{37}$ could be affected by spontaneous anion vacancy formation, a donor defect that renders them metallic. Also, would-be topological insulators such as $BaBiO_3^{33}$ require for its functionality a significant doping that will position the Fermi level higher in the conduction band.
- (iii) *Doping of organic compounds* is generally achieved by the insertion of interstitial donors such as alkali atoms⁸⁻¹⁰; but can the currently limited doping menu of organic solids be expanded by including substitutional impurities?
- (iv) Insulating building blocks such as $LaAlO_3$ and $SrTiO_3$ can lead to *conducting* $LaAlO_3/SrTiO_3^{60}$ interfaces; a leading mechanism⁶¹ for this spontaneous effect is doping by surface point defects enabled by the polarity of $LaAlO_3$.
- (v) Doping of transparent conducting oxides^{62,63} (such as $CuAlO_2^{64}$, $Cr_2MnO_4^{65}$, or $In_2O_3^{66}$): this functionality is achieved by starting from transparent, wide-gap insulators and instilling in them conductivity by extensive doping. Yet, most insulators cannot tolerate extensive doping without developing structural reorganization that causes carrier compensation. This might explain perhaps why the coexistence of transparency and conductivity is so rare.
- (vi) Hybrid organic-inorganic perovskites AMX₃ (with A=organic molecule; M= Pb, Sn, and X=halogen) that have amazed the photovoltaic community by reaching an unexpected ~25% thin-film cell efficiency in just five short years of research.^{67,68} Yet, doping of halide perovskites is notoriously difficult⁶⁹, so in the corresponding solar cell, one tries to avoid this step by creating instead interfaces with hole and electron transport media.
- (vii) Doping of *quantum spin liquids* (*QSLs*). The QSLs, such as kagomé Zn-Cu hydroxyl-halides, have been expected to offer insights into high-temperature superconductivity if doping would be possible. Yet, successful doping of QSLs seems elusive,³⁴ defeating thus far the dream of creating another paradigm for high-temperature superconductivity.
- (viii) The "Half-Heusler" ABC compounds A^{III}B^XC^V (e.g., ScPtSb), A^{IV}B^XC^{IV} (e.g., ZrNiSn), A^{IV}B^{IX}C^V (e.g., TiCoSb), and A^VB^{IX}C^{IV} (e.g., TalrGe) are emerging quantum materials^{70,71} harboring topological, thermoelectric, and transparent conducting functionalities. Yet, their doping behavior is not understood, apparently, because built-in intrinsic non-stoichiometry obscures the effect of intentional doping.⁷²⁻⁷⁴

We do not aim to review all that has been done on doping quantum materials but focus on what we feel are the intriguing, if not peculiar aspects of the phenomenology. Indeed, this article reviews what are the top dozen unusual doping effects noted in the literature (Sec. 2), connecting them to concepts in the modern theory of doping (Sec. 4), and then discusses how these effects are explained by the underlying concepts developed in the modern quantum theory of doping (Sec. 5). In passing, Sec. 3 gives the essential background on the different historical views on what level of theory was needed to discern metals from dope-able insulators. This approach could forge a bridge between condensed matter theory of real materials vs. condensed matter theory of model Hamiltonians and the solid-state chemistry of doping.

2. DOPING PHENOMENOLOGY AND DOPING PECULIARITIES

Whereas the previous section focused on the new quantum *materials* that require doping for achieving their specific functionalities, the present section deals with the new *phenomena* observed in doped quantum materials that any successful theory of doping might aim to explain.

The self-regulating characteristic of doping: One of the confusing aspects of doping quantum materials is that the host crystal is not always "electronically rigid" with respect to doping, but instead can rearrange structurally in a Le Chattelier-like manner in response to the introduction of carriers. Here, we distinguish the intentional doping by impurities from the process occurring in the background as the feedback response of the solid to such doping. Indeed, structural defects such as cation vacancies (often hole producing acceptors) or anion vacancies (often electron producing donors) can form spontaneously as a result of deliberate n-type or p-type impurity doping, respectively. ²⁴⁻²⁶ This doping-induced formation of selective structural defects acts as a limiting factor, inhibiting further deliberate doping. Compounds susceptible to the formation of anion (cation) vacancies will thus experience intrinsic limitations to deliberate n-type (p-type) doping. Whereas textbooks ⁷⁵⁻⁷⁸ often assume that materials can be doped to achieve practically any desired target position of the Fermi level within the band gap, it is now becoming apparent that the Fermi level in compounds has a mind of its own. For example, inserting into some compound impurities believed to be soluble and readily ionizable electron donors do not always end up shifting the Fermi level, causing instead "Fermi level pinning". In fact, the energy window available for shifting the Fermi level in some materials might be frustratingly narrow. The understanding of Fermi level pinning and the difficulties to dope to a target Fermi level. This will be explained in Sec. 5.1.

Compounds could exhibit intrinsic asymmetry between doping electrons vs. doping holes: In the old days, it was believed that wide-gap insulators cannot be doped.³ It now appears that many wide-gap insulators can indeed be doped, but only one way—either by electrons (n-type) or by holes (p-type). NiO, MgO, and ZnO provide good examples, demonstrating a fundamental asymmetry^{79,80} in introducing free carriers into a solid. Specifically, ZnO can be readily doped by electrons but not by holes, whereas NiO is readily dopable by holes but not by electrons, and MgO can hardly be doped by either. In semiconductors, most II-VI *Telluride* compounds and most III-V *Antimonides* compounds are predominantly naturally p-type, and most III-V Arsenides compounds are predominantly n-type (see, for example, data compiled in Ref.²⁴). This asymmetry is not affected by using different doping methods and thus seems to be an *intrinsic* tendency. The understanding of this asymmetry is provided in Sec. 5.2.

Failing to dope to a target Fermi level can impede doping-induced topological insulation: Band structure calculations of compounds that have band inversion at an energy E^{inv} characterizing topological behavior are now rather common. Of these predictions show that band inversion occurs high in the conduction band or deep inside the valence band, thus requiring significant doping to reach E^{inv} and realizing such exciting topological functionality. For example, it was proposed that certain compounds, e.g., BaBiO₃ could become topological insulators by doping a new class of doping-induced topological insulators. Missing is a structural theory of doping that predicts how far the Fermi level can be shifted without creating "collateral damage", transforming the material to another structure that might not necessarily be topological. This subject will be discussed in Sec. 5.3.

Doping rules and designer dopants: The field of practical doping is full of anecdotal observations^{24,26,84-92} regarding which compounds can be doped readily p-type (e.g., ZnTe, CdTe, InSb, and GaSb) and which can be doped readily n-type (e.g., InP, InAs, ZnO, and CdSe) as well as advice given as to how to dope insulating perovskites and spinels p-type or n-type. One also often encounters "non-intuitive dopants": whereas textbook's view of *acceptor* dopants creating holes refers to an impurity having lower valence than the host atom being replaced (such as B in Si), whereas donor dopants creating electrons must have higher valence than the host atom being replaced (such a P in Si), surprisingly, some nominally isovalent impurities such as Rh replacing Ir in Sr₂IrO₄ act as acceptors⁹³. We will explore in Sec. 5.4 what are the pertinent physical "design principles" that can be distilled from theory to explain this phenomenology.

Doping by natural off-stoichiometry: Daltonian view⁹⁴ of fixed, integer stoichiometry in compounds at low temperatures has been a cornerstone of inorganic chemistry. Yet, systematic deviations from the fixed Daltonian integer ratios show up even at low temperatures. For example, ABC half-Heusler compounds with a 3d element in the B-site tend to systematically be B-rich⁷³, whereas compounds with B = 5d elements (e.g., ZrPtSn), according

to limited experimental data⁹⁵, tend to exhibit an imbalance in the stoichiometric ratio between the C and A elements. Such deviations from the fixed Daltonian integer ratios seem to correlate with doping: the compounds containing 3d elements in the B position (ZrNiSn and ZrCoSb) turn out to be naturally n-type⁷³, whereas the compounds containing 5d elements in the B position (ZrPtSn and ZrIrSb) are often p-type.⁹⁵ The understanding of the relationship between intrinsic trends in non-Daltonian stoichiometry and doping trends is in its infancy and will be discussed in Sec. 5.5.

Spontaneous defect formation can remove exotic topological features: Some quantum materials can exhibit the spontaneous formation of point defects that destroy their unique topological properties. For instance, Ba₄Bi₃ was expected to have special quasiparticle symmetry associated with its presumed metallic band structure having the Fermi level within the principle valence band (i.e., being a hole-rich metal).²⁹ This electronic configuration was later shown to be unstable towards the spontaneous formation of Bi vacancies⁸² that self-doped the system by electrons, thus compensating the holes while also breaking the symmetry that promised the exotic topological properties. This will be explained in Sec. 5.6.

The coexistence of transparency and conductivity in some oxides as a special form of ultra-doping: Most transparent substances are insulators, whereas most metallic conductors are opaque. Transparent conductors seem to violate this contraindication where in rare cases, optical transparency coexists with metallic conductivity, e.g., p-type $CuAlO_2^{64}$ and $Cr_2MnO_4^{65}$ or n-type $In_2O_3^{66}$. The understanding of the factors controlling the coexistence of conductivity and transparency as an extreme form of doping will be discussed in Sec. 5.7.

Atomic defects vs. electronic defects: The traditional view of doping is atomistic, such as the doping by atomic impurities substituting a host atomic site. The deciding quantity is the atomic perturbation $\Delta V_{imp} = V(I) - V(H)$ between the potential of the substitutional impurity atom (I) and the host site (H). When ΔV_{imp} exceeds a threshold value, an impurity level would split from the continuum valence or conduction bands into the band gap region. This atomistic picture of Koster and Slater⁹⁶ and its extension to 3D semiconductors by Hjalmarson et al.⁹⁷ directed the field of impurity doping to consider atomistic constructs such as I vs. H atomic electronegativity or size mismatch, etc. However, doping can also occur as a result of an electronic perturbation forming levels inside the band gap without intervention of a substitutional impurity that is integrated into the lattice structure. This can be achieved by photodoping (removal of a carrier by its photoionization), modulation doping (spatially separating the ionized dopant from the free carrier), gating, or creating a weakly coupled interstitial impurity (Li, H) that gets ionized without being integrated into the lattice structure as substitutional impurities do. Such "electronic impurity" can involve a $Ti^{4+}(d^0)$ ion in a solid that captures an electron and reconstructs it to $Ti^{3+}(d^1)$. The perturbation potential driving the formation of such an electronic defect in this example is then $\Delta V_{elec} = V(Ti^{3+})$ - $V(Ti^{4+})$, replacing the Koster-Slater atomic perturbation $\Delta V_{imp} = V(I) - V(H)$. The two leading categories of electronic impurities include (i) electron or hole polarons (e.g., electron polaron in e-doped TiO₂98-100 or hole polaron in hdoped SrTiO₃ ^{6,201}) whereby a localized state is formed in the gap such as Ti³⁺ state with wavefunction localized on single reduced cation Ti site, and (ii) formation of split-off in gap electron or hole intermediate bands such as in YTiO₃, LaTiO₃, and YNiO₃. The two forms (i) and (ii) of electronic perturbations leading to trapped carriers describable by density functional theory (DFT) will be described in Sec. 5.8.

Doping by polarons and the percolation problem: The story of high-T_c superconductors is largely the story of doping-induced superconductivity. Large classes of superconductors start as insulators and acquire their functionality only once the Fermi level is displaced from the insulating band gap region into the valence or conduction bands.¹⁰¹ An interesting electronic doping scenario is the capture of a carrier that leads to the formation of *localized polarons or charge density waves* that normally does not result in high conductivity. However, when the concentration of such polarons increases to the point that they percolate, creating a wall-to-wall continuum, such polarons lead to real doping and the ensuing conductivity. Also, creation of vacancies in simple oxides such as CaO or HfO₂ was once proposed to be a source of itinerant ferromagnetism (without the presence of magnetic ion¹⁰²⁻¹⁰⁸). However, the concentration of vacancies needed to create a percolating wall-to-wall network of moments calculated in Ref.^{109,110} is unrealistically large, suggesting that ferromagnetism in such

nonmagnetic oxides may be hard to realize without many orders of magnitude deviation from equilibrium defect concentration. This idea of doping by the percolation of polarons or local moments will be explained in Sec. 5.9.

Antidoping behavior: When the Fermi level shifts in the wrong way: In systems that already have a polaron or a split-off intermediate band, one might wonder how would such electronically induced states behave if deliberately doped. Textbooks teach that n-type (p-type) doping shifts the Fermi level towards the conduction (valence) band. However, it has been recently noted experimentally 111-115 and theoretically 116-118 that electron doping of $\text{Li}_x\text{FeSiO}_4^{116}$, $\text{SrCoO}_{3-\delta}^{113}$, $\text{Li}_x\text{IrO}_3^{116}$, YNiO_3^{118} , and $\text{SmNiO}_3^{111,112,114-117}$ shifts the doped band into the principal valence band, leading to the increases in the band gap and thus reduction of the conductivity. This peculiar phenomenon has been named "antidoping" and will be discussed in Sec. 5.10.

Doping can be altered fundamentally by the polarity of the medium: The undoped interface between nonpolar SrTiO₃ and polar LaAlO₃ is known to show two-dimensional electron gas (2DEG) above a critical LaAlO₃ thickness⁶⁰, even though the two corresponding bulk compounds are wide-gap insulators. This was attributed to the "polarity catastrophe" scenario¹¹⁹, whereby an ideal, defect-free crystal would lead to ionization of the electrons from the valence band of LaAlO₃, transferring them to the SrTiO₃ interface. However, this requires the overlap of the valence band maximum (VBM) of LaAlO₃ with conduction band minimum (CBM) of SrTiO₃, contrary to the experimentally observed negligible band-bending¹²⁰⁻¹²³ in the LaAlO₃ film, indicating that the LaAlO₃ VBM is located energetically far below the Fermi level. There is increasing evidence that the surprising interfacial conductivity is caused by polarity that reduces the formation energy of carrier-producing surface defects⁶¹, being then swept to the interface. This will be described in Sec. 5.11.

Interstitial hydrogen as a common dopant for organic and inorganic compounds and the emergence of universal doping: A common practice in otherwise rather different traditions in doping organic vs. inorganic insulators is the use of interstitial monovalent cation dopants. Organic doping is often done by alkali metals⁸⁻¹⁰, whereas the inorganic analog is interstitial hydrogen. Calculations by Van de Walle et al. Indicated that, in most cases, interstitial hydrogen exists in three charge states H⁺, H⁰, and H⁻ forming a single, two-electron transition level $\varepsilon(+/-)$. The interesting observation is that hydrogen insertion renders some oxides metallic, yet others stay insulating upon hydrogen doping. These observations led to the interesting conclusion that the $\varepsilon(+/-)$ transition level of hydrogen forms a global demarcation energy that predicts conducting vs. insulating behaviors. This will be expanded upon in Sec. 5.12.

3. DETERMINING IF AN UNDOPED COMPOUND IS A METAL OR INSULATOR: THE NEEDED THEORETICAL FRAMEWORK

3.1 What is the minimal theoretical level needed to explain gapping, hence dopability of d-electron insulators: Doping of a compound starts by recognizing if, in its undoped form, it is a metal or insulator. The experimental distinction is straightforward, based on measuring temperature-dependent conductivity. As far as theory is concerned, however, numerous insulators were misconstrued using simplified forms of DFT band structure to be metallic⁵³ and thus were not considered as viable candidates for the theory of doping. For example, assuming for Rocksalt CoO or NiO, a minimal unit cell (with a single formula unit per cell) forces the equivalence of all-metal sites in the lattice, justifying a nonmagnetic configuration that predicts a metallic state for an odd number of electrons/formula unit. The absence of long-range order in such nonmagnetic unit cells leads to a metallic band structure. This can be avoided if different spins are allowed to "see" different potentials, leading to gap formation in the spin-polarized description of Slater antiferromagnets (AFM) even in mean-field DFT band theory. However, whereas long-range order of spins in antiferromagnets solved the Mott dilemma, the paramagnetic (PM) phase lacking such order was viewed to still be described incorrectly by band theory as metals. Indeed, if the paramagnetic phase is described as a nonmagnetic configuration, the mean-field theory will produce a metallic structure again, in conflict with many experiments. A recent review⁵³ summarizes many cases in oxide physics where a simple version of DFT incorrectly produced false metals.

The question that arose was what causes the failure of band theory in predicting incorrectly metallic states in a large number of known insulators. One way to introduce gaps in band structure metals is via the Mott-Hubbard mechanism. It uses the picture that the occupation of lattice sites by electrons or the avoidance of such occupation is a result of electron-electron repulsion (codified by the Hubbard U interelectronic term). In this view, the formation of band gaps in such quantum materials, as needed for eventual doping, would require specialized correlated methodologies that go beyond what simple DFT band theory would accommodate. 125,126. Consequently, d-electron compounds such as NiO, MnO, or ABO₃ perovskites, where B is a d-electron atom, became known almost synonymously as "correlated materials". The failures of naïve (N) DFT to predict the experimentally observed insulating states of numerous 3d oxides were interpreted in the correlated literature as evidence for the crucial role of electron correlation. For example, in the case of rare-earth nickelates RNiO₃, it was stated¹²⁷ that "Standard DFT and DFT+U methods fail to describe the phase diagram, with DFT predicting that all compounds remain metallic and undisproportionated.... These results establish that strong electronic correlations are crucial to structural phase stability and methods beyond DFT and DFT+U are required to properly describe them". DMFT study¹²⁸ of La₂CuO₄ motivated the need for correlation by stating "While density functional band theory is the workhorse of materials science, it does not capture the physics of the Mott/charge-transfer insulator transition". DFT-DMFT study¹²⁹ on NiO explained "Conventional band theories which stress the delocalized nature of electrons cannot explain the large gap and predict NiO to be metallic. For this reason, NiO has long been viewed as a prototype "Mott insulator". Ref. 130 noted about the inability of LDA, GGA, and LDA+U to describe atomic distortions in 3d oxides "However, these methods usually fail to describe the correct electronic and structural properties of electronically correlated paramagnetic materials", "Therefore, LDA+U cannot describe the properties of LaMnO₃ at $T > T_N$ and, in particular, at room temperature, where LaMnO₃ is a correlated paramagnetic insulator with a robust JT distortion", "LDA + U cannot explain the properties at $T>T_N$ and, in particular, at room temperature, where KCuF₃ is a correlated paramagnetic insulator", and "The nonmagnetic GGA calculations not only give a metallic solution but its total-energy profile is seen to be almost constant... This would imply that KCuF₃ has no JT distortion..., which is in clear contradiction to experiment". Indeed, it seems that the correlated literature defines correlation as "everything that DFT does not get right" and that many effects (gaping paramagnets, orbital order, mass enhancement, atomic distortions, and disproportionation) were advertised as being "correlation induced".

One might wonder, indeed, if it matters how one refers to the effects that open a gap in false metals: dynamic correlation or mean-field DFT. We believe that it does matter because what is at stake is what is the physical picture/mechanism underlying such effects: the intrinsic mutual avoidance of electrons described by quantities such as pair correlation functions G(r,r') and on-site Coulomb repulsion U, or the symmetry breaking mean-field DFT theory? This distinction also determines what is the proper physical guide to be used in designing d-electron materials with target properties. This section discusses calculations that have misconstrued insulators for (false) metals, whereas proper (not highly simplified) DFT predicts instead insulating behavior. Thus, leapfrogging from simple band theory to correlated theories is not forced upon us by the failure of N-DFT.

3.2 Naïve DFT often predicts false metallic states in numerous quantum materials: The "False Metal Syndrome" abounds even in recent applications of DFT, based on the least number of possible magnetic, orbital, and structural degrees of freedom. The main restrictions used in such N-DFT involved (i) placing spatial constraints on unit cell symmetry and cell sizes (e.g., using a minimal/primitive unit cell of the highest symmetry); (ii) not allowing symmetry breaking, energy-lowering modes: this can miss atomic displacements, octahedral tilting and rotation, Jahn Teller (JT)¹³¹ modes, bond disproportionation into small vs. large octahedra, all of which can lower the DFT total energy while removing degeneracies, opening the gap; (iii) applying constraints on the spin configuration in a para phase: often N-DFT (reviewed in Ref.⁵³) uses a nonmagnetic view of paramagnets or non-polar views of paraelectrics (reviewed in Ref.¹³²), considering that the global zero moment definition of a para phase can be interpreted on an atom-by-atom basis. This picture is guaranteed to produce a (false) metallic state for systems with an odd number of electrons/formula unit, creating the original Mott conundrum that required enlisting correlated methods to resolve; (iv) restrictions on the exchange-correlation (XC) functional used: N-DFT often used

(a) XC functionals (e.g., Perdew-Burke-Ernzerhof (PBE)¹³³ or PBEsol¹³⁴) that fail to distinguish occupied from unoccupied orbitals and (b) has insufficient cancellation of self-interaction error as monitored by the failure of the total energy vs. occupation number to be linear (Koopman's compliance¹³⁵). Here, (a) often leads to a preference for metals, and (b) to overly delocalized orbitals that may not have the needed spatial resolution to "see" symmetry breaking (i.e., they are "short-sighted").

The point is that the N-DFT methodology is not all that actual DFT can do. Indeed, there are avenues for removing the constraints on N-DFT other than disposing of DFT altogether, leading to correct gap formation in terms of structural, orbital, and magnetic symmetry breaking, all sanctioned by the DFT single-determinant, mean-field framework, without appeal to dynamic correlation. Other groups, including Sun et al.⁴⁷ and Ghosez et al.⁴⁸⁻⁵⁰, have also recently used symmetry-broken DFT for the usual-suspect correlated compounds. The following section illustrates the symmetry-breaking mechanisms sanctioned by DFT band structure that lead to an insulating state (Fig. 1b) even though N-DFT (Fig. 1a) would falsely predict a metal. *This sets the stage for the DFT-based theory of doping all insulators*.

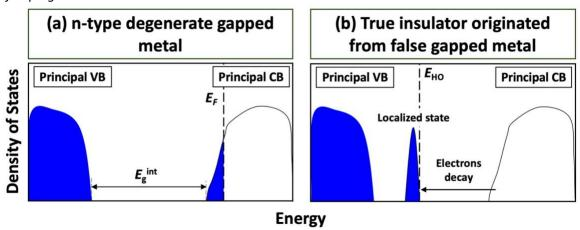


Figure 1. (a) Schematic density of states for degenerate gapped metal having Fermi level in the principal conduction band and an "internal" band gap (E_g^{int}) between the principal valence and conduction bands. (b) Density of states for a real insulator originated from a false metal where spontaneous symmetry breaking (e.g., structural relaxation, magnetization, or vacancy formation) resulted in band gap opening due to electron localization. The figure is reprinted with permission from Ref. ¹¹⁸, Copyright (2020) by the American Physical Society.

3.3 Symmetry-broken DFT distinguishes false metals from dopable insulators and explains other effects previously attributed exclusively to correlation: The symmetry-broken DFT approach relies on a few key factors ignored in N-DFT calculations: (i) the use of an XC functional that distinguishes occupied from unoccupied orbitals and renders orbitals spatially compact; (ii) the use of larger-than-minimal unit cells that do not force artificially high symmetry; (iii) "nudging" of the system to allow both local displacements and to break the orbital occupation pattern; (iv) possibility for the unequal occupation of previously degenerate states (e.g., for doubly degenerate E level with occupations E(x,y), we use E(1,0) instead of $E(\frac{1}{2};\frac{1}{2})$]. Accounting for symmetry breakings allows the existence of a distribution of different structural or spin local environments and allows to explain gaping and orbital ordering⁴¹⁻⁴⁵, revealing quantitative agreement with measured local moments^{41,43} and atomic displacements⁴⁵.

An often-overlooked key characteristic of proper DFT is the existence of a generally nonlinear feedback response connecting the electronic structure with the descriptors of the physical system: the Atomic identities, Composition, and Structure (ACS). Many features of the physical structure are determined iteratively by total energy minimization when seeking variational solutions. Thus, atomic displacements, octahedral tilting, charge redistribution and hybridization, and different spin arrangements capable of removing degeneracies are explored, often on-the-fly. In turn, the resulting energy lowering local symmetry breaking can affect the wavefunction. It is

this nonlinear feedback, characteristic of *locally responsive electronic structure methods* that distinguishes such approaches from those model Hamiltonian methods that (i) have fixed physical descriptors leading but to a single possible outcome, (ii) restrict the explorable structural or magnetic degrees of freedom by using high symmetry structures (e.g., rather than supercells), and (iii) may be "short-sighted" when overly delocalized orbitals are used, lacking the needed spatial resolution to "see" and couple to local symmetry breaking. This feedback loop between structure and electronic properties characterizing responsive electronic structure methods (even at the meanfield level) is at the heart of understanding many of the peculiarities of quantum materials and their doping. In what follows, we illustrate (Fig. 2) how systems that were previously misconstrued by simple theory to be metals because of correlation deficiency are now recognized by symmetry-broken mean-field DFT to be insulators, thus amenable to doping.

Cause of False Metal	Cause of gapping false metal	Example
Ignoring local magnetic motifs	Magnetic order	CuBi ₂ O ₄ , NiO
	Local spin environment	Paramagnets (e.g., LaTiO ₃ , YTiO ₃)
Ignoring local structural/orbital motifs	Atomic displacement	
	Octahedral tilting	SrBiO ₃ , YNiO ₃
	Disproportionation	
	Q_2^+ distortion	LaMnO ₃
Ignoring defect induced symmetry breaking	Defect formation	Ba ₄ As ₃ , Ag ₃ Al ₂₂ O ₃₄
Ignoring spin-orbit coupling	Allowing spin-orbit coupling	CalrO ₃ , Sr ₂ lrO ₄

Figure 2. False metals and set of symmetry-breaking energy lowering mechanisms resulting in band gap opening with illustrative examples.

3.3.1 Polymorphous distribution of local spin environments can convert a nonmagnetic false metal to a real paramagnetic insulator: Until recently, the properties of paramagnetic phases have been explored as properties of average nonmagnetic structures <S₀>.129,136-139 In this approximation, PM phases of Mott insulators were metallic, very often in contradiction with the experiment. For instance, nonmagnetic calculation fails to predict insulating disproportionation in YNiO₃ resulting instead in a metallic state for orthorhombic YNiO₃ (space group number (SG): 62) as shown in Fig. 3a. However, experimentally, a low-temperature phase of YNiO₃ is monoclinic (SG: 14) insulator having distinct structural disproportionation. 140,141 It has been demonstrated recently that modeling the paramagnetic compound as a spin-disordered system (each atom has non-zero spin, but the spins in the system are not locally ordered) can be used to effectively reproduce experimental properties of binary⁴¹ and ternary^{42,43} PM compounds within DFT calculations. The application of this PM model to YNiO₃ (SG: 14) results in an insulator (Fig. 3b). Importantly, the electronic structure of low-temperature paramagnetic YNiO₃ resembles that of low-temperature antiferromagnetic YNiO₃ phase, which is also an insulator with band gap energy of 0.59 eV (Fig. 3c). The analysis of magnetic moments for different spin configurations (Fig. 3) suggests that while in nonmagnetic YNiO₃ all spins are compensated locally, both AFM and PM configurations have a distribution of local non-zero magnetic moments, suggesting indirectly that PM-AFM phase transition can be considered as stabilization of certain spin and structural motifs existing in PM structure. These results thus demonstrate that one can describe sufficiently well the electronic properties of paramagnetic compounds as long as they are described as average $P_{obs}=\Sigma P(S_i)$ of the properties $\{P(S_i)\}$ of the individual, low symmetry microscopic configurations and not the properties of globally average structures.

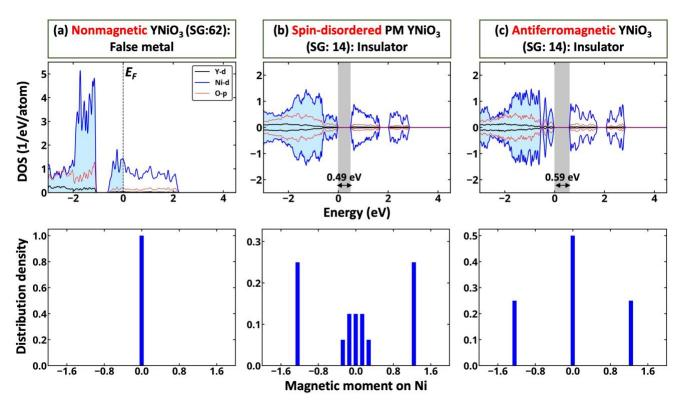


Figure 3. Electronic density of states [(a)-(c) top row] and the corresponding distribution of local magnetic moments [(a)-(c) bottom row] for nonmagnetic, paramagnetic (PM), and antiferromagnetic YNiO₃. (a) Naïve nonmagnetic model described in a primitive cell results in a metal state for YNiO₃ (SG: 62) with all Ni atoms having zero magnetic moments. (b) Paramagnetic YNiO₃ (SG: 14) described in a supercell with all Ni atoms having non-zero magnetic moments adding up to zero total magnetic moment is an insulator with the electronic properties and the distribution of magnetic movements resembling those of the low-temperature antiferromagnetic phase shown in (c). (c) Antiferromagnetic YNiO₃ is an insulator in the disproportionated cell (SG: 14) with half of Ni atoms having zero magnetic moments. Occupied states are shadowed in light blue. The band gap is shown in gray. SG denotes the space group number. The figure is drawn using data from Ref.⁵³.

3.3.2 Energy-lowering bond disproportionation can convert a false metal into an insulator: In simplified band calculations, pristine compounds are usually described with the smallest possible primitive cell, where each species is often represented via a so-called "single local environment" (SLE), as shown in the inset of Fig. 4a. While this minimal unit cell approach can be used for a range of compounds, for cubic SrBiO₃ (SG: 221), such model results in a (false) metal electronic structure with the Fermi level in the valence band and an internal gap above it (Fig. 4a). However, SrBiO₃ is an insulator.¹⁴² Fig. 4b illustrates that the allowance of energy lowering bond disproportionation in SrBiO₃(SG: 221) results in band gap opening. Supercell of SrBiO₃(SG: 221) spontaneously disproportionates to monoclinic SrBiO₃ (SG: 14)¹⁴², where Bi has a double local environment. The resulting system is an insulator containing symmetry inequivalent Bi atoms with distinct average Bi-O bond lengths of 2.17 and 2.34 Å as explained in Ref. ⁵³.

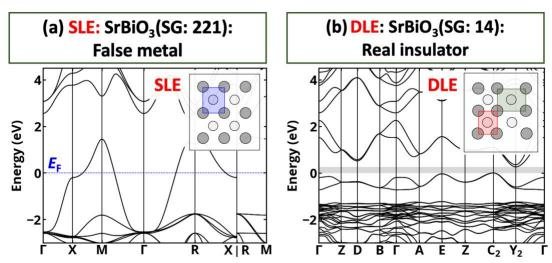


Figure 4. Structural symmetry lowering (transition from the single local environment (SLE) to double local environment (DLE)) results in a band gap opening for cubic SrBiO₃. (a) Band structure for SLE cubic SrBiO₃ (SG: 221) showing that the compound is a degenerate gapped metal with the Fermi level in the principal valence band. (b) Band structure for lower energy DLE monoclinic SrBiO₃ (SG: 14) showing that the compound is an insulator with band gap energy (shown in gray) of 0.26 eV. The insets schematically demonstrate the SLE and DLE structures. SG denotes the space group number. The figure is redrawn using data from Ref. ⁵³.

3.3.3 Gapping due to allowance of Jahn-Teller-like distortion: In simplified DFT calculations, the properties of perovskites are often described using the structures with disallowed octahedra distortions, i.e., high-symmetry cubic phases. For quantum materials (i.e., Mott insulators), such model can predict metallic electronic structure as demonstrated for AFM LaMnO₃ (Fig. 5a). However, the low-temperature phase of LaMnO₃ is a wide band gap insulator with clearly distinct octahedra distortion. Allowing structural symmetry breaking via using a large cell with structural nudging results in energy lowering, band gap opening, and clearly district octahedra distortion pattern (Fig. 5b). The band gap opening mechanism has been recently explained by Varignon et al. How demonstrated that the ground state LaMnO₃ insulator structure has pseudo-Jahn-Teller distortion — the Q_2^+ octahedral deformation is a consequence of pure semiclassical atomic size effects resulting in octahedral rotations/tilts and not induced by an electronic instability, which is the origin of true Jahn-Teller distortion.

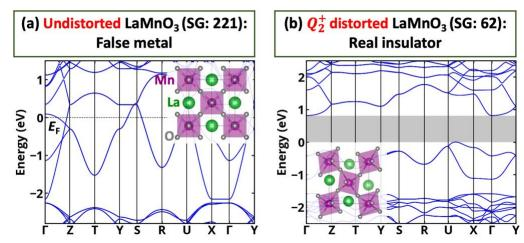


Figure 5. (a) Ignoring the pseudo-Jahn Teller Q_2^+ distortion, one predicts a metal in AFM LaMnO₃; (b) allowing energy lowering Q_2^+ distortion results in an insulator. The insets depict the corresponding octahedra patterns. The band gap is shown in gray. SG denotes the space group number. The figure is redrawn using data from Ref. ⁵³.

3.3.4 Using soft exchange-correlation functional can lead to false metals: Certain XC functionals (e.g., PBE) produce insufficiently compact orbitals or orbitals that do not cancel sufficiently the self-interaction error, often predicting false metallicity. This is evident in part in modern databases of electronic structures (e.g., Materials Project¹⁴⁵, OQMD¹⁴⁶, and AFLOW¹⁴⁷) where calculations are generally done mainly using soft XC functional such as PBE that has significant "delocalization error"¹⁴⁸ and cannot capture the formation of the in-gap state (Fig. 1b) that results in band gap opening. ^{53,100,139,149-152} However, the insulting nature of these and many other compounds can be captured with XC functionals that are known to have smaller delocalization error even without an artificial "+U" parameter (e.g., SCAN¹⁵³ or hybrid functional^{154,155}).

3.3.5 Spontaneous defect formation in a defect-free false metal can convert it into an insulating ordered vacancy compound: Degenerate gapped metals illustrated in Fig. 1a can develop an instability with respect to the formation of intrinsic defects. Indeed, while for typical insulators, the formation of a point defect is limited to high temperatures, for degenerate gapped metals with an internal band gap (Fig. 1a), a split-off state can readily form in the gap (Fig. 1b) so that the carriers in the conduction band decay into such a band. Such energy lowering due to electron-hole recombination can overcome the energy need to create the point defects as has been recently demonstrated for n-type degenerate gapped Ag₃Al₂₂O₃₄¹⁵⁶ metal, where the acceptor Ag vacancies from spontaneously. The same phenomenon has been shown for a potential p-type degenerate gapped Ba₄As₃ metal, demonstrating the spontaneous formation of As vacancies. In the concentrated limit, such vacancies can result in non-stoichiometric systems explaining why attempts to stabilize Ba₄As₃ resulted in As-poor insulating Ba₄As_{3-x} compound. Second Seco

3.3.6 Allowing for spin-orbit coupling in a metal can convert it into a real insulator: Traditional first-principle explorations of materials properties sometimes neglect spin-orbit coupling (SOC). However, for systems containing heavy elements, neglecting SOC can result in false predictions. For instance, $CalrO_3^{159}$ and $Sr_2lrO_4^{160}$ were both predicted to be degenerate p-type gapped metal with the Fermi level in principal valence bands even when hard XC functionals (e.g., hybrid functionals) are used. However, experimentally both systems are insulators. ^{161,162} It turns out that description of band gap opening requires using both hard XC functional and including SOC. ^{159,160}

3.3.7 In-gap multiplet states in wide-gap insulators: The above subsections pointed out how allowance of various forms of energy-lowering symmetry breaking (Fig. 2) in mean-field DFT leads to a number of effects previously attributed exclusively to explicit dynamic correlation. Such effects include gapping of paramagnets^{41-44,53}, orbital ordering^{42,43,49}, mass enhancement¹⁶³, Jahn-Teller distortions⁴⁶, and nematicity¹⁶⁴. We note, however, that single determinantal approaches such as standard DFT do not describe atomic-like multiplet effects. Such states can appear as d-d* transitions mostly inside the band gaps when d-electron impurities exist in wide-gap insulators. 165,166 For example, Co2+ doping in cubic host crystals such as ZnSe with e and t2 crystal orbitals can be described either in a e4t3 or in a e3t4 single-particle occupation, but in standard DFT, such configurations do not coexist at the same time, so they cannot interact. Such (and many more) single-particle configuration can create atomic-like multiplet states that, in reality, could interact and mix, leading to absorption and ionization transitions that differ significantly from their single-particle analogues. Examples are given in Fig. 6 for a variety of 3d ion impurities in wide-gap ZnSe insulator. Additional examples of 3d dopants and impurities in wide-gap insulators are provided in Ref. 165-168. Such multiplet effects can be described theoretically in many ways 165-167 including by combining the classical ligand field impurity multiplet theory¹⁶⁶ with DFT calculation of the renormalization of the many-electron integrals in the solid relative to the free atoms, as described in Ref. 165,167. Multiplet spectroscopic fingerprints of doping are apparent in particular where localized impurity levels (3d orbitals, or even the nitrogenvacancy center in diamond¹⁶⁹⁻¹⁷¹) in a wide-gap energy region and are thus isolated electronically from most levelbroadening and level-coupling effects. Detailed description of these specialized cases of in-gap multiplet

transitions in wide-gap systems is beyond the scope if the current article, as they generally do not contribute to doping.

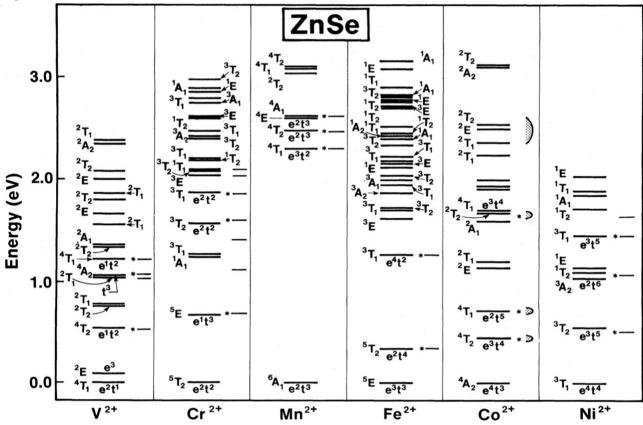


Figure 6. Calculated multiplet structure for 3d impurities inside the band gap of ZnSe. The experimental results (lines or bands represented as shaded areas) are indicated to the right of the calculated levels; asterisks denote the experimental transition energies used in the fit. The others are predicted. The dominant one-electron configurations as obtained in the present calculation are indicated for the main excitations. The figure is reprinted with permission from Ref. ¹⁶⁷, Copyright (1984) by the American Physical Society.

Understanding the factors that led previously to theoretical misassignments of proper insulators as (false) metals described in subsection 3.3, now opens the way to the systematic investigation of doping in a wide range of quantum insulators. The density functional approach can achieve its results even without any U parameter (if the XC functional is close to Koopman's linearity).^{43,44,47} If symmetry breaking is permitted to lower the total energy, DFT is no longer a "rigid band structure approach", but manifests instead a "responsiveness" of the electronic structure to different atomic positions and spin configurations that are explored via total energy minimization, creating a feedback response (an "elastic quality") of the electronic structure to the atomic and spin structures.

4. Doping concepts underlying the modern theory of doping

Experience and insights gained by the semiconductor community in the past years in DFT studies of doping conventional semiconductors¹⁷²⁻¹⁸¹ can be leveraged, extended, and deepened in studying carriers in "Quantum Materials" such as delectron oxides^{87,182} or the nitrogen-vacancy center in diamond¹⁶⁹⁻¹⁷¹, once they are described by symmetry-broken DFT (Sec. 3). The basic approach involves a supercell containing the doping impurity or defect in equilibrium with a Fermi reservoir of carriers and a chemical reservoir of species that constitute the host compound as well as reaction products that could form between the impurity atom and the compound. The key concepts we wish to

review in this section are somewhat different than those used in model Hamiltonian approaches of doping and include:

- (1) Incorporation of dopants depends on the chemical potentials of the pertinent host and dopant species;
- (2) The dopant formation energy is not a material constant but depends on the Fermi level, chemical potential, and charge state;
- (3) Dopants are generally not charge neutral; their charge state decides the type of free carriers generated by doping;
- (4) The dopant "transition level" is not an orbital energy but a difference in total energies and is given as the value of the Fermi level where the dopant switches its charge state. The transition energy does not depend on chemical potentials;
- (5) The equilibrium thermodynamic Fermi level is determined by all charged species and decides the formation energy of each dopant and intrinsic defect;
- (6) The predicted equilibrium concentration of dopants, defects, and free carriers is the final measure of doping success. The dependence of these quantities on external knobs, such as the parametric Fermi level and the chemical potentials of the constituents, is at the heart of understanding the trends and peculiarities in doping material reviewed in Sec. 2 and the key to optimizing them.

It is important to note that the culture in the computational field of doping 3d oxides and generally "correlated materials" has diverged significantly from the modern doping theory 172-181 based on the principles (1)-(6) above in that the critical dependences of the doping process on the factors discussed in subsections 4.1-4.6 below were generally not considered in the correlated literature. 183-186

4.1 Formation energy of dopant D $\Delta H(D, q, \mu_{\alpha}, E_F)$ in a charge state q in equilibrium with a reservoir of elemental chemical potentials $\{\mu_{\alpha}\}$ and the Fermi sea with parametric energy E_F (Fig. 7) is

$$\Delta H(D, q, \mu_{\alpha}, E_F) = (E(D, q) - E_H) \pm \sum_{\alpha} (\mu_{\alpha}^0 + \Delta \mu_{\alpha}) + q(E_V + E_F) + \delta H_{\text{corr}}$$
(1)

where E_V is the valence band maximum, E_H is the energy of the undoped host compound, E(D,q) is the energy of the supercell containing a dopant, μ_{α}^0 is a chemical potential of pure element, and $\Delta\mu_{\alpha}$ is excess chemical potential defined by synthesis conditions. The charge state q corresponds to donors (when q > 0) or acceptors (when q < 0). Formation energy of a donor A^{+q} (q>0) increases as the parametric Fermi level moves from valence band maximum toward conduction band minimum, because the ionized donor electron must join the Fermi reservoir with energy E_F . In contrast, the formation energy of acceptor (q < 0) decreases for the corresponding Fermi level movements. However, for a given system, the Fermi level is not a free parameter and is determined by all charged defects present in the system (see Sec. 4.4). We note that the use of DFT to compute total energies might include uncertainties due to the imperfect exchange and correlation functional currently known, as evidenced in part by comparison with quantum Monte Carlo estimates. Such differences call for corrections $\delta H_{\rm corr}$ applied to DFT to account for supercell finite-size effects and systematic DFT errors in the band gap. Furthermore, certain doped systems such as the nitrogen-vacancy center in diamond 170,171 or transition metal impurities in insulators 165,167 manifest atomic-like states in the gap that (just like free atoms) require many-body multiplet corrections, which can be accomplished by using DFT impurity wave functions in multiplet theory.

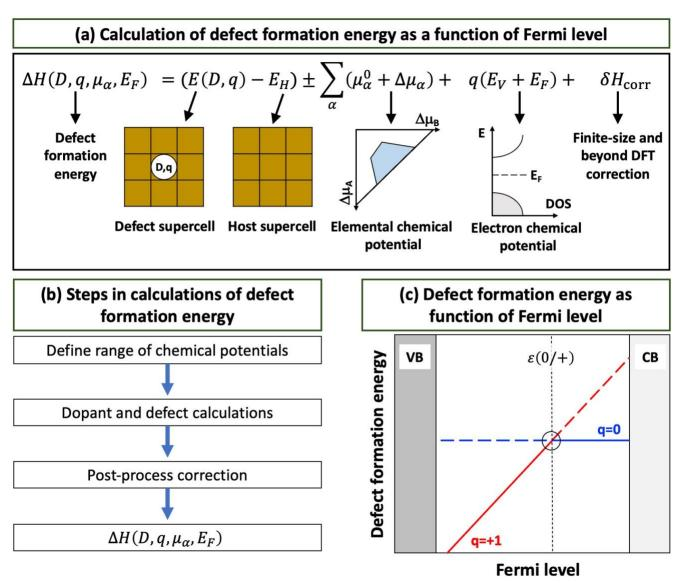


Figure 7. (a) Equation for defect formation energy as a function of the Fermi level and chemical potential. (b) Steps for calculations of defect formation energy. (c) Schematic illustration of the dependence of defect formation energy on the Fermi level and 0/+ transition level $\varepsilon(0/+)$.

4.2 Charged dopant and charge transition level: Eq. (1) indicates that dopant can exist in different charge states such as A^+ , A^- , and A^0 . Whereas the dopant formation energy of the charge-neutral defect A^0 is independent of the Fermi level, for charged defects A^+ and A^- , the defect formation energy depends on the Fermi level, and each defect can have the lowest formation energy at the specific range of E_F . Hence, one can define charge transition level $\varepsilon(D,q/q')$ of a dopant as the value of the Fermi level E_F^* , at which two charged states q and q' have equal formation energies $\Delta H(D,q,\mu_{\alpha},E_F^*)=\Delta H(D,q',\mu_{\alpha},E_F^*)$, which can be expressed as

$$\varepsilon(D, q/q') = \frac{(E(D,q) + \delta H_{\text{corr}}(D,q)) - (E(D,q') + \delta H_{\text{corr}}(D,q'))}{q' - q} - E_V$$
(2)

We see that the transition energy $\varepsilon(D,q/q')$ is not an orbital energy or a quasi-particle energy but is defined by relaxed total energy of initial state q and relaxed total energy of final state q' appropriate to equilibrium measurements. To illustrate it, Fig. 7c displays a schematic of the dependence of dopant formation energy on Fermi level depicting that neutral dopant is the lowest energy defect near conduction band while the positively

charged dopant has the lowest defect formation energy at the valence band; the charge transition level corresponds to the crossing point of the defect formation energies and is depicted as $\varepsilon(0/+)$.

4.3 The diagram of allowed domains of chemical potential: In order to perform doping calculations, one must first compute the range of chemical potentials corresponding to specific synthesis conditions under which the compound can exist instead of decomposing into any of its possible competing phases. For illustration, we consider ZrNiSn (B=3d) and ZrPtSn (B=5d) half-Heusler compounds and predict the range of excess chemical potential $\{\Delta\mu_A, \Delta\mu_B\}$ defined by $\Delta\mu_A + \Delta\mu_B + \Delta\mu_C \leq \Delta H$ (competing phases) and $\Delta\mu_{A,B,C} \leq 0$ under which the compounds are thermodynamically stable. By computing the formation energies of competing phases to ABC (such as B₃C, A₂B₂C, A₅C₄, and the full Heusler compound AB₂C), one predicts the range of chemical potentials under which ZrNiSn and ZrPtSn are stable as shown by green and yellow zones in Fig. 8. Importantly, that despite the similarity of the compounds, ZrNiSn and ZrPtSn exist in a different range of chemical potentials, illustrated by the different locations of the green and yellow zones within the stability triangle: ZrNiSn is stable with respect to decomposition *under B-rich* (A-poor) conditions as depicted in Fig. 8a, while ZrPtSn has a wider stability range of chemical potentials (Fig. 8b) and can be synthesized under both *A-rich* (*B-poor*) *and B-rich* (*A-poor*) *conditions*.

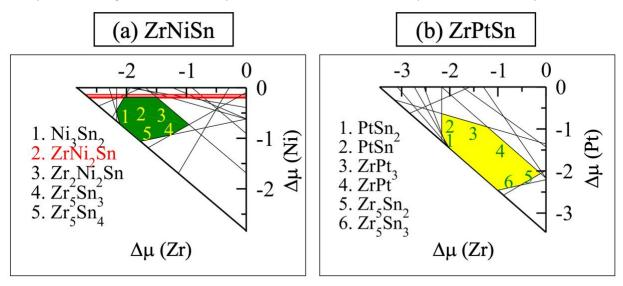


Figure 8. Comparison in the chemical stability field of (a) ZrNiSn (B=3d) and (b) ZrPtSn (B=5d) in terms of their excess chemical potential $\{\Delta\mu_A, \Delta\mu_B\}$ defined by $\Delta\mu_A + \Delta\mu_B + \Delta\mu_C \leq \Delta H$ (competing phases) and $\Delta\mu_{A,B,C} \leq 0$. The green and yellow areas are a guide to the eye for the dominance of A-rich and B-rich chemical potentials. The figure is reprinted with permission from Ref. ⁷², Copyright (2017) by the American Physical Society.

To gain insight into the critical dependencies in Eq. (1), Fig. 9 shows the calculated defect formation energies for ZrNiSn and ZrPtSn versus the parametric Fermi level for fixed chemical potentials defined in Fig. 8. We see that Ni interstitial in Fig. 9a is a donor (releases electron), shifting E_F towards the conduction band, but the feedback response to shifting E_F is the easier production (lower formation enthalpy) of Zr vacancies V_{Zr} , which are electron-killing acceptors. The effectiveness of the spontaneously created "killer defects" in a given doped ABC compound is the key in assessing its ultimate dopability. We see that the energy to create a Ni interstitial *increases* rapidly under Ni poor conditions, and the energy to create the Sn-on-Zr anti-site *increases* under Sn-poor conditions. These dependencies indicate the preferred growth conditions that one should select to maximize a target outcome in doping and do not depend on chemical potential. Fig. 9 also shows shallow acceptors such as Zr and Ni vacancies and Sn-on-Zr anti-site in ZrNiSn. If the donor level is inside the valence band $\varepsilon(+1/0) < 0$ or if the acceptor level is inside the conduction band $\varepsilon(0/-1) > E_g$, the corresponding defect does not create free carriers. A defect that has a "shallow level" $\varepsilon(D,q|q')$ close to the band edge can be ionized, but if its formation enthalpy $\Delta H(D,q,\mu_\alpha,E_F)$ is large, the concentration of carriers is negligible.

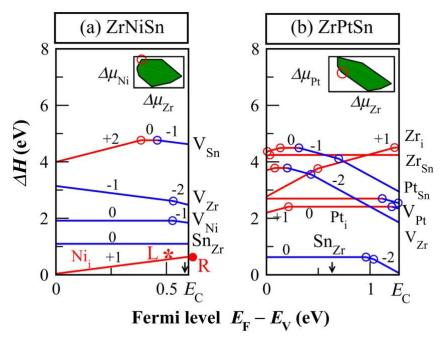


Figure 9. Defect formation energy (Δ H) as a function of Fermi level for (a) ZrNiSn and (b) ZrPtSn half-Heusler compounds. Positively charged electron-acceptor defects are shown in red and blue, respectively. The Fermi level, valence band maximum, and conduction band minimum are denoted by E_F , E_V , and E_C , respectively. The inset demonstrates the green zone giving the range of chemical potentials where the compounds exist and specific chemical potentials used for calculations of Δ H versus E_F within the allowed range of chemical potentials depicted by the green zone. The equilibrium Fermi level at growth condition (T = 850 °C) is shown by small vertical arrows. The transition levels are shown as open circles connecting two charge state lines. The figure is reprinted with permission from Ref. ⁷², Copyright (2017) by the American Physical Society.

Additional physical observations that can be gleaned from Eq. (1) regarding the dependence of doping energy on the nature of the host crystal is encoded in the total energy E_H and band edge energy E_V . For example, (a) a host compound might be intrinsically nonstoichiometric, thus having a greater tendency to accommodate structural defects of the opposite polarity as its own. This can lead to spontaneous non-stoichiometry and self-doping, as described in Sec. 5.5. (b) Another example of the dependence of doping on the host compound relates to the possibility that some of its energy bands contain trapped carriers, i.e., polaronic-like bands (e.g., Fig. 3b,c). This can lead to anomalous "antidoping", as illustrated in Sec. 5.10. Finally, (c) the host crystal or its surface can be polar (as in LaAlO₃), contributing to the reduced formation energy of certain structural defects which then bias the intentional doping process, such as the efficient formation of electron-producing oxygen vacancy donors at the surface of LaAlO₃, creating electrons that are swept to the SrTiO₃ region of the SrTiO₃/LaAlO₃ interface, explaining the interfacial conductivity⁶¹, discussed in Sec. 5.11.

4.4 Equilibrium Fermi level is the thermodynamic Fermi level E_F (μ_{α} , T) at temperature T and given chemical potentials μ_{α} and depends self-consistently on all other defects and impurities. The equilibrium Fermi level $E_F^{eq}(T,\{\mu_{\alpha}\})$ is obtained from a coupled, self-consistent solution of the entire defect problem: all dopants and structural defects in all charge states are considered for their potential to contribute free carriers, along with thermal ionization of the host energy bands. The Fermi level E_F is a continuous variable ranging between the VBM and CBM⁷²:

$$\sum_{s=1}^{\text{nsite}} n_s \sum_{D,q} q_{s,(D,q)} \frac{1}{Z_s} \exp(-\beta \Delta H_{\text{form}}(D,q,\{\mu_{\alpha}\},E_F)) = \int_{E_C}^{\infty} g(E) f_{\text{FD}}(E) dE - \int_{-\infty}^{E_V} g(E) (1 - f_{\text{FD}}(E)) dE,$$
 (3)

where $\{\mu_{\alpha}\}$ are the chemical potentials; n_s is the degeneracy of site s per unit cell; g(E) is the host crystal density of states obtained from the DFT calculation, and Z_s is the partition function on site S due to all charge defects, i.e., $Tr(-\beta\Delta H_{\rm form})$ with $\beta=1/k_{\rm B}T$.

The key point about the equilibrium Fermi level is its nonlinear dependence on *all charged species* in the material: (i) the formation energy $\Delta H(D,q,\mu_{\alpha},E_{F}(i))$ is a function of the parametric Fermi level $E_{F}(i)$; (ii) the concentration $N_{D,q}(\mu_{\alpha},T)$ of each defect depends on its formation energy, temperature, and chemical potentials; (iii) the *updated* parametric Fermi energy $E_{F}(i+1)$ is obtained from the charge neutrality condition, *summing over the contribution of all defects and dopants in all of their admissible charge states.* Consequently, this updated parametric Fermi level $E_{F}(i+1)$ now determines the updated formation energy of each defect and dopant. This shift between $E_{F}(i+1)$ and $E_{F}(i)$ will converge to a stabilized value and will thus determine the real equilibrium Fermi level $E_{F}^{eq}(T,\{\mu_{\alpha}\})$. But this dependence will also determine the pinning value of this Fermi level.

The formation energy of a specific defect depends on ALL defects: Because the energy to form a *given defect* depends on the Fermi level, and the latter is determined by ALL ionizable defects present. The calculation of the formation energy of a given defect (say vacancy) requires knowledge of all other charge-producing centers. This reflects the "self-regulating" character of the problem whereby chemical composition, defect charges, and local geometry of each defect are coupled in a feedback mode. Fig. 10 shows an example of the calculated equilibrium Fermi level for ZrNiSn and ZrPtSn as a function of chemical potential and growth temperature, indicating that ZrNiSn has its equilibrium Fermi level in the lower part of the gap (blue region in Fig. 10 left), whereas ZrPtSn has its Fermi level in the upper part of the gap (red region in Fig. 10 right).

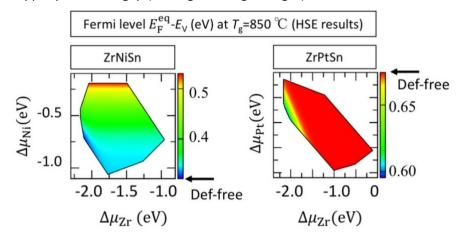


Figure 10. The equilibrium Fermi level with respect to the VBM at different chemical potentials (growth conditions) for n-type ZrNiSn and p-type ZrPtSn half-Heusler compounds due to intrinsic defect compensation. The figure is reprinted with permission from Ref. ⁷², Copyright (2017) by the American Physical Society.

4.5. The equilibrium concentration of dopants and defects $N_{D,q}$ (μ_{α} , T) and the free carrier concentration N_e (μ_{α} , T) are functions of chemical potential and temperature. $E_F^{eq}(T,\{\mu_{\alpha}\})$ is calculated self-consistently. The net carrier concentration is the value from the right-hand side of Eq. (3). In experiments, samples are usually annealed at growth conditions for a prolonged period (usually days) before quenching to room temperature for measurements. In this case, one assumes that the amount of each individual defect type, which is the sum of all its charged states, was frozen in the lattice as in growth temperature, and only the ratio between individual charge states is allowed to vary at quench temperature obeying the Boltzmann distribution. Self-consistently solving the charge neutrality condition again leads to another set of solutions to $E_F^{eq}(T,\{\mu_{\alpha}\})$, and this time at a quenched

temperature *T* from growth condition. The whole system re-equilibrates, and the resulting quenched carrier concentration at room temperature is shown in Fig. 11.

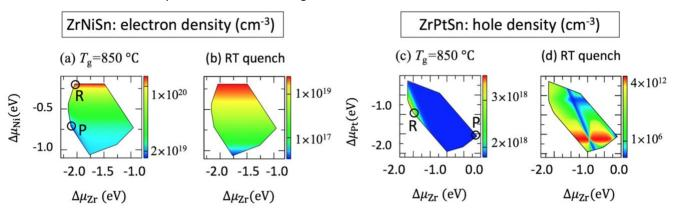


Figure 11. Majority carrier concentrations in two ABC half-Heusler compounds: n-type ZrNiSn and p-type ZrPtSn in the allowed chemical potential regime $\{\Delta\mu_A, \Delta\mu_B\}$ at growth condition (high temperature) and at room temperature after quenched from growth. The letters R and P indicate rich and poor carrier concentration regime. The figure is reprinted with permission from Ref. ⁷², Copyright (2017) by the American Physical Society.

Using discussion in this section of the six key quantities implicated in doping physics as illustrated in Fig. 7-11, we next explain the doping trends and peculiarities noted in Sec. 2 with the explanation of the underlying concepts of the doping of Sec. 4.

5. THEORETICAL DOPING CONCEPTS EXPLAIN DOPING PHENOMENOLOGY AND DOPING PECULIARITIES

5.1 The self-regulating response: Doping creates antibodies to doping: One may naïvely think that the introducing of free carriers to the system moves the Fermi level to the valence band for hole doping while the electron doping shifts the Fermi level to the conduction band, and that the introducing of more free carriers simply requires only addition of more dopants. However, as explained in Sec. 5.4, the position of Fermi level is defined by the charge neutrality rule (Eq. (3)) and should be calculated by accounting for all possible defects. Indeed, intrinsic structural defects might affect the intended doping. For example, the removal of anions from a lattice (forming anion vacancies) forms neighboring cation dangling bonds with less than a half-filled shell and thus tends to be intrinsic electron donors, whereas the removal of cations (forming cation vacancies) forms anion dangling bonds having more than a half-filled shell, thus tends to be intrinsic hole-producing acceptors. Since the formation energy of charged defect depends linearly on the Fermi level, doping can result in a self-regulating response – the spontaneous formation of intrinsic defects that tend to negate the polarity of the deliberately created dopant. This effectiveness of the self-regulating response reflects the propensity of the pristine compound to form structural defects of a given charge. Consider, for example, a spinel A³⁺₂B²⁺O₄ such as Co₂ZnO₄, where the B-on-A anti-site defect is an acceptor, whereas the A-on-B anti-site is a donor.⁸⁹⁻⁹² The order and energy separation between the corresponding acceptor and donor charge transition levels can vary. Figure 12a shows different possible energy ordering of anti-site acceptors and anti-site donors. For example, type 1 (T1) spinels has anti-site acceptor- below- donor transition levels and both located within the band gap, whereas types 2, 3, and 4 spinels show the order of donor- below- acceptor with different energy shifts, e.g., type-4 spinel has both levels in the band gap. Figure 12b shows DFT calculations⁸⁹ of defect levels for Co₂ZnO₄ indicating that the Co-Zn pair forms a T2 case.

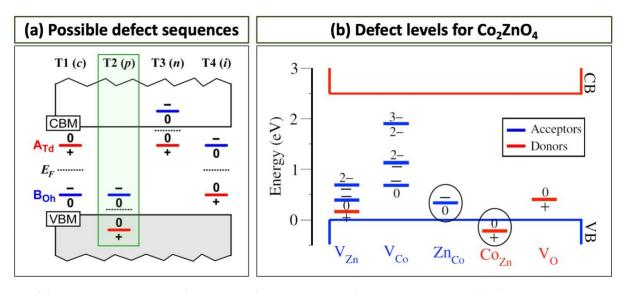


Figure 12. (a) Schematic illustration of the order of transition levels for the donor A-on-Td (red) and the acceptor B-on-Oh (blue) where T_d and O_h are the tetrahedral and octahedral sites. The order on such transition levels defines four types (T) with doping characteristics: "compensated" (c), p-type (p), n-type (n), or intrinsic (i). (b) Actual DFT calculations for defect levels in Co_2ZnO_4 , showing that this compound belongs to type T2, i.e., Co-on-Zn donor in the valence band energetically lower than the Zn-on-Co acceptor. The figure is redrawn using data from Ref. ⁸⁹.

Let us illustrate how the order of transition levels of opposite polarity in a given compound can decide if the Fermi level can be tuned by doping. Assuming for simplicity that the formation energies of the acceptor and donor metalon-metal anti-sites are roughly comparable, it is possible to distinguish the different behaviors of the compound where E_F can be tuned over a wide range, vs. those where the tuning of E_F is limited to a narrow range. Figure 13a,b shows for the case of donor- above- acceptor the formation energy of defects vs. the parametric Fermi level, ranging between the VBM and CBM, leading to a narrow region (yellow highlight) over which E_F can be tuned with doping. Now, if one dopes deliberately by electrons, moving in Fig. 13b towards the left-hand side (n-type doping), the Fermi level will rise due to electron addition. However, then the formation energy of the acceptor anti-site will be lowered (blue line in Fig. 13a), creating more holes that in turn compensate the deliberately added electrons. Such response slows down the increase of the Fermi level, causing pinning of the Fermi level for n-type doping (Fig. 13b). This condition represents the Fermi level, where the formation energy of the acceptor "killer defect" vanishes. Conversely, doping deliberately by holes (Fig. 13b right-hand side, p-type doping) would lower E_F towards the VBM until the formation energy of the donor killer defect (that produces electrons, compensating the holes) vanishes (red line in Fig. 13a). This defines the pinning Fermi level for p-type doping. Because the formation energy of donors and acceptors cross in this case in mid-gap (Fig. 13a), the range of Fermi level tuning is limited by the feedback effect. In the reverse level order of donor-below acceptor (i.e., donor closer to the VBM, T4 type in Fig. 12a), where the formation energy of donor and acceptor do not meet in mid-gap (Fig. 13c), the Fermi level can move quite a bit (yellow highlight in Fig. 13 c,d) up by deliberate n-type doping before it encounters the acceptor anti-site that will pin it down.

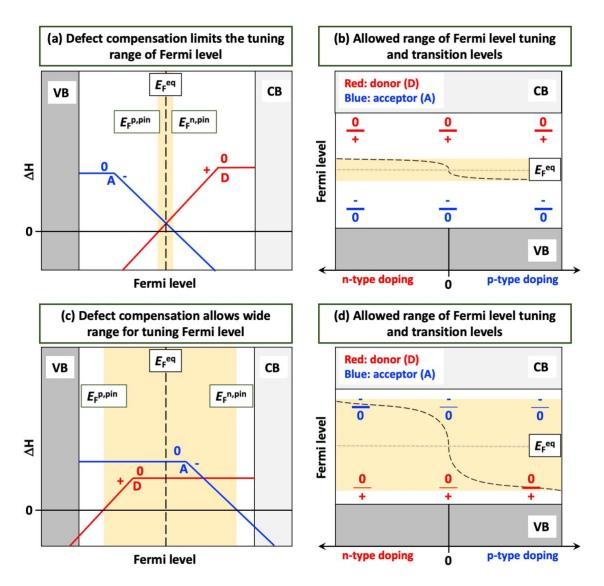


Figure 13. Schematic illustration for (a,b) donor- above- acceptor (donor level closer to the CBM) and (c,d) donor-below acceptor transition levels. Possible range for tunning Fermi level shown in yellow is defined by upper ($E_F^{n,pin}$) and lower ($E_F^{p,pin}$) Fermi level pinning. The equilibrium Fermi level is denoted as E_F^{eq} . The figure is redrawn from Ref. ⁸⁹.

Figure 14 shows another illustration of self-regulation in doping, using the DFT calculations on n-type doping of ZnO by Al and the case of Sn doping of In_2O_3 . Adding n-type dopants to ZnO shifts the Fermi level towards the CBM, increasing the free electron density in direct proportion to the incorporated Al.⁶³ However, at some critical concentration of free electrons, the increase of E_F with Al doping starts leveling off. Inspection of the concentration of Zn vacancies in the supercell (lower panel of Fig. 14a) clarifies that the pinning of the Fermi level is associated with a marked increase of V_{Zn} concentration, an acceptor that compensates electrons, poisoning the doping reaction. The same observation is predicted for Sn doping of In_2O_3 , as shown in Fig. 14b. The response of ZnO and In_2O_3 to electron doping is summarized in Fig. 14c.

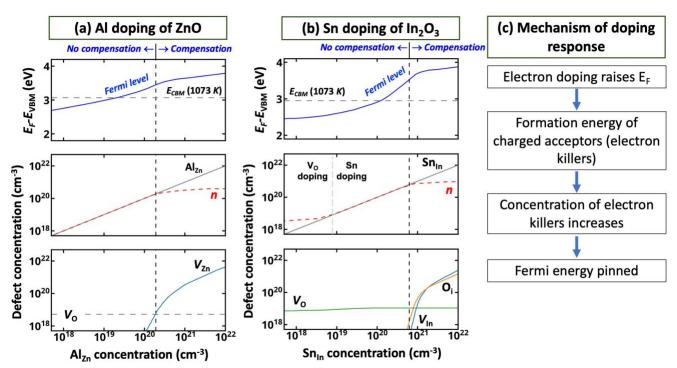


Figure 14. Defect compensation limits n-type doping of (a,c) ZnO by Al and (b,c) In_2O_3 by Sn. At low doping concentration, n-type doping results in the introduction of free carriers and the concomitant increase in E_F . Starting from a certain n-type doping concentration, charged acceptors (e.g., V_{Zn}^q in ZnO and O_i^q in In_2O_3) are formed in response to doping, acting as killer defects limiting further electron doping. The figure is redrawn using data available in Refs. 63,190 .

5.2 Asymmetry between tendencies for electron vs. hole doping reflects different efficiencies of the selfregulating response: Figure 15 shows band alignment with n- and p-type pinning energies for simple II-VI oxides⁷⁹ whereas Fig. 16 depicts earlier results^{24,26,84} for a series of III-V and II-VI compounds. For ZnO, the n-type pinning energy in Fig. 15 is inside the conduction band, so plenty of electrons can be doped in before E_F reaches this pinning energy, at which point further n-type doping will come to a halt. The ZnO p-type pinning energy is generally above the VBM (this depends, however, on the growth condition favoring or disfavoring the formation of the hole killers, i.e., anion vacancies, Fig. 16) suggesting that it is difficult to realize ZnO with the Fermi level in the valence band because the killer defect will form efficiently. In NiO, on the other hand, the p-type pinning energy is inside the valence band, so plenty of holes can be introduced by doping before their demise by oxygen vacancies. But the n-type pinning level of NiO is well below the CBM, implying that a large concentration of electrons cannot be reached by doping. This behavior is similar to that for MgO, where the high-concentration of hole doping can be introduced owing to p-type pinning energy significantly lower than the VBM, however, electron doping is limited by $E_F^{n,pin}$ almost 3.3 eV below the CBM. These tendencies in the limits of dopability reflect a fundamental asymmetry in the bonding of the host compound, some being more favorable to created electron producing structural changes, some more amenable to create hole producing structural changes. The rather deep VBM in ZnO relative to the higher VBM of NiO reflects the greater level repulsion between Ni-d and O-p than the weaker repulsion between the Zn-d and O-p. Figure 16 shows a similar prediction by DFT for III-V and II-VI compounds^{24,26,84} where the individual calculated pinning energies were averaged by the respective horizontal lines. Considering the upper n-type pinning energy, we see that most III-V and ZnO, CdS, CdSe, and CdTe have the n-type pinning energy inside the conduction bands, so they are n-type dopable. Considering the p-type pinning energies, we see that cases with this energy inside the valence bands include III-V antimonides and II-VI tellurides being readily p-type dopable, whereas cases, where the p-type pinning energy does not penetrate the valence band, include III-V Phosphides and II-VI oxides and sulphides. We note that these doping tendencies reflect equilibrium growth and that manipulating growth to suppress kinetically the formation of structural killer defects such as oxygen vacancies or metal vacancies) would extend dopability beyond the equilibrium limits.

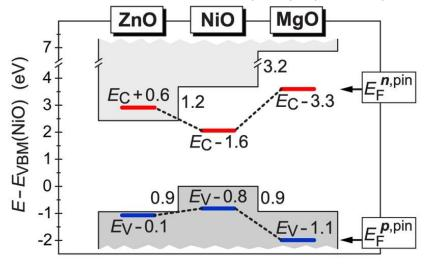


Figure 15 Band offsets between ZnO, NiO, and MgO with the respective upper ($E_F^{p,pin}$) and lower ($E_F^{p,pin}$) limits of Fermi-level pinning energies defined by compensating defects. $E_F^{n,pin}$ and $E_F^{p,pin}$ are determined for O-rich and metal-rich conditions. The figure is reprinted with permission from Ref. ⁷⁹, Copyright (2007) by the American Physical Society.

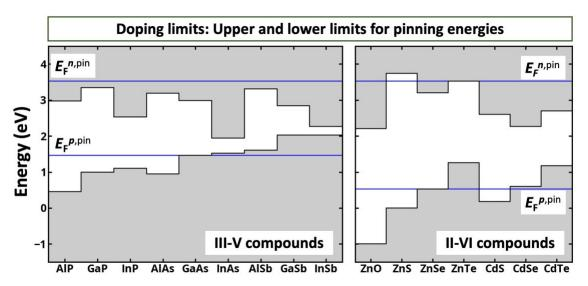


Figure 16 Band offsets between III-V and II-VI compounds with the respective upper ($E_F^{p,pin}$) and lower ($E_F^{p,pin}$) limits of Fermi-level pinning energies defined by compensating defects. The figure is redrawn using data from Ref.⁸⁴.

5.3 Doping to the target Fermi level: One often reads in theory articles on Quantum Materials that the authors express the wish that the Fermi level be shifted to a desired location in the band structure to achieve a particular electronic effect (e.g., topological band inversion³³). For example, Yan et al.³³ suggested converting an ordinary non-topological compound BaBiO₃ into a topological insulator by shifting the Fermi level considerably upwards. In the follow-up exploration, Khamari and Nanda¹⁹¹ suggested the potential experimental verification for such exotic properties by F doping and realization of BaBiO₂F compound in the cubic space group. Many insulators are said to become high T_c superconductors if only E_F can be placed inside the valence or conduction bands. "Doping to the Fermi level" can be used to stabilize different charge state of point defects for specific applications (e.g., silicon-vacancy (Si-V^q) color center in diamond^{192,193}) or tune the critical properties such as superconductivity of the metallic materials to the optimum region^{185,194}. Also, doping of *metallic compounds* has been studied

experimentally for high T_c superconductors^{195,196}, field-effect transistors¹⁹⁷, and plasmonics.¹⁹⁸ Furthermore, ideas about devices based on extracting spin-polarized electrons from Rashba spin-split bands in an insulator requires that these Rashba bands be located near the VBM or CBM; otherwise, doping to a target position would be needed.

Our foregoing discussion indicates that in order to dope to a target Fermi level, one needs to be mindful of three bottlenecks:

First, as indicated in Figs. 15 and 16, each compound has an intrinsic Fermi level pinning energy, whereby attempts to dope past that level start producing intrinsic defects that halt further doping. Often, an intentional *n*-type pinning level is associated with spontaneous production of acceptors (*electron killers*) such as cation vacancies, and low-valent anti-site defects, whereas *p*-type pinning level is associated with spontaneous production of *hole killers* such as anion vacancies and some high-valent anti-site defects.

Second, by shifting the Fermi level, doping can destabilize the undoped crystal structure and stabilize another structure type. For example, the 2*H* polytype of transition metal dichalcogenides can change to the 1*T* polytype once the Fermi level is raised^{199,200} or Wurtzite vs. Zinc blende phase transition in GaN due to doping.²⁰¹ The transformed structure may have different doping tendencies.

Third, elevating the Fermi level can lead to the occupation of predominantly anti-bonding levels, thus destabilizing the structure in favor of another one which, alas, may not have the target topological band inversion. For instance, the cubic phase of BaBiO₃ is not the ground state and under normal conditions reconstruct to monoclinic phase. When the lower energy monoclinic system is doped, the resulting system becomes a trivial insulator without band inversion^{82,83}. Similar behavior is observed in BaBiO₂F, where the predicted cubic phase is highly unstable (by 285 meV/atom) with respect to the decomposition to Bi₂O₃, Ba₂Bi₂O₅, and BaF₂.⁸²

These examples indicate that a valid prediction of whether a target position of Fermi level is realizable could benefit from a total energy calculation of the system with shifted Fermi level, examining its structural stability.

5.4 "Doping rules" and "designer dopants": Another way of looking at the pinning energies in Fig. 15 and 16 leads to the formulation of Pauling-esque "doping rules" that can help us navigate rationally throughout the Periodic Table of doping. For example, we see from Fig. 16 that compounds with low energy CBM (high bulk electron affinity) can be generally doped by electrons before electron killing structural defects set in, whereas compounds with high energy VBM (low bulk work function) can be readily doped by holes, before hole killing structural defects form. That n-type doping is enabled more readily in compounds with low energy CBM (large electron affinity), such as many oxides and sulphides where low lying cation s orbitals form the CBM, whereas p-type doping is enabled more commonly in compounds with high energy VBM (i.e., compounds with large Z anions such as tellurides or antimonides) is, in fact, known in ordinary insulators, but not sufficiently explored in more contemporary Quantum Materials. A word of caution on generalizing such rules: We note that the VBM is not necessarily anion p-like, which is common for traditional oxide insulators. For example, in rocksalt CoO, FeO, and ABO₃ perovskites with early transitional 3d metals such as YTiO₃ and LaVO₃, the VBM is orbitally metal d-like, so the nature of the structural defects that halt p-type doping may be different.

This type of understanding of doping bottlenecks can lead to the selection of compounds that can circumvent doping bottlenecks. Oxides are often difficult to dope because doping can create spontaneously structural defects that negate the intentional doping. For example, in the $A^{3+}{}_2B^{2+}O_4$ spinels, the substitution of B^{2+} -on- A^{3+} (low-valence cations on a high valence cation site) forms a hole-producing acceptor level $\varepsilon(0/-)$. However, the formation of the opposite A^{3+} -on- B^{2+} anti-site creates a hole-killer donor $\varepsilon(+/0)$. The latter defect would normally halt intentional p-type doping. But if one can identify a compound where the said anti-site donor level is not located in the band gap, but rather in the valence band, the said compound could be doped p-type without fear of compensation by the donor anti-site. An exciting strategy will be to search for compounds where the opposing ("killer") defect transition level lies outside the band gap. For example, Paudel et al. ⁸⁹ established that in Co₂ZnO₄ (Fig. 12b) the donor transition level $\varepsilon(+/0)$ lies below the VBM, so in this case intentional p-type doping does not encounter opposition. This was indeed verified by Perkins et al. ⁹⁰ showing that the p-type doping could be

increased significantly by (i) increasing of Zn²⁺ concentration (via nonequilibrium growth) thus raising acceptor anti-site concentration and by (ii) inducing the "inverse spinel" phase to maximize divalent cations on octahedral site, without fear that donor anti-sites will compensate the acceptors because the former are electrically inactive. Such examples illustrate the option of "designer doping" based on understanding of the limiting mechanisms.

5.5 Doping by non-stoichiometry: The half-Heusler compounds are known for their natural off-stoichiometry and, apparently independently, are also known for being naturally doped. We have used the compounds ZrNiSn and ZrPtSn as prototype systems to illustrate the doping principles in Sec. 4. The calculations of chemical potentials (Fig. 8) and defect formation energies (Fig. 9) showed the abundant low formation energy defects (e.g., Ni interstitial being an electron producing donor in ZrNiSn), resulting in free carrier concentration (Fig. 11) being ~10¹⁹ cm⁻³ and ~10¹⁸ cm⁻³ in ZrNiSn and ZrPtSn, respectively. Indeed, the compounds containing 3d elements in the B position (ZrNiSn) is naturally B-rich and n-type⁷³, whereas the compounds containing 5d elements in the B position (ZrPtSn) is often C and A element-rich and p-type⁹⁵.

Understanding this type of connection between natural, non-Daltonian off-stoichiometry and doping tendencies might be particularly interesting in classic topological insulators, such as Bi₂Se₃²⁰² that tend to be off-stoichiometric (Se-deficient) and are also known to have their Fermi level located within the conduction band. This makes them practically bulk metals instead of the intended (topological) insulators where the Dirac cones are ideally supposed to be in the band gap. However, defect calculations²⁰³ showed that this specific natural off-stoichiometry is the *cause* of being also electron-rich, and suggested artificial, designer doping to counter this tendency.

5.6 Symmetry lowering by spontaneous defect formation can destroy exotic topological features: Spontaneous formation of vacancies could alter the electronic structure, doping the material and thus displacing the Fermi level to a region that no longer has the exciting properties of the original structure.

The generic electronic structure illustrated in Fig. 1a corresponds to a metal with Fermi level in main conduction band; however, unlike more innocent-looking metals, this electronic configuration has a significant "internal band gap" below the CBM, opening the possibility for an energy-lowering electronic instability that would create a split-off band inside the internal gap (Fig. 1b). We have seen that this is the case for LaMnO₃ (Fig. 5b). The p-type analogue, where the initial state has E_F inside the principal *valence band*, is tetrabarium tribismuth Ba₄Bi₃ in space group 220. The fact that, in this configuration, E_F is inside the principle valence band²⁹ indicates that this material is missing electrons. The band structure in the metallic state has a special 3-fold and 8-fold fermions below the Fermi level²⁹, a consequence of specific non-symmorphic symmetry existing in the space group 220. This unusual band symmetry is, in fact, a recently predicted unconventional quasiparticle²⁹ that remarkably has no analogy in particle physics, having created recently significant interest. However, DFT calculations⁸² showed that the creation of Bi vacancy is rewarded chemically by lowering the energy of this crystal — it releases electrons that fill the missing electron slots in the valence band. Alas, this predicted exothermic process removes the original lattice symmetry that was predicted²⁹ to create the exotic quasiparticle. While it is entirely possible that the new lattice structure would have another (perhaps mundane) topological symmetry, the original exotic quasiparticle symmetry is gone.

5.7 The coexistence of transparency and conductivity as a special form of doping with impunity: In the physics of quantum materials, there are rare compounds that exhibit coexistence of often mutually exclusive properties of high conductivity (usually common only in opaque metals) and optical transparency common (usually in widegap insulators). Historically, such compounds were realized by heavy doping of wide band gap insulators, e.g., p-doping of $CuAlO_2^{64}$ and $Cr_2MnO_4^{65}$ or n-doping of $In_2O_3^{66}$ and $In_2O_3^{66}$ and $In_2O_3^{66}$ and $In_2O_3^{66}$ and $In_2O_3^{66}$ and $In_2O_3^{66}$ and $In_2O_3^{66}$ are considered above, not all insulators can be successfully doped. Only if the n-type pinning energy is above the CBM, the systems can be successfully doped n-type and be a potential transparent conductor. If the p-type pinning energy is in the valence band, the system can be successfully doped p-type.

Recently, Zhang et al.¹⁵⁶ demonstrated an alternative approach to design the novel transparent conductor by starting from the intrinsic degenerate gapped metals (e.g., schematically shown in Fig. 1a) and trying to make it transparent. This approach has been later experimentally demonstrated for SrVO₃ and CaVO₃. ¹³⁶ The advantage of such methods lies in the possibility to have ultra-high free carrier concentrations (e.g., over 10¹⁹ cm⁻³) as well as avoid the complex process of doping. Moreover, owing to free carriers in the conduction or valence band, the properties of such unique systems can be tailored via controllable non-stoichiometry, meaning that specific transparency, conductivity, and phase stability can be selected by zooming to specific chemical potentials (growth conditions). The point is that compounds that have Fermi level in the principal conduction band can have the spontaneous formation of acceptor vacancies due to decay of conducting electrons to the acceptor level (compare Fig. 1a with Fig. 1b). Eventually, this ability can lead to violating Daltonian stoichiometry and formation of nonstoichiometric compounds having a large concentration of acceptor vacancies, which in the concentrated limit can condense into ordered crystallographic arrays¹⁵⁷. For instance, in Ba_INb_mO_n family of compounds, the set of 1:2:6, 3:5:15, 5:4:15, 7:6:21, 7:8:24, 9:10:30, and 26:27:81 ordered vacancy compounds has been found. 157 Moreover, each of such compounds is stable with respect to decomposition to competing phases and has a specific value of free carriers and own optical properties. This discovery thus demonstrated how nonstoichiometry can be an intrinsic effect of a compound and not a growth artifact and might have a direct effect on symmetry-enabled quantum properties.

5.8 Electronic impurities: Polarons and split-off in-gap intermediate bands: The traditional view of doping was atomistic and based on the notion that an impurity I substituting a host atom H creates a perturbation ΔV_{imp} =V(I)-V(H). When the magnitude of such perturbation exceeds a threshold value, an impurity level would form within the band gap region. This atomistic picture, anchored in the pioneering Greens function model of Koster and Slater⁹⁶ and its extension to 3D semiconductors by Hjalmarson et al.⁹⁷ directed the field of impurity doping to consider atomistic constructs such as I vs. H size mismatch, electronegativity mismatch, etc. It was noted, however, that such doping levels could form inside the band gap, just as a pure electronic event without a substitutional impurity atom that is integrated into the lattice. This can be achieved by introducing carries without the impurity being strongly interacting or even present, such as in photodoping, modulation doping, gating, or by creating a weakly coupled *interstitial* impurity (Li, H) that gets ionized without being integrated into the lattice structure. The two leading categories of electronic impurities include (a) polarons (e.g., electron polaron in edoped TiO₂⁹⁸⁻¹⁰⁰ or hole polaron in h-doped SrTiO₃ ^{6,201}) whereby a localized state is formed in the gap such as Ti³⁺ state with wavefunction localized on *single* reduced cation Ti site, and (b) formation of split-off in-gap electron or hole intermediate *bands* such as in YTiO₃ and LaTiO₃. These two classes will be discussed next.

(a) Electronic perturbations leading to the formation of polaron state: This is illustrated by interstitial Li in monoclinic TiO_2 (SG: 12) where each Li is donating an electron to the Fermi sea. This electron is trapped by Ti converting one $Ti^{4+}(d^0)$ into $Ti^{3+}(d^1)$, thus resulting in the formation of an occupied in-gap state (Fig. 17a,b). A similar example of "hole impurity" can be illustrated by the hole polaron in $SrTiO_3$.^{6,201}

One of the main failure modes of low mobility in oxides is the spontaneous formation of polarons associated with local lattice deformation. 204 Yet, for a long time, it has been impossible to forecast by DFT which oxides have the propensity to self-trap polarons and which do not. The reason being is the built-in tendency in the standard DFT XC functionals to lower the total energy as wavefunctions spread out, a tendency apparent in the *downward* bowing of the total energy with occupation number. New developments in DFT now permit systematic calculation of polaron binding energy²⁰⁵, thus affording rational selection of suitable oxides that do not impede mobility by forming (small) polarons. The method called the "Cancellation Of Non-Linearity" (CONL) eliminates or at least reduces the self-interaction error in conventional DFT and recovers the linear behavior of electron total energy versus occupation number, fulfilling the Koopmans' theorem. The method is extremely efficient, 1000 times faster than the hybrid functionals, but has the power to correctly predict unbound hole polarons in Rh₂ZnO₄ ²⁰⁶ and self-trapped polarons associated with O-p in TiO₂ ²⁰⁷, and was recently used to screen polaron binding energy in ternary

Mn(II) oxides⁶⁵. The CONL correction is done by adding an onsite electron potential on certain *lm*-decomposed orbitals on top of the DFT+U framework. The electron state potential for electron doping is

$$V_e = \lambda_e (p_{m,\sigma}/p_{host} - 1), \tag{4}$$

where $p_{m,\sigma}$ and p_{host} denote the target hole occupation of the m sublevel of spin σ and the target hole occupation of the host material without doping. The constant λ_e is determined by requiring the Koopmans condition, i.e., that the difference in total energies for N and N-1 electrons will equal the respective eigenvalue, thus obeying the generalized Koopmans condition. Without this term, ordinary DFT tends to lower its total energy when orbitals $spread\ out$ (causing universal instability of polarons), just the reverse of Hartree-Fock (HF) theory that lowers the energy when orbitals become $more\ compact$ (causing universal stabilization of polarons). This is the reason that a judicious mix of DFT and HF (as realized by the hybrid functional approach) generally gives reliable polarons.

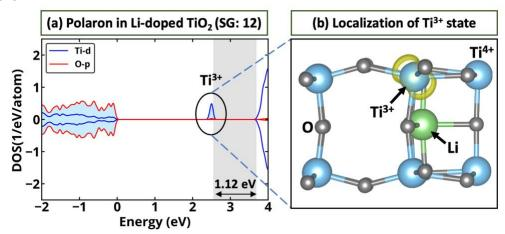


Figure 17. Formation of localized polaron states in monoclinic TiO_2 (SG: 12) as a result of doping. (a) Doping of monoclinic TiO_2 (SG: 12) by Li resulting in the formation insulator with an electron-trapped state. (b) The wavefunction squared corresponding to the localized in-gap state showing that Li doping resulted in the formation of a reduced Ti^{3+} state localized on a single Ti atom. Occupied states are shadowed in light blue. The band gap of the system (shown in silver) ranges from the valence band to the lowest energy unoccupied level. The figure is redrawn using data from Ref. ⁹⁹.

(b) Electronic perturbation leading to the formation of a split-off in-gap intermediate band with trapped carrier: A related case of electronic impurity that involves the formation of a full band (not just a small cluster of ions as in a polaron) called a split off in gap band is illustrated in Fig. 18a. Whereas the paragraphic LaTiO, and VTiO.

in a polaron) called a split-off in-gap band is illustrated in Fig. 18a. Whereas the *nonmagnetic* LaTiO₃ and YTiO₃ described by naïve DFT with all 3d ions being equivalent, thus predicting a (false) metallic state, the real paramagnetic state (where each 3d ion can have a different local moment, all adding up to zero⁴¹⁻⁴³) results in the formation of in-gap states. Indeed, the insulating nature of both compounds with distinct in-gap states is known experimentally. The analysis of wavefunction squared corresponding to the in-gap states demonstrates that these states are localized on metal sublattice and hence can be discussed as Ti³⁺ (Fig. 18b). The perturbation inducing such localization can be illustrated by the difference of Hartree potentials for supercells having in-gap state and not having in-gap state, indicated symbolically as $\Delta V_{elec} = V(Ti^{3+}) - V(Ti^{4+})$, i.e., same atoms with different electron distribution. Indeed, as Fig. 18c shows, this electronic perturbation – the difference between the Hartree potentials of the paramagnetic and nonmagnetic phases computed for the same (unrelaxed) supercell—demonstrates a clear driving force for electronic symmetry breaking, in remarkable analogy with atomic impurities where the difference between host and impurity potentials $\Delta V_{imp} = V(I) - V(H)$ creates a split-off state in the gap. In addition to the split-off state that contains a trapped electron, there are split states trapping holes in undoped YNiO₃ and SrBiO₃.⁵³

Interestingly, unlike insulating LaTiO₃, YTiO₃, and YNiO₃, the compound SrVO₃ being a degenerate gapped metal with Fermi level in conduction band stays as a metal even in paramagnetic calculations¹⁶³. The reason is that it is stable in the cubic phase (as hinted by its close to unity Goldschmidt factor) and as such does not have octahedral rotations that could otherwise open the gap. These results thus further imply that structural symmetry breaking is an essential part of band gap opening in ABO₃ perovskites as has also demonstrated by Varignon et al. ^{42,43}

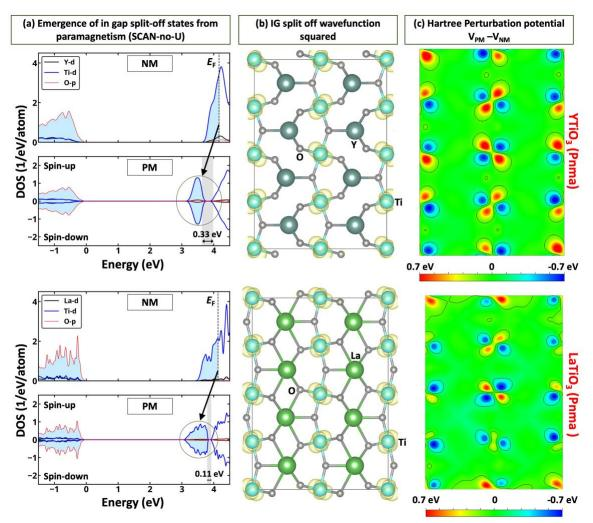


Figure 18. Formation of split-off in gap intermediate band trapping electrons in the paramagnetic YTiO₃ and LaTiO₃ using SCAN-no-U. (a) Density of states for Pnma paramagnetic (PM) YTiO₃ and LaTiO₃ showing the appearance of in-gap states when local magnetic moment is allowed as compared with nonmagnetic (NM) approximation. Occupied states are shadowed in light blue. (b) Wavefunction squared corresponding to the in-gap (IG) states. (c) Perturbation of electrostatic potential computed as the difference of Hartree potentials for paramagnetic and nonmagnetic systems having the same internal structures plotted for (010) plane of the 160-atom supercell. The band gap is shown in gray. SG denotes the space group number.

(c) The analogy between split-off bands in symmetry-broken DFT and split-off states in correlated models of Mott insulators: We have seen in Figs. 3, 4, 5, and 18 the illustration of how metallic electronic structure is transformed under the effect of some "electronic perturbation" such as V_{elec} into a reconstructed electronic structure where the broad initial metallic states create a split-off state. In Figs. 3 and 18, allowing for metal atoms to have local magnetic moment results in band gap opening and formation of empty split-off hole-trapping band for YNiO₃ and occupied spit-off electron-trapping bands in YTiO₃ and LaTiO₃. Similarly, energy lowering

disproportionation and pseudo-Jahn Teller Q_2^+ distortion causes the band gap opening and formation of electron-trapped split-off states in SrBiO₃ (Fig. 4) and LaMnO₃ (Fig. 5), respectively. These split-off states appearing in mean-field (but symmetry broken) DFT are reminiscence of the split-off states described by Sawatzky et al.²² in the language of strongly correlated physics (Fig. 19). Doping of normal semiconductors (compounds, where the valence band is defined usually by ligand p states and conduction band minimum is metal s-like) will result in a simple shift of Fermi level, e.g., adding electrons will place Fermi level inside the conduction band, while hole doping will result in Fermi level being inside the valence band but no split-off states. This semiconductor behavior is the commonly seen in previous DFT calculations of doping semiconductors.^{63,190} Fig. 19 Illustrates further that bands composed of metal d electrons—such as Mott-Hubbard insulators or charge transfer insulators (e.g., compounds with VBM defined by ligand p states and the conduction band edge by metal d states) will split state of the conduction band into the gap in response to electron doping. This is analogous to DFT results illustrating electron split-off bands in Fig. 18 for LaTiO₃ and in YTiO₃ or for Li-doped TiO₂ in Fig. 17. It is evident that symmetry broken, mean-field DFT describes the same phenomenology of split off states attributed previously exclusively to dynamic correlation.

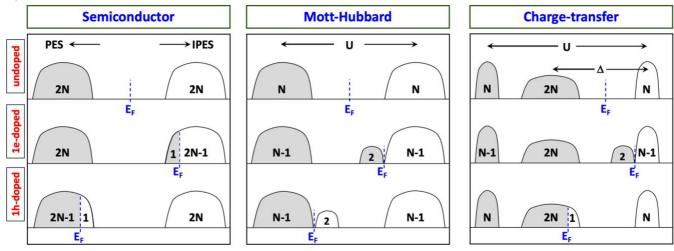


Figure 19. Model Hamiltonian expectation of the consequences of doping semiconductor (e.g., VBM and CBM are defined by p states and s states, respectively), or doping Mott insulator (e.g., both VBM and CBM are defined by d states), or doping charge transfer compounds (e.g., VBM and CBM are defined by p states and d states, respectively). Split-off bands are indicated. The on-site repulsion, charge-transfer energy, photoemission, and inverse photoemission are labeled as U, Δ , PES, and IPES, respectively. The figure is redrawn from Ref.²².

5.9 When isolated localized insulating polarons coalesce into a percolating network: (a) Polarons can lead to real doping by forming a percolating network: Localized polarons promote insulating behavior unless they can percolate to form a continuum. Using DFT with Eq. (4), Liu et al.²¹² observed that DFT calculations of n-type doping of the Nd₂CuO₄ Cuprate superconductor at a low doping concentration of 6.25% (Fig. 20a), predicted an insulating phase due to the formation of an electron polaron with energy in the band gap, localized on the Cu site and accompanied with local lattice distortion. The wavefunction of this intermediate band is localized, and at this low concentration it does not percolate to overlap other similar states (Fig. 20b,c). When the doping concentration reaches 12.5% (Fig. 20d), the Cuprate becomes a band conductor with substantial polaron overlap (Fig. 20e,f). These findings are in qualitative agreement with the conductivity measurement of Ce-doped Nd₂CuO₄ and Pr₂CuO₄, showing a semiconductor-metal–superconductor transition at ~14% n-type doping concentration^{213,214}. This illustrates how polarons (intermediate bands that are localized) can form a doping agent of a host compound and creates an insulator-to-metal transition as a function of concentration.

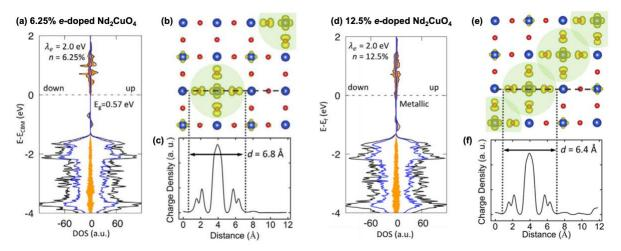


Figure 20. Density of states (DOS) (black) and projected DOS of O and Cu (orange and blue, respectively) of Nd_2CuO_4 for (a)-(c) 6.25% and (d)-(f) 12.5% electron-doping. Charge density for the highest occupied states below E_F for(b) 6.25% and (c) 12.5% electron-doping showing polaronic localization (green circles). At low doping concentration, the system is an insulator with DFT band gap energy of 0.57 eV, while for the higher doping concertation the polaronic states overlap, resulting in a metallic system. (c,f) One-dimensional charge density along the dotted line with corresponding polaron diameters for different doping concentrations. The figure is reprinted with permission from Ref. ²¹², Copyright (2018) by the American Physical Society.

(b) Can creation of vacancies having local magnetic moments lead to collective ferromagnetism in common nonmagnetic insulators? The scenario of polaron percolation forming a conductive state can also occur for localized impurity states. This subject arose because of the prospect of magnetism due to doped vacancies in nonmagnetic oxides, i.e., magnetism without magnetic ions. 102-108 Consider, for example, a charge-neutral cation vacancy in divalent monoxides such as MgO and CaO: it supports a two-hole defect center, whereas the singly negative vacancy has one hole in the gap level, and a doubly negative vacancy has a fully occupied level without holes. Likewise, the cation vacancy in four-valent oxides such as HfO₂ creates a four-hole center for the chargeneutral vacancy and a fully occupied level for the quadruple negative V_{cation}. The open shell charge states may give rise to local magnetic moments. The question is whether the vacancy-vacancy interactions of centers with local moment can lead to collective ferromagnetism as perceived in Ref 102-108. This suggestions has been examined by Osorio et al for CaO¹¹⁰ and for HfO₂.¹⁰⁹ In CaO, the isolated charge-neutral vacancy V⁰(Ca) has a local magnetic moment due to its open-shell structure. The ferromagnetic vacancy-vacancy pair interaction can be calculated by DFT by contrasting the total energy of structures having two vacancies separated by distance R with the total energy of two isolated vacancies. It turns out that in CaO this V-V interaction extends only to four neighbors or less. 110 To achieve magnetic percolation on a fcc lattice with such an interaction range one needs a minimum of a concentration 1.8×10²¹ cm⁻³. Total-energy calculations for CaO¹¹⁰ show, however, that due to the high vacancy formation energy even under the most favorable growth conditions one cannot obtain more than 0.003% or 10¹⁸ cm⁻³ vacancies at equilibrium, showing that a nonequilibrium vacancy enhancement factor of X 1000 is needed to achieve collective magnetism in such systems. Similarly, it was previously noted theoretically¹⁰⁴ that chargeneutral Hf vacancies in HfO₂ have partially occupied electronic levels, and thus the vacancies can carry a nonvanishing local magnetic moment. DFT total energy calculations ¹⁰⁹ indicated that pairs of such vacancies interact ferromagnetically if they are separated by up to third-neighbor distance. One might then inquire if such vacancies can lead to collective ferromagnetism. By calculating the energy required to form such vacancies in HfO2 as a function of the chemical potential and Fermi level, it was possible to compute, as a function of growth temperature and oxygen pressure, the equilibrium concentration of those vacancies that have a local magnetic moment. This shows that under the most favorable equilibrium growth conditions the concentration of Hf vacancies does not exceed 6.4×10¹⁵ cm⁻³ (a fractional composition of 2×10⁻⁷%). Ref.¹⁰⁹ gives the (Monte Carlocalculated) percolation thresholds of various lattices symmetries as a function of the percolation radius of the interaction. Using such universal percolation graphs, it turns out that the minimum Hf vacancy concentration needed to achieve wall-to-wall percolation in the HfO_2 lattice, given the range of the magnetic V(Hf)-V(Hf) interaction extending to five neighbors is $x_{eq}=13.5\%$ under the most favorable growth conditions. Thus, itinerant ferromagnetism can be established only if one beats the equilibrium Hf vacancy concentration during growth by as much as eight orders of magnitude.

5.10 Electronic defects: Antidoping of polaron-like states: In systems that already have a polaron or a split-off intermediate band one might wonder how would such electronically induced states behave if deliberately doped by added carriers. While traditional electron (hole) doping shifts the Fermi level to the conduction (valence) band, some quantum materials can also exhibit a very unusual type of doping ("antidoping"). This occurs in bulk compounds that already have a split-off intermediate band that traps carriers; such split-off bands are often mistaken for proper valence band (if occupied; see Fig. 18 for YTiO₃ and LaTiO₃ as an example) or conduction band (if empty; see Figs. 3 and 21 for YNiO₃ as an example). Doping such systems n-type (p-type) will results in shifting the previously *unoccupied* intermediate band (*occupied* intermediate bands) to the principal valence (conduction) band¹¹¹⁻¹¹⁸ just in the reverse direction of traditional doping. In the concentrated limit, such doping results in band gap opening and increase of resistivity. Liu et al.¹¹⁶ have recently demonstrated that *electron* antidoping is a general effect that can be observed in the family of compounds having (i) unoccupied intermediate bands that (ii) contain trapped holes, i.e., usually localized on the ligands. For instance, YNiO₃ is predicted to be a compound that can show antidoping behavior. ¹¹⁸ This compound has a hole trapped intermediate band, which is localized on both Ni and O atoms (Fig. 21a,b). Upon doping of YNiO₃ by 1e per Ni, the previously structurally and electronically inequivalent Ni atoms (Fig. 21b) become identical to each other (Fig. 21c), and band gap opening is observed.

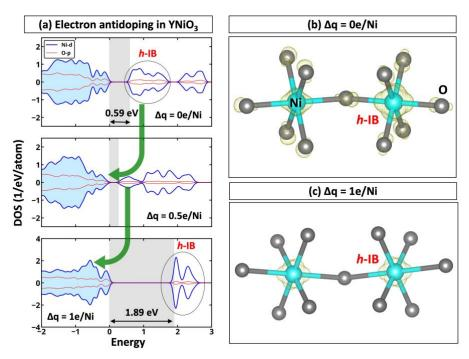


Figure 21. Electron antidoping in YNiO₃. (a) Density of states for undoped and electron-doped YNiO₃ for different doping concentrations. Wavefunction squared of the hole-trapped intermediate band (h-IB) shown in yellow for (b) undoped and (c) 1e/Ni-doped YNiO₃. Doping the system by 0.5e/f.u. shifts a part of the h-IB towards the principal valence band, as illustrated by the green arrow. Doping YNiO₃ by 1e/f.u results in the band gap opening. The band gap of the system is shown in silver. Occupied states are shadowed in light blue. The figure is reprinted with permission from Ref. 118 , Copyright (2020) by the American Physical Society.

Hole antidoping is predicted instead in compounds having electron trapped intermediate bands usually localized on reduced cations. This behavior is demonstrated on the example of $Ba_2Ti_6O_{13}$ (see Fig. 22), which is an insulator with in-gap states occupied by 2e/f.u. Hole doping of this compound results in oxidation of the reduced cation (e.g., transformation of Ti^{3+} to Ti^{4+}), resulting in band gap opening at certain doping concentration, e.g., when all reduced cations are converted. In general, the hole antidoping is expected for early transition or rare earth metal oxides having composition weighted formal oxidation state larger than zero. ¹¹⁸ While antidoping is a relatively new discovery, from the fundamental perspective, it complements the textbook understanding of doping chemistry, which can be used to design new multifunctional materials that can accumulate large concentration of free carriers and whose properties can be governed via controllable doping.

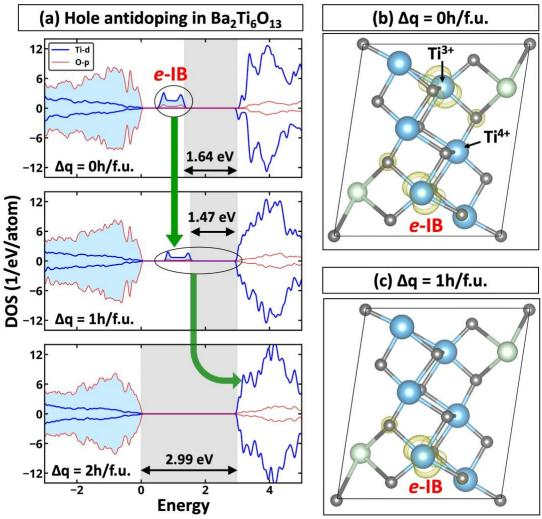


Figure 22. Hole antidoping of Ba₂Ti₆O₁₃. (a) Density of states of pure and hole-doped Ba₂Ti₆O₁₃. Adding the hole to the system converts a single reduced "Ti³⁺" to "Ti⁴⁺", reducing the population of the electron-trapped intermediate band (e-IB) by moving the doped bands to the principal conduction band as illustrated by the green arrow. The further hole doping results in band gap opening. The wavefunction squared of the e-IB is shown in yellow for (b) the undoped and (c) 1h/f.u. doped Ba₂Ti₆O₁₃. Ti, O, and Ba atoms are marked by light blue, gray, and light cyan, respectively. The band gap of the system is shown in silver. Occupied states are shadowed in light blue. The figure is reprinted with permission from Ref. ¹¹⁸, Copyright (2020) by the American Physical Society.

5.11 The presence of polarity in films can change the thermodynamics of defects and doping: One of the exciting developments in quantum materials has been the observation of 2DEG at interfaces of bulk insulators: At a critical

thickness of LaAlO $_3$ grown on top of SrTiO $_3$, interfacial 2DEG is observed, despite the fact that the two components of the heterojunction are insulators in bulk. LaAlO $_3$ is a polar structure that consists of alternating (LaO) $^+$ –(AlO $_2$) layers. Whereas bulk LaAlO $_3$ has a large formation energy of oxygen vacancies 215 , making the concentration of oxygen vacancies V(O) in bulk very low, the polarity of LaAlO $_3$ film reduces the formation enthalpy (Eq. (1)) of oxygen vacancies, so that above a critical film thickness this energy vanishes. Application of defect theory to surfaces showed that the formation energy Δ H of the surface vacancies decreases linearly as the film thickness of LaAlO $_3$ increases. The surface oxygen vacancy has its donor levels located energetically above the SrTiO $_3$ conduction band minimum; the ionized vacancy electrons are then swept by the intrinsic field to the interface. Thus, it is the polarity that triggers thermodynamically the spontaneous formation of certain defects that, in turn, cancel the polar field induced by the polar discontinuity. The ionization of the spontaneously formed surface oxygen vacancy, rather than the defect-free band bending, is responsible for the conductivity and magnetism at the interface. This dependence of defect formation energy on polarity, as well as the existence of any other surface donors with transition energy above the CBM of the underlying heterojunction partner (SrTiO $_3$), offers yet another knob for controlling (interfacial) doping of quantum materials.

5.12 Interstitial hydrogen doping leads to a universal doping pinning level: Doping of organic solids is traditionally done by introducing interstitial alkali metals⁸⁻¹⁰ that shed their valence electrons if the alkali outer s level lies above the host CBM, creating free electrons. In the inorganic world, this has been done by hydrogen insertion^{11,15,16}. In most cases, hydrogen forms an interstitial impurity in such systems and can exist in three charge states H⁺, H⁰, and H⁻. Considering the H formation energy vs. parametric Fermi level (Fig. 23a), one sees that the charge transition level $\varepsilon(+/-)$ involve a two-electron jump from H⁺ to H⁻, known as an Anderson Negative U system²¹⁸. The interesting observation 12 is that this $\varepsilon(+/-)$ level occurs in some host compounds above their CBM, thus instilling electron conductivity, as in SnO₂ and ZnO^{11,16}, whereas in other compounds $\varepsilon(+/-)$ occurs in the band gap as a deep level, leaving the system insulating. Kilic and Zunger generalized 12 such observations by calculating $\varepsilon(+/-)$ for a few compounds by DFT, noting that if the VBM and CBM band edges of different compounds are approximately aligned with each other using the accepted band offset values (Figs. 15 and 16), then $\varepsilon(+/-)$ tends to stay constant in different materials when refereed to this common reference point (Fig. 23b). This "universal" doping pinning level E_{pin} was generalized by van de Walle and Neugebauer¹³ to include more compounds (Fig. 23c). This principle, analogous to the pinning concept predicted in Fig. 15 and 16 separated hydrogen dopable compounds into two groups: the one where interstitial hydrogen impurity is expected¹² to forms a donor such as SnO₂, CdO, ZnO, Ag₂O, HgO, CuO, PbO, PtO, IrO₂, RuO₂, PbO₂, TiO₂, WO₃, Bi₂O₃, Cr₂O₃, Fe₂O₃, Sb₂O₃, Nb₂O₅, Ta₂O₅, FeTiO₃, and PbTiO₃, whose conduction band minimum lie below this E_{pinn}, i.e., will become conductive once hydrogen is incorporated into the lattice. Conversely, materials such as MgO, BaO, NiO, SrO, HfO₂, and Al₂O₃, whose CBM lie above this pinning level, will remain non-conductive. Van der Walle and Neugebauer¹³ extended this result to III-V semiconductors (Fig. 23c), finding that hydrogen does not dope Si, SiC, AlN, GaN, GaP, InP, GaAs but would dope InN n-type and, GaSb and InSb both p-type. The realization of the existence of the interstitial dopant pinning level unifies knowledge in organic and inorganic systems and might find application in novel quantum materials when certain doping type is sought.

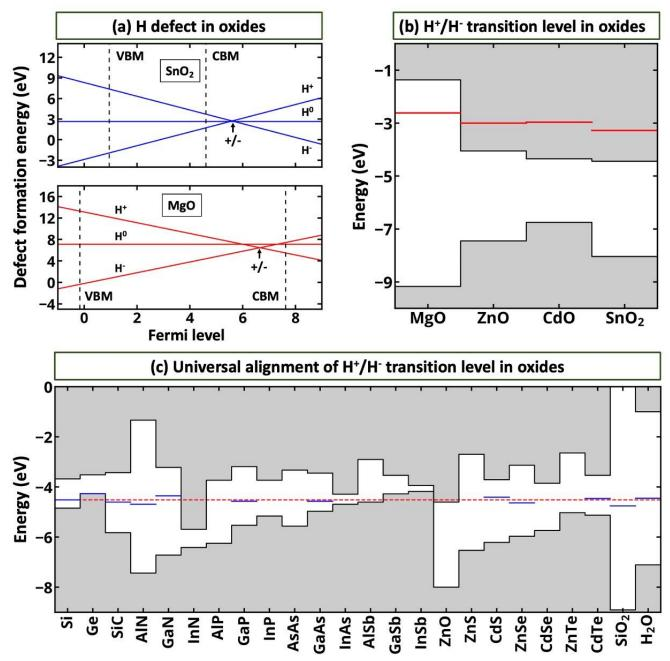


Figure 23. (a) Formation energy of interstitial hydrogen in SnO_2 and MgO as a function of the Fermi level. (b) H⁺/H⁻ transition level for different oxides presented with respect to their band offsets. The figure is redrawn from Ref. ¹². (c) Band offsets and alignment of H⁺/H⁻ transition level for different oxides. The figure is redrawn from Ref. ¹³.

6. SUMMARY AND CONCLUSIONS

The "modern theory of doping" has been developed over the past years in the sub-field of semiconductor physics, where a long history of focused experimental studies propelled by the rapidly growing electronic and photonic technologies has provided detailed experimental data to be theoretically explained. The emergence of "Quantum Materials", where uniquely quantum interactions between the components produce specific behaviors, is now pointing attention to a range of doping-related phenomena associated with different chemical classes, including ternary and multinary wide-gap oxides containing open-shell d electrons, or heavy element

compounds. The electronic structure of undoped 3d oxides has been traditionally described by "highly correlated" methods based on the central role of on-site interelectronic repulsion in a symmetry-preserving picture. This view was motivated in part by the perceived failure of mean-field like (i.e., featuring a single effective potential in the underlying Schrodinger equation) density functional theory. Such failures motivated the introduction of dynamic electron-electron correlation in a symmetry-preserving picture, as an essential, enabling ingredient in treating such compounds. A more recent examination (summarized in Sec. 3) showed that the DFT that was said to fail was based on the smallest number of possible magnetic, orbital, and structural degrees of freedom, i.e., a rather naïve (N) version of DFT. It turns out that the N-DFT methodology is not all that actual DFT can do, and there are avenues for removing the constraints on N-DFT other than disposing of DFT altogether. Examinations of what are the minimal, enabling physics concepts needed to understand the trend in the properties of undoped 3d oxides across the Periodic Table suggests that mean-field-like DFT, with energy lowering spin- and space- symmetry breaking, (Sec. 3) is sufficient. This approach requires that one use DFT with large unit cells and symmetry unrestricted wavefunctions so that different symmetry breaking modalities able to lower the total energy are allowed. This leads to systematic understanding in terms of structural, orbital, and magnetic symmetry breaking, all sanctioned by the DFT, mean-field framework, without appeal to dynamic correlation. This includes specifically effects previously described in the highly correlated literature as exclusively enabled by dynamically correlated physics, absent in the view of this literature from DFT (actually, from naïve density functional theory (N-DFT)). The exceptions to this success pertain to physical phenomena where explicit multiplets survive covalency, as is the case for in-gap d-d transitions in wide-gap d-electron compounds, or heavy, f-electron metals showing the Kondo overlap of multiplets with band states. The current work reviewed here on doping 3d oxide and other quantum materials is therefore largely based on symmetry, spin, and space unrestricted DFT, using large supercells, allowing various forms of atomic displacements or spin organizations.

Many of the phenomena encountered in doping quantum materials fly in the face of a few naïve expectations based on experience with doping Si or Ge. It turns out that the quantum materials are not "electronically rigid", when doped, but instead are capable of rearranging structurally in Le Chattelier-like response to the introduction of carriers. In other words, doping creates antibodies for doping, thereby limiting the range over which the Fermi level can be tuned by doping (Sec. 5.1). In the old days, it was believed that wide-gap insulators cannot be doped at all. It now appears that many of those that can be doped but can do so only one way—either by electrons (ntype) or by holes (p-type), demonstrating a fundamental asymmetry (Sec. 5.2). Indeed, both the self-regulating (homeostasis like) response, creating structural defects with opposing charges to those intended in deliberate doping, as well as doping induced phase transitions can limit the range where Fermi energies can be tuned with impunity (Sec. 5.3). Interestingly, the understanding of such trends led to the development of Pauling-esque rules that systematize such as "doping rules", suggesting strategies for "designer doping" (Sec. 5.4). Deviations from the ideal expectation of perfect Daltonian stoichiometry are not only systematic but also lead to "natural doping" (Sec. 5.5), destroying important quantum properties (Sec. 5.6) or offering control of the generally contraindicated functionalities of transparency and conductivity, much needed in optoelectronics (Sec. 5.7). An interesting development in this regard is that in addition to the traditional atomic doping, (i.e., by impurities creating a perturbation potential $\Delta V_{imp} = V(I) - V(H)$), one can recognize *electronic impurities* whereby say, the Ti⁴⁺(d⁰) would electronically reconstruct into $Ti^{3+}(d^1)$, creating an electronic perturbation $\Delta V_{elec} = V(Ti^{3+}) - V(Ti^{4+})$, capable of splitting a sub-band from the broad parent conduction band into the band gap region (Sec. 5.8). The creation of deep gap isolated bands trapping carriers (polaron) can dope some Cuprates (Sec. 5.9) or lead to the interesting effect of "antidoping" (Sec. 5.10) whereby doping by electrons (holes) a compound manifesting such in- gap states can shift the Fermi level towards the principal valence band (conduction band), as seen in lithiation of LixFeSiO4, Li_xIrO₃, and in n-type doping of SmNiO₃ and YNiO₃ rather than in the conventional reverse direction. Finally, we note two interesting cases where doping and defect formation can be drastically enhanced by the polarity of the compound, as in spontaneous oxygen vacancy formation in LaAlO₃ associated with the interfacial conductivity of SrTiO₃/LaTiO₃ interfaces (Sec. 5.11), and the emergence of a universal demarcation point $\varepsilon(+/-)$ separating conductive from the insulating effect of doped interstitial hydrogen (Sec. 5.12).

There are numerous challenges in understanding doping in quantum materials associated with the fact that such compounds are generally not electronically rigid, affording instead significant reorganization of both atomic and electronic structure in response to doping. The good news is that electronic structure modalities based on DFT allow the atomic positions, spin configurations, unit cell symmetries to change self consistently, creating a feedback loop between local structure and electronic properties. In contrast, fixed Hamiltonian band structure methodologies such as standard tight binding or other model Hamiltonians lack a feedback mechanism that allows the electronic structure and the crystal or spin structure to affect each other. Instead, the fixed local atomic and spin structure end up deciding the outcome of electronic characteristics uniquely. It is this highly nonlinear feedback characteristic of responsive electronic structure methods (such as DFT) that is at the heart of understanding the peculiarities of quantum materials and their doping, more so than possible electron-electron correlation corrections to a mean-field representation of interelectronic interactions

AUTHOR INFORMATION

Corresponding author

Alex Zunger – Energy Institute, University of Colorado, Boulder, Colorado 80309, United States; Email: alex.zunger@colorado.edu.

Authors

Oleksandr I. Malyi - Energy Institute, University of Colorado, Boulder, Colorado 80309, United States.

Notes

The authors declare no competing financial interest.

Biographies

Prof. Alex Zunger is a condensed matter theorist of real materials at the Energy Institute, University of Colorado, Boulder [group web page http://www.colorado.edu/zunger-matter-by-design]. Ph.D. Tel Aviv University, Israel (Joshua Jortner and Benjamin Englman); Postdoc Northwestern Physics (A.J. Freeman) and Berkley Physics (Marvin Cohen). Recipient of the Rahman Award of the American Physical Society, the (inaugural) "Materials Theory Award" of the Materials Research Society, the John Bardeen award of the TMS, the "Tomassoni Prize" (Italy), the Medal of the Schola Physica Romana, and the Boer Medal for Photovoltaic research. Involved in foundational developments of theoretical methods (exchange-correlation functional, first-principles pseudopotentials, momentum space total energy and plane-wave band theory) in Density Functional Theory, quantum nanostructures, theory of alloys, defects and surfaces in a variety of solid classes, and more recently in materials by design with focus on the Inverse Design approach.

Oleksandr I. Malyi is a solid-state physicist at the Energy Institute, University of Colorado Boulder. He received his Ph.D. in materials science from Nanyang Technological University in 2013. After postdoc training in Singapore and Norway, he joined Prof. Alex Zunger's group as research associate. His main research expertise is in theoretical inverse design of solid-state materials, doping physics, and understanding of materials in general.

ACKNOWLEDGMENT

A.Z. acknowledges with enormous gratitude the collaborations over the years with his post and Research Associates in the research area of doping and defects: Sergey Barabash, Marilia Caldas, Adalberto Fazzio, Hiroshi Katayama-Yoshida, Cetin Kilic, Qihang Liu, Stefan Lany, Ulf Lindefelt, Priya Mahadevan, Jorge Osorio-Guillén, Tula Paudel, Clas Persson, Hannes Raebiger, Vladan Stevanovic, Liping Yu, Zhi Wang, Su-Huai Wei, and Seng Bai Zhang. The work at the University of Colorado at Boulder was supported by the U.S. Department of Energy, Office of Science, Basic Energy Sciences, Materials Sciences and Engineering Division, under Grant No. DE-SC0010467 to the University of Colorado. The *ab initio* calculations of this work used resources of the National Energy Research Scientific Computing Center, which is supported by the Office of Science of the U.S. Department of Energy.

REFERENCES

- (1) Kröger, F. A. "The Chemistry of Imperfect Crystals," North-Holland Pub. Co.;, 1964.
- (2) Schubert, E. F. Doping in III-V Semiconductors; Cambridge University Press, 1993.
- (3) Van Vechten, J. In *Handbook on Semiconductors*; North-Holland, Amsterdam: Amsterdam, 1980; Vol. 3.
- (4) Kamińska, M.; Skowroński, M.; Kuszko, W. Identification of the 0.82-eV Electron Trap, EL2 in GaAs, as an Isolated Antisite Arsenic Defect. *Phys. Rev. Lett.* **1985**, *55*, 2204-2207.
- (5) Look, D. C.; Fang, Z. Q.; Sizelove, J. R.; Stutz, C. E. New As_{Ga} Related Center in GaAs. *Phys. Rev. Lett.* **1993**, 70, 465-468.
- (6) Ueno, K.; Nakamura, S.; Shimotani, H.; Ohtomo, A.; Kimura, N.; Nojima, T.; Aoki, H.; Iwasa, Y.; Kawasaki, M. Electric-Field-Induced Superconductivity in an Insulator. *Nat. Mater.* **2008**, *7*, 855-858.
- (7) Feldmann, S.; Macpherson, S.; Senanayak, S. P.; Abdi-Jalebi, M.; Rivett, J. P. H.; Nan, G.; Tainter, G. D.; Doherty, T. A. S.; Frohna, K.; Ringe, E.et al. Photodoping Through Local Charge Carrier Accumulation in Alloyed Hybrid Perovskites for Highly Efficient Luminescence. *Nat. Photon.* **2020**, *14*, 123-128.
- (8) Kido, J.; Matsumoto, T. Bright Organic Electroluminescent Devices Having a Metal-Doped Electron-Injecting Layer. *Appl. Phys. Lett.* **1998**, *73*, 2866-2868.
- (9) Walzer, K.; Maennig, B.; Pfeiffer, M.; Leo, K. Highly Efficient Organic Devices Based on Electrically Doped Transport Layers. *Chem. Rev.* **2007**, *107*, 1233-1271.
- (10) Parthasarathy, G.; Shen, C.; Kahn, A.; Forrest, S. R. Lithium Doping of Semiconducting Organic Charge Transport Materials. *J. Appl. Phys.* **2001**, *89*, 4986-4992.
- (11) Van de Walle, C. G. Hydrogen as a Cause of Doping in Zinc Oxide. Phys. Rev. Lett. 2000, 85, 1012-1015.
- (12) Kilic, C.; Zunger, A. n-Type Doping of Oxides by Hydrogen. Appl. Phys. Lett. 2002, 81, 73-75.
- (13) Van de Walle, C. G.; Neugebauer, J. Universal Alignment of Hydrogen Levels in Semiconductors, Insulators and Solutions. *Nature* **2003**, *423*, 626.
- (14) Singh, A. K.; Janotti, A.; Scheffler, M.; Van de Walle, C. G. Sources of Electrical Conductivity in SnO₂. *Phys. Rev. Lett.* **2008**, *101*, 055502.
- (15) Estreicher, S. K. Hydrogen-Related Defects in Crystalline Semiconductors: A Theorist's Perspective. *Materials Science and Engineering: R: Reports* **1995**, *14*, 319-412.
- (16) Samson, S.; Fonstad, C. G. Defect Structure and Electronic Donor Levels in Stannic Oxide Crystals. *J. Appl. Phys.* **1973**, *44*, 4618-4621.
- (17) Schubert, E. F. Delta-Doping of Semiconductors; Cambridge University Press, 1996.
- (18) Yonenaga, I.; Sumino, K. Influence of Oxygen Precipitation Along Dislocations on the Strength of Silicon Crystals. *J. Appl. Phys.* **1996**, *80*, 734-738.
- (19) Kadir, A.; Mukhopadhyay, S.; Ganguli, T.; Galande, C.; Gokhale, M. R.; Arora, B. M.; Raychaudhuri, P.; Bhattacharya, A. Non-Intrinsic Superconductivity in InN Epilayers: Role of Indium Oxide. *Solid State Commun.* **2008**, *146*, 361-364.

- (20) Vaško, A.; Tichý, L.; Horák, J.; Weissenstein, J. Amphoteric Nature of Copper Impurities in Bi₂Se₃ Crystals. *Appl. Phys.* **1974**, *5*, 217-221.
- (21) Dunlap, W. C. Amphoteric Impurity Action in Germanium. Phys. Rev. 1955, 100, 1629-1633.
- (22) Meinders, M. B. J.; Eskes, H.; Sawatzky, G. A. Spectral-Weight Transfer: Breakdown of Low-Energy-Scale Sum Rules in Correlated Systems. *Phys. Rev. B* **1993**, *48*, 3916-3926.
- (23) Emin, D. *Polarons*; Cambridge University Press: Cambridge, 2012.
- Zhang, S. B.; Wei, S.-H.; Zunger, A. A Phenomenological Model for Systematization and Prediction of Doping Limits in II–VI and I–III–VI₂ Compounds. *J. Appl. Phys.* **1998**, *83*, 3192-3196.
- (25) Zhang, S. B.; Wei, S. H.; Zunger, A. Overcoming Doping Bottlenecks in Semiconductors and Wide-Gap Materials. *Physica B: Condensed Matter* **1999**, *273-274*, 976-980.
- (26) Zhang, S. B.; Wei, S. H.; Zunger, A. Microscopic Origin of the Phenomenological Equilibrium "Doping Limit Rule" in n-Type III-V Semiconductors. *Phys. Rev. Lett.* **2000**, *84*, 1232-1235.
- (27) Lany, S. Semiconducting Transition Metal Oxides. J. Phys.: Condens. Matter 2015, 27, 283203.
- (28) Acosta, C. M.; Ogoshi, E.; Fazzio, A.; Dalpian, G.; Zunger, A. The Rashba Scale: Emergence of Band Anti-Crossing as a Design Principle for Materials with Large Rashba Coefficient. *Matter* **2020**, *3*, 145-165.
- (29) Bradlyn, B.; Cano, J.; Wang, Z.; Vergniory, M. G.; Felser, C.; Cava, R. J.; Bernevig, B. A. Beyond Dirac and Weyl Fermions: Unconventional Quasiparticles in Conventional Crystals. *Science* **2016**, *353*, aaf5037.
- (30) Vergniory, M. G.; Elcoro, L.; Felser, C.; Regnault, N.; Bernevig, B. A.; Wang, Z. A Complete Catalogue of High-Quality Topological Materials. *Nature* **2019**, *566*, 480-485.
- (31) Zhang, T.; Jiang, Y.; Song, Z.; Huang, H.; He, Y.; Fang, Z.; Weng, H.; Fang, C. Catalogue of Topological Electronic Materials. *Nature* **2019**, *566*, 475-479.
- (32) Tang, F.; Po, H. C.; Vishwanath, A.; Wan, X. Comprehensive Search for Topological Materials Using Symmetry Indicators. *Nature* **2019**, *566*, 486-489.
- (33) Yan, B. H.; Jansen, M.; Felser, C. A Large-Energy-Gap Oxide Topological Insulator Based on the Superconductor BaBiO₃. *Nat. Phys.* **2013**, *9*, 709–711.
- (34) Kelly, Z. A.; Gallagher, M. J.; McQueen, T. M. Electron Doping a Kagome Spin Liquid. *Phys. Rev. X* **2016**, *6*, 041007.
- (35) Bernevig, B. A.; Hughes, T. L.; Zhang, S.-C. Quantum Spin Hall Effect and Topological Phase Transition in HgTe Quantum Wells. *Science* **2006**, *314*, 1757-1761.
- (36) König, M.; Wiedmann, S.; Brüne, C.; Roth, A.; Buhmann, H.; Molenkamp, L. W.; Qi, X.-L.; Zhang, S.-C. Quantum Spin Hall Insulator State in HgTe Quantum Wells. *Science* **2007**, *318*, 766-770.
- (37) Zhang, H.; Liu, C.-X.; Qi, X.-L.; Dai, X.; Fang, Z.; Zhang, S.-C. Topological Insulators in Bi₂Se₃, Bi₂Te₃ and Sb₂Te₃ with a Single Dirac Cone on the Surface. *Nat. Phys.* **2009**, *5*, 438-442.
- (38) Sante, D. D.; Barone, P.; Bertacco, R.; Picozzi, S. Electric Control of the Giant Rashba Effect in Bulk GeTe. *Adv. Mater.* **2013**, *25*, 509-513.
- (39) Liebmann, M.; Rinaldi, C.; Sante, D. D.; Kellner, J.; Pauly, C.; Wang, R. N.; Boschker, J. E.; Giussani, A.; Bertoli, S.; Cantoni, M.et al. Giant Rashba-Type Spin Splitting in Ferroelectric GeTe(111). *Adv. Mater.* **2016**, *28*, 560-565.
- (40) Ishizaka, K.; Bahramy, M. S.; Murakawa, H.; Sakano, M.; Shimojima, T.; Sonobe, T.; Koizumi, K.; Shin, S.; Miyahara, H.; Kimura, A.et al. Giant Rashba-Type Spin Splitting in Bulk BiTel. *Nat. Mater.* **2011**, *10*, 521-526.
- (41) Trimarchi, G.; Wang, Z.; Zunger, A. Polymorphous Band Structure Model of Gapping in the Antiferromagnetic and Paramagnetic Phases of the Mott Insulators MnO, FeO, CoO, and NiO. *Phys. Rev. B* **2018**, *97*, 035107.
- (42) Varignon, J.; Bibes, M.; Zunger, A. Mott Gapping in 3d ABO₃ Perovskites without Mott-Hubbard Interelectronic Repulsion Energy U. *Phys. Rev. B* **2019**, *100*, 035119.
- (43) Varignon, J.; Bibes, M.; Zunger, A. Origin of Band Gaps in 3d Perovskite Oxides. *Nat. Commun.* **2019,** *10,* 1658.

- (44) Zhang, Y.; Furnes, J.; Zhang, R.; Wang, Z.; Zunger, A.; Sun, J. Symmetry-Breaking Polymorphous Descriptions for Correlated Materials without Interelectronic U. *Phys. Rev. B* **2020**, *102*, 045112.
- (45) Dalpian, G. M.; Liu, Q.; Varignon, J.; Bibes, M.; Zunger, A. Bond Disproportionation, Charge Self-regulation, and Ligand Holes in ABX₃ Perovskites by Density Functional Theory. *Phys. Rev. B* **2018**, *98*, 075135.
- (46) Varignon, J.; Bibes, M.; Zunger, A. Origins versus Fingerprints of the Jahn-Teller Effect in d-Electron ABX₃ Perovskites. *Phys. Rev. Res.* **2019**, *1*, 033131.
- (47) Zhang, Y.; Lane, C.; Furness, J. W.; Barbiellini, B.; Perdew, J. P.; Markiewicz, R. S.; Bansil, A.; Sun, J. Competing Stripe and Magnetic Phases in the Cuprates from First Principles. *Proc. Natl. Acad. Sci. U. S. A.* **2020**, *117*, 68-72.
- (48) Liao, Z.; Gauquelin, N.; Green, R. J.; Müller-Caspary, K.; Lobato, I.; Li, L.; Aert, S. V.; Verbeeck, J.; Huijben, M.; Grisolia, M. N.et al. Metal–Insulator-Transition Engineering by Modulation Tilt-Control in Perovskite Nickelates for Room Temperature Optical Switching. *Proc. Natl. Acad. Sci. U. S. A.* 2018, 115, 9515-9520.
- (49) Varignon, J.; Grisolia, M. N.; Preziosi, D.; Ghosez, P.; Bibes, M. Origin of the Orbital and Spin Ordering in Rare-Earth Titanates. *Phys. Rev. B* **2017**, *96*, 235106.
- (50) Mercy, A.; Bieder, J.; Íñiguez, J.; Ghosez, P. Structurally Triggered Metal-Insulator Transition in Rare-Earth Nickelates. *Nat. Commun.* **2017**, *8*, 1677.
- (51) Xu, S.; Shen, X.; Hallman, K. A.; Haglund, R. F.; Pantelides, S. T. Unified Band-Theoretic Description of Structural, Electronic, and Magnetic Properties of Vanadium Dioxide Phases. *Phys. Rev. B* **2017**, *95*, 125105.
- (52) Wentzcovitch, R. M.; Schulz, W. W.; Allen, P. B. VO₂: Peierls or Mott-Hubbard? A View from Band Theory. *Phys. Rev. Lett.* **1994**, *72*, 3389-3392.
- (53) Malyi, O. I.; Zunger, A. False Metals, Real Insulators, and Degenerate Gapped Metals. *arXiv:2008.07694* **2020**.
- (54) Lau, C. N.; Xia, F.; Cao, L. Emergent Quantum Materials. MRS Bull. 2020, 45, 340-347.
- (55) Awschalom, D.; Christen, H.; Clerk, A.; Denes, P.; Flatté, M.; Freedman, D.; Galli, G.; Jesse, S.; Kasevich, M.; Monroe, C. "Basic Energy Sciences Roundtable: Opportunities for Basic Research for Next-Generation Quantum Systems," USDOE Office of Science (SC)(United States), 2017.
- (56) Retuerto, M.; Emge, T.; Hadermann, J.; Stephens, P. W.; Li, M. R.; Yin, Z. P.; Croft, M.; Ignatov, A.; Zhang, S. J.; Yuan, Z.et al. Synthesis and Properties of Charge-Ordered Thallium Halide Perovskites, CsTI⁺0.5X3 (X = F or CI): Theoretical Precursors for Superconductivity? *Chem. Mater.* **2013**, *25*, 4071-4079.
- (57) Svane, A. Electronic Structure of La₂CuO₄ in the Self-Interaction-Corrected Density-Functional Formalism. *Phys. Rev. Lett.* **1992**, *68*, 1900-1903.
- (58) Armitage, N. P.; Fournier, P.; Greene, R. L. Progress and Perspectives on Electron-Doped Cuprates. *Rev. Mod. Phys.* **2010**, *82*, 2421-2487.
- (59) Mackenzie, A. P.; Maeno, Y. The Superconductivity of Sr₂RuO₄ and the Physics of Spin-Triplet Pairing. *Rev. Mod. Phys.* **2003**, *75*, 657-712.
- (60) Ohtomo, A.; Hwang, H. Y. A High-Mobility Electron Gas at the LaAlO₃/SrTiO₃ Heterointerface. *Nature* **2004**, 427, 423-426.
- (61) Yu, L.; Zunger, A. A Polarity-Induced Defect Mechanism for Conductivity and Magnetism at Polar–Nonpolar Oxide Interfaces. *Nat. Commun.* **2014**, *5*, 1-9.
- (62) Hosono, H.; Paine, D. C. Handbook of Transparent Conductors; Springer Science & Business Media, 2010.
- (63) Lany, S.; Zunger, A. Dopability, Intrinsic Conductivity, and Nonstoichiometry of Transparent Conducting Oxides. *Phys. Rev. Lett.* **2007**, *98*, 045501.
- (64) Kawazoe, H.; Yasukawa, M.; Hyodo, H.; Kurita, M.; Yanagi, H.; Hosono, H. p-Type Electrical Conduction in Transparent Thin Films of CuAlO₂. *Nature* **1997**, *389*, 939-942.
- (65) Peng, H.; Zakutayev, A.; Lany, S.; Paudel, T. R.; d'Avezac, M.; Ndione, P. F.; Perkins, J. D.; Ginley, D. S.; Nagaraja, A. R.; Perry, N. H.et al. Li-Doped Cr₂MnO₄: A New p-Type Transparent Conducting Oxide by Computational Materials Design. *Adv. Funct. Mater.* **2013**, *23*, 5267-5276.

- (66) Minami, T. Present Status of Transparent Conducting Oxide Thin-Film Development for Indium-Tin-Oxide (ITO) Substitutes. *Thin Solid Films* **2008**, *516*, 5822-5828.
- (67) Jeon, N. J.; Noh, J. H.; Yang, W. S.; Kim, Y. C.; Ryu, S.; Seo, J.; Seok, S. I. Compositional Engineering of Perovskite Materials for High-Performance Solar Cells. *Nature* **2015**, *517*, 476-480.
- (68) Zhou, H.; Chen, Q.; Li, G.; Luo, S.; Song, T.-b.; Duan, H.-S.; Hong, Z.; You, J.; Liu, Y.; Yang, Y. Interface Engineering of Highly Efficient Perovskite Solar Cells. *Science* **2014**, *345*, 542-546.
- (69) Zhang, X.; Li, L.; Sun, Z.; Luo, J. Rational Chemical Doping of Metal Halide Perovskites. *Chem. Soc. Rev.* **2019**, *48*, 517-539.
- (70) Kandpal, H. C.; Fecher, G. H.; Felser, C. Calculated Electronic and Magnetic Properties of the Half-Metallic, Transition Metal based Heusler Compounds. *J. Phys. D: Appl. Phys.* **2007**, *40*, 1507-1523.
- (71) Chadov, S.; Qi, X.; Kübler, J.; Fecher, G. H.; Felser, C.; Zhang, S. C. Tunable Multifunctional Topological Insulators in Ternary Heusler Compounds. *Nat. Mater.* **2010**, *9*, 541-545.
- (72) Yu, Y. G.; Zhang, X.; Zunger, A. Natural Off-Stoichiometry Causes Carrier Doping in Half-Heusler Filled Tetrahedral Structures. *Phys. Rev. B* **2017**, *95*, 085201.
- (73) Miyamoto, K.; Kimura, A.; Sakamoto, K.; Ye, M.; Cui, Y.; Shimada, K.; Namatame, H.; Taniguchi, M.; Fujimori, S.-i.; Saitoh, Y.et al. In-Gap Electronic States Responsible for the Excellent Thermoelectric Properties of Ni-Based Half-Heusler Alloys. *Appl. Phys. Express* **2008**, *1*, 081901.
- (74) Romaka, V. A.; Rogl, P.; Romaka, V. V.; Stadnyk, Y. V.; Hlil, E. K.; Krajovskii, V. Y.; Horyn, A. M. Effect of the Accumulation of Excess Ni Atoms in the Crystal Structure of the Intermetallic Semiconductor n-ZrNiSn. *Semiconductors* **2013**, *47*, 892-898.
- (75) Ashcroft, N. W.; Mermin, N. D. Solid State Physics; Holt, Rinehart and Winston: New York, 1976.
- (76) Kittel, C. *Introduction to Solid State Physics*; Wiley New York, 1976.
- (77) Harrison, W. A. *Electronic Structure and the Properties of Solids: The Physics of the Chemical Bond*; Courier Corporation, 2012.
- (78) Ziman, J. M. Principles of the Theory of Solids; Cambridge Univ. Press: Cambridge, 1999.
- (79) Lany, S.; Osorio-Guillén, J.; Zunger, A. Origins of the Doping Asymmetry in Oxides: Hole Doping in NiO versus Electron Doping in ZnO. *Phys. Rev. B* **2007**, *75*, 241203.
- (80) Zhang, S. B.; Wei, S. H.; Zunger, A. Intrinsic n-Type versus p-Type Doping Asymmetry and the Defect Physics of ZnO. *Phys. Rev. B* **2001**, *63*, 7.
- (81) Zunger, A. Beware of Plausible Predictions of Fantasy Materials. *Nature* **2019**, *566*, 447-449.
- (82) Malyi, O. I.; Dalpian, G. M.; Zhao, X.-G.; Wang, Z.; Zunger, A. Realization of Predicted Exotic Materials: The Burden of Proof. *Mater. Today* **2020**, *32*, 35-45.
- (83) Zhang, X.; Abdalla, L. B.; Liu, Q.; Zunger, A. The Enabling Electronic Motif for Topological Insulation in ABO₃ Perovskites. *Adv. Funct. Mater.* **2017**, *27*, 1701266.
- (84) Zunger, A. Practical Doping Principles. *Appl. Phys. Lett.* **2003**, *83*, 57-59.
- (85) Van de Walle, C. G.; Stampfl, C.; Neugebauer, J. Theory of Doping and Defects in III–V Nitrides. *J. Cryst. Growth* **1998**, *189-190*, 505-510.
- (86) Janotti, A.; Van de Walle, C. G. Fundamentals of Zinc Oxide as a Semiconductor. *Rep. Prog. Phys.* **2009,** *72,* 126501.
- (87) Janotti, A.; Varley, J. B.; Choi, M.; Van de Walle, C. G. Vacancies and Small Polarons in SrTiO₃. *Phys. Rev. B* **2014**, *90*, 085202.
- (88) Weston, L.; Bjaalie, L.; Krishnaswamy, K.; Van de Walle, C. G. Origins of n-Type Doping Difficulties in Perovskite Stannates. *Phys. Rev. B* **2018**, *97*, 054112.
- (89) Paudel, T. R.; Zakutayev, A.; Lany, S.; d'Avezac, M.; Zunger, A. Doping Rules and Doping Prototypes in A₂BO₄ Spinel Oxides. *Adv. Funct. Mater.* **2011**, *21*, 4493-4501.
- (90) Perkins, J. D.; Paudel, T. R.; Zakutayev, A.; Ndione, P. F.; Parilla, P. A.; Young, D. L.; Lany, S.; Ginley, D. S.; Zunger, A.; Perry, N. H.et al. Inverse Design Approach to Hole Doping in Ternary Oxides: Enhancing p-Type Conductivity in Cobalt Oxide Spinels. *Phys. Rev. B* **2011**, *84*, 205207.

- (91) Zakutayev, A.; Paudel, T. R.; Ndione, P. F.; Perkins, J. D.; Lany, S.; Zunger, A.; Ginley, D. S. Cation Off-Stoichiometry Leads to High p-Type Conductivity and Enhanced Transparency in Co₂ZnO₄ and Co₂NiO₄ Thin Films. *Phys. Rev. B* **2012**, *85*, 085204.
- (92) Shi, Y.; Ndione, P. F.; Lim, L. Y.; Sokaras, D.; Weng, T.-C.; Nagaraja, A. R.; Karydas, A. G.; Perkins, J. D.; Mason, T. O.; Ginley, D. S.et al. Self-Doping and Electrical Conductivity in Spinel Oxides: Experimental Validation of Doping Rules. *Chem. Mater.* **2014**, *26*, 1867-1873.
- (93) Cao, Y.; Wang, Q.; Waugh, J. A.; Reber, T. J.; Li, H.; Zhou, X.; Parham, S.; Park, S. R.; Plumb, N. C.; Rotenberg, E.et al. Hallmarks of the Mott-metal Crossover in the Hole-doped Pseudospin-1/2 Mott Insulator Sr₂IrO₄. *Nat. Commun.* **2016**, *7*, 11367.
- (94) Dalton, J. A New System of Chemical Philosophy; W. Dawson, 1808.
- (95) Kimura, Y.; Zama, A.; Mishima, Y. 2006 25th International Conference on Thermoelectrics, 2006; p 115-119.
- (96) Koster, G. F.; Slater, J. C. Simplified Impurity Calculation. *Phys. Rev.* **1954**, *96*, 1208-1223.
- (97) Hjalmarson, H. P.; Vogl, P.; Wolford, D. J.; Dow, J. D. Theory of Substitutional Deep Traps in Covalent Semiconductors. *Phys. Rev. Lett.* **1980**, *44*, 810-813.
- (98) Zhang, Y.; Tang, Y.; Deng, J.; Leow, W. R.; Xia, H.; Zhu, Z.; Lv, Z.; Wei, J.; Li, W.; Persson, C.et al. Correlating the Peukert's Constant with Phase Composition of Electrode Materials in Fast Lithiation Processes. *ACS Mater. Lett.* **2019**, *1*, 519-525.
- (99) Zhang, Y.; Malyi, O. I.; Tang, Y.; Wei, J.; Zhu, Z.; Xia, H.; Li, W.; Guo, J.; Zhou, X.; Chen, Z.et al. Reducing the Charge Carrier Transport Barrier in Functionally Layer-Graded Electrodes. *Angew. Chem. Int. Ed.* **2017**, *56*, 14847-14852.
- (100) Elmaslmane, A. R.; Watkins, M. B.; McKenna, K. P. First-Principles Modeling of Polaron Formation in TiO₂ Polymorphs. *J. Chem. Theory Comput.* **2018**, *14*, 3740-3751.
- (101) Attfield, J. P.; Kharlanov, A. L.; McAllister, J. A. Cation Effects in Doped La₂CuO₄ Superconductors. *Nature* **1998**, *394*, 157-159.
- (102) Weng, H.; Dong, J. Ferromagnetism in HfO₂ Induced by Hole Doping: First-Principles Calculations. *Phys. Rev. B* **2006**, *73*, 132410.
- (103) Bouzerar, G.; Ziman, T. Model for Vacancy-Induced d^o Ferromagnetism in Oxide Compounds. *Phys. Rev. Lett.* **2006**, *96*, 207602.
- (104) Das Pemmaraju, C.; Sanvito, S. Ferromagnetism Driven by Intrinsic Point Defects in HfO₂. *Phys. Rev. Lett.* **2005**, *94*, 217205.
- (105) Coey, J. M. D.; Venkatesan, M.; Stamenov, P.; Fitzgerald, C. B.; Dorneles, L. S. Magnetism in Hafnium Dioxide. *Phys. Rev. B* **2005**, *72*, 024450.
- (106) Coey, J. M. D.; Venkatesan, M.; Fitzgerald, C. B. Donor Impurity Band Exchange in Dilute Ferromagnetic Oxides. *Nat. Mater.* **2005**, *4*, 173-179.
- (107) Venkatesan, M.; Fitzgerald, C. B.; Coey, J. M. D. Unexpected Magnetism in a Dielectric Oxide. *Nature* **2004**, *430*, 630-630.
- (108) Elfimov, I. S.; Yunoki, S.; Sawatzky, G. A. Possible Path to a New Class of Ferromagnetic and Half-Metallic Ferromagnetic Materials. *Phys. Rev. Lett.* **2002**, *89*, 216403.
- (109) Osorio-Guillén, J.; Lany, S.; Barabash, S. V.; Zunger, A. Nonstoichiometry as a Source of Magnetism in Otherwise Nonmagnetic Oxides: Magnetically Interacting Cation Vacancies and Their Percolation. *Phys. Rev. B* **2007**, *75*, 184421.
- (110) Osorio-Guillén, J.; Lany, S.; Barabash, S. V.; Zunger, A. Magnetism without Magnetic Ions: Percolation, Exchange, and Formation Energies of Magnetism-Promoting Intrinsic Defects in CaO. *Phys. Rev. Lett.* **2006**, *96*, 107203.
- (111) Zhang, Z.; Schwanz, D.; Narayanan, B.; Kotiuga, M.; Dura, J. A.; Cherukara, M.; Zhou, H.; Freeland, J. W.; Li, J.; Sutarto, R.et al. Perovskite Nickelates as Electric-Field Sensors in Salt Water. *Nature* **2017**, *553*, 68.

- (112) Sun, Y.; Kotiuga, M.; Lim, D.; Narayanan, B.; Cherukara, M.; Zhang, Z.; Dong, Y.; Kou, R.; Sun, C.-J.; Lu, Q.et al. Strongly Correlated Perovskite Lithium Ion Shuttles. *Proc. Natl. Acad. Sci. U. S. A.* **2018**, *115*, 9672-9677.
- (113) Lu, N.; Zhang, P.; Zhang, Q.; Qiao, R.; He, Q.; Li, H.-B.; Wang, Y.; Guo, J.; Zhang, D.; Duan, Z.et al. Electric-Field Control of Tri-State Phase Transformation with a Selective Dual-Ion Switch. *Nature* **2017**, *546*, 124.
- (114) Shi, J.; Zhou, Y.; Ramanathan, S. Colossal Resistance Switching and Band Gap Modulation in a Perovskite Nickelate by Electron Doping. *Nat. Commun.* **2014**, *5*, 4860.
- (115) Kotiuga, M.; Zhang, Z.; Li, J.; Rodolakis, F.; Zhou, H.; Sutarto, R.; He, F.; Wang, Q.; Sun, Y.; Wang, Y.et al. Carrier Localization in Perovskite Nickelates from Oxygen Vacancies. *Proc. Natl. Acad. Sci. U. S. A.* **2019**, *116*, 21992-21997.
- (116) Liu, Q.; Dalpian, G. M.; Zunger, A. Antidoping in Insulators and Semiconductors Having Intermediate Bands with Trapped Carriers. *Phys. Rev. Lett.* **2019**, *122*, 106403.
- (117) Kotiuga, M.; Rabe, K. M. High-Density Electron Doping of SmNiO₃ from First Principles. *Phys. Rev. Mater.* **2019**, *3*, 115002.
- (118) Malyi, O. I.; Zunger, A. Hole Antidoping of Oxides. Phys. Rev. B 2020, 101, 235202.
- (119) Nakagawa, N.; Hwang, H. Y.; Muller, D. A. Why Some Interfaces cannot be Sharp. *Nat. Mater.* **2006,** *5*, 204-209.
- (120) Segal, Y.; Ngai, J. H.; Reiner, J. W.; Walker, F. J.; Ahn, C. H. X-ray Photoemission Studies of the Metal-Insulator Transition in LaAlO₃/SrTiO₃ Structures Grown by Molecular Beam Epitaxy. *Phys. Rev. B* **2009**, *80*, 241107.
- (121) Huang, B.-C.; Chiu, Y.-P.; Huang, P.-C.; Wang, W.-C.; Tra, V. T.; Yang, J.-C.; He, Q.; Lin, J.-Y.; Chang, C.-S.; Chu, Y.-H. Mapping Band Alignment Across Complex Oxide Heterointerfaces. *Phys. Rev. Lett.* **2012**, *109*, 246807.
- (122) Slooten, E.; Zhong, Z.; Molegraaf, H. J. A.; Eerkes, P. D.; de Jong, S.; Massee, F.; van Heumen, E.; Kruize, M. K.; Wenderich, S.; Kleibeuker, J. E.et al. Hard X-Ray Photoemission and Density Functional Theory Study of the Internal Electric Field in SrTiO₃/LaAlO₃ Oxide Heterostructures. *Phys. Rev. B* **2013**, *87*, 085128.
- (123) Berner, G.; Müller, A.; Pfaff, F.; Walde, J.; Richter, C.; Mannhart, J.; Thiess, S.; Gloskovskii, A.; Drube, W.; Sing, M.et al. Band Alignment in LaAlO₃/SrTiO₃ Oxide Heterostructures Inferred from Hard X-ray Photoelectron Spectroscopy. *Phys. Rev. B* **2013**, *88*, 115111.
- (124) Slater, J. Magnetic Effects and the Hartree-Fock Equation. *Phys. Rev.* 1951, 82, 538.
- (125) Kotliar, G.; Savrasov, S. Y.; Haule, K.; Oudovenko, V. S.; Parcollet, O.; Marianetti, C. A. Electronic Structure Calculations with Dynamical Mean-Field Theory. *Rev. Mod. Phys.* **2006**, *78*, 865-951.
- (126) Georges, A.; Kotliar, G.; Krauth, W.; Rozenberg, M. J. Dynamical Mean-Field Theory of Strongly Correlated Fermion Systems and the Limit of Infinite Dimensions. *Rev. Mod. Phys.* **1996**, *68*, 13-125.
- (127) Park, H.; Millis, A. J.; Marianetti, C. A. Total Energy Calculations Using DFT+DMFT: Computing the Pressure Phase Diagram of the Rare Earth Nickelates. *Phys. Rev. B* **2014**, *89*, 245133.
- (128) Wang, X.; Han, M. J.; de' Medici, L.; Park, H.; Marianetti, C. A.; Millis, A. J. Covalency, Double-Counting, and the Metal-Insulator Phase Diagram in Transition Metal Oxides. *Phys. Rev. B* **2012**, *86*, 195136.
- (129) Ren, X.; Leonov, I.; Keller, G.; Kollar, M.; Nekrasov, I.; Vollhardt, D. LDA+DMFT Computation of the Electronic Spectrum of NiO. *Phys. Rev. B* **2006**, *74*, 195114.
- (130) Leonov, I.; Korotin, D.; Binggeli, N.; Anisimov, V. I.; Vollhardt, D. Computation of Correlation-Induced Atomic Displacements and Structural Transformations in Paramagnetic KCuF₃ and LaMnO₃. *Phys. Rev. B* **2010**, *81*, 075109.
- (131) Jahn, H. A.; Teller, E.; Donnan, F. G. Stability of Polyatomic Molecules in Degenerate Electronic States I— Orbital Degeneracy. *Proc. R. Soc. London, Ser. A* **1937**, *161*, 220-235.
- (132) Zhao, X.-G.; Dalpian, G. M.; Wang, Z.; Zunger, A. The Polymorphous Nature of Cubic Halide Perovskites. *Phys. Rev. B* **2020**, *101*, 155137
- (133) Perdew, J. P.; Burke, K.; Ernzerhof, M. Generalized Gradient Approximation Made Simple. *Phys. Rev. Lett.* **1996**, *77*, 3865-3868.

- (134) Perdew, J. P.; Ruzsinszky, A.; Csonka, G. I.; Vydrov, O. A.; Scuseria, G. E.; Constantin, L. A.; Zhou, X.; Burke, K. Restoring the Density-Gradient Expansion for Exchange in Solids and Surfaces. *Phys. Rev. Lett.* **2008**, *100*, 136406.
- (135) Cohen, A. J.; Mori-Sánchez, P.; Yang, W. Insights into Current Limitations of Density Functional Theory. *Science* **2008**, *321*, 792-794.
- (136) Zhang, L.; Zhou, Y. J.; Guo, L.; Zhao, W. W.; Barnes, A.; Zhang, H. T.; Eaton, C.; Zheng, Y. X.; Brahlek, M.; Haneef, H. F.et al. Correlated Metals as Transparent Conductors. *Nat. Mater.* **2016**, *15*, 204-210.
- (137) Rivadulla, F.; Bañobre-López, M.; Quintela, C. X.; Piñeiro, A.; Pardo, V.; Baldomir, D.; López-Quintela, M. A.; Rivas, J.; Ramos, C. A.; Salva, H.et al. Reduction of the Bulk Modulus at High Pressure in CrN. *Nat. Mater.* **2009**, *8*, 947-951.
- (138) Alling, B.; Marten, T.; Abrikosov, I. A. Questionable Collapse of the Bulk Modulus in CrN. *Nat. Mater.* **2010**, *9*, 283-284.
- (139) Iori, F.; Gatti, M.; Rubio, A. Role of Nonlocal Exchange in the Electronic Structure of Correlated Oxides. *Phys. Rev. B* **2012**, *85*, 115129.
- (140) Arima, T.; Tokura, Y.; Torrance, J. B. Variation of Optical Gaps in Perovskite-Type 3d Transition-Metal Oxides. *Phys. Rev. B* **1993**, *48*, 17006-17009.
- (141) Catalan, G. Progress in Perovskite Nickelate Research. *Phase Transitions* **2008**, *81*, 729-749.
- (142) Kazakov, S. M.; Chaillout, C.; Bordet, P.; Capponi, J. J.; NunezRegueiro, M.; Rysak, A.; Tholence, J. L.; Radaelli, P. G.; Putilin, S. N.; Antipov, E. V. Discovery of a Second Family of Bismuth-Oxide-Based Superconductors. *Nature* **1997**, *390*, 148-150.
- (143) Koehler, W. C.; Wollan, E. O. Neutron-Diffraction Study of the Magnetic Properties of Perovskite-Like Compounds LaBO₃. *J. Phys. Chem. Solids* **1957**, *2*, 100-106.
- (144) Baldini, M.; Struzhkin, V. V.; Goncharov, A. F.; Postorino, P.; Mao, W. L. Persistence of Jahn-Teller Distortion up to the Insulator to Metal Transition in LaMnO₃. *Phys. Rev. Lett.* **2011**, *106*, 066402.
- (145) Jain, A.; Ong, S. P.; Hautier, G.; Chen, W.; Richards, W. D.; Dacek, S.; Cholia, S.; Gunter, D.; Skinner, D.; Ceder, G.et al. Commentary: The Materials Project: A Materials Genome Approach to Accelerating Materials Innovation. *APL Mat.* **2013**, *1*, 011002.
- (146) Saal, J. E.; Kirklin, S.; Aykol, M.; Meredig, B.; Wolverton, C. Materials Design and Discovery with High-Throughput Density Functional Theory: The Open Quantum Materials Database (OQMD). *JOM* **2013**, *65*, 1501-1509.
- (147) Curtarolo, S.; Setyawan, W.; Wang, S.; Xue, J.; Yang, K.; Taylor, R. H.; Nelson, L. J.; Hart, G. L. W.; Sanvito, S.; Buongiorno-Nardelli, M.et al. AFLOWLIB.ORG: A Distributed Materials Properties Repository from High-Throughput Ab Initio Calculations. *Comp. Mater. Sci.* 2012, 58, 227-235.
- (148) Lany, S.; Zunger, A. Polaronic Hole Localization and Multiple Hole Binding of Acceptors in Oxide Wide-Gap Semiconductors. *Phys. Rev. B* **2009**, *80*, 085202.
- (149) Fabris, S.; de Gironcoli, S.; Baroni, S.; Vicario, G.; Balducci, G. Taming Multiple Valency with Density Functionals: A Case Study of Defective Ceria. *Phys. Rev. B* **2005**, *71*, 041102(R).
- (150) Loschen, C.; Carrasco, J.; Neyman, K. M.; Illas, F. First-Principles LDA+U and GGA+U Study of Cerium Oxides: Dependence on the Effective U Parameter. *Phys. Rev. B* **2007**, *75*, 035115.
- (151) Hay, P. J.; Martin, R. L.; Uddin, J.; Scuseria, G. E. Theoretical Study of CeO₂ and Ce₂O₃ using a Screened Hybrid Density Functional. *J. Chem. Phys.* **2006**, *125*, 034712.
- (152) He, J.; Franchini, C. Screened Hybrid Functional Applied to 3d⁰→3d⁸ Transition-Metal Perovskites LaMO₃ (M= Sc–Cu): Influence of the Exchange Mixing Parameter on the Structural, Electronic, and Magnetic Properties. *Phys. Rev. B* **2012**, *86*, 235117.
- (153) Sun, J.; Ruzsinszky, A.; Perdew, J. P. Strongly Constrained and Appropriately Normed Semilocal Density Functional. *Phys. Rev. Lett.* **2015**, *115*, 036402.
- (154) Heyd, J.; Scuseria, G. E.; Ernzerhof, M. Hybrid Functionals Based on a Screened Coulomb Potential. *J. Chem. Phys.* **2003**, *118*, 8207-8215.

- (155) Krukau, A. V.; Vydrov, O. A.; Izmaylov, A. F.; Scuseria, G. E. Influence of the Exchange Screening Parameter on the Performance of Screened Hybrid Functionals. *J. Chem. Phys.* **2006**, *125*, 224106.
- (156) Zhang, X.; Zhang, L.; Perkins, J. D.; Zunger, A. Intrinsic Transparent Conductors without Doping. *Phys. Rev. Lett.* **2015**, *115*, 176602.
- (157) Malyi, O. I.; Yeung, M. T.; Poeppelmeier, K. R.; Persson, C.; Zunger, A. Spontaneous Non-Stoichiometry and Ordering in Degenerate but Gapped Transparent Conductors. *Matter* **2019**, *1*, 280-294.
- (158) Li, B.; Mudring, A.-V.; Corbett, J. D. Valence Compounds versus Metals. Synthesis, Characterization, and Electronic Structures of Cubic Ae₄Pn₃ Phases in the Systems Ae = Ca, Sr, Ba, Eu; Pn = As, Sb, Bi. *Inorg. Chem.* **2003**, *42*, 6940-6945.
- (159) Kim, S.-W.; Liu, C.; Kim, H.-J.; Lee, J.-H.; Yao, Y.; Ho, K.-M.; Cho, J.-H. Nature of the Insulating Ground State of the 5d Postperovskite CaIrO₃. *Phys. Rev. Lett.* **2015**, *115*, 096401.
- (160) Kim, B. J.; Jin, H.; Moon, S. J.; Kim, J. Y.; Park, B. G.; Leem, C. S.; Yu, J.; Noh, T. W.; Kim, C.; Oh, S. J.et al. Novel J_{eff}=1/2 Mott State Induced by Relativistic Spin-Orbit Coupling in Sr₂IrO₄. Phys. Rev. Lett. 2008, 101, 076402.
- (161) Ohgushi, K.; Gotou, H.; Yagi, T.; Kiuchi, Y.; Sakai, F.; Ueda, Y. Metal-Insulator Transition in Ca_{1-x}Na_xIrO₃ with Post-Perovskite Structure. *Phys. Rev. B* **2006**, *74*, 241104.
- (162) Crawford, M. K.; Subramanian, M. A.; Harlow, R. L.; Fernandez-Baca, J. A.; Wang, Z. R.; Johnston, D. C. Structural and Magnetic Studies of Sr₂IrO₄. *Phys. Rev. B* **1994**, *49*, 9198-9201.
- (163) Wang, Z.; Malyi, O. I.; Zhao, X.; Zunger, A. Mass Enhancement in 3d and s-p Perovskites from Symmetry Breaking. *arXiv:2006.10099* **2020**.
- (164) Wang, Z.; Zhao, X.; Koch, R.; Billinge, S. J. L.; Zunger, A. Understanding Electronic Peculiarities in Tetragonal FeSe as Local Structural Symmetry Breaking. *arXiv:1911.02670 [cond-mat]* **2020**.
- (165) Zunger, A. In Solid State Physics; Ehrenreich, H.; Turnbull, D., Eds.; Academic Press, 1986; Vol. 39.
- (166) Sugano, S.; Tanabe, Y.; Kamimura, H. *Multiplets of Transition-Metal Ions in Crystals*; Academic Press: New York, 1970.
- (167) Fazzio, A.; Caldas, M. J.; Zunger, A. Many-Electron Multiplet Effects in the Spectra of 3d Impurities in Heteropolar Semiconductors. *Phys. Rev. B* **1984**, *30*, 3430-3455.
- (168) Hemstreet, L. A.; Dimmock, J. O. Electronic States of a Substitutional Chromium Impurity in GaAs. *Phys. Rev. B* **1979**, *20*, 1527-1537.
- (169) Gali, Á. Ab Initio Theory of the Nitrogen-Vacancy Center in Diamond. *Nanophotonics* **2019**, *8*, 1907-1943.
- (170) Waldherr, G.; Beck, J.; Steiner, M.; Neumann, P.; Gali, A.; Frauenheim, T.; Jelezko, F.; Wrachtrup, J. Dark States of Single Nitrogen-Vacancy Centers in Diamond Unraveled by Single Shot NMR. *Phys. Rev. Lett.* **2011**, *106*, 157601.
- (171) Ma, Y.; Rohlfing, M.; Gali, A. Excited States of the Negatively Charged Nitrogen-Vacancy Color Center in Diamond. *Phys. Rev. B* **2010**, *81*, 041204.
- (172) Xiao, J.; Yang, K.; Guo, D.; Shen, T.; Deng, H.-X.; Li, S.-S.; Luo, J.-W.; Wei, S.-H. Realistic Dimension-Independent Approach for Charged-Defect Calculations in Semiconductors. *Phys. Rev. B* **2020**, *101*, 165306.
- (173) Kumagai, Y.; Oba, F. Electrostatics-Based Finite-Size Corrections for First-Principles Point Defect Calculations. *Phys. Rev. B* **2014**, *89*, 195205.
- (174) Komsa, H.-P.; Rantala, T. T.; Pasquarello, A. Finite-Size Supercell Correction Schemes for Charged Defect Calculations. *Phys. Rev. B* **2012**, *86*, 045112.
- (175) Freysoldt, C.; Grabowski, B.; Hickel, T.; Neugebauer, J.; Kresse, G.; Janotti, A.; Van de Walle, C. G. First-Principles Calculations for Point Defects in Solids. *Rev. Mod. Phys.* **2014**, *86*, 253-305.
- (176) Freysoldt, C.; Neugebauer, J.; Walle, C. G. V. d. Electrostatic Interactions between Charged Defects in Supercells. *Phys. Status Solidi B* **2011**, *248*, 1067-1076.
- (177) Freysoldt, C.; Neugebauer, J.; Van de Walle, C. G. Fully Ab Initio Finite-Size Corrections for Charged-Defect Supercell Calculations. *Phys. Rev. Lett.* **2009**, *102*, 016402.

- (178) Lany, S.; Zunger, A. Accurate Prediction of Defect Properties in Density Functional Supercell Calculations. *Modell. Simul. Mater. Sci. Eng.* **2009**, *17*, 084002.
- (179) Lany, S.; Zunger, A. Assessment of Correction Methods for the Band-Gap Problem and for Finite-Size Effects in Supercell Defect Calculations: Case Studies for ZnO and GaAs. *Phys. Rev. B* **2008**, *78*, 235104.
- (180) Alkauskas, A.; Broqvist, P.; Pasquarello, A. Defect Levels Through Hybrid Density Functionals: Insights and Applications. *Phys. Status Solidi B* **2011**, *248*, 775-789.
- (181) Alkauskas, A.; Broqvist, P.; Pasquarello, A. Defect Energy Levels in Density Functional Calculations: Alignment and Band Gap Problem. *Phys. Rev. Lett.* **2008**, *101*, 046405.
- (182) Bjaalie, L.; Janotti, A.; Krishnaswamy, K.; Van de Walle, C. G. Point Defects, Impurities, and Small Hole Polarons in GdTiO₃. *Phys. Rev. B* **2016**, *93*, 115316.
- (183) van Roekeghem, A.; Biermann, S. Screened Exchange Dynamical Mean-Field Theory and its Relation to Density Functional Theory: SrVO₃ and SrTiO₃. *Europhys. Lett.* **2014**, *108*, 57003.
- (184) Mandal, S.; Cohen, R. E.; Haule, K. Valence and Spin Fluctuations in the Mn-Doped Ferroelectric BaTiO₃. *Phys. Rev. B* **2018**, *98*, 075155.
- (185) Lee, P. A.; Nagaosa, N.; Wen, X.-G. Doping a Mott Insulator: Physics of High-Temperature Superconductivity. *Rev. Mod. Phys.* **2006**, *78*, 17-85.
- (186) Imada, M.; Fujimori, A.; Tokura, Y. Metal-Insulator Transitions. Rev. Mod. Phys. 1998, 70, 1039-1263.
- (187) Shin, H.; Luo, Y.; Ganesh, P.; Balachandran, J.; Krogel, J. T.; Kent, P. R. C.; Benali, A.; Heinonen, O. Electronic Properties of Doped and Defective NiO: A Quantum Monte Carlo Study. *Phys. Rev. Mater.* **2017**, *1*, 073603.
- (188) Santana, J. A.; Krogel, J. T.; Kim, J.; Kent, P. R. C.; Reboredo, F. A. Structural Stability and Defect Energetics of ZnO from Diffusion Quantum Monte Carlo. *J. Chem. Phys.* **2015**, *142*, 164705.
- (189) Li, Y.; Wei, X.; Yu, J. Inevitable High Density of Oxygen Vacancies at the Surface of Polar–Nonpolar Perovskite Heterostructures LaAlO₃/SrTiO₃. *J. Appl. Phys.* **2020**, *127*, 205302.
- (190) Walsh, A.; Zunger, A. Instilling Defect Tolerance in New Compounds. Nat. Mater. 2017, 16, 964.
- (191) Khamari, B.; Nanda, B. R. K. Shifting of Fermi Level and Realization of Topological Insulating Phase in the Oxyfluoride BaBiO₂F. *Mater. Res. Express* **2019**, *6*, 066309.
- (192) Rose, B. C.; Huang, D.; Zhang, Z.-H.; Stevenson, P.; Tyryshkin, A. M.; Sangtawesin, S.; Srinivasan, S.; Loudin, L.; Markham, M. L.; Edmonds, A. M.et al. Observation of an Environmentally Insensitive Solid-State Spin Defect in Diamond. *Science* **2018**, *361*, 60-63.
- (193) Thiering, G.; Gali, A. Ab Initio Magneto-Optical Spectrum of Group-IV Vacancy Color Centers in Diamond. *Phys. Rev. X* **2018**, *8*, 021063.
- (194) Li, D.; Lee, K.; Wang, B. Y.; Osada, M.; Crossley, S.; Lee, H. R.; Cui, Y.; Hikita, Y.; Hwang, H. Y. Superconductivity in an Infinite-Layer Nickelate. *Nature* **2019**, *572*, 624-627.
- (195) Bednorz, J. G.; Müller, K. A. Possible High T_c Superconductivity in the Ba–La–Cu–O System. *Zeitschrift für Physik B Condensed Matter* **1986**, *64*, 189-193.
- (196) Zhang, H.; Sato, H. Universal Relationship between T_c and the Hole Content in p-Type Cuprate Superconductors. *Phys. Rev. Lett.* **1993,** *70*, 1697-1699.
- (197) Novoselov, K. S.; Geim, A. K.; Morozov, S. V.; Jiang, D.; Zhang, Y.; Dubonos, S. V.; Grigorieva, I. V.; Firsov, A. A. Electric Field Effect in Atomically Thin Carbon Films. *Science* **2004**, *306*, 666-669.
- (198) Grigorenko, A. N.; Polini, M.; Novoselov, K. S. Graphene Plasmonics. Nat. Photon. 2012, 6, 749-758.
- (199) Dungey, K. E.; Curtis, M. D.; Penner-Hahn, J. E. Structural Characterization and Thermal Stability of MoS₂ Intercalation Compounds. *Chem. Mater.* **1998,** *10*, 2152-2161.
- (200) Kan, M.; Wang, J. Y.; Li, X. W.; Zhang, S. H.; Li, Y. W.; Kawazoe, Y.; Sun, Q.; Jena, P. Structures and Phase Transition of a MoS₂ Monolayer. *J. Phys. Chem. C* **2014**, *118*, 1515-1522.
- (201) Dalpian, G. M.; Wei, S.-H. Hole-Mediated Stabilization of Cubic GaN. Phys. Rev. Lett. 2004, 93, 216401.
- (202) West, D.; Sun, Y. Y.; Wang, H.; Bang, J.; Zhang, S. B. Native Defects in Second-Generation Topological Insulators: Effect of Spin-Orbit Interaction on Bi₂Se₃. *Phys. Rev. B* **2012**, *86*, 121201.

- (203) Dai, J.; West, D.; Wang, X.; Wang, Y.; Kwok, D.; Cheong, S. W.; Zhang, S. B.; Wu, W. Toward the Intrinsic Limit of the Topological Insulator Bi₂Se₃. *Phys. Rev. Lett.* **2016**, *117*, 106401.
- (204) Alexandrov, A. S.; Devreese, J. T. Advances in Polaron Physics; Springer, 2010.
- (205) Lany, S.; Zunger, A. Generalized Koopmans Density Functional Calculations Reveal the Deep Acceptor State of N_O in ZnO. *Phys. Rev. B* **2010**, *81*, 205209.
- (206) Nagaraja, A. R.; Perry, N. H.; Mason, T. O.; Tang, Y.; Grayson, M.; Paudel, T. R.; Lany, S.; Zunger, A. Band or Polaron: The Hole Conduction Mechanism in the p-Type Spinel Rh₂ZnO₄. *J. Am. Ceram. Soc.* **2012**, *95*, 269-274.
- (207) Deskins, N. A.; Dupuis, M. Electron Transport via Polaron Hopping in Bulk TiO₂: A Density Functional Theory Characterization. *Phys. Rev. B* **2007**, *75*, 195212.
- (208) Yoshida, T.; Ino, A.; Mizokawa, T.; Fujimori, A.; Taguchi, Y.; Katsufuji, T.; Tokura, Y. Photoemission Spectral Weight Transfer and Mass Renormalization in the Fermi-Liquid System La_{1-x}Sr_xTiO_{3+y/2}. *Europhys. Lett.* **2002**, *59*, 258-264.
- (209) Fujimori, A.; Hase, I.; Nakamura, M.; Namatame, H.; Fujishima, Y.; Tokura, Y.; Abbate, M.; de Groot, F. M. F.; Czyzyk, M. T.; Fuggle, J. C.et al. Doping-Induced Changes in the Electronic Structure of La_xSr_{1-x}TiO₃: Limitation of the One-Electron Rigid-Band Model and the Hubbard Model. *Phys. Rev. B* **1992**, *46*, 9841-9844.
- (210) Fujimori, A.; Hase, I.; Namatame, H.; Fujishima, Y.; Tokura, Y.; Eisaki, H.; Uchida, S.; Takegahara, K.; de Groot, F. M. F. Evolution of the Spectral Function in Mott-Hubbard Systems with d¹ Configuration. *Phys. Rev. Lett.* **1992**, *69*, 1796-1799.
- (211) Himmetoglu, B.; Janotti, A.; Bjaalie, L.; Van de Walle, C. G. Interband and Polaronic Excitations in YTiO₃ from First Principles. *Phys. Rev. B* **2014**, *90*, 161102.
- (212) Liu, Q.; Yao, Q.; Kelly, Z. A.; Pasco, C. M.; McQueen, T. M.; Lany, S.; Zunger, A. Electron Doping of Proposed Kagome Quantum Spin Liquid Produces Localized States in the Band Gap. *Phys. Rev. Lett.* **2018**, *121*, 186402.
- (213) Takagi, H.; Uchida, S.; Tokura, Y. Superconductivity Produced by Electron Doping in CuO₂-Layered Compounds. *Phys. Rev. Lett.* **1989**, *62*, 1197-1200.
- (214) Tokura, Y.; Takagi, H.; Uchida, S. A Superconducting Copper Oxide Compound with Electrons as the Charge Carriers. *Nature* **1989**, *337*, 345-347.
- (215) Arras, R.; Ruiz, V. G.; Pickett, W. E.; Pentcheva, R. Tuning the Two-Dimensional Electron Gas at the LaAlO₃/SrTiO₃(001) Interface by Metallic Contacts. *Phys. Rev. B* **2012**, *85*, 125404.
- (216) Zhang, L.; Zhou, X.-F.; Wang, H.-T.; Xu, J.-J.; Li, J.; Wang, E. G.; Wei, S.-H. Origin of Insulating Behavior of the p-Type LaAlO₃/SrTiO₃ Interface: Polarization-Induced Asymmetric Distribution of Oxygen Vacancies. *Phys. Rev. B* **2010**, *82*, 125412.
- (217) Li, Y.; Phattalung, S. N.; Limpijumnong, S.; Kim, J.; Yu, J. Formation of Oxygen Vacancies and Charge Carriers Induced in the n-Type Interface of a LaAlO₃ Overlayer on SrTiO₃(001). *Phys. Rev. B* **2011**, *84*, 245307.
- (218) Anderson, P. W. Model for the Electronic Structure of Amorphous Semiconductors. *Phys. Rev. Lett.* **1975**, *34*, 953-955.