

Short Paper\*

# Towards the Development of 3D Engine Assembly Simulation Learning Module for Senior High School

John Paul P. Miranda Mexico Campus, Don Honorio Ventura State University jppmiranda@dhvsu.edu.ph (corresponding author)

Jaymark A. Yambao Mexico Campus, Don Honorio Ventura State University jayambao@dhvsu.edu.ph

Jhon Asley M. Marcelo Mexico Campus, Don Honorio Ventura State University marcelojhonasley@gmail.com

Christopher Robert N. Gonzales Mexico Campus, Don Honorio Ventura State University chrisrg367@gmail.com

Vee-jay T. Mungcal Mexico Campus, Don Honorio Ventura State University mungcalveejay@gmail.com

Robine J. Baluyut Mexico Campus, Don Honorio Ventura State University binebinebaluyut20@gmail.com

Date received: August 1, 2020 Date received in revised form: September 10, 2020 Date accepted: September 15, 2020

Recommended citation:

Miranda, J. P. P., Yambao, J. A., Marcelo, J. A. M., Gonzales, C. R. N., Mungcal, V. T., & Baluyut, R. J. (2021). Towards the development of 3D engine assembly simulation learning module for senior high school. *International Journal of Computing Sciences Research*, *5*(1), 489-501. doi: 10.25147/ijcsr.2017.001.1.54

\*Special Issue on Information Technology for Business, Health, Education, Entertainment, Environment, and Management. Guest Editor: Dr. Francis F. Balahadia, Laguna Polytechnic State University.



### Abstract

*Purpose* – The focus of the study is to develop a 3D engine assembly simulation learning module to address the lack of equipment in one senior high school in the Philippines.

*Method* – The study used mixed-method to determine the considerations needed in developing an application for educational use particularly among laboratory/practical subjects like engine assembly. The study used ISO 25010 quality standards in evaluating the application (n = 153 students and 3 ICT experts).

*Results* – Results showed that the application is moderately acceptable (overall mean = 3.52) under ISO 25010 quality standards.

Conclusion – The study created an engine simulation learning assembly in which teachers can use to augment their lesson. The study also highlights the applicability of using 3D-related technologies for practical and laboratory subjects particularly highly technical-related subjects.

Recommendations – Future studies may develop a similar application in the same context using mobile and other emerging technology (i.e., Virtual Reality, Augmented Reality) as well as making the content more customizable. Effectivity of the system in an actual setting is also worth pursuing.

Research Implications – The study highlighted the potential use of 3D technology in a classroom setting.

*Keywords* – 3D simulations, senior high school, specialized track, technical-vocational livelihood education, engine assembly, learning module

## **INTRODUCTION**

The simulation program is used to facilitate students in their learning by mimicking the actual scenario or situation. This allows the student to work, learn, experience even without the supervision of their professor or teacher (So, Chen, & Wan, 2019; Lateef, 2010). In the recent event, where the world is experiencing a health crisis due to the COVID-19 pandemic, the education sector is looking for different ways to promote education in distance learning. Furthermore, teachers, instructors, and professors are engaging in ICT integration in teaching the students to protect them from COVID-19.

According to Barbosa (2015), there is an increasing trend in the use of 3D and simulation technologies due to the declining cost of computers as well as the constant increase in processing power. Barbosa (2015) also mentioned that this kind of technology

with the right interface and environment can be an asset for the teaching and learning process. Furthermore, simplicity, ease of navigation, and the human-computer interaction aspect of 3D simulation tools allow a student to engage, increase enthusiasm, and better focus towards the learning objective of an activity. This was supported by Azer and Azer (2016) whereas they mentioned in their study that there is an increasing interest in the use of 3D models as evidenced by a large number of publications related to 3D technology. Azer and Azer (2016) further elaborated that 3D models in both traditional and digital formats are favored by most students from healthcare institutions as it can improve their spatial visualization skills.

In the Philippines, TVL (Technical-Vocational-Livelihood) automotive track is one of the tracks in K to 12 that is continuously growing in the student population. Its goal is to prepare their graduates with enough skills to help them generate their income without the choice of pursuing college. TVL Automotive is implemented in the school year 2016-2017. It has 6 strands namely: agricultural fishery, home economics, information and communications technology, industrial arts, applied and specialized subjects in arts and design, and applied and specialized subjects in sports. Although TVL automotive is selected by many students, TVL automotive still has many problems that the schools and the track itself encountered on its implementation, a large portion of this problem is directly attributed to lack of resources.

The uniqueness of the study among the studies previously conducted is that the study intended to develop an application in consideration with the learner's context particularly their needs concerning the Philippine K to 12 educational settings. Thus, the main objective of the study is to develop a learning module using 3D technology to enhance the capability of the school and the teachers in teaching the core competency needed to acquire the TESDA NC II in Service Engine Mechanical System of TVL Automotive students. Specifically, it aims to (1) provide students a platform to simulate and teach mechanical engine assembly, (2), determine the contents of the system, and (3) evaluate the said system using ISO 25010 quality standards.

#### LITERATURE REVIEW

Technology brought many advantages especially when the world is facing a global health crisis such as COVID-19. It provides different systems and applications that may help the different sectors of society, businesses, government, and educational institutions. One of the emerging technologies is the use of 3D related applications where Bhavani, Sheshadri, and Unnikrishnan (2010) mentioned the vast potential of such technologies varying from 3D web-based interactive learning application for medical practitioners (Violante & Vezzetti, 2017), 3D Simulation modeling technology for architectural design (Omar, El Messeidy, & Youssef, 2016), and 3D simulation system (Salman & Hussein, 2016). This kind of technology allows the enhancement in the ability of vocational education as well as making it accessible to economically challenge communities and helping the learners in grasping complex skills and concepts.

Huang and Gui (2015) described that developing an application using a 3D environment has a huge economic benefit. It enabled students to put their knowledge into practice in an integrated way such as acquiring transferable competencies, providing new and engaging learning opportunities, and a way to practice safe real-life professional situations (Cela-Ranilla et al., 2014). Such applications also allow asynchronous learning of laboratory experiments at their own home (Salman & Hussein, 2016) and at the same time apply existing theories, explore, and make their own decisions (Koivisto et al., 2017) without being exposed to hazards (Zhu, 2017). Furthermore, Bai et al. (2012) said that using 3D simulation for instruction helps visual learners promote self-paced learning that provides realistic situations. It is also one of the affordable options to engage students in problem-solving and critical reasoning (Bai et al., 2012) which helps them refresh their knowledge in various situations (Violante & Vezzetti, 2017).

Multiple studies showed that computer simulations enhance the traditional instruction from laboratory activities (Hu, Chi, & Chang, 2018; Zhu, 2017; Azer & Azer, 2016; Ma et al., 2014; Paton & Houghton, 2012; Rutten, Van Joolingen, & Van der Veena., 2012; Lateef, 2010) to constructing an effective learning model (Wang & Chen, 2020). Also, in contrast to video, computer simulations give students the ability to process temporal (Vera & Santos, 2018) and spatial dimensions (Hu et al., 2018) that creates an immersive feeling that can blur the lines between reality and the virtual environment (Omar et al., 2016; Rossmann et al., 2013; Cai, Tay, & Ngo, 2012).

While the impact of 3D applications on learning proven to be relatively positive. In one study, Korakakis et al. (2012) confirmed the contribution of the 3D learning environment in the learning process. Another study showed that using 3D applications in educational settings reduces the learning curve among students (Hu et al., 2018). Additionally, the increase in usage of such applications is directly correlated to the academic performance of the students (Hanna, Richards, & Jacobson, 2014). The engagement and interest among students tend to be higher when the 3D learning environment is used (Can & Simsek, 2015; Paton & Houghton, 2012) as most students have a presumption that using 3D learning applications the experiences gap from virtual and reality can be significantly reduced (Can et al, 2015).

#### METHODOLOGY

Mixed-method was used in the study, a series of interviews and observations were conducted to understand more of the problems encountered by both teachers and students in one senior high school in Pampanga, Philippines. This public school was selected due to the number of students enrolled in the TVL Automotive track. Interviews with the teachers and assessors are carried out to determine which part of the NC II core competency test of the service engine mechanical system should be added to the application. The response of the teachers and assessors were transcribed and group together to form the main concepts which determine the most needed features of the application, how the application should look like, its core contents, and which specific mechanical parts are to be added in the application.

Towards this goal, the application was developed using C# programming as its base language as well as Unity 3D and SketchUp for the overall interface and 3D models (i.e., machine equipment, engines, and mechanical tools). For the technical specification, the following were used: 64bit Windows 10 operating system, 2.4GHz Intel i7 5<sup>th</sup> Gen. processor, 8 Gb of RAM, and 2 Gb dedicated Graphics card. While Agile model (i.e., Requirement Analysis, Design, Development, Quality Assurance, and Deployment) was adopted for the development process to ensure the suitability of the learning module. The requirement analysis, design, development, and quality assurance phases were conducted simultaneously before the deployment of the learning module for the alpha testing. The alpha test was administered to determine if the application follows the standard set by the ISO 25010. Three ICT experts and a total of 153 students enrolled in the TVL automotive track evaluated the application using a 5-point Likert scale.

# **RESULTS AND DISCUSSION**

Based on the interviews, the application should be divided into four (4) main categories namely: Module, Tools, Assemble, and Test category as seen in Figure 1. These sections were highly sought by the informants.




Figure 1. The main interface of the learning module after opening the application

The Module category contains the learning materials for engine servicing. Figure 2 shows the category is further subdivided into seven (7) sections, the first part contains all the video demonstrations (i.e., conditions before assembly, disassembly and reassembly procedures, inspections and requirements, and functional check and adjustments)

required by the informants to be added in the module. This section is added to ensure that different mediums for learning are present inside the application.

	·				
Module					
	GENERAL MODULE	ENGINE BLOCK			
	MAIN MOVING SYSTEM	INTAKE AND EXHAUST			
		SYSTEM			
	CYLINDER HEAD ASSEMBLY	TIMING SYSTEM			
		Back			

Figure 2. Module Section

The general module section contains the brief description and specific specification of varying parts used for engine servicing (e.g., valve spring. Piston, and connecting rod). While the engine block (Figure 3), the main moving system (Figure 4). The intake and exhaust system (Figure 5), cylinder head assembly (Figure 6), and timing system (Figure 7) sections cover the learning materials used by the informants which are approved by the technical education authority.

ENGINE			ENGINE BLOCK	
Standard value 825 mm (8282 in) Limit 8.1 mm (8284 in) I Check cylinder wall for scratches and seizure if defects are evident, correct (to oversize) or replace.	4. Using cylinder gauge, measure the cylinder bore. F.R. wears out excessively, bore the cylinder to oversize and replace the piston and piston rings. Measurement points are as shown. Standard value: B1.000-B1.030 mm (3.5827-3.5933 in)		REASSEMBLY Install the following parts by referring to their respective paragraphs. 1. Crankshaft 2. Flywheel 3. Piston 4. Cylinder head 5. Timing chain cover	ENGINE AND TRANSAXLE ASSEMBLY REMOVAL (A/T ECILIPPED VEHICLE) 1. Remove the angine hood 2. Remove the angine cover.

Figure 3. Engine Block section interface

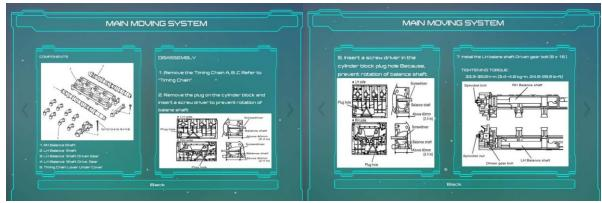


Figure 4. Main moving system section interface

	INTAKE AND EXHAUST SYSTEM	
EXAMPLET COMPONENTS	Principal         The prin         The prin	

Figure 5. Intake and Exhaust section interface





Figure 6 Cylinder head assembly section interface



*Figure 7.* Timing system section interface

The Tools category contains the specific tools used in engine servicing, it is subdivided into six (6) sections: personal protective equipment (PPE), lubrication equipment, engine assembly, and disassembly tools, engine repair and repower tools, and the engine reassembly and reinstallation. Each section contains 3D animated models and a brief description as seen in Figure 8; these contents are validated by experts in the field.





Figure 8. The interface of the six sections under the Tools category

Figure 9 shows the interface where learners and teachers can simulate engine assembly. The window has three (3) main parts. From the left side shows the different tools that can be used to assemble the engine, the bottom part shows the steps needed to assemble the engine, and lastly the middle part where the user learners can simulate the engine assembly. Basic mouse and keyboard controls (i.e., Q – rotate to the X-axis, W – rotate to the Y-axis, E – rotate to the Z-axis) could be used to rotate the 3D objects. The learners may also opt to use the numeric keypad to change their perspective (i.e., Front, Back, Top, Bottom, Left, Right).




Figure 9. The interface of the Assembly category

Figure 10 displayed how the assessment part of the system looks like. It contains randomized content for testing the understanding and familiarity of the students towards the engine parts. It has 4 mains parts namely: Question (left side), Object (right side), Choices (bottom), and Score (top right). The content of the test was validated and checked by the informants and experts before adding them to the test bank.

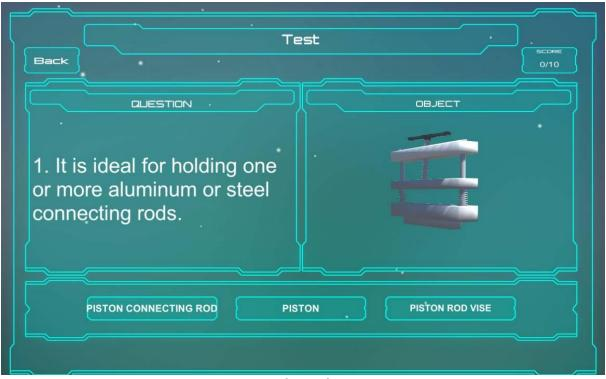


Figure 10. The interface of the Test category

Table 1 illustrates that the application is rated as moderately acceptable by its intended users (i.e., students) and by the ICT experts in the alpha testing. It also means that the application follows the ISO 25010 quality standards.

Table 1. ISO 25010 R	Table 1. ISO 25010 Results of the Alpha Test				
Quality Standards	Mean $(\vec{x})$	Interpretation			
Functional Suitability	3.94	Moderately Acceptable			
Performance Efficiency	3.84	Moderately Acceptable			
Compatibility	4.13	Moderately Acceptable			
Usability	3.54	Moderately Acceptable			
Reliability	2.82	Acceptable			
Security	2.56	Acceptable			
Maintainability	3.35	Acceptable			
Portability	4.01	Acceptable			
Mean	3.52	Moderately Acceptable			

Legend: 4.51 – 5.0 (Highly Acceptable); 3.51 – 4.50 (Moderately Acceptable); 2.51 – 3.50 (Acceptable); 1.51 – 2.50 (Slightly Acceptable); 1.0 – 1.51 (Not Acceptable)

# CONCLUSIONS AND RECOMMENDATIONS

Since most of the public schools contain one or more computer laboratories before the implementation of K to 12 curricula, the study underscores the need and applicability

of using digital learning modules to enhance the capability of teachers in teaching technical skills and solves the deficiency of equipment and tools which can be used by students. It is also worth mentioning that the students and teachers both agreed that the application is suitable and helpful together with the other learning materials towards learning and understanding their lessons.

For future studies, it is recommended that additional car types and parts could be added to the application given the growing variety of automobiles in the industry as well as making it customizable and a mobile version of the application is also worth pursuing. Also, future researchers can study the effectiveness and impact of the developed application by subjecting it to Usability Acceptance Testing (UAT) in the actual setting. Additionally, they should also look at the potential use of augmented, virtual, and/or mixed reality to the field, particularly in the test/assessment section.

### IMPLICATIONS

The study showed that public education institutions could harness the potential of emerging technologies like 3D as a way to teach students in learning laboratory and practical subjects.

## ACKNOWLEDGEMENT

The researchers are indebted to the informants who help in the completion of this study and to Don Honorio Ventura State University for their support in this endeavor.

# REFERENCES

- Azer, S., & Azer, S. (2016). 3D Anatomy Models and Impact on Learning: A Review of the Quality of the Literature. *Health Professional Education*, 2(2), 80-98. https://doi.org/10.1016/j.hpe.2016.05.002
- Bai, X., Duncan, R., Horowitz, B., Glodstein, S., & Lavin, J. (2012). The Added Value of 3D Simulations in Healthcare Education. International Journal of Nursing Education, 4(2), 64-72.
- Barbosa, H. (2015). 3D Simulation Environment: Education and Training. 10th Doctoral Symposium in Informatics Engineering, 1, 132-140.
- Bhavani, B., Sheshadri, S., & Unnikrishnan, R. (2010). Vocational education technology: rural India. A2CWiC 2010. A2CWiC '10: Proceedings of the 1st Amrita ACM-W Celebration on Women in Computing in India (pp. 1-7). New York, NY: Association for Computing Machinery. https://doi.org/10.1145/1858378.1858399
- Cai, Y., Tay, C. T., & Ngo, B. K. (2012). 3D Immersive & Interactive Learning. In Y. Cai (Eds.), Introduction to 3D Immersive and Interactive Learning (pp. 1-16). Singapore: Springer, Singapore. https://doi.org/10.1007/978-981-4021-90-6\_1
- Can, T., & Simsek, I. (2015). Training foreign language pre-service teachers. Turkish Online Journal of Distance Education, 16(4), 114-124. https://doi.org/10.17718/tojde.53012

- Cela-Ranilla, J., Esteve-Mon, F., Esteve-González, V., & Gisbert-Cervera, M. (2014). Developing self-management and teamwork using digital games in 3D simulations. Australasian Journal of Educational Technology, 30(6), 634-651. https://doi.org/10.14742/ajet.754
- Hanna, N., Richards, D., & Jacobson, M. J. (2014, December). Academic Performance in a 3D Virtual Learning Environment: Different Learning Types vs. Different Class Types. In Y. S. Kim, B. H. Kang, D. Richards (Eds.), PKAW 2014. Proceedings of the Knowledge Management and Acquisition for Smart Systems and Services (pp. 1-15). Basel, CH: Springer, Cham. https://doi.org/10.1007/978-3-319-13332-4\_1
- Hu, C., Chi, M., & Chang, T. (2018). Design and evaluation of game-based learning module for 3D modeling. In 2018 IEEE 18th International Conference on Advanced Learning Technologies (ICALT), Mumbai, 128-132. https://doi.org/10.1109/ICALT.2018.00038
- Huang, L., & Gui, B. (2015, January). Research on the Application of Products based on Unity3D. In H. Liang & W. Wang (Eds.), ICSI2015. Proceedings of the 2015 International Symposium on Computers & Informatics (pp. 1213-1217). Amsterdam, NL: Atlantis Press. https://doi.org/10.2991/isci-15.2015.160
- Koivisto, J., Niemi, H., Multisilta, J., & Eriksson, E. (2017). Nursing students' experiential learning processes using an online 3D simulation game. *Education and Information Technologies*, 22, 383-398. https://doi.org/10.1007/s10639-015-9453-x
- Korakakis, G., Boudouvis, A., Palyvos, J., & Pavlatou, E. (2012). The impact of 3D visualization types in instructional multimedia applications for teaching science.
  Procedia Social and Behavioral Sciences, 31, 145-149. https://doi.org/10.1016/j.sbspro.2011.12.032
- Lateef, F. (2010). Simulation-based learning: Just like the real thing. *J Emerg Trauma Shock,* 3(4), 348-352. https://dx.doi.org/10.4103%2F0974-2700.70743
- Ma, T., Xiao, X., Wee, W., Han, C. Y., & Zhou, X. (2014, June). A 3D Virtual Learning System for STEM Education. In R. Shumaker & S. Lackey (Eds.), VAMR 2014. VAMR: International Conference on Virtual, Augmented and Mixed Reality (pp. 63-72). Basel, CH: Springer, Cham. https://doi.org/10.1007/978-3-319-07464-1 6
- Omar, O., El Messeidy, R., & Youssef, M. (2016). Impact of 3D Simulation Modeling on Architectural Design Education. Architecture and Planning Journal – Special Edition.
- Paton, D., & Houghton, J. (2012). Integrating field work and classroom teaching using 3D and 4D models: benefit or hindrance to student learning? *Planet*, 25(1), 65-71. https://doi.org/10.11120/plan.2012.00250065
- Rossmann, J., Schluse, M., Schlette, C., & Waspe, R. (2013, September). A New Approach to 3D Simulation Technology as Enabling Technology for eRobotics. *SIMEX'2013.* 1st *International Simulation Tools Conference and Expo* 2013 (pp. 31-38). Ostend BE: EUROSIS
- Rutten, N., van Joolingen, W., & van der Veena, T. (2012). The learning effects of computer simulations in science education. *Computers & Education*, 58(1), 136-153. https://doi.org/10.1016/j.compedu.2011.07.017
- Salman, Z. A., & Hussein, K. (2016). 3D Simulation System for Physical Lab using an Object-Oriented Approach. International Journal of Computer Applications, 143(1), 25-30.

- So, W. W., Chen, Y., & Wan, Z. (2019). Multimedia e-Learning and Self-Regulated Science Learning: a Study of Primary School Learners' Experiences and Perceptions. J Sci Educ Technol, 28, 508-522. https://doi.org/10.1007/s10956-019-09782-y
- Vera, J., & Santos, G. (2018). Can Gamification Contribute to Computer Modeling-Driven Biomedical Research? Frontiers in Physiology, 9, 1-5. https://doi.org/10.3389/fphys.2018.00908
- Violante, M. G., & Vezzetti, E. (2017). Design and implementation of 3D Web-based interactive medical devices for educational purposes. International Journal on Interactive Design and Manufacturing, 11, 31-44. https://doi.org/10.1007/s12008-015-0277-0
- Wang, F., & Chen, T. (2020). Constructing a 3D Virtual World for Traditional Culture Education. ICEIT 2020. ICEIT 2020: 2020 9th International Conference on Educational and Information Technology, (pp. 149-152). New York, NY: Association for Computing Machinery. https://doi.org/10.1145/3383923.3383956
- Zhu, Z. (2017). Design of a virtual laboratory for automation control (unpublished manuscript). Old Dominion University, Norfolk, Virginia.