A Learning-based Optimization Algorithm: Image Registration Optimizer Network

Jia Wang, Ping Wang, Biao Li, Yinghui Gao, and Siyi Zhao

Abstract-Remote sensing image registration is valuable for image-based navigation system despite posing many challenges. As the search space of registration is usually non-convex, the optimization algorithm, which aims to search the best transformation parameters, is a challenging step. Conventional optimization algorithms can hardly reconcile the contradiction of simultaneous rapid convergence and the global optimization. In this paper, a novel learning-based optimization algorithm named Image Registration Optimizer Network (IRON) is proposed, which can predict the global optimum after single iteration. The IRON is trained by a 3D tensor (9×9×9), which consists of similar metric values. The elements of the 3D tensor correspond to the 9×9×9 neighbors of the initial parameters in the search space. Then, the tensor's label is a vector that points to the global optimal parameters from the initial parameters. Because of the special architecture, the IRON could predict the global optimum directly for any initialization. The experimental results demonstrate that the proposed algorithm performs better than other classical optimization algorithms as it has higher accuracy, lower root of mean square error (RMSE), and more efficiency. Our IRON codes are available for further study¹.

Index Terms—Image registration, Image matching, Deep learning, Optimization, Learning-based optimization, perspective distortion.

I. INTRODUCTION

I MAGE registration between sensed and reference images is of vital importance for visual homing systems in remote sensing image applications. The task of image registration is to align the sensed image - which are captured with different modalities, from different viewpoints, or at different times with the reference image.

Classical image registration algorithms can be generally divided into two categories [1]: intensity-based algorithms and feature based algorithms. Intensity-based algorithms directly calculate the similarity metric in intensity, such as mutual information or cross correlation. However, they fail in multimodel images registration because of their non-linear intensity relationships. Instead of utilizing intensity directly, featurebased algorithms attempt to estimate the similarity metric between features such as point, contour, line, section, etc. The commonly used similarity metrics for feature-based algorithms include Minkowski distance, Euclidean distance, Kullback-Leibler (KL) divergence, Hausdorff distance, and others. Both

¹https://www.github.com/jaxwangkd04/IRON

intensity- and feature-based algorithms align the image pair by optimizing transformation parameters. Therefore, optimal transformation parameters indicate the completeness of the registration. Once the image feature and similarity metric are formulated, the rest of image registration can be treated as an optimization problem.

The focus of this paper is to find the optimal parameters. Traditional optimization algorithms are from a basic perspective divided into three categories: 1) first-order derivative methods with the representative of gradient descent [2] and its variants; 2) high-order derivative methods, such as Newton's method [3] as well as its variants ; 3) heuristic derivative-free methods, among which genetic algorithm [4] and simulated annealing algorithm [5] are typical. First order derivative methods iteratively update variables in the opposite direction of the gradients of the objective function. Coherent point drift (CPD) [6] is one of the most representative methods. CPD method treats registration as maximizing the posterior probability of the point set, and it updates the transformation parameters by solving a first-order differential equation. Unfortunately, the first order derivative method converges slowly and is easily trapped in a local minimum, especially in the case of badly scaled or severely degraded data. The high-order derivative methods converge faster because a quadric surface would fit the search space better than a linear plane. Chen et al. [7] proposed a two-step Gauss-Newton method; the second step is to minimize a quadratic approximation of the objective function. Experimental results showed that it outperformed the standard Gauss-Newton method. However, the calculation of the inverse Hessian matrix is expensive; the quasi-Newton algorithm address this shortcoming by using an approximation. Min et al. [8] adopted a coarse-to-fine strategy based on a quasi-Newton algorithm to determine the optimal transformation parameters. It achieved more accurate registration in a shorter runtime. When the derivative of the objective function does not exist, the heuristic derivative-free method was proposed. Inspired by ant colonies' foraging behavior, Wu et al. [9] combined a continuous ant colony optimization algorithm with an efficient local search operation. It improves efficiency and accuracy in multi-sensor remote sensing image registration. Zhao et al. [10] utilized a dynamic threshold strategy to compute the prior probability between features and adopted the deterministic annealing method to optimize the optimal correspondence. This achieved an optimal mapping from a local to a global scale. Wu et al. [11] directly sampled the image registration transformation parameters rather than using the RANSAC method and utilized the particle swarm optimization algorithm to optimize parameters and achieve a better performance than

J. Wang, P. Wang, B. Li and Y. Gao are with the Key Laboratory of ATR, College of Electronic Science and Technology, National University of Defense Technology, Changsha, 410073, China. (e-mail: wangj_cs04@sina.com; 760521407@qq.com; libiao_cn@163.edu.cn; yhgao@nudt.edu.cn).

S. Zhao is with Domestic foundation Software Engineering Research Center, College of Computer Science and Technology, National University of Defense Technology, Changsha, 410073, China. (e-mail: 343422652@qq.com)

with traditional RANSAC. However, heuristic derivative-free methods cannot guarantee the optimum theoretically and suffer from contradictory rapid convergence and a global optimum.

Deep learning technology has been proven successful in computer vision tasks, and the step of image registration optimization can be treated as typical regression processing. Deep neural network encapsulates image processing steps into a black box, which makes it easy and convenient to design an image registration optimization algorithm. Recently, Rocco et al. [12] fed two images into a "Siamese" architecture to obtain descriptors, and then matched the descriptors by a tentative correspondence map. The regression network outputs geometric transformation parameters through fully connected layers directly. Instead of directly computing the parameters from fully connected layers, Poursaeed et al. [13] introduced a reconstruction as well as normalization layers after the fully connected layers and achieved better performance. However, the above methods were trained by images - which is image dependent and restricts its application scope. In this paper, an image-independent registration optimization network is proposed. It is an optimizer that can be applied to any image registration optimization step.

All optimization algorithms need to reconcile the "global optimum" and "rapid convergence" simultaneously. Unfortunately, most traditional optimization approaches cannot reconcile these effectively. To alleviate the problem, a learning-based optimization method named the image registration optimization network (IRON) is proposed here. It differs from traditional DNN architecture, its training data is a tensor rather than an image, and the tensor's label is a vector in the search space. The tensor consists of similarity metric values, and the vector points to the global optimal parameters from the initialized parameters. Therefore, it is expected that, by feeding the special training dataset into the network, the trained IRON will predict the global optimal parameters in a straightforward manner. It implies that the IRON has learned the whole structure information of the search space.

The rest of this paper is organized as follows: Section II describes the proposed approach in detail; Section III presents experiments and analysis; and conclusions are presented in Section IV.

II. PROPOSED APPROACH

A. Motivation

We hope to reconcile the common contradiction of global optimization and rapid convergence in optimization methods by deep learning-based technology. First, let us depict the contradiction of the optimization algorithm and visually indicate our purpose. Assuming randomly initialized parameters in the search space, a better optimization algorithm is expected to search the optimal parameters as depicted by the arrow in Fig.1(a). However, most search spaces are usually non-convex and oscillating. Consequently, most optimization algorithms cannot reach a global optimal solution in several searching steps. Thus, we have two results. Fig.1(b) shows that the optimization algorithm has climbed up to a local maximum after a few steps, and Fig.1(c) depicts that the optimum has

been found by searching almost every corner of the search space. Obviously, neither of two above situations meet our expectations. Our goal is to overcome these two shortcomings in an optimization algorithm.

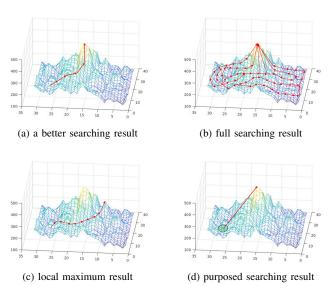


Fig. 1. Optimization steps.

Deep learning has reached excellent performance in most computer vision tasks by training with labeled images. Inspired by this, we deliberated whether a labeled similarity metric tensor could be used to train a deep neural network. If the network learned the structure of the search space, for a random initialization, it could predict the optimum directly rather than seeking iteratively or densely. Our purposing is depicted in Fig.1(d). Next, we introduce how to generate a similarity metric tensor and its label, then describe the details of the image registration optimization network which can be applied as an optimizer in any registration algorithm.

B. Image registration optimization network

Throughout this paper, we use the following notations:

 $I_s, I_t: R^2 \rightarrow R$, - the sensed image and reference image,

 $M, N \in \mathbb{R}$, - the number of feature points from a sensed and reference image,

 $\mathbf{U} = (\mathbf{u}_1, ..., \mathbf{u}_M)^T \in R^{M \times 2}$, - the sensed image point set, $\mathbf{V} = (\mathbf{v}_1, ..., \mathbf{v}_N)^T \in R^{N \times 2}$, - the reference image point set, set,

 $T(\mathbf{U}, \theta)$, - transformation T applied to U, where θ is a set of transformation parameters to be optimized, in this paper $\theta \in R^3$,

 $\tau = [\tau_{ijk}] \in R^{S \times S \times S}$, - the whole search space similarity metric tensor which is shown in Fig.2(a), $\tau_{ijk} = O\left(\mathbf{T}(\mathbf{U}, \theta_{x_i}, \theta_{y_j}, \theta_{z_k}, \alpha, \beta, \gamma), \mathbf{V}\right)$ and i, j, k = 1, ..., S, here S = 31, the tensor was shown in Fig.2(b) and the black-dot is global optimum parameters, $\tau' = [\tau_{lmn}] \in R^{(b+1) \times (b+1)} \times (b+1)$, - the training data tensor

 $\tau' = [\tau_{lmn}] \in R^{(b+1)\times(b+1)\times(b+1)}$, - the training data tensor which is the green sub-tensor shown in Fig.2(b), and l = i - b/2, ..., i + b/2, m = j - b/2, ..., j + b/2, n = k - b/2, ..., k + b/2, here b = 8,

 $\iota' \in R^3$, - the label of τ' depicted by the red arrow shown in Fig.2(b); it starts from the center of the sub-tensor to the global optimum.

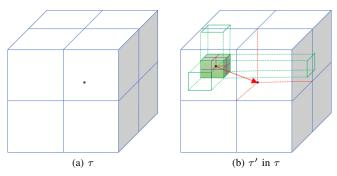


Fig. 2. Similarity metric tensor.

The task of the image registration optimization algorithm is to find the optimal parameters. It is described mathematically by the following formula:

$$\theta^* = \operatorname*{arg\,min}_{\theta} \left\{ O\left(\mathrm{T}(\mathbf{U}, \theta), \mathbf{V} \right) + \lambda \left\| \mathbf{T} \right\| \right\}$$

Where *O* is the similarity function, and λ a weight that controls the tradeoff between the two terms. For any initialization parameters $(\theta_{x_i}, \theta_{y_j}, \theta_{z_k})$, the IRON's output $(\hat{\theta}_x^* - \theta_{x_i}, \hat{\theta}_y^* - \theta_{y_j}, \hat{\theta}_z^* - \theta_{z_k})$ plus $(\theta_{x_i}, \theta_{y_j}, \theta_{z_k})$, then the result will be the estimation of optimal parameters. The architecture of our proposed IRON is demonstrated in Fig.3. In this architecture, the first key step is generating the labeled training datasets.

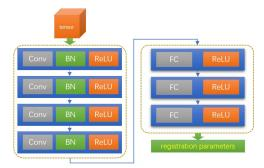


Fig. 3. Architecture of IRON. Layer types: Conv: convolution, BN: batchnormalization, FC: fully-connected. We don't pad the convolution, because the similarity metric is of different from the image density, and pooling layers are not adopted due to the input tensor's width and height is small. The shape of input tensor is $9\times9\times9$. For CNN-module layers, each layers input channel and output channel is: 1,64; 64,128; 128,256; 256,512; All CNN-module layers use $3\times3\times3$ kernels. For FC layers, each layers I/O channel are: 512,256; 256,64; 64,16; 16,6. All Conv and FC layers use ReLU activation except for the last FC.

1) Similarity metric tensor generation: Assuming that there exists a perspective distortion between the sensed image I_s and the reference image I_t , the perspective transformation contains three translation parameters (north: θ_x , altitude: θ_y , east: θ_z) and three rotation angle parameters (yaw: θ_α , pitch: θ_β , roll: θ_γ). Since the three rotation angle parameters ($\theta_\alpha, \theta_\beta, \theta_\gamma$) are usually accurate, here we use (α, β, γ) to represent them, and

there remain three translation parameters $(\theta_x, \theta_y, \theta_z)$ to be optimized.

The search space of image registration in perspective distortion case is not infinite, and the range of each translation parameter could be represented as $\theta_{x_1} \leq \theta_x \leq \theta_{x_s}$, $\theta_{y_1} \leq \theta_y \leq \theta_{y_s}$, $\theta_{z_1} \leq \theta_z \leq \theta_{z_s}$. We can calculate the whole search space similarity metric tensor using the following steps:

Step 1: we extract point sets from both images with the SIFT descriptor (for a uni-modal image) or the Sobel detector (for a multi-modal image);

Step 2: we execute a perspective transformation on the sensed image point set with parameter $(\theta_{x_i}, \theta_{y_j}, \theta_{z_k}, \alpha, \beta, \gamma)$;

Step 3: we calculate the similarity metric between the point sets: $\tau_{ijk} = O\left(\mathbf{T}(\mathbf{U}, \theta_{x_i}, \theta_{y_j}, \theta_{z_k}, \alpha, \beta, \gamma), \mathbf{V}\right)$. Here we have adopted the correlation of the Gaussian Mixture Model as a similarity metric.

We repeat Step 2 and Step 3 for all possible transformation parameters. Then we will obtain a 3D tensor $\tau = [\tau_{ijk}] \in \mathbb{R}^{S \times S \times S}$, which is the so-called whole search space similarity metric 3D tensor. It is noteworthy that when some angle parameters are inaccurate, we can solve the registration in a similar way by generating a 4D, 5D, or 6D tensor.

Repeat step 2 and 3 for all possible transformation parameters, then we will get a 3D tensor $\tau = [\tau_{ijk}] \in R^{S \times S \times S}$, which is the so-called whole search space similarity metric 3D tensor. It is noteworthy that when some angle parameters are inaccurate, we can solve the registration in a similar way by generating a 4D, 5D or 6D tensor.

2) Training data generation: The training data is a subtensor τ' , which is cut from τ . Supposing that the optimal parameters are $(\theta_x^*, \theta_y^*, \theta_z^*)$, for any initial parameters $(\theta_{x_i}, \theta_{y_j}, \theta_{z_k})$, we cut off a tensor $\tau' = [\tau_{lmn}]$ from τ , where l = i - b/2, ..., i + b/2, m = j - b/2, ..., j + b/2,n = k - b/2, ..., k + b/2. Thus, the label of τ' is defined as: $\iota' = (\theta_x^* - \theta_{x_i}, \theta_y^* - \theta_{y_j}, \theta_z^* - \theta_{z_k})$, which is a vector that points to global optimal parameters from initial parameters.

3) Network details: In Fig.3 we see that the proposed image registration optimization network consists of convolution layers (Conv), batch normalization layers (BN), rectified linear units (ReLU), and full connection layers (FC). One could treat it as an optimizer, a predictor, or a regressor. It is worth noting that our IRON is different from other optimization methods such as: SGD, Adam, or RMSProp. These are adopted to train a neural network. Here we adopted Adam to train our IRON. The learning rate was 0.001, and the loss function we employed was mean-square-error. Our implementation is based on pytorch and fastai . The training of each epoch takes about 5 minutes on one Quadro P5000 GPU, Intel Xeon 2.5GHz, 16G RAM. The network is trained with 40 epochs, and it converges before the end of the epochs.

III. EXPERIMENTS AND DISCUSSION

A. Data Description

For the sake of practicability, at the training phase, the sensed images were extracted from satellite images (the spatial resolution is 1.0 m/pixel from Google Maps) through a series of navigation orbit parameters. At the testing phase, the sensed

images were real ground images which were acquired by unmanned aerial vehicle (optical images) or airplane (infrared images) at the same scene. In order to get enough training data, we extended one navigation orbit to a cluster of orbits by rotating the orbit's orientation by 30 degree. This ensured that all possible orbits and the corresponding sensed images were included in the training dataset and avoided under-fitting of the network. All test images were acquired from Guangxi Province, China.

B. Experimental Settings and Evaluation Criteria

In order to quantitatively validate the effectiveness of the proposed algorithm, our approach was compared with four classical heuristic derivative-free optimization algorithms: pattern search (PS), simulated annealing (Anneal), the genetic algorithm (GA), and particle swam optimization (PSO). All the algorithms were applied as off-the-shelf functions in MATLAB. In order to demonstrate the general applicability of our approach, we tested uni-modal and multi-modal image registration respectively. The performance index we used was: 1) parameters accuracy (ParamAcc), 2) parameters RMSE (ParamRMSE), 3) point set registration accuracy (PointAcc), 4) point set registration RMSE (PointRMSE), 5) Runtime (Runtime), and 6) optimization steps (OptiStep). The parameters accuracy can be calculated as follows:

The parameters accuracy can be calculated as follows:

$$Acc_{pm} = \operatorname{num}(|\hat{\theta} - \theta^*| < t_{pm}) / \operatorname{num}(\theta^*)$$

Here, num(*) means the numbers when expression * is true. t_{pm} is the threshold of parameter estimation. Here we set it at 1/22, because the potential initialized parameter scale is 22 (S - (b + 1) = 22), and IRON's output is normalized to 1.

The parameters RMSE can be calculated as follows:

$$RMSE_{pm} = \left(\sum_{l=1}^{L} \left\|\theta_{l}^{*} - \hat{\theta}_{l}\right\|_{2}^{2} / L\right)^{1/2}$$

Here, L is the number of parameters to be optimized.

Point set registration accuracy can be calculated as follows:

$$Acc_{pt} = \operatorname{num}(|T(\mathbf{u}, \theta^*) - \mathbf{v}| < t_{pt})/\operatorname{num}(\mathbf{v})$$

Here, we set $t_{pt} = 2$ pixels.

Point set registration RMSE can be calculated as follows:

$$RMSE_{pt} = \left(\sum_{n=1}^{N_c} \left\| T(\mathbf{u}_n, \hat{\theta}) - \mathbf{v}_n \right\|_2^2 / N_c \right)^{1/2}$$

Here N_c is the number of correlation point pairs.

C. Experimental Results and Analysis

For the uni-modal image registration experiment, we employed a SIFT descriptor. The experimental results are shown in Fig.4 and Table.I. For the multi-modal, we employed the Sobel operator to obtain identifying features. The results are shown in Fig.5 and Table.II. Fig.4 and Fig.5 show the comparison by errorbars with notBoxPlot tools². Table.I and Table.II list the statistical index of each algorithm's performance, and

²https://uk.mathworks.com/matlabcentral/fileexchange/26508-notboxplot

TABLE I PERFORMANCES OF OPTIMIZATION BY DIFFERENT APPROACHES IN UNI-MODAL IMAGE REGISTRATION

Criterion		Methods					
		Anneal	GA	PS	PSO	ours	
ParamAcc	mean	0.984	0.667	0.903	1.000	0.977	
	std	0.079	0.000	0.265	0.000	0.088	
ParamRMSE	mean	5.576	19.900	16.792	4.720	0.024	
	std	5.286	7.130	39.321	2.087	0.015	
PointAcc	mean	0.931	0.488	0.831	0.951	0.990	
	std	0.094	0.210	0.260	0.030	0.003	
PointRMSE	mean	5.728	15.790	87.809	4.541	10.114	
	std	24.626	7.029	314.049	0.378	0.102	
Runtime	mean	1.356	0.866	0.060	0.454	0.002	
	std	0.458	0.265	0.047	0.059	0.000	
OptiStep	mean	3784.7	8064.0	324.0	5469.6	1.0	
	std	1245.2	2499.2	90.6	649.8	0.0	

the best performances are highlighted in bold. Both Fig.4(a)-4(f) and Fig.5(a)-5(f) show the errorbars of: 1) parameter accuracy, 2) parameter RMSE, 3) point registration accuracy, 4) point registration RMSE, 5) Runtime, and 6) optimization steps, respectively. Each errorbar demonstrates the experimental results from different optimization algorithms. They are: 1) simulated annealing, 2) genetic algorithm, 3) pattern search, 4) particle swarm optimization, and 5) IRON.

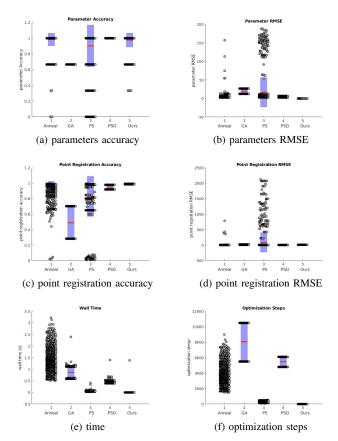


Fig. 4. Uni-modal image registration results errorbars.

From the experimental results, we find that our proposed approach executed the least optimization steps (only 1 step) and shortest runtime (0.001s) but achieved better performance. The PSO algorithm has a better parameter accuracy perfor-

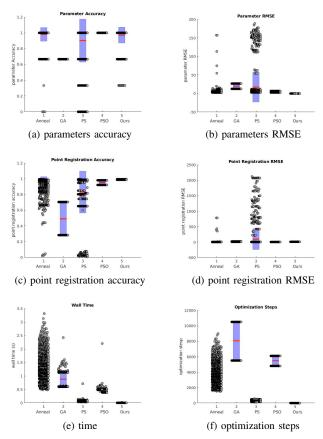


Fig. 5. Multi-model image registration results errorbars.

TABLE II PERFORMANCES OF OPTIMIZATION BY DIFFERENT APPROACHES IN MULTI-MODAL IMAGE REGISTRATION

Criterion		Methods					
		Anneal	GA	PS	PSO	ours	
ParamAcc	mean	0.981	0.667	0.902	1.000	0.972	
	std	0.086	0.000	0.272	0.000	0.100	
ParamRMSE	mean	5.634	19.878	17.466	4.726	0.028	
	std	6.213	7.131	40.285	2.087	0.029	
PointAcc	mean	0.929	0.489	0.83	0.951	0.990	
	std	0.097	0.21	0.266	0.030	0.003	
PointRMSE	mean	5.944	15.769	97.477	4.542	10.114	
	std	28.926	7.03	337.255	0.378	0.102	
Runtime	mean	1.299	0.879	0.067	0.441	0.001	
	std	0.461	0.275	0.022	0.067	0.000	
OptiStep	mean	3778.3	8056.5	323.3	5467.6	1.0	
	std	1272.0	2499.4	90.4	649.8	0.0	

mance (1.000), but its parameter RMSE is worse, so that its point registration accuracy and point registration RMSE performance are worse. The experimental optical and infrared sensed image are shown in Fig.6(a), 6(d), 6(b), and 6(e), and use an identical optical reference image. The uni-modal and multi-modal image registration checkboards are shown in Fig.6(c), and Fig.6(f) respectively.

IV. CONCLUSION

In this paper, for the purpose of alleviating the contradiction of the optimization algorithm in an image registration task, a learning-based image registration optimization network





(b) reference image







(f) multimodel result

(d) infrared image (e) reference image

Fig. 6. Image registration mosaic results.

(IRON) was proposed. By trained with the similarity metric tensor whose label is a vector, the IRON acquired the structure of the search space, so that it could predict global optimal parameters immediately instead of iteratively searching. The experimental results demonstrate the superiority of our proposed approach, which performed better and with higher accuracy, lower RMSE, less runtime, and fewer optimization steps. Further work is needed to optimize more parameters by feeding higher order similarity metric tensors into an optimization network, which needs to implement an arbitrary dimension convolution function convnd.

REFERENCES

- [1] Ma J, Jiang X, Fan A, et al. Image matching from handcrafted to deep features: A survey[J]. International Journal of Computer Vision, 2020: 1-57.
- [2] Bottou L. Large-scale machine learning with stochastic gradient descent[M]//Proceedings of COMPSTAT'2010. Physica-Verlag HD, 2010: 177-186
- [3] Kelley C T. Solving nonlinear equations with Newton's method[M]. Society for Industrial and Applied Mathematics, 2003.
- [4] Whitley D. A genetic algorithm tutorial[J]. Statistics and computing, 1994, 4(2): 65-85.
- [5] Van Laarhoven P J M, Aarts E H L. Simulated annealing[M]//Simulated annealing: Theory and applications. Springer, Dordrecht, 1987: 7-15.
- [6] Myronenko A, Song X. Point set registration: Coherent point drift[J]. IEEE transactions on pattern analysis and machine intelligence, 2010, 32(12): 2262-2275.
- [7] Chen K, Grapiglia G N, Yuan J, et al. Improved optimization methods for image registration problems[J]. Numerical Algorithms, 2019, 80(2): 305-336.
- [8] Min C, Gu Y, Li Y, et al. Non-Rigid Infrared and Visible Image Registration by Enhanced Affine Transformation[J]. Pattern Recognition, 2020: 107377
- [9] Wu Y, Ma W, Miao Q, et al. Multimodal continuous ant colony optimization for multisensor remote sensing image registration with local search[J]. Swarm and Evolutionary Computation, 2019, 47: 89-95.
- [10] Zhao W, Ma X, Liang L, et al. Remote Sensing Image Registration Based on Dynamic Threshold Calculation Strategy and Multiple-Feature Distance Fusion[J]. IEEE Journal of Selected Topics in Applied Earth Observations and Remote Sensing, 2019, 12(10): 4049-4061.
- [11] Wu Y, Miao Q, Ma W, et al. PSOSAC: particle swarm optimization sample consensus algorithm for remote sensing image registration[J]. IEEE Geoscience and Remote Sensing Letters, 2017, 15(2): 242-246.
- [12] Rocco I, Arandjelovic R, Sivic J. Convolutional neural network architecture for geometric matching[C]//Proceedings of the IEEE conference on computer vision and pattern recognition. 2017: 6148-6157.

[13] Poursaeed O, Yang G, Prakash A, et al. Deep fundamental matrix estimation without correspondences[C]//Proceedings of the European Conference on Computer Vision (ECCV). 2018: 0-0.