# Recovery-to-Efficiency: A New Robustness Concept for Multi-objective Optimization under Uncertainty

El-Ghazali Talbi<sup>b,c</sup>, Raca Todosijević<sup>a,</sup>

<sup>a</sup>LAMIH UMR CNRS 8201& INSA Hauts De France - Université Polytechnique Hauts-de-France, 59313 Valenciennes Cedex 9, France <sup>b</sup>INRIA Lille-Nord Europe, 40 Avenue Halley 59650 Villeneuve d'Ascq, France <sup>c</sup>Univ. Lille, CNRS, Centrale Lille, UMR 9189 – CRIStAL, F-59000 Lille, France

#### Abstract

This paper presents a new robustness concept for uncertain multi-objective optimization problems. More precisely, in the paper the so-called *recovery-to-efficiency* robustness concept is proposed and investigated. Several approaches for generating recovery-to-efficiency robust sets in the context of multi-objective optimization are proposed as well. An extensive experimental analysis is performed to disclose differences among robust sets obtained using different concepts as well as to deduce some interesting observations. For testing purposes, instances from the bi-objective knapsack problem are considered.

Keywords. Uncertainty, Robustness measure, Recovery-to-Efficiency, Multi-objective Optimization

# 1. Introduction

A multi-objective optimization problem in its general form can be formalized as follows:

$$\min f(x) \tag{P}$$
  
subject to  $x \in X$ 

where X is the feasible set in decision space, and  $f = (f_1, f_2, ..., f_n) : X \to \mathbb{R}^n$  is a function vector to be "minimized" subject to some constraints. A solution  $x \in X$  is dominated by a solution  $x' \in X$ , denoted as  $x \prec x'$ , if  $f_i(x') \leq f_i(x)$  for all  $i \in \{1, ..., n\}$ , with at least one strict inequality. A solution  $x \in X$  is efficient if there does not exist any other solution  $x' \in X$  such that  $x \prec x'$ . The set of all efficient solutions is the efficient set. One of the most challenging issues in multi-objective optimization is to identify the efficient set, or a good approximation of it for large-size instances.

The above problem is usually referred to as a *deterministic* multi-objective optimization problem, because all parameters are assumed to be known with certainty. However, in real-world applications, the objective functions may rely on parameters which are uncertain, and for which is only known that stem from some uncertainty set. For example, in multi-objective shortest paths, while the length of paths is certain and known exactly, the travel time along a path is often unknown beforehand, and usually depends on many factors. Hence, in real-world applications, it is

*Email addresses:* el-ghazali.talbi@univ-lille1.fr (El-Ghazali Talbi), racatodosijevic@gmail.com (Raca Todosijević)

preferable to consider the uncertain multi-objective shortest path problem rather than the deterministic one. In order to include such uncertainties, instead of the (deterministic) problem (P) it is hence desirable to consider the following parameterized family of problems:

$$\min f(x,\xi) \tag{P(\xi)}$$
 subject to  $x \in X$ 

where  $f(\cdot,\xi) = (f_1(\cdot,\xi), f_2(\cdot,\xi), \dots, f_n(\cdot,\xi)) : X \to \mathbb{R}^n$ . The (unknown) parameter  $\xi$  actually represents a scenario that may occur. It is assumed that  $\xi$  varies within a given uncertainty set  $\mathcal{U} \subseteq \mathbb{R}^n$ . Hence, the uncertain optimization problem corresponding to P is denoted as  $(P(\xi) : \xi \in \mathcal{U})$ .

The above uncertain optimization problems are the topics of the *robust optimization* field. While robust optimization problems and uncertainly-handling optimization concepts are very well studied in the single-objective case, multi-objective robust optimization problems are still an under-explored area. The first concept to deal with the uncertainty in single-objective robust optimization is called minmax (or strict) robustness, originally introduced by Soyster (1973). According to this concept, a solution is called robust if it is feasible in each scenario and if it minimizes the *worst* objective function value with respect to all scenarios. This concept has been later revisited and extensively studied in, e.g., Ben-Tal et al. (2009); Ben-Tal and Nemirovski (1998, 1999, 2000). Similar concept to minmax robustness is the absolute (relative) regret (Kouvelis and Yu, 1997), where the feasibility of a robust solution with respect to all scenarios is, once again, required, but the goal is now to minimize the absolute (relative) deviation from the optimal solution in all scenarios. However, all these concepts are often argued as too conservative, since a robust solution is required to be feasible for each scenario. This observation inspired researchers to develop alternative, less conservative, concepts. Those include light robustness (Fischetti and Monaci, 2009) and its generalizations (Schöbel, 2014), such as adjustable robustness (Ben-Tal et al., 2004), soft robustness (Ben-Tal et al., 2010), or recovery robustness (Erera et al., 2009; Goerigk and Schöbel, 2014; Liebchen et al., 2009). The reader is referred to Gabrel et al. (2014); Goerigk and Schöbel (2016) for an overview of these (single-objective) robustness concepts.

Nevertheless, the theory of robustness dealing with multi-objective optimization is rather poor, although uncertainty appears in many multi-objective problems. The research attempts in this line mainly aim at bringing the concepts originally proposed for single-objective robust optimization into the multi-objective case. For instance, inspired by minmax robustness in single-objective optimization, Kuroiwa and Lee (2012) replace the objective functions by their respective worst cases over all scenarios, and hence obtain a deterministic multi-objective optimization problem whose efficient solutions are so-called robust. Similarly, by extending the concept of point-based minmax robust efficiency for the single-objective case, the concepts of set-based minmax robust efficiency (Ehrgott et al., 2014) and Hull-based minmax robust efficiency (Bokrantz and Fredriksson, 2017) are obtained. More recently, Ide and Schöbel (2016) proposed a light robustness concept for multi-objective robust optimization by extending the light robustness concept from the single-objective case. Raith et al. (2018) extended the concept of Bertsimas and Sim (2003) to the multi-objective setting, while Botte and Schöbel (2019) introduced multi-scenario efficiency for robust multiobjective programming. Ide and Köbis (2014) and Ide et al. (2014) elaborated the relation of uncertain multi-objective optimization problems to the field of set-valued optimization.

Uncertain multi-objective linear problems have been studied in several papers in terms of optimality and duality conditions, robust counterparts and numerically tractable optimality conditions. These papers include Doolittle et al. (2016); Dranichak and Wiecek (2019); Goberna et al. (2014, 2015); Hassanzadeh et al. (2013); Wang and Fang (2018). On the other hand, uncertain multi-objective convex problems have been studied in (Goberna et al., 2018; Kuroiwa and Lee, 2014). Lee and Lee (2018) studied optimality conditions and duality theorems for robust semi-infinite multi-objective optimization problems, while Chuong (2016); Lee and Lee (2015); Zamani et al. (2015) did so for robust nonsmooth/nonconvex multi-objective optimization problems.

The robust multi-objective optimization has many real-world applications emerging in engineering, business, and management. Some of them are: robust internet routing (Doolittle et al., 2012), forestry management (Palma and Nelson, 2010), portfolio management (Fakhar et al., 2018; Fliege and Werner, 2014; Xidonas et al., 2017a,b), a multi-objective robust optimisation of carbon and glass fibre-reinforced hybrid composites under flexural loading (Kalantari et al., 2016), aircraft route guidance and hazardous materials routing problems (Kuhn et al., 2016), game theory (Yu and Liu, 2013), and wood industry (Ide et al., 2015). For an survey on existing robustness concepts for multi-objective robust optimization, we refer the reader to Ide and Schöbel (2016).

In this paper, we follow the research line of extending a robustness concept from single-objective optimization to multi-objective optimization. More precisely, we propose and investigate the so-called *recovery-to-efficiency* robustness concept, which is an extension and generalization of recovery-to-optimality robustness from Goerigk and Schöbel (2014) in the single-objective setting. Hence, the main purpose of this work is to attempt further reducing the gap between the fields of robust and multi-objective optimization. In this work, we propose several approaches for generating recovery-to-efficiency robust sets in the context of multi-objective optimization. The difference among the robust sets obtained using different approaches is revealed trough a detailed experimental analysis. For testing purposes, instances from the bi-objective knapsack problem are considered. In brief, the contributions of the paper may be summarized as follows:

- New robustness concept for uncertain multi-objective optimization problems is proposed;
- Several approaches for generating recovery-to-efficiency robust sets are elaborated;
- An extensive testing on instances from the bi-objective knapsack problem is performed;
- The difference among the robust sets obtained using different approaches is revealed.

The rest of the paper is organized as follows. In Section 2, we introduce the recovery-to-efficiency approach as a robustness concept for multi-objective optimization. In Section 3, we give some fundamental properties from recovery-to-efficiency robustness. In Section 4, we provide an experimental analysis of our approach by measuring its effects when solving the robust bi-objective knapsack problem. In Section 5, we conclude the paper and discuss ideas for future works.

## 2. Recovery-to-Efficiency

In this section, we introduce a new robustness approach for uncertain multi-objective optimization problems, strictly related to the less conservative approach from single-objective robust optimization, namely recovery-to-optimality (Goerigk and Schöbel, 2014). In order to define this new concept we need a *distance function*  $d : X \times X \rightarrow \mathbb{R}^n$ , which represents the *recovery cost* to transform one solution into another one. It is not required that such function satisfies any property of a norm or a metric, but rather reflects accurately the required effort in order to modify one solution into another one. As a consequence, such function is typically specific to the problem at hand. For instance, in timetabling, it may present the increase in travel times from one timetable to another, or for knapsack problems, it may be the Hamming distance between two solutions, i.e., the number of items to be removed or inserted to go from one solution to another.

For each scenario  $\xi$ , solving problem  $P(\xi)$  means identifying the set of efficient solutions. Let  $x(\xi)$  denote the efficient set of problem  $P(\xi)$ . In order to find  $x(\xi)$ , many techniques have been proposed in the literature. Among them, the widely-used scalarizing technique consists in choosing vectors  $\lambda = (\lambda_1, \lambda_2, \dots, \lambda_n) \in \mathbb{R}^n, \sum_{i=1}^n \lambda_i = 1, \lambda_i > 0$  and solving a series of sub-problems

$$(P(\xi,\lambda)) \min F(f(x,\xi),\lambda)$$

subject to

 $x \in X$ 

where F stands for functional.

The most common scalarizing techniques are weighted sum and Chebychev scalar functions. The weighted sum consists of choosing vectors  $\lambda = (\lambda_1, \lambda_2, \dots, \lambda_n) \in \mathbb{R}^n, \sum_{i=1}^n \lambda_i = 1, \lambda_i > 0$  and solving series of problems

$$(P(\xi,\lambda)) \min \sum_{i=1}^{n} \lambda_i f_i(x,\xi)$$

subject to

 $x \in X$ 

in order to determine a discretization of the efficient set.

On the other hand the Chebychev sum consists of choosing vectors  $\lambda = (\lambda_1, \lambda_2, \dots, \lambda_n) \in \mathbb{R}^n$ ,  $\sum_{i=1}^n \lambda_i = 1, \lambda_i > 0$  and solving series of sub-problems

$$(P(\xi,\lambda)) \min \max_{i=1,2,\dots,n} \lambda_i (f_i(x,\xi) - h_i)$$

subject to

 $x \in X$ 

in order to determine an efficient set approximation, where  $(h_1, \ldots, h_n)$  represents reference point (which may be

e.g., the nadir objective vector).

Assuming that, for each given scenario  $\xi$ , we can compute the set of efficient solutions  $x(\xi)$ , we seek for a set x from which each set  $x(\xi)$ ,  $\xi \in U$ , may be easily accessed, analogously to the concept presented by Goerigk and Schöbel (2014). The notion of "easily accessible" here refers to finding the solution set x from which the decision maker can choose one solution, and after a given scenario  $\xi$  becomes known with certainty, he/she can easily transform the chosen solution into an efficient solution from set  $x(\xi)$ . Then denote the solution set x as the set of robust recoverable solutions. As already pointed out, a similar concept already exists in single-objective optimization (Goerigk and Schöbel, 2014), where the authors seek for a solution x that can easily be transformed into an optimal solution for each considered scenario. The multi-objective concept that we present here actually generalizes the one from Goerigk and Schöbel (2014) for any number of objectives.

Let us now assume that each set  $x(\xi)$  is generated by means of a scalarizing approach, such that  $x(\xi) = \{x(\xi, \lambda) : \lambda \in \Lambda\}$ , where  $x(\xi, \lambda)$  refers to the solution of problem  $P(\xi, \lambda)$  and  $\Lambda = \{\lambda \in \mathbb{R}^n | \sum_{i=1}^n \lambda_i = 1, \lambda_i > 0\}$ . Then, one approach to generate the robust set x of solutions is to generate point  $x(\lambda)$  for each  $\lambda \in \Lambda$ , which is in some sense close to the points  $x(\xi, \lambda)$ ,  $\xi \in \mathcal{U}$ . If the closeness is measured as the largest distance, the problem of finding  $x(\lambda)$  turns to solving the following optimization problem:

$$\begin{array}{ll} \min \ \sup_{\xi \in \mathcal{U}} d(x(\lambda), x(\xi, \lambda)) & (\operatorname{Rec-Eff \, center}(\lambda)) \\ \\ \operatorname{subject \, to} \ x(\xi, \lambda) \in x(\xi), \ \xi \in \mathcal{U} \\ & x(\lambda) \in X \end{array}$$

If the objective in (Rec-Eff center( $\lambda$ )), which aims at minimizing the maximum distance, is replaced by an objective aiming at minimizing the sum of distances (i.e., min  $\sum_{\xi \in \mathcal{U}} d(x(\lambda), x(\xi, \lambda))$ ), we refer to the resulting problem as (Rec-Eff median( $\lambda$ )). It is important to notice that, once the decision maker has chosen a solution  $x(\lambda) \in x$  from the provided robust set, he/she will automatically know how to react if a certain scenario  $\xi \in \mathcal{U}$  is realized. The proper reaction would be to change the solution  $x(\lambda)$  by the solution  $x(\lambda, \xi)$ .

However, in the case that the problem  $P(\xi, \lambda)$  has more than one optimal solution, the better option would be to determine simultaneously  $x(\lambda)$  and  $x(\xi, \lambda)$ . Let us denote the value of a solution  $x(\xi, \lambda)$  with respect to the problem  $P(\xi, \lambda)$  as  $g(x(\xi, \lambda))$ , and the optimal value of  $P(\xi, \lambda)$  as  $g_{opt}(\xi, \lambda)$ . We may define a new set of problems as follows:

$$\begin{split} \min & \sup_{\xi \in \mathcal{U}} d(x(\lambda), x(\xi, \lambda)) & (\text{Rec-Eff center\_opt}(\lambda)) \\ \text{subject to } g(x(\xi, \lambda)) \leq g_{opt}(\xi, \lambda), \ \xi \in \mathcal{U} \\ & x(\lambda), x(\xi, \lambda) \in X, \ \xi \in \mathcal{U} \end{split}$$

which sought to determine, simultaneously, the robust solution  $x(\lambda)$  and the efficient solution  $x(\xi, \lambda)$  for each scenario. In the case that each problem  $P(\xi, \lambda)$  has a unique solution, problems (Rec-Eff center( $\lambda$ )) and (Rec-Eff center\_opt( $\lambda$ )) are equivalent. Otherwise, problem (Rec-Eff center\_opt( $\lambda$ )) aims at producing the set of  $x(\lambda)$  with the cheapest recovery-to-efficiency costs. Notice also that equation:

$$g(x(\xi,\lambda)) \le g_{opt}(\xi,\lambda), \ \xi \in \mathcal{U}$$

can be replaced by the following one, allowing the "efficient solutions" of each scenario to be within some tolerance  $\epsilon$  with respect to the optimal objective value:

$$g(x(\xi,\lambda)) \le (1+\epsilon) g_{opt}(\xi,\lambda), \ \xi \in \mathcal{U}$$

Analogously, to problem (Rec-Eff center\_opt( $\lambda$ )) (Rec-Eff median\_opt( $\lambda$ )) may be defined.

Single objective case: In the case of single-objective optimization, i.e., when n = 1, we have that solving a problem  $P(\xi, \lambda)$  for each  $\lambda$  yields an optimal solution for the scenario  $\xi \in \mathcal{U}$ . Hence, solving problem (Rec-Eff center( $\lambda$ ))) results in finding a solution x that minimizes the worst case distance to the optimal solutions for all scenarios. This means that the proposed concept includes the concept presented by Goerigk and Schöbel (2014) as a special case for n = 1. However, there are some differences with respect to the approach presented in Goerigk and Schöbel (2014). Goerigk and Schöbel (2014) consider that for each scenario all optimal solutions are known and aim to determine a "recovery-to-optimality" solution with respect to all optimal solutions in each scenario. However, enumerating all optimal solutions of a problem sometimes is not an easy task. Hence, in this paper in problems (Rec-Eff center( $\lambda$ )) and (Rec-Eff median( $\lambda$ )) we assume to have one optimal solution for each scenario, we propose an alternative approach where the robust solution and the "efficient solutions" are determined simultaneously through problems (Rec-Eff center\_opt( $\lambda$ )) and (Rec-Eff median\_opt( $\lambda$ )). Also, we introduce another dimension of flexibility through constraints

$$g(x(\xi,\lambda)) \le (1+\epsilon) g_{opt}(\xi,\lambda), \ \xi \in \mathcal{U},$$

which allow that "efficient solutions" of each scenario are not necessarily the optimal ones but high quality ones (i.e., solutions having acceptable tolerance from the optimal solution value).

#### 3. Generating Robust Sets by Sampling

Finding a recovery-to-efficiency robust solution as an optimal solution of (Rec-Eff center) (resp. (Rec-Eff median)) theoretically requires to find a point x which minimizes the maximum (resp. sum of) distance(s) to an infinite number of points. The distance between two points represents the recovery costs for changing one solution to another one. However, in practical settings, this is not a convenient approach because such process may be time consuming. Similarly, accurately finding an efficient set  $x(\xi)$  requires a large (sometimes infinite) number of different weighting coefficient vectors ( $\lambda$ 's), that also result into high computational burden. Nevertheless, in this paper, we come out with an approach which generalizes the one proposed by Goerigk and Schöbel (2014) for the single-objective case, and which is able to generate solutions with low recovery costs. The proposed approach actually results into heuristic which selects a subset of scenarios and chooses a limited set of weighting coefficient vectors for which the robust

set x is to be created. Algorithm 1 sketches the steps of the proposed approach, where we assume that an algorithm  $\mathcal{A}$  is available for solving problem  $P(\xi, \lambda)$ , i.e.,  $\mathcal{A}$  takes a given problem  $P(\xi, \lambda)$  as an input and returns an optimal solution as an output.

Algorithm 1: Generate robust set by sampling.
<b>Function</b> Generate_set( $P, U$ );
1 Choose set of scenarios $\{\xi^1, \xi^2, \dots, \xi^m\} \subset \mathcal{U};$
2 Choose set of lambda vectors $\Lambda = \{\lambda^1, \lambda^2, \dots, \lambda^k\};$
<b>3</b> for $i = 1 : m$ do
$x(\xi^i) = \emptyset;$
for $j = 1:k$ do
$x(\xi^i)_j \leftarrow \mathcal{A}(P(\xi^i, \lambda^j));$
$\begin{vmatrix} x(\xi^i)_j \leftarrow \mathcal{A}(P(\xi^i, \lambda^j)); \\ x(\xi^i) \leftarrow x(\xi^i) \cup \{x(\xi^i)_j\}; \end{vmatrix}$
end
end
4 $x = \emptyset;$
5 for $j = 1:k$ do
6 Calculate $x^* \in X$ minimizing the recovery costs
to the points $\{x(\xi^1)_j, \dots x(\xi^m)_j\};$ $x \leftarrow x \cup \{x^*\}$
7 $  x \leftarrow x \cup \{x^\star\}$
end
8 return x;

Similar to Goerigk and Schöbel (2014), under specific conditions, the optimal solution  $x^* \in X$  in Step 6 may be determined as the center of a finite number of points, which further allows a reduction of the number of scenarios to be taken into account. These properties are stated in the next two theorems for problem (Rec-Eff center) and their proofs may be deduced analogously to the proofs provided in Goerigk and Schöbel (2014).

**Theorem 3.1.** Let  $(P(\xi : \xi \in U))$  be an uncertain multi-objective optimization problem with problem instances  $P(\xi, \lambda_j)$  which admit a unique optimal solution for every  $\xi \in U$  and every  $\lambda^j$ . Let  $\mathcal{O}^j = \{x(\xi)_j | \xi \in U\}$ . and assume that  $d(x, \cdot)$  is quasi-convex in its second argument for all fixed  $x \in X$ . If there exist  $x(\xi^1)_j, \ldots x(\xi^m)_j \in \mathcal{O}^j$  such that  $\mathcal{O}^j \subseteq \operatorname{conv}\{x(\xi^1)_j, \ldots x(\xi^m)_j\}$  then the center  $x^*$  of  $x(\xi^1)_j, \ldots x(\xi^m)_j$  is an optimal solution which minimizes the distance to the points in the set  $\mathcal{O}^j$ .

**Theorem 3.2.** Let  $(P(\xi : \xi \in U))$  be an uncertain multi-objective optimization problem with problem instances  $P(\xi, \lambda^j)$  which admit a unique optimal solution for every  $\xi \in U$  and every  $\lambda^j$ . Let U be a bounded polyhedral set (a polytope), i.e.,  $U = conv\{\xi^1, \xi^2, \dots, \xi^m\}$ . Assume that  $d(x, \cdot)$  is quasi-convex in its second argument for all fixed  $x \in X$ , and that  $x : U \to X$  is affine linear. Then the center of  $x(\xi^1)_j, \dots, x(\xi^m)_j$  with respect to the recovery costs d solves the problem in Step 6 in the case of  $\mathcal{O}^j = \{x(\xi)_j | \xi \in U\}$ .

**Remark.** The previous theorem describes a case in which the extreme points of the set  $\mathcal{O}^j$  can be determined without explicitly computing  $\mathcal{O}^j$ , but just by looking at set  $\mathcal{U}$ . As we can see, these extreme points do not rely on the chosen

 $\lambda^{j}$  value, yet they are determined from set  $\mathcal{U}$ . Hence, we may conclude that this theorem shows how to choose a subset of scenarios in Step 1, so that we end up with an accurate approximation of the initial uncertainty set when certain conditions are fulfilled. Thus, we finish with the following corollary.

**Corollary 3.3.** Let  $(P(\xi : \xi \in U))$  be an uncertain multi-objective optimization problem with problem instances  $P(\xi, \lambda^j)$  which admit a unique optimal solution for every  $\xi \in U$  and every  $\lambda^j$ . Let U be a bounded polyhedral set (a polytope), i.e.  $U = conv\{\xi^1, \xi^2, \dots, \xi^m\}$ . Assume that  $d(x, \cdot)$  is quasi-convex in its second argument for all fixed  $x \in X$ , and that  $x : U \to X$  is affine linear. Then, without loss of generality a set  $\{\xi^1, \xi^2, \dots, \xi^m\}$  may be chosen in Step 1 instead of the set U.

Notice that, analogously to Algorithm 1, the algorithm for finding recovery-to-efficiency robust solutions by solving Problem (Rec-Eff center\_opt) (resp. (Rec-Eff median\_opt)) may be deduced with the necessary changes. Indeed, it is enough to use (Rec-Eff center\_opt) (resp. (Rec-Eff median\_opt)) in order to determine the set X in Step 6.

# 4. Experimental Analysis

In this section, we are interested in comparing the recovery-to-efficiency robust sets obtained within Algorithm 1 for problems (Rec-Eff center), (Rec-Eff median, (Rec-Eff center\_opt), and (Rec-Eff median\_opt). For testing purposes, we consider the following bi-objective knapsack problem:

$$\max\left(\sum_{j=1}^{\ell} c_j^1 x_j, \sum_{j=1}^{\ell} c_j^2 x_j\right)$$
(KP)  
subject to 
$$\sum_{j=1}^{\ell} w_j x_j \le W$$
$$x_j \in x \in \{0,1\}^{\ell}$$

We consider 60 instances of the bi-objective knapsack problem with different sizes. The number of items in the instances varies from 50 to 500. For each setting, 10 different instances are independently generated. The costs of each item  $c_j^1$  and  $c_j^2$  as well as the weights  $w_j$  are generated as random integer numbers in [10, 100]. We assume that the objective coefficients  $c_j^1$  and  $c_j^2$  are subject to uncertainty, and thus 10 different realizations of these values are randomly generated (each realization corresponds to one scenario). The capacity of the knapsack is set as  $W = \left[\sum_{j=1}^{\ell} w_j/2\right]$  in all scenarios. In all settings, the set  $\Lambda$  is defined as  $\Lambda = \{(0.00 + 0.01 \cdot k, 1 - 0.01 \cdot k) | k \in \{0, 1, \dots, 100\}\}$ . As a solver we use the CPLEX 12.9. MIP solver which is able to optimally solve single objective knapsack instances in short time (less than 60 seconds). The distance between solution pairs is taken as the Hamming distance between binary strings. To generate efficient solutions, we use weighted sum and Chebyshev scalarizing techniques. In the later case, we use the reference points  $h_1$  and  $h_2$ , defined as

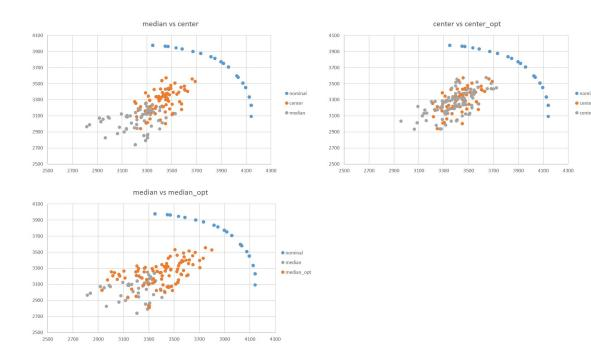


Figure 1: Comparison of different robust sets for the weighted sum scalarizing function. nominal denotes the points from the efficient set in the nominal case; center, center\_opt, median, and median\_opt denote the set of recovery-to-efficiency robust solutions obtained considering problems (Rec-Eff center), (Rec-Eff center\_opt), (Rec-Eff median), and (Rec-Eff median\_opt), respectively.

$$h_i = \max_{\xi \in \mathcal{U}} \{\max c^i(\xi)_j x_j : \sum_{j=1}^{\ell} w_j x_j \le W, x \in \{0,1\}^{\ell}\}, \ , i = 1, 2$$

where  $\mathcal{U}$  represents set of 10 different scenarios, and  $c^i(\xi)_j$ ,  $i = \{1, 2\}$ ,  $j = \{1, 2, ..., \ell\}$  realization of objective function values in the scenario  $\xi \in \mathcal{U}$ .

## 4.1. Comparing Robust Sets

In the first set of experiments, we are interested in appreciating the differences among the efficient set of the nominal case (i.e., the first scenario) and the robust sets obtained by Algorithm 1 and the different models presented in Section 2. They are presented in Fig. 1. Each point in the graph represents the objective vector of each solution in the corresponding nominal case. More precisely, the solution x from each set is represented as a point  $(\sum_{j=1}^{\ell} c_j^1 x_j, \sum_{j=1}^{\ell} c_j^2 x_j)$  where  $c_j^1$  and  $c_j^2$  represent the objective coefficients in the nominal case. For testing purposes, we report results for the first instance of size  $\ell = 100$  from the previously described benchmark set.

From Figs. 1 and 2, several interesting observations may be derived. First, as expected, the robust sets do not follow the shape of the Pareto font. Indeed, robust solutions are obtained as the closest ones to the solutions belonging to the efficient set for different scenarios. Comparing the sets obtained when solving (Rec-Eff center) and (Rec-Eff median) in Fig. 1–top, we observe that the points obtained for (Rec-Eff center) are closer to the nominal Pareto front than the ones obtained for (Rec-Eff median) in this particular case. A possible explanation for such outcome is that, in (Rec-Eff center), we optimize the worst distance. As a consequence, points tend to get closer to the nominal Pareto front. By comparing the sets obtained for (Rec-Eff center( $\lambda$ )) and (Rec-Eff center\_opt( $\lambda$ )) in Fig. 1–middle, it follows that these two sets are different, although the objective vectors from both problems co-

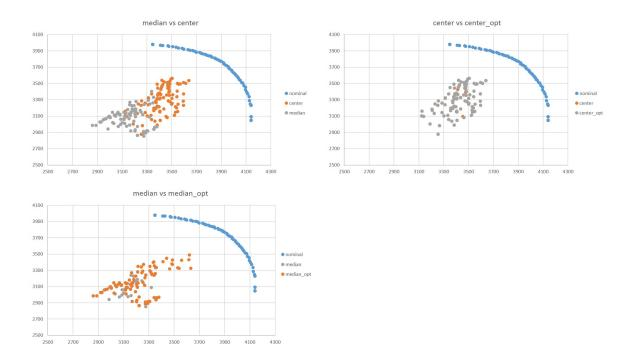


Figure 2: Comparison of different robust sets for the Chebyshev scalarizing function. nominal denotes the points from the efficient set in the nominal case; center\_opt, median, and median\_opt denote the set of recovery-to-efficiency robust solutions obtained considering problems (Rec-Eff center), (Rec-Eff center\_opt), (Rec-Eff median), and (Rec-Eff median\_opt), respectively.

incide for each  $\lambda$ . Such outcome may be justified by the fact that, in min-max types of problems such as these two, there are usually many solutions that produce the same optimal value. Finally, by comparing the sets obtained for (Rec-Eff median( $\lambda$ )) and (Rec-Eff median\_opt( $\lambda$ )) in Fig. 1–bottom, we see that the set generated solving (Rec-Eff median\_opt( $\lambda$ )) tend to get closer to the nominal Pareto front. However, we will see in the next section that solving (Rec-Eff median\_opt( $\lambda$ )) rather than (Rec-Eff median( $\lambda$ )) actually leads to cheaper total recovery costs in all test cases.

# *4.2. Comparing* (*Rec-Eff median*) *and* (*Rec-Eff median\_opt*)

In this section, we compare the total recovery cost induced when solving (Rec-Eff median) and (Rec-Eff median\_opt). In particular, we are interested in appreciating to which extent (Rec-Eff median\_opt) actually yields to a smaller total recovery cost than (Rec-Eff median). A summary of our experimental results is presented in Table 1 (weighted sum scalarizing function used to generate Pareto efficient solutions) and Table 2 (Chebyshev scalarizing function used to generate Pareto efficient solutions) and Table 2 (Chebyshev scalarizing function used to generate Pareto efficient solutions). Columns ' $\ell$ ' and '#' respectively report the number of items in the considered instances and the number of tested instances. Columns 'median' and 'median\_opt' respectively report the total recovery costs obtained considering (Rec-Eff median) and (Rec-Eff median\_opt). Column 'diff' reports the difference between values reported under columns 'median' and 'median\_opt', while Column '% dev.' reports the percentage deviation of the 'median' value from the 'median\_opt' value.

From the reported results, it follows that considering (Rec-Eff median\_opt) instead of (Rec-Eff median) yield certain savings on each test instance regardless of the scalarizing techniques used. In the case a weighted sum scalarizing function is used, such one saving may be up to 0.12%, while in the case of Chebyshev, the savings may go up to

		recovery cost					recovery cost		
l	#	median	median_opt	% dev.	l	#	median	median_opt	% dev.
50	1	11016	11008	0.07	300	1	65785	65751	0.05
50	2	10898	10896	0.02	300	2	62926	62904	0.03
50	3	12152	12146	0.05	300	3	63154	63091	0.10
50	4	10610	10602	0.08	300	4	60785	60748	0.06
50	5	10455	10450	0.05	300	5	64223	64188	0.05
50	6	11926	11923	0.03	300	6	64852	64838	0.02
50	7	10913	10910	0.03	300	7	57741	57707	0.06
50	8	11155	11151	0.04	300	8	63348	63304	0.07
50	9	11298	11286	0.11	300	9	60608	60554	0.09
50	10	11024	11011	0.12	300	10	67405	67367	0.06
Avera	age:	11144.7	11138.3	0.06	Aver	age:	63082.7	63045.2	0.06
100	1	24404	24399	0.02	400	1	82004	81961	0.05
100	2	23454	23432	0.09	400	2	87684	87633	0.06
100	3	21571	21551	0.09	400	3	89224	89165	0.07
100	4	23335	23318	0.07	400	4	85541	85495	0.05
100	5	22285	22274	0.05	400	5	86087	86031	0.07
100	6	20110	20103	0.03	400	6	82055	81996	0.07
100	7	18994	18981	0.07	400	7	83132	83082	0.06
100	8	22310	22288	0.10	400	8	83291	83224	0.08
100	9	23386	23366	0.09	400	9	88815	88758	0.06
100	10	21195	21182	0.06	400	10	84633	84584	0.06
Avera	age:	22104.4	22089.4	0.07	Average:		85246.6	85192.9	0.06
200	1	44127	44116	0.02	500	1	111054	111000	0.05
200	2	40290	40250	0.10	500	2	109701	109639	0.06
200	3	42938	42908	0.07	500	3	115990	115930	0.05
200	4	41546	41519	0.07	500	4	108417	108363	0.05
200	5	45840	45815	0.05	500	5	108518	108454	0.06
200	6	45029	45007	0.05	500	6	106668	106598	0.07
200	7	43516	43464	0.12	500	7	111305	111238	0.06
200	8	43579	43553	0.06	500	8	106073	106010	0.06
200	9	44524	44506	0.04	500	9	107972	107917	0.05
200	10	39809	39772	0.09	500	10	108015	107950	0.06
Aver	age:	43119.8	43091.0	0.07	Aver	age:	109371.3	109309.9	0.06

Table 1: Median vs Median\_opt: weighted sum scalarizing function.

		recovery cost						ery cost	
l	#	median	median_opt	% dev.	l	#	median	median_opt	% dev.
50	1	11913	11785	1.09	300	1	66537	66151	0.58
50	2	11824	11796	0.24	300	2	63720	63421	0.47
50	3	12823	12756	0.53	300	3	64661	64119	0.85
50	4	11919	11766	1.30	300	4	61821	61430	0.64
50	5	11256	11202	0.48	300	5	65976	65657	0.49
50	6	12766	12578	1.49	300	6	65523	65239	0.44
50	7	11495	11465	0.26	300	7	58860	58553	0.52
50	8	12024	11986	0.32	300	8	63301	62977	0.51
50	9	12266	12233	0.27	300	9	63362	62899	0.74
50	10	11749	11709	0.34	300	10	68157	67715	0.65
Avera	age:	12003.5	11927.6	0.63	Average:		64191.8	63816.1	0.59
100	1	25392	25343	0.19	400	1	81841	81340	0.62
100	2	24701	24586	0.47	400	2	88965	88385	0.66
100	3	22762	22676	0.38	400	3	89201	88774	0.48
100	4	24232	24026	0.86	400	4	87971	87359	0.70
100	5	23370	23279	0.39	400	5	89514	89114	0.45
100	6	22577	22524	0.24	400	6	84051	83484	0.68
100	7	19748	19678	0.36	400	7	84872	84430	0.52
100	8	23410	23298	0.48	400	8	88335	88032	0.34
100	9	24646	24415	0.95	400	9	86183	85952	0.27
100	10	22767	22528	1.06	400	10	91093	90626	0.52
Avera	age:	23360.5	23235.3	0.54	Average:		87202.6	86749.6	0.52
200	1	45004	44882	0.27	500	1	113140	112902	0.21
200	2	41356	41117	0.58	500	2	106496	106284	0.20
200	3	44639	44280	0.81	500	3	112648	112230	0.37
200	4	43266	42848	0.98	500	4	110058	109581	0.44
200	5	45828	45611	0.48	500	5	107168	107029	0.13
200	6	45934	45706	0.50	500	6	109258	109004	0.23
200	7	44294	44015	0.63	500	7	115781	115652	0.11
200	8	44771	44473	0.67	500	8	108145	107913	0.21
200	9	45630	45402	0.50	500	9	101011	100807	0.20
200	10	41135	40830	0.75	500	10	109448	109202	0.23
Aver	age:	44185.7	43916.4	0.62	Aver	age:	109315.3	109060.4	0.23

Table 2: Median vs Median\_opt: Chebyshev scalarizing function.

1.49%. We also observe, that average savings over instances of the same size in the case weighted sum scalarization is used are smaller than in the case Chebyshev scalarization is used. In particular, if the weighted sum scalarizing function is used, the average savings are 0.06% except on instances with  $\ell = 100$  and  $\ell = 200$  where average savings are 0.07%, while if a Chebyshev scalarizing function is used the average savings are at least 0.23%. So, we may conclude that (Rec-Eff median\_opt) is better option than (Rec-Eff median) in the cases where problems  $P(\xi, \lambda)$  have more than one optimal solution as it is case in this paper. In addition, it follows that weighted sum has less impact on the difference of objective function values of (Rec-Eff median\_opt) and (Rec-Eff median), than Chebyshev.

# *4.3. Comparing* (*Rec-Eff center*) *and* (*Rec-Eff center\_opt*)

In this section, we compare the total recovery cost induced when solving problems (Rec-Eff center) and (Rec-Eff center\_opt) in order to determine savings yielded by using (Rec-Eff center\_opt) instead of (Rec-Eff center). A summary of our experimental results is presented in Table 3 (weighted scalarizing function used to generate Pareto efficient solutions) and Table 4 (Chebyshev scalarizing function used to generate Pareto efficient solutions). Columns 'center' and 'center\_opt' respectively report the total recovery cost obtained considering (Rec-Eff center) and (Rec-Eff center\_opt.

From the results reported in Table 3, it follows that on 6 out of 60 instances total recovery costs produced considering (Rec-Eff center\_opt) and (Rec-Eff center) are the same. On smallest instances with  $\ell = 50$ , the total recovery costs coincide on 3 out of 10 cases. On the other hand the savings induced considering (Rec-Eff center\_opt) instead of (Rec-Eff center) may be up to 0.23%. In the case that a Chebyshev scalarizing function is used to generate Pareto efficient solutions (Table 4), there is no instance on which total recovery costs produced considering (Rec-Eff center\_opt) and (Rec-Eff center) are the same. In addition, we observe that considering (Rec-Eff center\_opt) instead of (Rec-Eff center) may yield savings of up to 1.99%. So, we may conclude that (Rec-Eff center\_opt) is better option than (Rec-Eff center) either weighted sum or Chebyshev is used to generate Pareto efficient solutions. In addition, it follows that the weighted sum scalarizing function has less impact on the difference of objective function values of (Rec-Eff center\_opt) and (Rec-Eff center), than Chebyshev.

#### 4.4. Influence of $\epsilon$ tolerance

In this section, we consider the problems (Rec-Eff center\_opt) and (Rec-Eff median\_opt) where instead using the standard constraint

$$g(x(\xi,\lambda)) \le g_{opt}(\xi,\lambda), \quad \xi \in \mathcal{U}$$
(1)

we use constraint

$$g(x(\xi,\lambda)) \le (1+\epsilon)g_{opt}(\xi,\lambda), \quad \xi \in \mathcal{U}$$
<sup>(2)</sup>

which allows that "efficient solutions" in scenarios are within some tolerance  $\epsilon$  with respect to the optimal objective value. We consider 11 different values of  $\epsilon$  ranging from 0 to 0.01 with step 0.001. (i.e., allowing percentage deviation of up to 1% from the optimal). Since we have maximization problems, we allow that the objective function values of efficient solutions are up to 1% less than optimal ones. a For testing purposes, we used the first instance with  $\ell = 100$  from our benchmark set. In figures 3 and 4 we present the results for both center and median objectives. In Figure

$\ell$	#	center	center_opt	% dev.	$ \ell$	#	center	center_opt	% dev.
50	1	1308	1307	0.08	300	1	6780	6780	0.00
50	2	1275	1275	0.00	300	2	6542	6540	0.03
50	3	1406	1405	0.07	300	3	6552	6547	0.08
50	4	1280	1279	0.08	300	4	6312	6311	0.02
50	5	1253	1253	0.00	300	5	6569	6566	0.05
50	6	1380	1379	0.07	300	6	6649	6648	0.02
50	7	1342	1342	0.00	300	7	5956	5953	0.05
50	8	1337	1336	0.07	300	8	6503	6499	0.06
50	9	1331	1328	0.23	300	9	6240	6238	0.03
50	10	1298	1296	0.15	300	10	6916	6912	0.06
Avera	age:	1321.0	1320.0	0.08	Aver	age:	6501.9	6499.4	0.04
100	1	2612	2612	0.00	400	1	8356	8354	0.02
100	2	2519	2516	0.12	400	2	8894	8890	0.04
100	3	2364	2362	0.08	400	3	9063	9059	0.04
100	4	2582	2581	0.04	400	4	8726	8723	0.03
100	5	2461	2459	0.08	400	5	8833	8832	0.01
100	6	2250	2249	0.04	400	6	8366	8362	0.05
100	7	2066	2065	0.05	400	7	8481	8478	0.04
100	8	2438	2436	0.08	400	8	8497	8494	0.04
100	9	2507	2506	0.04	400	9	9095	9092	0.03
100	10	2326	2324	0.09	400	10	8610	8606	0.05
Avera	age:	2412.5	2411.0	0.06	Aver	age:	8692.1	8689.0	0.04
200	1	4625	4624	0.02	400	10	8610	8606	0.05
200	2	4205	4204	0.02	500	1	11285	11278	0.06
200	3	4529	4527	0.04	500	2	11143	11140	0.03
200	4	4435	4432	0.07	500	3	11766	11766	0.00
200	5	4762	4759	0.06	500	4	11024	11023	0.01
200	6	4644	4642	0.04	500	5	10994	10989	0.05
200	7	4553	4549	0.09	500	6	10792	10789	0.03
200	8	4572	4569	0.07	500	7	11260	11254	0.05
200	9	4623	4621	0.04	500	8	10801	10798	0.03
200	10	4219	4216	0.07	500	9	10942	10937	0.05
Avera	age:	4516.7	4514.3	0.05	Aver	age:	11091.3	11087.8	0.03

Table 3: Center vs center\_opt: weighted sum scalarizing function.

$\ell$	#	center	center_opt	% dev.	$\ell$	#	center	center_opt	% dev.
50	1	1422	1403	1.35	300	1	6965	6942	0.33
50	2	1380	1373	0.51	300	2	6745	6740	0.07
50	3	1462	1460	0.14	300	3	6798	6773	0.37
50	4	1445	1430	1.05	300	4	6501	6486	0.23
50	5	1329	1323	0.45	300	5	6838	6823	0.22
50	6	1487	1458	1.99	300	6	6815	6768	0.69
50	7	1398	1395	0.22	300	7	6151	6138	0.21
50	8	1409	1406	0.21	300	8	6555	6537	0.28
50	9	1456	1455	0.07	300	9	6591	6561	0.46
50	10	1410	1405	0.36	300	10	7099	7063	0.51
Avera	age:	1419.8	1410.8	0.63	Aver	age:	6705.8	6683.1	0.34
100	1	2726	2723	0.11	400	1	8431	8412	0.23
100	2	2662	2654	0.30	400	2	9103	9083	0.22
100	3	2526	2520	0.24	400	3	9150	9137	0.14
100	4	2698	2695	0.11	400	4	9067	9041	0.29
100	5	2606	2598	0.31	400	5	9254	9248	0.06
100	6	2495	2495	0.00	400	6	8663	8638	0.29
100	7	2194	2191	0.14	400	7	8683	8671	0.14
100	8	2578	2574	0.16	400	8	9102	9070	0.35
100	9	2624	2620	0.15	400	9	8894	8876	0.20
100	10	2515	2490	1.00	400	10	9342	9317	0.27
Avera	age:	2562.4	2556	0.25	Aver	age:	8968.9	8949.3	0.22
200	1	4751	4749	0.04	500	1	11588	11579	0.08
200	2	4399	4391	0.18	500	2	11167	11135	0.29
200	3	4753	4739	0.30	500	3	11819	11807	0.10
200	4	4664	4627	0.80	500	4	11040	11026	0.13
200	5	4815	4809	0.12	500	5	10882	10868	0.13
200	6	4751	4746	0.11	500	6	11525	11496	0.25
200	7	4664	4645	0.41	500	7	11229	11199	0.27
200	8	4774	4758	0.34	500	8	10904	10893	0.10
200	9	4720	4714	0.13	500	9	11287	11268	0.17
200	10	4456	4437	0.43	500	10	10350	10336	0.14
Avera	age:	4674.7	4661.5	0.29	Aver	age:	11179.1	11160.7	0.16

Table 4: Center vs center\_opt: Chebyshev scalarizing function.

3, Pareto efficient solutions for each scenario are generated using the weighted sum scalarizing technique, while in In Figure 4 the Chebyshev scalarizing technique is used to do so. At each graph, on x-axis  $\epsilon$  values are given, while on y-axis deviations of the value  $v(\epsilon)$  from the value v(0) are given, where  $v(\epsilon)$  stands for the objective value of the corresponding problem where constraint (2) is used, while  $v(\epsilon)$  stands for the objective value of the corresponding problem where constraint (1) is used. Deviations are computed using the following formula:

$$\frac{v(0) - v(\epsilon)}{v(0)}.$$

From figures 3 and 4, we may infer that regardless of the scalarizing technique used to generate Pareto efficient solutions, problems (Rec-Eff center\_opt) and (Rec-Eff median\_opt) are sensitive to the imposed value of  $\epsilon$ . Also, we observe that in any case increase of  $\epsilon$  value decreases  $v(\epsilon)$  value.

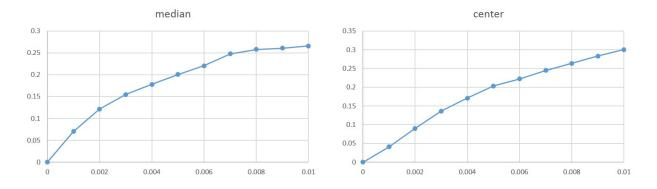


Figure 3: Sensitivity to  $\epsilon$ : weighted sum scalarizing function.

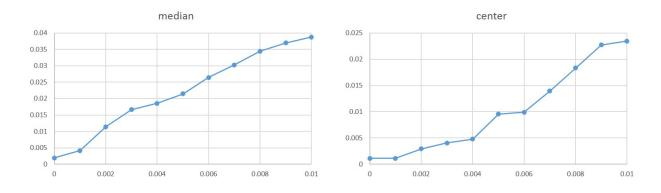


Figure 4: Sensitivity to  $\epsilon$ : Chebyshev scalarizing function.

#### 5. Concluding Remarks

In this paper, we presented a new robustness concept for uncertain multi-objective optimization problems. The soobtained recovery-to-efficiency approach is inspired by existing robustness concepts from uncertain single-objective optimization called recovery-to-optimality (Goerigk and Schöbel, 2014). As shown in the paper, recovery-to-efficiency actually extends and generalizes recovery-to-optimality, as the latter is as a special case of the former. The paper also proposes a number of approaches for determining a set of recovery-to-efficiency robust solutions. An extensive experimental analysis allowed us to disclose differences among robust sets obtained using different concepts as well as to deduce some interesting observations. First, as expected, the robust sets do not follow the shape of the Pareto font. Second, the weighted sum scalarizing technique has less impact on the difference of objective function values of concepts (Rec-Eff center\_opt) and (Rec-Eff center), than Chebyshev. The same holds considering concepts (Rec-Eff median\_opt) and (Rec-Eff median). Finally, regardless of the scalarizing technique used to generate efficient solutions, concepts (Rec-Eff center\_opt) and (Rec-Eff median\_opt) are sensitive to the imposed value of the  $\epsilon$  parameter.

Future works may include proposing new concepts to determine recovery-to-efficiency robust sets, as well as proposing other robustness concepts for uncertain multi-objective optimization problems. Since, in the paper, a weighted-sum scalarizing technique is used, it would be interesting to develop recovery-to-efficiency robustness concepts for other multi-objective optimization techniques to identify efficient solutions, including other scalarizing functions. Moreover, the future work will focus on finding an industrial partner and the use of manuscript's content and concept in a real world problem.

# References

### References

- Ben-Tal, A., Bertsimas, D., Brown, D. B., 2010. A soft robust model for optimization under ambiguity. Operations research 58 (4), 1220–1234.
- Ben-Tal, A., El Ghaoui, L., Nemirovski, A., 2009. Robust optimization. Princeton University Press.
- Ben-Tal, A., Goryashko, A., Guslitzer, E., Nemirovski, A., 2004. Adjustable robust solutions of uncertain linear programs. Mathematical Programming 99 (2), 351–376.
- Ben-Tal, A., Nemirovski, A., 1998. Robust convex optimization. Mathematics of operations research 23 (4), 769-805.
- Ben-Tal, A., Nemirovski, A., 1999. Robust solutions of uncertain linear programs. Operations research letters 25 (1), 1–13.
- Ben-Tal, A., Nemirovski, A., 2000. Robust solutions of linear programming problems contaminated with uncertain data. Mathematical programming 88 (3), 411–424.
- Bertsimas, D., Sim, M., 2003. Robust discrete optimization and network flows. Mathematical programming 98 (1-3), 49–71.
- Bokrantz, R., Fredriksson, A., 2017. Necessary and sufficient conditions for pareto efficiency in robust multiobjective optimization. European Journal of Operational Research 262 (2), 682 692.
- Botte, M., Schöbel, A., 2019. Dominance for multi-objective robust optimization concepts. European Journal of Operational Research 273 (2), 430–440.

- Chuong, T. D., 2016. Optimality and duality for robust multiobjective optimization problems. Nonlinear Analysis: Theory, Methods & Applications 134, 127–143.
- Doolittle, E. K., Dranichak, G. M., Muir, K., Wiecek, M. M., 2016. A note on robustness of the min-max solution to multi-objective linear programs. International Journal of Multicriteria Decision Making 6 (4), 343–365.
- Doolittle, E. K., Kerivin, H. L., Wiecek, M. M., 2012. A robust multiobjective optimization problem with application to internet routing. Technical report R2012-11-DKW, Clemson University.
- Dranichak, G. M., Wiecek, M. M., 2019. On highly robust efficient solutions to uncertain multiobjective linear programs. European Journal of Operational Research, doi10.1016/j.ejor.2018.07.035.
- Ehrgott, M., Ide, J., Schöbel, A., 2014. Minmax robustness for multi-objective optimization problems. European Journal of Operational Research 239 (1), 17–31.
- Erera, A. L., Morales, J. C., Savelsbergh, M., 2009. Robust optimization for empty repositioning problems. Operations Research 57 (2), 468–483.
- Fakhar, M., Mahyarinia, M. R., Zafarani, J., 2018. On nonsmooth robust multiobjective optimization under generalized convexity with applications to portfolio optimization. European Journal of Operational Research 265 (1), 39–48.
- Fischetti, M., Monaci, M., 2009. Light robustness. In: Ahuja, R. K., Möhring, R. H., Zaroliagis, C. D. (Eds.), Robust and Online Large-Scale Optimization: Models and Techniques for Transportation Systems. Springer Berlin Heidelberg, Berlin, Heidelberg, pp. 61–84.
- Fliege, J., Werner, R., 2014. Robust multiobjective optimization & applications in portfolio optimization. European Journal of Operational Research 234 (2), 422–433.
- Gabrel, V., Murat, C., Thiele, A., 2014. Recent advances in robust optimization: An overview. European Journal of Operational Research 235 (3), 471–483.
- Goberna, M., Jeyakumar, V., Li, G., Vicente-Pérez, J., 2018. Guaranteeing highly robust weakly efficient solutions for uncertain multi-objective convex programs. European Journal of Operational Research 270 (1), 40 50.
- Goberna, M. A., Jeyakumar, V., Li, G., Vicente-Pérez, J., 2014. Robust solutions of multiobjective linear semi-infinite programs under constraint data uncertainty. SIAM Journal on Optimization 24 (3), 1402–1419.
- Goberna, M. A., Jeyakumar, V., Li, G., Vicente-Pérez, J., 2015. Robust solutions to multi-objective linear programs with uncertain data. European Journal of Operational Research 242 (3), 730–743.
- Goerigk, M., Schöbel, A., 2014. Recovery-to-optimality: A new two-stage approach to robustness with an application to aperiodic timetabling. Computers & Operations Research 52, 1–15.

- Goerigk, M., Schöbel, A., 2016. Algorithm engineering in robust optimization. Algorithm engineering. Springer, Cham, 245-279.
- Hassanzadeh, F., Nemati, H., Sun, M., 2013. Robust optimization for multiobjective programming problems with imprecise information. Procedia Computer Science 17, 357 364.
- Ide, J., Köbis, E., 2014. Concepts of efficiency for uncertain multi-objective optimization problems based on set order relations. Mathematical Methods of Operations Research 80 (1), 99–127.
- Ide, J., Köbis, E., Kuroiwa, D., Schöbel, A., Tammer, C., 2014. The relationship between multi-objective robustness concepts and set-valued optimization. Fixed Point Theory and Applications 2014 (1), 83.
- Ide, J., Schöbel, A., 2016. Robustness for uncertain multi-objective optimization: a survey and analysis of different concepts. OR Spectrum 38 (1), 235–271.
- Ide, J., Tiedemann, M., Westphal, S., Haiduk, F., 2015. An application of deterministic and robust optimization in the wood cutting industry. 4OR 13 (1), 35–57.
- Kalantari, M., Dong, C., Davies, I. J., 2016. Multi-objective robust optimisation of unidirectional carbon/glass fibre reinforced hybrid composites under flexural loading. Composite Structures 138, 264–275.
- Kouvelis, P., Yu, G., 1997. Robust discrete optimization and its applications. Kluwer Academic Publishers, Boston.
- Kuhn, K., Raith, A., Schmidt, M., Schöbel, A., 2016. Bi-objective robust optimisation. European Journal of Operational Research 252 (2), 418–431.
- Kuroiwa, D., Lee, G. M., 2012. On robust multiobjective optimization. Vietnam J. Math 40 (2-3), 305–317.
- Kuroiwa, D., Lee, G. M., 2014. On robust convex multiobjective optimization. Journal of Nonlinear and Convex Analysis 15 (6), 1125–1136.
- Lee, G. M., Lee, J. H., 2015. On nonsmooth optimality theorems for robust multiobjective optimization problems. Journal of Nonlinear and Convex Analysis 16 (10), 2039–2052.
- Lee, J. H., Lee, G. M., 2018. On optimality conditions and duality theorems for robust semi-infinite multiobjective optimization problems. Annals of Operations Research 269 (1-2), 419–438.
- Liebchen, C., Lübbecke, M., Möhring, R., Stiller, S., 2009. The concept of recoverable robustness, linear programming recovery, and railway applications. In: Ahuja, R. K., Möhring, R. H., Zaroliagis, C. D. (Eds.), Robust and Online Large-Scale Optimization: Models and Techniques for Transportation Systems. Springer Berlin Heidelberg, Berlin, Heidelberg, pp. 1–27.
- Palma, C. D., Nelson, J. D., 2010. Bi-objective multi-period planning with uncertain weights: a robust optimization approach. European journal of forest research 129 (6), 1081–1091.

- Raith, A., Schmidt, M., Schöbel, A., Thom, L., 2018. Multi-objective minmax robust combinatorial optimization with cardinality-constrained uncertainty. EuropeanJournal of Operational Research 267 (2), 628 – 642.
- Schöbel, A., 2014. Generalized light robustness and the trade-off between robustness and nominal quality. Mathematical Methods of Operations Research 80 (2), 161–191.
- Soyster, A. L., 1973. Technical note—convex programming with set-inclusive constraints and applications to inexact linear programming. Operations research 21 (5), 1154–1157.
- Wang, L., Fang, M., 2018. Robust optimization model for uncertain multiobjective linear programs. Journal of Inequalities and Applications, doi10.1186/s13660-018-1612-3.
- Xidonas, P., Hassapis, C., Soulis, J., Samitas, A., 2017a. Robust minimum variance portfolio optimization modelling under scenario uncertainty. Economic Modelling 64, 60–71.
- Xidonas, P., Mavrotas, G., Hassapis, C., Zopounidis, C., 2017b. Robust multiobjective portfolio optimization: a minimax regret approach. European Journal of Operational Research 262 (1), 299–305.
- Yu, H., Liu, H., 2013. Robust multiple objective game theory. Journal of Optimization Theory and Applications 159 (1), 272–280.
- Zamani, M., Soleimani-Damaneh, M., Kabgani, A., 2015. Robustness in nonsmooth nonlinear multi-objective programming. European Journal of Operational Research 247 (2), 370–378.